PUBLIC SERVICE CON FEBRUARY 1, FORECAS

Line	SCRC Part 1 Description		Actual Seb-22		actual Iar-22
1	Rate R RRB Charge Payments				
2	Rate R RRB Charge (cents/kWh)		0.810		0.960
3	Rate R Sales Forecast (MWh)	3	37,317	3	50,102
4	Total Rate R RRB Charge Remittances	\$	2,719	\$	3,336
5	Rate G RRB Charge Payments				
6	Rate G RRB Charge (cents/kWh)		0.822		0.950
7	Rate G Sales Forecast (MWh)	_1	44,253	_1	56,986
8	Total Rate G RRB Charge Remittances	\$	1,180	\$	1,480
9	Rate GV RRB Charge Payments				
10	Rate GV RRB Charge (cents/kWh)		0.685		0.780
11	Rate GV Sales Forecast (MWh)	_1	34,426	_1	49,413
12	Total Rate GV RRB Charge Remittances	\$	916	\$	1,156
13	Rate LG RRB Charge Payments				
14	Rate LG RRB Charge (cents/kWh)		0.266		0.300
15	Rate LG Sales Forecast (MWh)		85,320	_1	05,339
16	Total Rate LG RRB Charge Remittances	\$	226	\$	314
17	Rate OL RRB Charge Payments				
18	Rate OL RRB Charge (cents/kWh)		1.098		1.260
19	Rate OL Sales Forecast (MWh)		62		1,954
20	Total Rate OL RRB Charge Remittances	\$	1	\$	23
21	Total RRB Charge Remittances	\$	5,042	\$	6,309
22	Amounts shown above may not add due to rounding.		5,042		6,194
	į		0		115
23 24 25	Sources: Lines 2, 6, 10, 14, 18: Feb 2022 RRB rates per January 6, 20 Lines 3, 7, 11, 15, 19: Company forecast	21 A	nnual Tr	ue-U	Jp Filing

- Lines 4, 8, 12, 16, 20: Rate RRB Charge * Rate Sales Forecast Line 21: Line 4 + Line 8 + Line 12 + Line 16 + Line 20 26 27

MPANY OF NEW HAMPSHIRE D/B/A EVERSOURCE ENERGY 2022 STRANDED COST RECOVERY RATE SETTING TOR THE PERIOD ENDING JANUARY 31, 2023 (\$ in 000's)

Actua Apr-22		Actual May-22	Estimate Jun-22		stimate Jul-22		stimate Aug-22	Estimate Sep-22		stimate Oct-22	Estimate Nov-22
0.96	0	0.960	0.960		0.960		0.960	0.960		0.960	0.960
265,38	32	255,540	240,384	2	244,836	3	326,345	307,220	2	238,881	235,024
\$ 2,52	29	\$ 2,435	\$ 2,291	\$	2,350	\$	3,133	\$ 2,949	\$	2,293	\$ 2,256
0.95	60	0.950	0.950		0.950		0.950	0.950		0.950	0.950
122,42		127,643	125,280	1	142,471	1	155,580	154,322	1	132,446	127,076
\$ 1,15	_	\$ 1,204	\$ 1,181	\$	1,353	\$	1,478	\$ 1,466	\$	1,258	\$ 1,207
0.78	30	0.780	0.780		0.780		0.780	0.780		0.780	0.780
115,31	4	124,712	126,937	_1	138,785	_1	44,809	 145,997		132,035	 129,548
\$ 89	93	\$ 966	\$ 983	\$	1,083	\$	1,130	\$ 1,139	\$	1,030	\$ 1,010
0.30	ın	0.300	0.300		0.300		0.300	0.300		0.300	0.300
74,66		93,186	93,476	1	102,744		99,046	101,763		98,943	101,941
\$ 22	_	\$ 278	\$ 278	\$	308	\$	297	\$ 305	\$	297	\$ 306
1.26	0	1.260	1.260		1.260		1.260	1.260		1.260	1.260
88		756	654		1,630		1,660	1,712		1,876	2,503
\$ 1	1	\$ 9	\$ 8	\$	21	\$	21	\$ 22	\$	24	\$ 32
\$ 4,81	0	\$ 4,892	\$ 4,742	\$	5,115	\$	6,058	\$ 5,881	\$	4,902	\$ 4,811

4,810

(0)

g; Mar 2022 - Jan 2023 RRB rates per January 5, 2022 Annual True-Up Filing in Docket No. DE 17-09

Docket No. DE 22-039 Dated: 06/23/2022 Attachment MBP-1 Page 3 of 7

Estimate Dec-22		stimate an-23	12 Month Total
0.960		0.960	
 253,485	_3	320,855	
\$ 2,433	\$	3,080	\$ 31,806
0.950		0.950	
 123,057	_1	137,668	
\$ 1,169	\$	1,308	\$ 15,440
0.780		0.780	
 124,452	_1	131,209	
\$ 971	\$	1,023	\$ 12,299
0.300		0.300	
 92,308		90,607	
\$ 277	\$	272	\$ 3,380
1.260		1.260	
2,572		2,831	
\$ 32	\$	36	\$ 238
\$ 4,883	\$	5,719	\$ 63,164

Rev & Reg Accounting variance (see Comment/Note)

PUBLIC SERVICE COMPANY OF NEW HAMPSHIRE D FEBRUARY 1, 2022 STRANDED COST RECOV. FORECAST FOR THE PERIOD ENDING JA (\$ in 000's)

General & Excess Funds Account Balances

	Jan 31, 2022		Less:	Less:	
	General &	Plus:	RRB	RRB	Less:
	Excess Funds	Securitization	Principal	Interest	Ongoing
Line	Account Balances	Remittances	Payments	Payments	Costs
	Col. A	Col. B	Col. C	Col. D	Col. E
1	\$ 35,710	\$ 63,164	\$ (43,210)	\$ (17,575)	\$ (487)

Notes:

Col. A: Attachment MBP-2, Page 4, Line 1, Col. H

Col. B: RRB Charge Remittances: Attachment MBP-1 Page 3, Line 21

Col. C: RRB principal payments made on February 1 and August 1

Col. D: RRB interest payments made on February 1 and August 1

Col. E: Ongoing costs: Trustee, Admin, etc

Col. F: Replenishment of Capital Account Drawdown

Col. G: Interest earned on General and Excess Funds accounts

Col. H: Sum of Cols. A to G.

Docket No. DE 22-039 Dated: 06/23/2022 Attachment MBP-1 Page 4 of 7

I/B/A EVERSOURCE ENERGY ERY RATE SETTING ANUARY 31, 2023

		Jan 31, 2023
Less:	Plus:	General &
Capital	Interest	Excess Funds
Replenishment	Earned	Account Balances
Col. F	Col. G	Col. H
\$ -	\$ 6	\$ 37,608

PUBLIC SERVICE CON FEBRUARY 1, FORECAS

Line	SCRC Part 1 Description	Actual Feb-21	Actual Mar-21
	•		
1	Rate R RRB Charge Payments		
2	Rate R RRB Charge (cents/kWh)	1.045	0.810
3	Rate R Sales Forecast (MWh)	316,406	324,918
4	Total Rate R RRB Charge Remittances	\$ 3,358	\$ 2,670
5	Rate G RRB Charge Payments		
6	Rate G RRB Charge (cents/kWh)	1.490	0.822
7	Rate G Sales Forecast (MWh)	136,598	147,310
8	Total Rate G RRB Charge Remittances	\$ 2,059	\$ 1,278
9	Rate GV RRB Charge Payments		
10	Rate GV RRB Charge (cents/kWh)	0.839	0.685
11	Rate GV Sales Forecast (MWh)	135,871	130,688
12	Total Rate GV RRB Charge Remittances	\$ 1,163	\$ 904
13	Rate LG RRB Charge Payments		
14	Rate LG RRB Charge (cents/kWh)	0.296	0.266
15	Rate LG Sales Forecast (MWh)	89,742	93,600
16	Total Rate LG RRB Charge Remittances	\$ 273	\$ 250
17	Rate OL RRB Charge Payments		
18	Rate OL RRB Charge (cents/kWh)	1.141	1.098
19	Rate OL Sales Forecast (MWh)	1,310	2,152
20	Total Rate OL RRB Charge Remittances	\$ 16	\$ 24
21	Total RRB Charge Remittances	\$ 6,867	\$ 5,126

- 22 Amounts shown above may not add due to rounding.
- 23 Sources:
- 24 Lines 2, 6, 10, 14, 18: Feb 2021 RRB rates per July 9, 2020 Annual True-Up Filing, M
- 25 Lines 3, 7, 11, 15, 19: Company actuals/forecast

- Lines 4, 8, 12, 16, 20: Rate RRB Charge * Rate Sales Forecast Line 21: Line 4 + Line 8 + Line 12 + Line 16 + Line 20 26 27

MPANY OF NEW HAMPSHIRE D/B/A EVERSOURCE ENERGY 2021 STRANDED COST RECOVERY RATE SETTING TOR THE PERIOD ENDING JANUARY 31, 2022 (\$ in 000's)

Actu Apr-2		Actual May-21	Actual Jun-21		Actual Jul-21		Actual Aug-21		Actual Sep-21		Actual Oct-21		Actual Nov-21
0.8	310	0.810	0.810		0.810		0.810		0.810		0.810		0.810
297,7		236,273	234,085	2	272,047	3	321,450		314,757	3	324,257		228,333
\$ 2,4	100	\$ 1,904	\$ 1,887	\$	2,193	\$	2,591	\$	2,537	\$	2,614	\$	1,840
0.5	322	0.822	0.822		0.822		0.822		0.822		0.822		0.822
139,8		119,369	126,484	1	136,478	1	148,692		147,819	1	52,045		123,143
	44	\$ 976	\$ 1,035	\$	1,116	\$	1,216	\$	1,209	\$	1,244	\$	1,007
Ψ 1,		Ψ	Ψ 1,033	Ψ	1,110	Ψ	1,210	Ψ	1,209	Ψ	1,2	Ψ	1,007
0.6	585	0.685	0.685		0.685		0.685		0.685		0.685		0.685
127,0)68	173,584	124,938	1	134,155	1	143,411		146,844	_1	15,200		107,571
\$ 8	366	\$ 1,183	\$ 852	\$	914	\$	978	\$	1,001	\$	785	\$	733
0.7	266	0.266	0.266		0.266		0.266		0.266		0.266		0.266
90.7		83,988	98,690		98,125	1	0.200		104,138	1	0.200		95,618
	240	\$ 222	\$ 261	\$	260	\$	269	\$	276	\$	288	\$	253
Φ ₂	240	\$ 222	\$ 201	Ф	200	Ф	209	Ф	270	Ф	200	Ф	233
1.0)98	1.098	1.098		1.098		1.098		1.098		1.098		1.098
	636	48	766		1,444		41		1,473		48		858
\$	7	\$ 1	\$ 8	\$	16	\$	0	\$	16	\$	1	\$	9
\$ 4,0	558	\$ 4,287	\$ 4,043	\$	4,499	\$	5,054	\$	5,039	\$	4,931	\$	3,843

Docket No. DE 22-039 Dated: 06/23/2022 Attachment MBP-2 Page 3 of 7

	Actual Dec-21	Actual Jan-22			12 Month Total
	0.810		0.810		
	235,081	2	298,053		
\$	1,895	\$	2,346	\$	28,235
	0.822		0.822		
	118,609	1	34,944		
\$	970	\$	1,075	\$	14,330
Ψ	710	Ψ	1,075	Ψ	14,550
	0.685		0.685		
	125,866	_1	36,127		
\$	858	\$	905	\$	11,142
	0.266		0.266		
	101,465		93,393		
\$	269	\$	241	\$	3,101
Ψ	20)	Ψ	2.1	Ψ	2,101
	1.098		1.098		
	1,946		922		
\$	21	\$	9	\$	128
\$	4,013	\$	4,576	\$	56,936

PUBLIC SERVICE COMPANY OF NEW HAMPSHIRE D FEBRUARY 1, 2021 STRANDED COST RECOV FORECAST FOR THE PERIOD ENDING JA (\$ in 000's)

General & Excess Funds Account Balances

	Jan 31, 2021		Less:	Less:	
	General &	Plus:	RRB	RRB	Less:
	Excess Funds	Securitization	Principal	Interest	Ongoing
Line	Account Balances	Remittances	Payments	Payments	Costs
	Col. A	Col. B	Col. C	Col. D	Col. E
1	\$ 42,653	\$ 56,936	\$ (43,210)	\$ (18,912)	\$ (640)

Notes:

Col. A: DE 21-117 (6/17/2021), Attachment ELM-2, Page 4, Line 1, Col. H

Col. B: RRB Charge Remittances: Attachment MBP-2 Page 3, Line 21

Col. C: RRB principal payments made on February 1 and August 1

Col. D: RRB interest payments made on February 1 and August 1

Col. E: Ongoing costs: Trustee, Admin, etc

Col. F: Replenishment of Capital Account Drawdown

Col. G: Interest earned on General and Excess Funds accounts

Col. H: Sum of Cols. A to G.

Docket No. DE 22-039 Dated: 06/23/2022 Attachment MBP-2 Page 4 of 7

I/B/A EVERSOURCE ENERGY ERY RATE SETTING ANUARY 31, 2022

		Jan 31, 2022
Less:	Plus:	General &
Capital	Interest	Excess Funds
Replenishment	Earned	Account Balances
Col. F	Col. G	Col. H
\$ (1,119)	\$ 3	\$ 35,710

SCRC	Part 1	Actual February	Actual March
Line	Description	2020	2020
1	Rate R RRB Charge Payments		
2	Rate R RRB Charge (cents/kWh)	0.948	1.005
3	Rate R Sales Forecast (MWh)	287,667	297,888
4	Total Rate R RRB Charge Remittances	\$ 2,711	\$ 2,972
5	Rate G RRB Charge Payments		
6	Rate G RRB Charge (cents/kWh)	0.872	0.941
7	Rate G Sales Forecast (MWh)	 135,689	 155,360
8	Total Rate G RRB Charge Remittances	\$ 1,176	\$ 1,451
9	Rate GV RRB Charge Payments		
10	Rate GV RRB Charge (cents/kWh)	0.743	0.777
11	Rate GV Sales Forecast (MWh)	 126,899	 141,567
12	Total Rate GV RRB Charge Remittances	\$ 937	\$ 1,092
13	Rate LG RRB Charge Payments		
14	Rate LG RRB Charge (cents/kWh)	0.258	0.293
15	Rate LG Sales Forecast (MWh)	 82,182	 111,996
16	Total Rate LG RRB Charge Remittances	\$ 211	\$ 326
17	Rate OL RRB Charge Payments		
18	Rate OL RRB Charge (cents/kWh)	1.081	1.196
19	Rate OL Sales Forecast (MWh)	66	2,446
20	Total Rate OL RRB Charge Remittances	\$ 1	\$ 28
21	Total RRB Charge Remittances	\$ 5,035	\$ 5,868

- 22 Amounts shown above may not add due to rounding.
- 23 Sources:
- 24 Lines 2, 6, 10, 14, 18: Feb 2020 RRB rates per January 7, 2019 Annual True-Up Filing, Mar 202

- Lines 3, 7, 11, 15, 19: Company actuals/forecast Lines 4, 8, 12, 16, 20: Rate RRB Charge * Rate Sales Forecast Line 21: Line 4 + Line 8 + Line 12 + Line 16 + Line 20

SERVICE COMPANY OF NEW HAMPSHIRE D/B/A EVERSOURCE ENERGY 'EBRUARY 1, 2021 STRANDED COST RECOVERY RATE SETTING ACTUAL FOR THE PERIOD ENDED JANUARY 31, 2021 (\$ in 000's)

 Actual April 2020	Actual May 2020		Actual June 2020		Actual July 2020		Actual August 2020	Actual September 2020	
 1.005 265,233		1.005 226,916	1.005 249,833		1.005 297,182		1.005 313,968		1.045 364,933
\$ 2,646	\$	2,264	\$ 2,492	\$	2,965	\$	3,132	\$	3,785
0.941 141,259		0.941 97,393	0.941 112,350		0.941 144,810		0.941 129,580		1.490 156,791
\$ 1,319	\$	910	\$ 1,049	\$	1,353	\$	1,210	\$	2,319
0.777 129,871		0.777 96,467	0.777 109,964		0.777 144,926		0.777 117,693		0.839 141,566
\$ 1,002	\$	744	\$ 848	\$	1,118	\$	908	\$	1,179
0.293 92,973		0.293 69,521	0.293 96,088		0.293 116,218		0.293 81,441		0.296 96,252
\$ 270	\$	202	\$ 279	\$	338	\$	237	\$	283
1.196 1,061		1.196 936	1.196 793		1.196 763		1.196 783		1.141 887
\$ 13	\$	11	\$ 9	\$	9	\$	9	\$	10
\$ 5,250	\$	4,131	\$ 4,679	\$	5,782	\$	5,496	\$	7,575

Docket No. DE 22-039 Dated: 06/23/2022 Attachment ELM-2 Page 3 of 7

	Actual October 2020	ľ	Actual November 2020		Actual December 2020	Actual January 2021	Total
	2020		2020		2020	2021	10001
	1.045		1.045		1.045	1.045	
	278,741		235,404		240,393	287,522	
\$	2,891	\$	2,442	\$	2,493	\$ 2,982	\$ 33,773
	1.490		1.490		1.490	1.490	
	138,474		126,706		120,633	128,071	
\$	2,048	\$	1,874	\$	1,784	\$ 1,894	\$ 18,387
	0.839		0.839		0.839	0.839	
	139,304		127,300		120,598	 122,723	
\$	1,160	\$	1,060	\$	1,004	\$ 1,022	\$ 12,073
	0.296		0.296		0.296	0.296	
	110,303		97,157		93,959	 82,591	
\$	324	\$	285	\$	276	\$ 243	\$ 3,274
	1.141		1.141		1.141	1.141	
_	1,006		64	_	2,279	 64	
\$	11	\$	1	\$	26	\$ 1	\$ 128
\$	6,434	\$	5,661	\$	5,583	\$ 6,141	\$ 67,636

PUBLIC SERVICE COMPANY OF NEW HAMPSHIRE D FEBRUARY 1, 2021 STRANDED COST RECOV ACTUAL FOR THE PERIOD ENDED JAN (\$ in 000's)

General & Excess Funds Account Balances

	Jan 31, 2020		Less:	Less:	
	General &	Plus:	RRB	RRB	Less:
	Excess Funds	Securitization	Principal	Interest	Ongoing
Line	Account Balances	Remittances	Payments	Payments	Costs
	Col. A	Col. B	Col. C	Col. D	Col. E
1	\$ 37,925	\$ 67,636	\$ (43,210)	\$ (20,249)	\$ (643)

Notes:

Col. A: from DE 20-095 (7/14/2020) Attachment ELM-1, Page 4, Line 1, Col. A

Col. B: RRB Charge Remittances: Attachment ELM-2 Page 3, Line 4, 8, 12, 16, & 20

Col. C: RRB principal payments made on February 1 and August 1

Col. D: RRB interest payments made on February 1 and August 1

Col. E: Ongoing costs: Trustee, Admin, etc

Col. F: Replenishment of Capital Account Drawdown

Col. G: Interest earned on General and Excess Funds accounts

Col. H: Sum of Cols. A to G.

Docket No. DE 22-039 Dated: 06/23/2022 Attachment ELM-2 Page 4 of 7

N/B/A EVERSOURCE ENERGY ERY RATE SETTING NUARY 31, 2021

				J	an 31, 2021	
Le	ess:	Plus:			General &	
Cap	oital	Interest		Е	xcess Funds	
Replen	ishment	Earned		Acc	ount Balance	S
Со	1. F	Col. G			Col. H	
\$	1,119	\$,	74	\$	42,6	53

		Rate G			Rate GV				
		Act	ual		Actual				
lonth/Year	<u>RRB</u> <u>Charge/Kwh</u>	Retail Kwh Billed	Remittance Amount	<u>RRB</u> Charge/Kwh	Retail Kwh Billed	Remittance Amount			
Jun-18	\$0.012070	91,035,324	\$ 1,091,325	\$0.009930	88,487,516	\$ 872,706			
Jul-18	\$0.012070	150,695,862	\$ 1,806,531	\$0.009930	152,878,969	\$ 1,507,765			
Aug-18	\$0.012070	158,438,483	\$ 1,899,348	\$0.009930	149,765,433	\$ 1,477,058			
Sep-18	\$0.012070	154,414,094	\$ 1,851,104	\$0.009930	139,714,576	\$ 1,377,932			
Oct-18	\$0.012070	181,911,367	\$ 2,180,740	\$0.009930	181,887,830	\$ 1,793,864			
Nov-18	\$0.012070	135,278,224	\$ 1,621,705	\$0.009930	133,597,998	\$ 1,317,607			
Dec-18	\$0.012070	98,933,425	\$ 1,186,006	\$0.009930	99,145,027	\$ 977,815			
Jan-19	\$0.012070	164,084,292	\$1,977,372	\$0.009930	158,555,249	\$ 1,572,021			
Feb-19	\$0.012070	130,891,994	\$ 1,569,123	\$0.009930	126,578,418	\$ 1,248,377			
Mar-19	\$0.008720	149,692,466	\$ 1,298,025	\$0.007430	134,370,905	\$ 993,851			
Apr-19	\$0.008720	151,700,790	\$ 1,314,894	\$0.007430	140,677,347	\$ 1,038,961			
May-19	\$0.008720	133,529,634	\$ 1,157,392	\$0.007430	129,299,070	\$ 954,928			
Jun-19	\$0.008720	119,325,379	\$ 1,034,274	\$0.007430	115,716,903	\$ 854,618			
Jul-19	\$0.008720	143,190,209	\$ 1,241,127	\$0.007430	146,049,304	\$ 1,078,635			
Aug-19	\$0.008720	156,612,968	\$ 1,357,471	\$0.007430	143,650,761	\$ 1,060,921			
Sep-19	\$0.008720	152,321,144	\$ 1,320,271	\$0.007430	136,552,426	\$ 1,008,497			
Oct-19 Nov-19	\$0.008720 \$0.008720	165,826,002 104,811,533	\$ 1,437,327 \$ 908,473	\$0.007430 \$0.007430	165,659,703 101,761,787	\$ 1,223,466 \$ 751,554			
Dec-19	\$0.008720	131,826,994	\$ 1,142,634	\$0.007430	139,147,518	\$ 1,027,663			
Jan-20	\$0.008720	150,445,326	\$ 1,282,641	\$0.007430	138,496,369	\$ 1,027,003			
Feb-20	\$0.009410	135,688,584	\$ 1,176,105	\$0.007770	126,898,650	\$ 937,200			
Mar-20	\$0.009410	155,360,229	\$ 1,451,054	\$0.007770	141,567,135	\$1,091,813			
Apr-20	\$0.009410	141,259,146	\$ 1,319,412	\$0.007770	129,871,103	\$ 1,001,631			
May-20	\$0.009410	97,393,344	\$ 909,689	\$0.007770	96,467,198	\$ 744,003			
Jun-20	\$0.009410	112,350,181	\$ 1,049,392	\$0.007770	109,963,772	\$ 848,096			
Jul-20 Aug-20	\$0.009410 \$0.014900	144,810,296 129,580,240	\$ 1,352,581 \$ 1,210,327	\$0.007770 \$0.008390	144,926,395 117,692,556	\$ 1,117,745 \$ 907,704			
Sep-20	\$0.014900	156,791,248	\$ 2,318,668	\$0.008390	141,565,519	\$ 1,178,827			
Oct-20	\$0.014900	138,474,122	\$ 2,047,790	\$0.008390	139,304,010	\$ 1,159,995			
Nov-20	\$0.014900	126,705,668	\$ 1,873,755	\$0.008390	127,300,110	\$ 1,060,038			
Dec-20	\$0.014900	120,633,371	\$ 1,783,956	\$0.008390	120,598,296	\$ 1,004,231			
Jan-21	\$0.014900	128,071,497	\$ 1,893,953	\$0.008390	122,723,153	\$ 1,021,925			
Feb-21	\$0.008220	136,598,339	\$ 2,058,965	\$0.006850	135,871,100	\$ 1,162,541			
Mar-21	\$0.008220	147,309,835	\$ 1,278,201	\$0.006850	130,687,507	\$ 904,038			
Apr-21	\$0.008220	139,886,608	\$ 1,144,234	\$0.006850	127,067,703	\$ 866,149			
May-21 Jun-21	\$0.008220 \$0.008220	119,368,576 126,483,933	\$ 976,402 \$ 1,034,603	\$0.006850 \$0.006850	173,584,480 124,938,411	\$ 1,183,227 \$ 851,635			
Jul-21	\$0.008220	136,478,231	\$ 1,116,354	\$0.006850	134,155,075	\$ 914,459			
Aug-21	\$0.008220	148,691,607	\$ 1,216,256	\$0.006850	143,410,529	\$ 977,549			
Sep-21	\$0.008220	147,818,775	\$ 1,209,116	\$0.006850	146,843,606	\$ 1,000,950			
Oct-21	\$0.008220	152,044,950	\$ 1,243,685	\$0.006850	115,199,646	\$ 785,251			
Nov-21	\$0.008220	123,142,558 118,609,259	\$ 1,007,272 \$ 970,191	\$0.006850 \$0.006850	107,571,188	\$ 733,252 \$ 857,961			
Dec-21 Jan-22	\$0.008220 \$0.008220	134,944,460	\$ 1,074,992	\$0.006850	125,866,482 136,126,914	\$ 857,96 ² \$ 904,847			
Feb-22	\$0.009500	144,252,503	\$ 1,179,945	\$0.007800	134,425,567	\$ 916,303			
Mar-22	\$0.009500	156,985,657	\$ 1,480,300	\$0.007800	149,412,737	\$ 1,156,292			
Apr-22	\$0.009500	122,425,772	\$ 1,154,555	\$0.007800	115,313,935	\$ 892,883			
May-22	\$0.009500	127,642,605	\$ 1,203,753	\$0.007800	124,712,169	\$ 965,654			

Jun-22	\$0.009500	125,279,688	\$1,18	1,469	\$0.007800	126,936,730	\$ 982,879
Jul-22	\$0.009500	-	\$	-	\$0.007800	-	\$ -
Aug-22	\$0.009500	-	\$	-	\$0.007800	-	\$ -
Sep-22	\$0.009500	-	\$	-	\$0.007800	-	\$ -
Oct-22	\$0.009500	_	\$	-	\$0.007800	_	\$ -
Nov-22	\$0.009500	_	\$	-	\$0.007800	_	\$ -
Dec-22	\$0.009500	-	\$	-	\$0.007800	-	\$ -
Jan-23	\$0.009500	_	\$	-	\$0.007800	-	\$ -

January 2019 total remittances were increased by \$41,369.38 for the Remittance Excess/Shortfall calculation dated 1/ Note 1: increasing the amount remitted.

January 2020 total remittances were lowered by \$85,548.98 for the Remittance Excess/Shortfall calculation dated 1/17 Note 2: the amount remitted.

February 2021 total remittances were increased by \$155,659.03 for the Remittance Excess/Shortfall calculation dated Note 3: increasing the amount remitted.

January 2022 total remittances were lowered by \$115,264.52 for the Remittance Excess/Shortfall calculation dated 1/2 Note 4: the amount remitted.

PSNH Funding LLC 3 Remittances by Rate Class

	Rate LG							
	Actu	ıal		Act	ual			
RRB	Retail Kwh	Remittance	RRB	Retail Kwh	Remittance	RRB		
Charge/Kwh	<u>Billed</u>	<u>Amount</u>	Charge/Kwh	<u>Billed</u>	<u>Amount</u>	Charge/Kwh		
\$0.003710	61,514,300	\$ 226,666	\$0.013380	155,165,323	\$ 2,061,994	\$0.014300		
\$0.003710	125,811,993	\$ 463,589	\$0.013380	246,053,862	\$ 3,269,814	\$0.014300		
\$0.003710	110,422,152	\$ 406,880	\$0.013380	302,240,249	\$ 4,016,476	\$0.014300		
\$0.003710	100,144,843	\$ 369,011	\$0.013380	308,594,124	\$4,100,912	\$0.014300		
\$0.003710	163,272,203	\$ 601,621	\$0.013380	330,852,895	\$ 4,396,709	\$0.014300		
\$0.003710	96,636,971	\$ 356,085	\$0.013380	231,960,864	\$ 3,082,532	\$0.014300		
\$0.003710	80,181,009	\$ 295,449	\$0.013380	195,815,663	\$ 2,602,197	\$0.014300		
\$0.003710	118,029,995	\$ 437,292	\$0.013380	318,718,610	\$ 4,255,624	\$0.014300		
\$0.003710	81,206,551	\$ 299,228	\$0.013380	287,829,116	\$ 3,824,966	\$0.014300		
\$0.002580	93,198,821	\$ 240,539	\$0.009480	299,808,198	\$ 2,825,545	\$0.010810		
\$0.002580	107,710,786	\$ 276,226	\$0.009480	289,263,546	\$ 2,725,765	\$0.010810		
\$0.002580	91,798,661	\$ 235,420	\$0.009480	241,019,764	\$ 2,271,158	\$0.010810		
\$0.002580	86,737,028	\$ 222,439	\$0.009480	208,859,069	\$ 1,968,104	\$0.010810		
\$0.002580	114,798,042	\$ 294,402	\$0.009480	235,698,438	\$ 2,221,015	\$0.010810		
\$0.002580	103,424,067	\$ 265,233	\$0.009480	294,541,687	\$ 2,775,502	\$0.010810		
\$0.002580	97,543,919	\$ 250,153	\$0.009480	307,020,198	\$ 2,893,088	\$0.010810		
\$0.002580 \$0.002580	130,898,558 75,252,076	\$ 335,692 \$ 192,985	\$0.009480 \$0.009480	277,778,109 184,792,001	\$ 2,617,536 \$ 1,741,317	\$0.010810 \$0.010810		
\$0.002580 \$0.002580	107,014,399 99,000,172	\$ 274,441 \$ 248,973	\$0.009480 \$0.009480	233,578,981 304,450,105	\$ 2,201,043 \$ 2,827,196	\$0.010810 \$0.010810		
\$0.002930	82,181,890	\$ 210,757	\$0.010050	287,666,705	\$ 2,710,718	\$0.011960		
\$0.002930	111,996,037	\$ 325,720	\$0.010050	297,888,142	\$ 2,971,580	\$0.011960		
\$0.002930	92,973,360	\$ 270,396	\$0.010050	265,232,867	\$ 2,645,865	\$0.011960		
\$0.002930	69,520,697	\$ 202,188	\$0.010050	226,915,907	\$ 2,263,629	\$0.011960		
\$0.002930	96,088,449	\$ 279,456	\$0.010050	249,832,775	\$ 2,492,239	\$0.011960		
\$0.002930	116,217,895	\$ 337,999 \$ 236,856	\$0.010050	297,182,415	\$ 2,964,582	\$0.011960		
\$0.002960 \$0.002960	81,440,712 96,252,024	\$ 282,769	\$0.010450 \$0.010450	313,967,595 364,932,709	\$ 3,132,025 \$ 3,784,945	\$0.011410 \$0.011410		
\$0.002960	110,302,591	\$ 324,047	\$0.010450	278,741,417	\$ 2,891,001	\$0.011410		
\$0.002960	97,157,160	\$ 285,428	\$0.010450	235,404,466	\$ 2,441,527	\$0.011410		
\$0.002960	93,959,379	\$ 276,034	\$0.010450	240,392,549	\$ 2,493,261	\$0.011410		
\$0.002960	82,591,029	\$ 242,636	\$0.010450	287,522,391	\$ 2,982,074	\$0.011410		
\$0.002660	89,741,651	\$ 272,593	\$0.008100	316,405,717	\$ 3,357,525	\$0.010980		
\$0.002660	93,599,847	\$ 249,671	\$0.008100	324,918,453	\$ 2,670,303	\$0.010980		
\$0.002660	90,795,893	\$ 240,334	\$0.008100	297,750,542	\$ 2,399,962	\$0.010980		
\$0.002660	83,988,449	\$ 222,315	\$0.008100 \$0.008100	236,272,656	\$ 1,904,431	\$0.010980		
\$0.002660 \$0.002660	98,690,386 98,124,871	\$ 261,230 \$ 259,733	\$0.008100	234,084,956 272,047,236	\$ 1,886,797 \$ 2,192,785	\$0.010980 \$0.010980		
\$0.002660	101,709,355	\$ 269,221	\$0.008100	321,450,083	\$ 2,590,987	\$0.010980		
\$0.002660	104,137,572	\$ 275,649	\$0.008100	314,757,254	\$ 2,537,041	\$0.010980		
\$0.002660	108,670,715	\$ 287,648	\$0.008100	324,257,096	\$ 2,613,613	\$0.010980		
\$0.002660	95,617,525	\$ 253,096	\$0.008100	228,333,121	\$ 1,840,436	\$0.010980		
\$0.002660 \$0.002660	101,464,831 93,393,316	\$ 268,574 \$ 240,581	\$0.008100 \$0.008100	235,081,309 298,052,575	\$ 1,894,828 \$ 2,346,205	\$0.010980 \$0.010980		
\$0.002000	85,320,294	\$ 225,840	\$0.009600	337,316,886	\$ 2,340,203	\$0.012600		
\$0.003000	105,339,315	\$ 313,711	\$0.009600	350,101,833	\$ 3,336,220	\$0.012600		
\$0.003000	74,669,034	\$ 222,372	\$0.009600	265,382,205	\$ 2,529,071	\$0.012600		
\$0.003000	93,185,686	\$ 277,516	\$0.009600	255,539,910	\$ 2,435,275	\$0.012600		

\$0.003000	93,476,048	\$ 2	78,381	\$0.009600	240,384,215	\$ 2,2	290,842	\$0.012600
\$0.003000	_	\$	-	\$0.009600	-	\$	-	\$0.012600
\$0.003000	_	\$	-	\$0.009600	-	\$	-	\$0.012600
\$0.003000	_	\$	-	\$0.009600	-	\$	-	\$0.012600
\$0.003000	_	\$	-	\$0.009600	-	\$	-	\$0.012600
\$0.003000	_	\$	-	\$0.009600	-	\$	-	\$0.012600
\$0.003000	-	\$	-	\$0.009600	-	\$	-	\$0.012600
\$0.003000	_	\$	-	\$0.009600	_	\$	-	\$0.012600

/18/2019. This is due to when the bad debt was reconciled in the Annual Reconciliaton, it was determined PSNH Funding 3 had remitted for 1/2020. This is due to when the bad debt was reconciled in the Annual Reconciliaton, it was determined PSNH Funding 3 had remitted to 1/29/2021. This is due to when the bad debt was reconciled in the Annual Reconciliaton, it was determined PSNH Funding 3 had remitted 27/2022. This is due to when the bad debt was reconciled in the Annual Reconciliaton, it was determined PSNH Funding 3 had remitted

Rate OL			Total			ch	ecl	ck		
Act	ual		-	Act	ual	•'				
Retail Kwh Billed		mittance Amount		Retail Kwh Billed	Remittance Amount		Remittance Amount	<u>\</u>	/ariance	
844,739	\$	11,998		397,047,202	\$ 4,264,689		\$ 4,264,689	\$	(0	
822,477	\$	11,681		676,263,163	\$ 7,059,379		\$7,059,379	\$	(0	
872,482	\$	12,392		721,738,799	\$ 7,812,154		\$ 7,812,154	\$	((
45,221	\$	642		702,912,858	\$ 7,699,601		\$7,699,602	\$	((
2,009,369	\$	28,539		859,933,664	\$ 9,001,473		\$ 9,001,473	\$	ì	
1,177,321	\$	16,721		598,651,378	\$ 6,394,650		\$ 6,394,650	\$	((
1,007,836	\$	14,314		475,082,960	\$ 5,075,782		\$ 5,075,782	\$	(
1,345,008	\$	19,310		760,733,154	\$ 8,261,620		\$ 8,261,620	\$	·	
66,935	\$	951		626,573,014	\$ 6,942,644		\$ 6,942,644	\$	(
2,265,071	\$	28,790		679,335,461	\$ 5,386,751		\$ 5,386,751	\$	()	
1,089,303	\$	11,705		690,441,772	\$ 5,367,551		\$ 5,367,552	\$	(1	
1,117,247	\$	12,005		596,764,376	\$ 4,630,903		\$ 4,630,903	Ψ \$	()	
38,951	\$	419		530,677,330	\$ 4,030,903		\$ 4,030,903	φ \$	(1	
1,534,836	\$	16,492		641,270,829	\$ 4,851,671		\$ 4,851,671	\$	- ((
1,752,371	\$	18,829		699,981,854	\$ 5,477,957		\$ 5,477,957	\$		
44,689	\$	480		693,482,376	\$ 5,472,490		\$ 5,472,490	\$	(
1,903,903	\$	20,458		742,066,275	\$ 5,634,479		\$ 5,634,479	\$	(
1,141,896	\$	12,270		467,759,293	\$ 3,606,599		\$ 3,606,599	\$	(
1,224,554	\$	13,158		612,792,446	\$ 4,658,938		\$ 4,658,938	\$	(
1,351,778	\$	14,098		693,743,750	\$ 5,378,664		\$ 5,378,664	\$	(
66,070 2,445,584	\$ \$	710 27,608		632,501,899 709,257,127	\$ 5,035,490 \$ 5,867,775		\$ 5,035,490 \$ 5,867,775	\$ \$	(I (I	
1,060,992	\$	12,596		630,397,468	\$ 5,249,900		\$ 5,249,900	\$	(
935,972	\$	11,111		491,233,118	\$ 4,130,622		\$ 4,130,622	\$	((
793,364	\$	9,418		569,028,541	\$ 4,678,601		\$ 4,678,601	\$		
762,848	\$	9,056		703,899,849	\$ 5,781,963		\$ 5,781,963	\$	(
782,968	\$	9,295		643,464,071	\$ 5,496,206		\$ 5,496,206	\$	(
887,318	\$	10,048		760,428,818	\$ 7,575,258		\$7,575,258	\$		
1,006,396	\$	11,397		667,828,536	\$ 6,434,230		\$ 6,434,230	\$	((
63,563	\$	720		586,630,967	\$ 5,661,468		\$ 5,661,468	\$	(
2,278,646	\$	25,804		577,862,241	\$ 5,583,287		\$ 5,583,287	\$	(
64,444	\$	730		620,972,514	\$ 6,141,318		\$ 6,141,319	\$	(
1,309,794 2,152,241	\$	15,611 23,518		679,926,601 698,667,883	\$ 6,867,235 \$ 5,125,732		\$ 6,867,235 \$ 5,125,732	\$ \$	((
636,487	\$	6,954		656,137,233	\$ 4,657,632		\$ 4,657,632	\$	- (
47,813	\$	522		613,261,974	\$ 4,286,897		\$ 4,286,897	\$		
766,007	\$	8,370		584,963,693	\$ 4,042,635		\$ 4,042,635	\$		
1,444,038	\$	15,778		642,249,451	\$ 4,499,109		\$ 4,499,109	\$		
40,962	\$	448		715,302,536	\$ 5,054,461		\$ 5,054,461	\$		
1,472,707 48,272	\$ \$	16,091 527		715,029,914 700,220,679	\$ 5,038,847 \$ 4,930,724		\$ 5,038,847 \$ 4,930,724	\$ \$	(
858,232	\$	9,377		555,522,624	\$ 3,843,433		\$ 3,843,433	\$	(
1,945,712	\$	21,259		582,967,593	\$ 4,012,813		\$ 4,012,813	\$	(
921,877	\$	9,496		663,439,142	\$ 4,576,122		\$ 4,576,122	\$		
62,063	\$	678		701,377,313	\$ 5,041,645		\$ 5,041,645	\$		
1,953,531	\$	22,803		763,793,073	\$ 6,309,327		\$ 6,309,327	\$	(
879,945 756 499	\$ \$	11,006		578,670,891	\$ 4,809,887 \$ 4,801,660		\$ 4,809,887 \$ 4,891,660	\$ \$	-	
756,499	Ф	9,462		601,836,869	\$ 4,891,660		\$ 4,891,660	Ф		

653,554	\$ 8,175	586,730,235	\$ 4,7	41,746	\$ 4,741,746	\$ -
-	\$ -	-	\$	-		
-	\$ -	_	\$	-		
-	\$ -	_	\$	-		
-	\$ -	_	\$	-		
-	\$ -	_	\$	-		
-	\$ -	_	\$	-		
-	\$ -	_	\$	-		

i too little in 2018. Therefore, the Trust received \$41,369.38 from PSNH Funding 3 on 1/18/2019 by oo much in 2019. Therefore, the Trust returned \$85,548.98 to PSNH Funding 3 on 1/17/2020 by reducing ted too little in 2020. Therefore, the Trust received \$155,659.03 from PSNH Funding 3 on 2/05/2021 by too much in 2021. Therefore, the Trust returned \$115,264.52 to PSNH Funding 3 on 1/28/2022 by reducing

PSNH Funding LLC 3

Daily Remittances

	Daily KWH Billed			
Date Billed	LPB <u>40</u>	LPB <u>41</u>	C2 <u>G</u>	<u>Total</u>
5/8/18	0	59,350	8,601,456	8,660,806
5/9/18			1,310,121	1,310,121
5/10/18		61,600	14,798,652	14,860,252
5/11/18			6,969,572	6,969,572
5/14/18		(21,800)	8,032,225	8,010,425
5/15/18		8,300	2,264,968	2,273,268
5/16/18			4,479,844	4,479,844
5/17/18		39,551	5,964,423	6,003,974
5/18/18			3,275,801	3,275,801
5/21/18		22,170	1,141,745	1,163,915
5/22/18			5,543,373	5,543,373
5/23/18	9,600	3,275	3,653,592	3,666,467
5/24/18		1,000	6,884,439	6,885,439
5/25/18			6,776,407	6,776,407

	I			
5/29/18		2,800	4,481,294	4,484,094
5/30/18		11,180	6,348,451	6,359,631
5/31/18			311,935	311,935
6/1/18		69,946	10,143,870	10,213,816
6/4/18		5,400	12,688,855	12,694,255
6/5/18		34,800	9,592,474	9,627,274
6/6/18		23,650	3,509,148	3,532,798
6/7/18		60,200	8,746,172	8,806,372
6/8/18		25,800	4,468,050	4,493,850
6/11/18		81,600	14,018,238	14,099,838
6/12/18			8,247,407	8,247,407
6/13/18		2,500	7,823,681	7,826,181
6/14/18		10,400	3,173,470	3,183,870
6/15/18		360	4,330,544	4,330,904
6/18/18		19,750	7,264,798	7,284,548
6/19/18	80		532,959	533,039
6/20/18		38,564	4,683,085	4,721,649
6/21/18		8,880	6,632,476	6,641,356
6/22/18	6,560	5,600	4,348,716	4,360,876
6/25/18	640	2,000	8,464,606	8,467,246

	I			
6/26/18			8,208,374	8,208,374
6/27/18		2,400	4,755,009	4,757,409
6/28/18		3,280	7,086,845	7,090,125
6/29/18			285,527	285,527
7/2/18		80,296	11,208,852	11,289,148
7/3/18		6,000	12,937,341	12,943,341
7/5/18		63,920	9,822,951	9,886,871
7/6/18		29,600	4,026,779	4,056,379
7/9/18		74,500	10,616,488	10,690,988
7/10/18			5,539,809	5,539,809
7/11/18		77,800	15,395,025	15,472,825
7/12/18		8,800	8,386,242	8,395,042
7/13/18			9,545,471	9,545,471
7/16/18		12,000	3,775,443	3,787,443
7/17/18			5,236,203	5,236,203
7/18/18		23,731	8,017,532	8,041,263
7/19/18			4,807,405	4,807,405
7/20/18		76,870	1,245,449	1,322,319
7/23/18		11,085	7,410,622	7,421,707
7/24/18	10,400	3,275	5,505,057	5,518,732

	1		
7/25/18	3,300	9,405,633	9,408,933
7/26/18		9,109,837	9,109,837
7/27/18	4,000	5,223,952	5,227,952
7/30/18	8,480	8,748,532	8,757,012
7/31/18		325,725	325,725
8/1/18	18,100	197,630	215,730
8/2/18	67,941	12,659,555	12,727,496
8/3/18	4,200	7,663,926	7,668,126
8/6/18	48,800	19,154,201	19,203,001
8/7/18	36,350	4,542,580	4,578,930
8/8/18	80,200	10,988,809	11,069,009
8/9/18		7,049,807	7,049,807
8/10/18	75,800	15,523,244	15,599,044
8/13/18	1,900	9,826,392	9,828,292
8/14/18	16,800	9,714,795	9,731,595
8/15/18	21,300	3,315,008	3,336,308
8/16/18	600	5,497,511	5,498,111
8/17/18	23,043	8,773,599	8,796,642
8/20/18		5,005,039	5,005,039
8/21/18	102,590	1,954,732	2,057,322

	1			
8/22/18		39,220	7,186,972	7,226,192
8/23/18	10,400	3,435	6,277,240	6,291,075
8/24/18		2,200	7,948,734	7,950,934
8/27/18			9,089,386	9,089,386
8/28/18		4,200	5,965,269	5,969,469
8/29/18			8,189,772	8,189,772
8/30/18			276,040	276,040
8/31/18		13,360	52,428	65,788
9/4/18		126,484	27,541,720	27,668,204
9/5/18		45,200	10,836,577	10,881,777
9/6/18		35,900	4,339,714	4,375,614
9/7/18		97,400	10,534,243	10,631,643
9/10/18		640	7,106,363	7,107,003
9/11/18		106,200	15,221,010	15,327,210
9/12/18		0	10,050,771	10,050,771
9/13/18			4,990,697	4,990,697
9/14/18		11,400	5,605,930	5,617,330
9/17/18		160	5,375,512	5,375,672
9/18/18		25,961	7,966,159	7,992,120
9/19/18			5,530,657	5,530,657

	I			
9/20/18		109,020	1,465,756	1,574,776
9/21/18		0	6,937,218	6,937,218
9/24/18	9,600	7,510	4,278,829	4,295,939
9/25/18		22,170	9,051,141	9,073,311
9/26/18		46,642	8,527,093	8,573,735
9/27/18		5,350	4,346,313	4,351,663
9/28/18		27,200	7,990,546	8,017,746
10/1/18		68,076	10,330,271	10,398,347
10/2/18		27,600	13,046,546	13,074,146
10/3/18			8,754,554	8,754,554
10/4/18	320	23,600	4,856,313	4,880,233
10/5/18		94,800	6,736,653	6,831,453
10/9/18			5,585,434	5,585,434
10/10/18	160	97,200	11,862,494	11,959,854
10/11/18			8,012,175	8,012,175
10/12/18			6,495,602	6,495,602
10/15/18		10,900	3,619,890	3,630,790
10/16/18			3,310,657	3,310,657
10/17/18		18,061	6,722,564	6,740,625
10/18/18	80	14,700	3,980,999	3,995,779

	I			
10/19/18		63,046	1,112,820	1,175,866
10/22/18		4,400	5,786,420	5,790,820
10/23/18	9,920	875	3,517,002	3,527,797
10/24/18	160	0	7,049,307	7,049,467
10/25/18		200	6,894,209	6,894,409
10/26/18		11,800	4,537,608	4,549,408
10/29/18		17,240	6,511,877	6,529,117
10/30/18			114,449	114,449
10/31/18		12,615	85,578	98,193
11/1/18		119,269	29,232,273	29,351,542
11/2/18		42,820	3,285,119	3,327,939
11/5/18		61,200	8,617,367	8,678,567
11/6/18		8,240	5,614,521	5,622,761
11/7/18		103,200	10,719,333	10,822,533
11/8/18		100	7,439,181	7,439,281
11/9/18		(20,740)	5,537,035	5,516,295
11/13/18		9,400	2,960,119	2,969,519
11/14/18			4,519,637	4,519,637
11/15/18		16,500	9,419,964	9,436,464
11/16/18			893,116	893,116

	I			
11/19/18		68,091	1,360,165	1,428,256
11/20/18		12,500	5,755,912	5,768,412
11/21/18	7,040	360	3,684,628	3,692,028
11/23/18		8,240	99,464	107,704
11/26/18		1,750	8,069,984	8,071,734
11/27/18		7,225	5,498,766	5,505,991
11/28/18		15,222	5,914,442	5,929,664
11/29/18		29,560	8,929,946	8,959,506
11/30/18			244,018	244,018
12/3/18		93,299	24,324,328	24,417,627
12/4/18		59,300	12,335,192	12,394,492
12/5/18		36,300	1,251,605	1,287,905
12/6/18		57,000	9,552,803	9,609,803
12/7/18		26,220	6,799,016	6,825,236
12/10/18		120,200	13,532,114	13,652,314
12/11/18		100	9,365,064	9,365,164
12/12/18			6,898,900	6,898,900
12/13/18		8,740	4,735,331	4,744,071
12/14/18			4,355,639	4,355,639
12/17/18		1,016,926	7,403,886	8,420,812

	1			
12/18/18		(977,600)	4,950,033	3,972,433
12/19/18		46,484	1,344,122	1,390,606
12/20/18		13,680	6,536,886	6,550,566
12/21/18	10,240	3,910	4,001,137	4,015,287
12/24/18		6,000	82,556	88,556
12/26/18		4,400	7,819,222	7,823,622
12/27/18		400	5,964,306	5,964,706
12/28/18		1,600	7,018,821	7,020,421
12/31/18		19,040	7,548,166	7,567,206
1/2/19		78,700	17,640,226	17,718,926
1/3/19	1,593,120	26,600	7,575,194	9,194,914
1/4/19	#########	30,000	10,070,237	8,507,117
1/7/19		33,500	4,045,901	4,079,401
1/8/19		84,700	9,689,937	9,774,637
1/9/19			6,442,170	6,442,170
1/10/19		145,040	13,886,295	14,031,335
1/11/19			8,992,958	8,992,958
1/14/19			7,208,455	7,208,455
1/15/19		9,780	4,929,934	4,939,714
1/16/19			4,649,705	4,649,705

	ı			
1/17/19		34,666	8,604,291	8,638,957
1/18/19	80	9,200	3,982,568	3,991,848
1/21/19			54,092	54,092
1/22/19		21,500	7,607,830	7,629,330
1/23/19	9,600	14,755	4,534,095	4,558,450
1/24/19		2,000	12,563,436	12,565,436
1/25/19			3,094,175	3,094,175
1/28/19		37,084	5,206,189	5,243,273
1/29/19		40,870	7,088,259	7,129,129
1/30/19			166,898	166,898
1/31/19			162,216	162,216
2/1/19		52,900	24,493,019	24,545,919
2/4/19		30,400	10,087,282	10,117,682
2/5/19		106,600	3,920,535	4,027,135
2/6/19	1,593,280	73,400	9,161,523	10,828,203
2/7/19	-1,593,120	30,260	6,999,802	5,436,942
2/8/19		117,200	14,215,199	14,332,399
2/11/19			9,500,685	9,500,685
2/12/19			6,863,127	6,863,127
2/13/19		11,060	4,320,004	4,331,064

	ı			
2/14/19			9,047,058	9,047,058
2/15/19		54,236	2,327,337	2,381,573
2/19/19		8,400	5,096,625	5,105,025
2/20/19		19,000	1,633,562	1,652,562
2/21/19			6,711,331	6,711,331
2/22/19	9,760	1,035	4,119,998	4,130,793
2/25/19	1,600	3,400	8,703,370	8,708,370
2/26/19		10,150	5,310,073	5,320,223
2/27/19			8,983,262	8,983,262
2/28/19		16,880	7,490,017	7,506,897
3/1/19		78,200	11,042,769	11,120,969
3/4/19		11,200	13,307,939	13,319,139
3/5/19		27,600	9,213,325	9,240,925
3/6/19		50,955	3,684,281	3,735,236
3/7/19		69,700	8,926,399	8,996,099
3/8/19			6,998,333	6,998,333
3/11/19		69,300	14,402,405	14,471,705
3/12/19		(11,100)	8,701,197	8,690,097
3/13/19			6,535,891	6,535,891
3/14/19		48,400	4,355,929	4,404,329

	ı			
3/15/19			4,311,037	4,311,037
3/18/19		54,887	7,317,307	7,372,194
3/19/19		5,200	4,225,549	4,230,749
3/20/19		43,000	1,147,778	1,190,778
3/21/19		26,640	6,180,843	6,207,483
3/22/19	10,400	31,661	3,686,261	3,728,322
3/25/19		13,785	7,495,071	7,508,856
3/26/19		400	7,168,402	7,168,802
3/27/19		29,595	4,572,713	4,602,308
3/28/19		29,200	6,483,064	6,512,264
3/29/19			235,591	235,591
4/1/19		101,300	11,018,383	11,119,683
4/2/19		10,400	11,473,013	11,483,413
4/3/19		26,800	9,253,220	9,280,020
4/4/19		30,000	1,309,738	1,339,738
4/5/19		70,400	10,692,876	10,763,276
4/8/19		27,800	6,600,879	6,628,679
4/9/19		99,400	12,410,821	12,510,221
4/10/19			7,938,273	7,938,273
4/11/19			5,866,957	5,866,957

	1			
4/12/19		9,300	4,050,411	4,059,711
4/15/19		22,080	101,456	123,536
4/16/19			4,173,929	4,173,929
4/17/19		23,971	6,409,709	6,433,680
4/18/19		3,600	4,218,533	4,222,133
4/19/19			110,866	110,866
4/22/19		51,142	1,305,662	1,356,804
4/23/19			6,285,743	6,285,743
4/24/19	11,040	10,475	3,848,311	3,869,826
4/25/19		1,800	7,645,036	7,646,836
4/26/19			7,343,730	7,343,730
4/29/19		10,200	4,718,003	4,728,203
4/30/19		32,480	7,032,431	7,064,911
5/1/19		27,100	291,709	318,809
5/2/19		46,600	9,933,740	9,980,340
5/3/19		22,600	11,656,388	11,678,988
5/6/19		29,200	9,165,250	9,194,450
5/7/19		30,440	3,077,735	3,108,175
5/8/19		74,500	9,230,152	9,304,652
5/9/19		17,380	6,164,476	6,181,856

5/10/19		101,200	12,588,312	12,689,512
5/13/19		100	8,385,201	8,385,301
5/14/19			6,491,390	6,491,390
5/15/19		35,000	3,935,566	3,970,566
5/16/19			3,577,172	3,577,172
5/17/19		23,131	6,054,659	6,077,790
5/20/19	80	5,600	3,629,530	3,635,210
5/21/19		32,570	1,510,424	1,542,994
5/22/19			5,446,185	5,446,185
5/23/19	6,400	13,260	3,081,953	3,101,613
5/24/19		11,485	7,013,681	7,025,166
5/28/19		400	7,340,303	7,340,703
5/29/19	960	5,600	4,297,138	4,303,698
5/30/19		39,660	6,230,298	6,269,958
5/31/19			130,060	130,060
6/3/19		96,100	10,189,232	10,285,332
6/4/19		6,000	11,845,969	11,851,969
6/5/19		36,400	8,136,622	8,173,022
6/6/19		29,200	3,458,482	3,487,682
6/7/19		76,400	8,141,245	8,217,645

	ı			
6/10/19			6,334,561	6,334,561
6/11/19		82,000	13,529,819	13,611,819
6/12/19			8,046,111	8,046,111
6/13/19			6,151,673	6,151,673
6/14/19		10,000	2,916,413	2,926,413
6/17/19		160	4,900,437	4,900,597
6/18/19		35,390	6,908,653	6,944,043
6/19/19		4,400	4,246,161	4,250,561
6/20/19		65,444	3,929,499	3,994,943
6/21/19			3,252,644	3,252,644
6/24/19	9,600	11,990	3,756,512	3,778,102
6/25/19		2,200	8,064,008	8,066,208
6/26/19		1,750	7,072,957	7,074,707
6/27/19		14,000	4,043,010	4,057,010
6/28/19		13,040	7,116,474	7,129,514
7/1/19	320	16,400	251,388	268,108
7/2/19		50,700	10,206,785	10,257,485
7/3/19		2,200	12,185,554	12,187,754
7/5/19		37,600	8,404,761	8,442,361
7/8/19		72,180	4,495,923	4,568,103

	1			
7/9/19		95,900	10,031,231	10,127,131
7/10/19		7,800	6,626,980	6,634,780
7/11/19		94,800	14,226,327	14,321,127
7/12/19		3,400	10,116,986	10,120,386
7/15/19	23,400		7,406,451	7,429,851
7/16/19		11,500	3,615,935	3,627,435
7/17/19		2,759	5,453,892	5,456,651
7/18/19		33,691	8,620,645	8,654,336
7/19/19		8,400	4,461,081	4,469,481
7/22/19		133,655	1,305,479	1,439,134
7/23/19		7,100	7,670,813	7,677,913
7/24/19	10,560	35,760	4,259,931	4,306,251
7/25/19		2,800	9,168,922	9,171,722
7/26/19		45,000	8,522,215	8,567,215
7/29/19			6,017,249	6,017,249
7/30/19		20,960	8,580,141	8,601,101
7/31/19	160	0	161,482	161,642
8/1/19		2,121,100	12,510,245	14,631,345
8/2/19		(1,994,400)	45,948	(1,948,452)
8/5/19		2,058,600	16,161,218	18,219,818

	I			
8/6/19		(1,937,004)	10,473,333	8,536,329
8/7/19		62,300	6,489,648	6,551,948
8/8/19		115,950	8,575,076	8,691,026
8/9/19			8,125,588	8,125,588
8/12/19		101,000	17,121,228	17,222,228
8/13/19		200	10,653,009	10,653,209
8/14/19	22,200		7,327,573	7,349,773
8/15/19		11,300	3,055,431	3,066,731
8/16/19			6,043,216	6,043,216
8/19/19		37,523	8,728,215	8,765,738
8/20/19		89,800	4,401,653	4,491,453
8/21/19		105,710	2,364,884	2,470,594
8/22/19			7,311,384	7,311,384
8/23/19	9,920	8,315	3,620,774	3,639,009
8/26/19	640	2,400	10,512,780	10,515,820
8/27/19		71,575	9,066,787	9,138,362
8/28/19			5,426,331	5,426,331
8/29/19		54,160	7,857,807	7,911,967
8/30/19			139,072	139,072
9/3/19		99,475	12,533,508	12,632,983

1			
	84,400	13,571,179	13,655,579
	48,800	9,411,760	9,460,560
	42,800	3,930,959	3,973,759
	132,400	10,099,362	10,231,762
	11,700	7,355,182	7,366,882
	70,200	14,298,126	14,368,326
	200	8,993,990	8,994,190
20,600		6,574,956	6,595,556
	11,100	4,437,617	4,448,717
	160	4,280,096	4,280,256
	2,029,041	7,018,341	9,047,382
	92,300	3,827,277	3,919,577
	(1,923,580)	1,869,995	(53,585)
		6,529,348	6,529,348
9,760	25,575	3,870,488	3,905,823
	1,800	7,672,615	7,674,415
	71,120	7,519,790	7,590,910
	22,000	4,656,286	4,678,286
	23,200	7,241,753	7,264,953
	98,274	9,560,470	9,658,744
		48,800 42,800 132,400 11,700 70,200 200 20,600 11,100 160 2,029,041 92,300 (1,923,580) 9,760 25,575 1,800 71,120 22,000 23,200	48,800 9,411,760 42,800 3,930,959 132,400 10,099,362 11,700 7,355,182 70,200 14,298,126 200 8,993,990 20,600 6,574,956 11,100 4,437,617 160 4,280,096 2,029,041 7,018,341 92,300 3,827,277 (1,923,580) 1,869,995 6,529,348 9,760 25,575 3,870,488 1,800 7,672,615 71,120 7,519,790 22,000 4,656,286 23,200 7,241,753

	1			
10/2/19		44,300	9,557,279	9,601,579
10/3/19		30,400	9,498,032	9,528,432
10/4/19		32,600	3,364,537	3,397,137
10/7/19		96,600	7,960,382	8,056,982
10/8/19			5,958,156	5,958,156
10/9/19		73,400	11,712,654	11,786,054
10/10/19		1,600	7,495,904	7,497,504
10/11/19	19,800		3,356,959	3,376,759
10/15/19		18,180	5,652,285	5,670,465
10/16/19			4,345,663	4,345,663
10/17/19		2,022,181	130,080	2,152,261
10/18/19	80	39,900	7,906,089	7,946,069
10/21/19		(1,950,254)	3,320,569	1,370,315
10/22/19	3,632	42,415	5,827,915	5,873,962
10/23/19	103,946	19,735	3,431,656	3,555,337
10/24/19	97,265	1,600	7,070,942	7,169,807
10/25/19		41,550	6,436,715	6,478,265
10/28/19		16,400	4,403,452	4,419,852
10/29/19		19,880	6,011,598	6,031,478
10/30/19			106,812	106,812

	I			
10/31/19		3,300	86,923	90,223
11/1/19		183,227	26,318,529	26,501,756
11/4/19		36,590	3,812,077	3,848,667
11/5/19		90,400	6,715,897	6,806,297
11/6/19		39,100	6,486,622	6,525,722
11/7/19		87,400	12,654,103	12,741,503
11/8/19		100	7,168,277	7,168,377
11/12/19	23,400	250	5,848,581	5,872,231
11/13/19		8,000	3,944,705	3,952,705
11/14/19	9,539		3,625,617	3,635,156
11/15/19	79,999	20,020	6,923,266	7,023,285
11/18/19		72,700	3,426,179	3,498,879
11/19/19		54,256	135,425	189,681
11/20/19			6,242,802	6,242,802
11/21/19	6,560	16,945	3,575,080	3,598,585
11/22/19		3,600	7,195,008	7,198,608
11/25/19		30,750	5,485,921	5,516,671
11/26/19		16,000	4,756,558	4,772,558
11/27/19		20,680	7,351,389	7,372,069
11/29/19			955,471	955,471

12/2/19		143,609	8,262,362	8,405,971
12/3/19		43,400	15,577,757	15,621,157
12/4/19		30,800	9,752,046	9,782,846
12/5/19		34,400	3,758,559	3,792,959
12/6/19		74,700	8,913,884	8,988,584
12/9/19		6,820	11,300,013	11,306,833
12/10/19		114,200	10,371,785	10,485,985
12/11/19		520	9,127,855	9,128,375
12/12/19	19,800		6,813,332	6,833,132
12/13/19		8,300	3,873,806	3,882,106
12/16/19			4,464,218	4,464,218
12/17/19	4,000	21,806	7,168,549	7,194,355
12/18/19		91,300	4,519,074	4,610,374
12/19/19	116,192	70,564	2,001,997	2,188,753
12/20/19			5,685,592	5,685,592
12/23/19	11,680	10,395	4,219,500	4,241,575
12/24/19			101,846	101,846
12/26/19		2,800	8,706,445	8,709,245
12/27/19		39,700	8,403,038	8,442,738
12/30/19		17,200	5,384,215	5,401,415

12/31/19		25,000	7,833,823	7,858,823
1/2/20	250	183,449	11,540,716	11,724,415
1/3/20		74,200	13,111,881	13,186,081
1/6/20		32,000	9,834,488	9,866,488
1/7/20		39,700	4,081,635	4,121,335
1/8/20		61,700	9,713,133	9,774,833
1/9/20			7,193,364	7,193,364
1/10/20		124,000	13,845,861	13,969,861
1/13/20		28,080	9,341,960	9,370,040
1/14/20	30,600	20,900	7,363,691	7,415,191
1/15/20	500	9,100	4,347,743	4,357,343
1/16/20		250	5,011,561	5,011,811
1/17/20		23,486	9,979,917	10,003,403
1/20/20			346,348	346,348
1/21/20	80	123,184	1,865,234	1,988,498
1/22/20			7,474,175	7,474,175
1/23/20	10,400	9,195	3,953,850	3,973,445
1/24/20	38,073	2,400	7,702,462	7,742,935
1/27/20		42,200	8,165,199	8,207,399
1/28/20		31,928	4,671,480	4,703,408

1/29/20		21,920	6,862,179	6,884,099
1/30/20			98,527	98,527
1/31/20			99,659	99,659
2/3/20		190,227	23,990,214	24,180,441
2/4/20		40,600	8,895,536	8,936,136
2/5/20		35,800	3,941,220	3,977,020
2/6/20		95,900	8,562,660	8,658,560
2/7/20			6,787,653	6,787,653
2/10/20		148,100	13,854,585	14,002,685
2/11/20			8,371,685	8,371,685
2/12/20	26,600	400	6,437,325	6,464,325
2/13/20	500	34,740	4,531,885	4,567,125
2/14/20			4,204,319	4,204,319
2/18/20		2,028,689	7,504,445	9,533,134
2/19/20		(1,943,600)	4,908,194	2,964,594
2/20/20		51,548	1,380,961	1,432,509
2/21/20		35,000	6,492,790	6,527,790
2/24/20	10,080	17,850	3,910,518	3,938,448
2/25/20		2,600	8,523,795	8,526,395
2/26/20		39,050	8,434,977	8,474,027

2/27/20		16,400	4,436,326	4,452,726
2/28/20		27,640	7,481,820	7,509,460
3/2/20		138,713	11,612,825	11,751,538
3/3/20		58,300	12,441,644	12,499,944
3/4/20		31,200	8,627,289	8,658,489
3/5/20		54,980	5,312,055	5,367,035
3/6/20		17,583,160	6,922,421	24,505,581
3/9/20		(17,487,750)	3,655,507	(13,832,243)
3/10/20		95,400	16,198,140	16,293,540
3/11/20		2,600	8,159,411	8,162,011
3/12/20	24,600		6,086,219	6,110,819
3/13/20	250	9,440	4,168,573	4,178,263
3/16/20			4,374,188	4,374,188
3/17/20		2,043,547	6,042,287	8,085,834
3/18/20		(1,972,200)	4,472,466	2,500,266
3/19/20		49,811	1,256,856	1,306,667
3/20/20		15,500	5,628,126	5,643,626
3/23/20	9,920	6,035	3,476,717	3,492,672
3/24/20		2,400	663,639	666,039
3/25/20		33,875	12,942,286	12,976,161

	ı			
3/26/20		14,600	4,108,886	4,123,486
3/27/20		25,080	5,846,875	5,871,955
3/30/20			174,947	174,947
3/31/20			107,612	107,612
4/1/20		167,500	19,824,754	19,992,254
4/2/20		55,700	7,719,879	7,775,579
4/3/20		32,100	3,093,265	3,125,365
4/6/20		66,160	8,125,081	8,191,241
4/7/20		12,580	5,612,775	5,625,355
4/8/20		111,600	11,055,155	11,166,755
4/9/20			6,811,571	6,811,571
4/10/20			81,447	81,447
4/13/20	24,400		5,543,961	5,568,361
4/14/20	250	7,700	3,871,460	3,879,410
4/15/20		250	3,438,753	3,439,003
4/16/20		46,771	5,270,519	5,317,290
4/17/20		27,200	3,738,762	3,765,962
4/20/20			90,591	90,591
4/21/20		47,542	1,195,587	1,243,129
4/22/20			5,517,515	5,517,515

	ı			
4/23/20	9,600	4,550	3,272,794	3,286,944
4/24/20		1,600	5,889,672	5,891,272
4/27/20		43,275	6,716,520	6,759,795
4/28/20		15,200	4,019,679	4,034,879
4/29/20		12,160	5,614,222	5,626,382
4/30/20			195,498	195,498
5/1/20		212,000	8,786,753	8,998,753
5/4/20		62,780	9,804,523	9,867,303
5/5/20		26,800	7,940,003	7,966,803
5/6/20		34,200	3,090,204	3,124,404
5/7/20		101,780	7,310,701	7,412,481
5/8/20		23,400	5,317,145	5,340,545
5/11/20		84,600	11,259,917	11,344,517
5/12/20		10,520	7,371,492	7,382,012
5/13/20	23,600		4,814,252	4,837,852
5/14/20		12,440	3,527,097	3,539,537
5/15/20	250	6,160	3,126,691	3,133,101
5/18/20		33,351	5,308,811	5,342,162
5/19/20	80	30,400	3,844,676	3,875,156
5/20/20		34,070	1,037,715	1,071,785

	ı			
5/21/20		6,885	4,757,887	4,764,772
5/22/20	6,400	11,995	2,879,387	2,897,782
5/26/20		1,400	6,285,298	6,286,698
5/27/20		39,000	6,143,659	6,182,659
5/28/20		13,400	3,357,033	3,370,433
5/29/20		5,320	5,348,329	5,353,649
6/1/20		17,500	240,277	257,777
6/2/20		91,131	8,996,014	9,087,145
6/3/20		1,672,520	9,396,941	11,069,461
6/4/20		(1,567,120)	7,640,998	6,073,878
6/5/20		68,200	3,110,514	3,178,714
6/8/20		114,540	8,190,592	8,305,132
6/9/20		103,000	6,211,306	6,314,306
6/10/20		76,000	13,503,008	13,579,008
6/11/20		5,100	5,211,849	5,216,949
6/12/20	20,800		7,582,731	7,603,531
6/15/20	250	17,000	1,840,638	1,857,888
6/16/20		160	3,874,740	3,874,900
6/17/20		36,830	5,774,911	5,811,741
6/18/20		40,800	4,157,920	4,198,720

	ı			
6/19/20		43,764	1,150,265	1,194,029
6/22/20		8,080	6,060,154	6,068,234
6/23/20	9,760	3,280	3,698,399	3,711,439
6/24/20	960	1,800	7,192,979	7,195,739
6/25/20		61,400	6,787,480	6,848,880
6/26/20		17,200	4,845,049	4,862,249
6/29/20		5,840	6,860,640	6,866,480
6/30/20			159,093	159,093
7/1/20		93,393	12,655,783	12,749,176
7/2/20		163,800	8,819,804	8,983,604
7/3/20		24,800	75,618	100,418
7/6/20		38,800	8,999,987	9,038,787
7/7/20		116,620	4,066,238	4,182,858
7/8/20		78,180	9,234,057	9,312,237
7/9/20			6,842,897	6,842,897
7/10/20		6,480	59,169	65,649
7/13/20		104,400	15,607,847	15,712,247
7/14/20		8,600	9,548,202	9,556,802
7/15/20	26,800		5,353,769	5,380,569
7/16/20	250	23,820	5,606,196	5,630,266

7/17/20			5,469,655	5,469,655
7/20/20		60,511	7,938,292	7,998,803
7/21/20		52,800	4,892,407	4,945,207
7/22/20		83,670	1,910,827	1,994,497
7/23/20			6,795,779	6,795,779
7/24/20	10,720	29,915	4,735,985	4,776,620
7/27/20		2,360	8,994,251	8,996,611
7/28/20		59,850	9,105,434	9,165,284
7/29/20		13,285	5,647,777	5,661,062
7/30/20		6,400	7,845,505	7,851,905
7/31/20			102,087	102,087
8/3/20		215,478	12,948,792	13,164,270
8/4/20		43,600	18,019,794	18,063,394
8/5/20		43,200	454,931	498,131
8/6/20		91,350	3,704,062	3,795,412
8/7/20		243,000	8,918,748	9,161,748
8/10/20			15,630,048	15,630,048
8/11/20		64,400	12,461,418	12,525,818
8/12/20		300	11,580,567	11,580,867
8/13/20	32,400	9,400	10,387,938	10,429,738

	I			
8/14/20	250	24,020	1,449,520	1,473,790
8/17/20		100	6,091,719	6,091,819
8/18/20		56,303	7,562,981	7,619,284
8/19/20		54,200	5,096,548	5,150,748
8/20/20		97,790	1,295,764	1,393,554
8/21/20			6,853,680	6,853,680
8/24/20	10,880	21,190	4,288,155	4,320,225
8/25/20		1,800	8,696,387	8,698,187
8/26/20		93,180	7,833,967	7,927,147
8/27/20		23,600	4,989,396	5,012,996
8/28/20		4,640	7,094,903	7,099,543
8/31/20			300,849	300,849
9/1/20		226,135	10,707,933	10,934,068
9/2/20		45,600	12,509,644	12,555,244
9/3/20		53,100	8,509,823	8,562,923
9/4/20		81,300	3,826,818	3,908,118
9/8/20		158,160	9,883,993	10,042,153
9/9/20		12,320	7,000,324	7,012,644
9/10/20		80,200	13,556,940	13,637,140
9/11/20		7,400	8,341,760	8,349,160
9/14/20	28,000		6,664,063	6,692,063

	I			
9/15/20	250	22,620	4,452,895	4,475,765
9/16/20			4,357,061	4,357,061
9/17/20		67,181	2,871,919	2,939,100
9/18/20		45,000	7,556,471	7,601,471
9/21/20		138,246	1,468,644	1,606,890
9/22/20			6,408,125	6,408,125
9/23/20	320	17,260	3,564,955	3,582,535
9/24/20		2,000	7,136,121	7,138,121
9/25/20		78,820	7,219,908	7,298,728
9/28/20			4,577,734	4,577,734
9/29/20		560	6,701,984	6,702,544
9/30/20			92,535	92,535
10/1/20		171,947	9,904,796	10,076,743
10/2/20		184,680	11,210,688	11,395,368
10/5/20		32,000	7,524,790	7,556,790
10/6/20		81,225	3,694,946	3,776,171
10/7/20		108,680	8,008,958	8,117,638
10/8/20			6,673,224	6,673,224
10/9/20		59,600	8,733,717	8,793,317
10/13/20		23,800	11,145,324	11,169,124
10/14/20	20,400	(4,700)	5,937,115	5,952,815

	I			
10/15/20	6,560	22,140	4,583,164	4,611,864
10/16/20	250	250	3,062,790	3,063,290
10/19/20		36,681	5,738,140	5,774,821
10/20/20	80	44,400	4,385,971	4,430,451
10/21/20		107,555	1,055,862	1,163,417
10/22/20			5,634,291	5,634,291
10/23/20	640	16,145	3,356,444	3,373,229
10/26/20		1,600	7,165,001	7,166,601
10/27/20		80,650	7,426,023	7,506,673
10/28/20		13,000	4,319,820	4,332,820
10/29/20		9,740	5,844,564	5,854,304
10/30/20			282,717	282,717
11/2/20		208,851	19,453,493	19,662,344
11/3/20		57,761	7,624,852	7,682,613
11/4/20		97,824	3,117,720	3,215,544
11/5/20		153,640	7,726,253	7,879,893
11/6/20		2,020	5,898,697	5,900,717
11/9/20		85,800	11,520,621	11,606,421
11/10/20		22,480	6,846,762	6,869,242
11/12/20	21,800	7,300	6,068,992	6,098,092
11/13/20	250	13,820	2,906,057	2,920,127
11/16/20			3,095,228	3,095,228

	ı			
11/17/20		32,160	5,626,924	5,659,084
11/18/20		49,800	4,335,179	4,384,979
11/19/20		64,854	2,155,412	2,220,266
11/20/20		11,235	3,567,085	3,578,320
11/23/20	960	4,350	4,638,557	4,643,867
11/24/20		2,000	6,659,843	6,661,843
11/25/20		30,000	7,000,464	7,030,464
11/27/20		15,750	233,204	248,954
11/30/20			4,639,438	4,639,438
12/1/20		21,000	6,614,935	6,635,935
12/2/20		171,322	11,363,391	11,534,713
12/3/20		55,580	11,412,025	11,467,605
12/4/20		47,715	6,070,990	6,118,705
12/7/20		64,800	2,699,576	2,764,376
12/8/20		170,680	6,901,088	7,071,768
12/9/20		A 696	9,706,402	0 711 000
12/9/20		4,686 116,000	13,683,567	9,711,088
12/10/20		100	7,472,999	
	24 200			7,473,099
12/14/20	24,200	14,100	5,670,549	5,708,849
12/15/20		14,940	5,179,614	5,194,554
12/16/20	1		8,066,820	8,066,820

	Ī			
12/17/20	250	35,186	63,154	98,590
12/18/20		56,200	5,767,777	5,823,977
12/21/20		109,292	1,258,174	1,367,466
12/22/20		14,480	6,710,777	6,725,257
12/23/20	1,280	8,550	4,251,130	4,260,960
12/24/20		13,000	115,708	128,708
12/28/20		1,000	8,204,604	8,205,604
12/29/20		54,550	8,033,773	8,088,323
12/30/20		3,600	4,457,868	4,461,468
12/31/20		3,440	6,539,101	6,542,541
1/4/21			11,536,529	11,536,529
1/5/21		24	13,044,582	13,044,606
1/6/21		178,295	9,104,785	9,283,080
1/7/21		235,200	3,594,406	3,829,606
1/8/21		143,500	9,345,763	9,489,263
1/11/21		8,686	9,888,633	9,897,319
1/12/21		159,720	10,663,058	10,822,778
1/13/21		449	8,624,077	8,624,526
1/14/21	23,200		7,331,979	7,355,179
1/15/21		14,740	6,617,265	6,632,005
1/18/21			44,736	44,736
1/19/21		42,246	7,506,424	7,548,670

	I			
1/20/21	80	45,500	5,035,914	5,081,494
1/21/21		116,372	1,386,342	1,502,714
1/22/21		14,000	6,287,340	6,301,340
1/25/21	800	3,635	4,030,235	4,034,670
1/26/21		1,200	7,416,551	7,417,751
1/27/21		47,050	7,562,482	7,609,532
1/28/21		11,600	4,506,440	4,518,040
1/29/21		3,680	6,562,043	6,565,723
2/1/21		170,137	18,973,856	19,143,993
2/2/21		85,353	279,476	364,829
2/3/21		72,849	10,992,183	11,065,032
2/4/21		55,610	3,319,256	3,374,866
2/5/21		97,880	8,628,109	8,725,989
2/8/21		69,869	6,641,034	6,710,903
2/9/21		110,800	12,581,549	12,692,349
2/10/21		21,940	7,735,096	7,757,036
2/11/21	21,800	400	6,579,797	6,601,997
2/12/21	250	13,020	4,192,360	4,205,630
2/16/21			2,907,589	2,907,589
2/17/21		38,656	8,400,711	8,439,367
2/18/21		56,300	4,748,030	4,804,330
2/19/21		117,682	1,234,698	1,352,380
2/22/21		13,805	6,814,179	6,827,984
2/23/21		3,910	3,814,621	3,818,531
2/24/21	1,280	11,900	7,606,154	7,619,334
2/25/21		41,475	8,051,599	8,093,074
2/26/21		16,640	4,890,082	4,906,722

	-			
3/1/21		28,000	6,786,137	6,814,137
3/2/21			162,400	162,400
3/3/21		95,719	10,924,835	11,020,554
3/4/21		131,000	12,946,163	13,077,163
3/5/21		68,083	9,245,246	9,313,329
3/8/21		87,800	4,663,831	4,751,631
3/9/21		165,650	10,065,202	10,230,852
3/10/21		37,013	1,939,626	1,976,639
3/11/21		61,400	18,187,638	18,249,038
3/12/21		59,683	8,435,518	8,495,201
3/15/21	32,200		7,240,866	7,273,066
3/16/21	250	18,063	4,606,277	4,624,590
3/17/21		250	4,162,900	4,163,150
3/18/21		57,287	5,296,063	5,353,350
3/19/21		21,600	4,355,447	4,377,047
3/22/21		104,714	1,284,309	1,389,023
3/23/21		10,585	6,153,509	6,164,094
3/24/21	1,120	2,560	3,736,836	3,740,516
3/25/21		1,800	7,039,953	7,041,753
3/26/21		44,100	7,480,811	7,524,911
3/29/21		13,600	3,808,496	3,822,096
3/30/21		4,160	6,804,777	6,808,937
3/31/21			327,268	327,268
4/1/21		187,922	9,946,729	10,134,651
4/2/21		82,500	50,147	132,647
4/5/21		42,060	12,191,584	12,233,644
4/6/21		35,455	8,966,824	9,002,279
4/7/21		93,400	3,568,672	3,662,072

1			
	90,240	5,364,693	5,454,933
	26,061	6,155,352	6,181,413
	122,640	12,705,896	12,828,536
	25,520	7,862,320	7,887,840
27,200		7,949,980	7,977,180
250	24,560	3,895,146	3,919,956
		3,742,218	3,742,218
		144,982	144,982
	36,951	6,237,423	6,274,374
	22,000	4,232,860	4,254,860
	85,220	1,042,584	1,127,804
		5,675,790	5,675,790
320	3,435	3,912,853	3,916,608
	1,200	7,270,138	7,271,338
	43,200	7,502,251	7,545,451
	13,000	4,100,026	4,113,026
	2,560	6,173,471	6,176,031
	220,100	10,009,441	10,229,541
	80,480	10,239,348	10,319,828
	31,013	7,457,421	7,488,434
	100,720	3,056,439	3,157,159
	82,700	6,756,847	6,839,547
	860	6,692,757	6,693,617
	97,120	10,951,509	11,048,629
	24,520	6,903,923	6,928,443
24,400		4,807,380	4,831,780
	16,740	4,105,218	4,121,958
	320	26,061 122,640 25,520 27,200 250 24,560 36,951 22,000 85,220 320 3,435 1,200 43,200 13,000 2,560 220,100 80,480 31,013 100,720 82,700 860 97,120 24,520	26,061 6,155,352 122,640 12,705,896 25,520 7,862,320 7,949,980 250 24,560 3,895,146 3,742,218 144,982 36,951 6,237,423 22,000 4,232,860 85,220 1,042,584 5,675,790 320 3,435 3,912,853 1,200 7,270,138 43,200 7,502,251 13,000 4,100,026 2,560 6,173,471 220,100 10,009,441 80,480 10,239,348 31,013 7,457,421 100,720 3,056,439 82,700 6,756,847 860 6,692,757 97,120 10,951,509 24,520 6,903,923 24,400 4,807,380

	-			
5/17/21		4,300	3,744,501	3,748,801
5/18/21	250	32,521	5,157,634	5,190,405
5/19/21	80	20,400	3,555,043	3,575,523
5/20/21		43,855	1,066,982	1,110,837
5/21/21			5,506,540	5,506,540
5/24/21	320	2,955	3,838,221	3,841,496
5/25/21		1,000	9,445,730	9,446,730
5/26/21		29,400	2,618,264	2,647,664
5/27/21		15,500	3,537,458	3,552,958
5/28/21		2,000	5,912,986	5,914,986
6/1/21		17,500	151,027	168,527
6/2/21		152,743	9,518,492	9,671,235
6/3/21		64,908	10,943,696	11,008,604
6/4/21		88,510	8,092,737	8,181,247
6/7/21		106,970	3,749,612	3,856,582
6/8/21		164,820	9,047,229	9,212,049
6/9/21		853	6,401,321	6,402,174
6/10/21		123,640	13,129,554	13,253,194
6/11/21		5,200	8,060,262	8,065,462
6/14/21	23,000	29,600	6,571,557	6,624,157
6/15/21	250	33,980	4,058,024	4,092,254
6/16/21			4,384,433	4,384,433
6/17/21		56,510	6,732,229	6,788,739
6/18/21		134,800	4,468,638	4,603,438
6/21/21		142,524	1,343,050	1,485,574
6/22/21			6,767,004	6,767,004
6/23/21		12,715	3,900,698	3,913,413
6/24/21		8,800	7,519,461	7,528,261
6/25/21		50,275	7,536,182	7,586,457

	•			
6/28/21		17,200	5,261,962	5,279,162
6/29/21			7,474,622	7,474,622
6/30/21			131,643	131,643
7/1/21		354,815	10,580,575	10,935,390
7/2/21		21,697	13,449,854	13,471,551
7/6/21		89,620	9,415,269	9,504,889
7/7/21		110,280	4,424,549	4,534,829
7/8/21		115,380	9,582,609	9,697,989
7/9/21		700	7,162,810	7,163,510
7/12/21	1,280	110,720	14,886,379	14,998,379
7/13/21		29,160	9,050,995	9,080,155
7/14/21	22,200	39,200	6,476,912	6,538,312
7/15/21		13,860	3,329,347	3,343,207
7/16/21			5,339,781	5,339,781
7/19/21		56,511	7,662,267	7,718,778
7/20/21		(65,607)	5,063,338	4,997,731
7/21/21		96,825	1,291,140	1,387,965
7/22/21		13,485	6,818,121	6,831,606
7/23/21	1,620	93,621	3,994,741	4,089,982
7/26/21		2,950	8,536,904	8,539,854
7/27/21		71,675	8,272,822	8,344,497
7/28/21		22,350	4,350,124	4,372,474
7/29/21			7,675,504	7,675,504
7/30/21			125,224	125,224
8/2/21		391,269	11,409,402	11,800,671
8/3/21		58,520	13,443,867	13,502,387
8/4/21		59,667	8,801,766	8,861,433
8/5/21		96,520	3,873,394	3,969,914
8/6/21		122,780	9,213,287	9,336,067

	_			
8/9/21		35,863	7,340,772	7,376,635
8/10/21		91,560	13,810,776	13,902,336
8/11/21		100	8,300,057	8,300,157
8/12/21	21,600	107,803	7,506,551	7,635,954
8/13/21	250	69,880	3,215,164	3,285,294
8/16/21			311,285	311,285
8/17/21			4,510,885	4,510,885
8/18/21		53,740	7,393,577	7,447,317
8/19/21		31,200	4,869,518	4,900,718
8/20/21		110,372	1,316,314	1,426,686
8/23/21		13,290	7,191,688	7,204,978
8/24/21	640	3,195	4,273,428	4,277,263
8/25/21		2,200	8,401,954	8,404,154
8/26/21		50,900	7,829,305	7,880,205
8/27/21		22,000	5,298,480	5,320,480
8/30/21			8,072,491	8,072,491
8/31/21		1,520	89,945	91,465
9/1/21		413,235	11,893,540	12,306,775
9/2/21		13,200	14,039,764	14,052,964
9/3/21		73,240	9,797,077	9,870,317
9/7/21		109,510	4,609,248	4,718,758
9/8/21		242,474	10,958,466	11,200,940
9/9/21		18,529	7,602,369	7,620,898
9/10/21			15,156,901	15,156,901
9/13/21		157,600	9,839,661	9,997,261
9/14/21	26,200	60,700	7,623,279	7,710,179
9/15/21		48,720	4,727,687	4,776,407
9/16/21	250	250	4,416,810	4,417,310
9/17/21		49,787	7,103,584	7,153,371

	-			
9/20/21		32,550	4,885,438	4,917,988
9/21/21		113,992	1,292,672	1,406,664
9/22/21		15,725	5,998,392	6,014,117
9/23/21	1,600	8,555	7,989,373	7,999,528
9/24/21			3,662,185	3,662,185
9/27/21		59,300	7,424,001	7,483,301
9/28/21		17,200	4,999,297	5,016,497
9/29/21			6,562,589	6,562,589
9/30/21		2,480	190,004	192,484
10/1/21		343,880	20,956,004	21,299,884
10/4/21		95,220	8,445,649	8,540,869
10/5/21		81,140	3,308,423	3,389,563
10/6/21		186,026	7,908,248	8,094,274
10/7/21		37,613	5,819,559	5,857,172
10/8/21		138,440	11,396,671	11,535,111
10/12/21			7,071,242	7,071,242
10/13/21	21,000	38,800	6,624,819	6,684,619
10/14/21		15,100	3,809,538	3,824,638
10/15/21			2,568,581	2,568,581
10/18/21		39,068	5,607,330	5,646,398
10/19/21	80	22,475	5,399,115	5,421,670
10/20/21		70,828	1,159,825	1,230,653
10/21/21		12,985	5,325,400	5,338,385
10/22/21	1,120	2,795	3,362,075	3,365,990
10/25/21			6,992,732	6,992,732
10/26/21		42,700	6,243,398	6,286,098
10/27/21		11,000	3,604,807	3,615,807
10/28/21			6,135,867	6,135,867
10/29/21		(8,900)	59,421	50,521

	_			
11/1/21		310,028	19,659,075	19,969,103
11/2/21		59,540	7,511,851	7,571,391
11/3/21		92,210	3,107,930	3,200,140
11/4/21		171,732	7,503,475	7,675,207
11/5/21		15,435	5,574,457	5,589,892
11/8/21		162,480	11,624,650	11,787,130
11/9/21		8,264	6,830,111	6,838,375
11/10/21	21,000	49,480	5,462,092	5,532,572
11/12/21	750	16,220	3,517,993	3,534,963
11/15/21			3,563,730	3,563,730
11/16/21		35,622	6,100,391	6,136,013
11/17/21		22,075	3,170,913	3,192,988
11/18/21		95,254	1,215,680	1,310,934
11/19/21			5,225,628	5,225,628
11/22/21	800	3,195	3,477,122	3,481,117
11/23/21			6,451,671	6,451,671
11/24/21		42,300	6,358,009	6,400,309
11/26/21			96,052	96,052
11/29/21		12,800	4,578,879	4,591,679
11/30/21			6,460,365	6,460,365
12/1/21		252,405	10,599,904	10,852,309
12/2/21		31,400	11,153,450	11,184,850
12/3/21		74,540	8,227,118	8,301,658
12/6/21		73,110	3,969,703	4,042,813
12/7/21		169,224	8,982,791	9,152,015
12/8/21		27,302	6,587,626	6,614,928
12/9/21		174,680	12,409,535	12,584,215
12/10/21		13,251	7,869,162	7,882,413
12/13/21	27,800	41,300	6,615,365	6,684,465

-			
	41,140	4,338,165	4,379,305
250	10,500	4,123,058	4,133,808
	34,171	6,145,954	6,180,125
	20,150	4,107,295	4,127,445
	88,845	1,371,019	1,459,864
		6,280,557	6,280,557
480	2,955	3,713,019	3,716,454
	5,262	117,002	122,264
		34,849	34,849
		8,050,487	8,050,487
	44,200	7,993,188	8,037,388
	12,600	4,629,170	4,641,770
		6,352,708	6,352,708
	4,720	123,050	127,770
	392,300	11,358,709	11,751,009
	90,200	12,885,370	12,975,570
	84,120	9,525,239	9,609,359
	70,810	8,155,020	8,225,830
	163,392	3,365,322	3,528,714
	8,491	8,076,821	8,085,312
	160,600	14,034,621	14,195,221
	15,009	9,393,778	9,408,787
31,200	59,040	8,325,405	8,415,645
750	15,710	4,963,771	4,980,231
	42,216	8,880,708	8,922,924
80	30,630	4,742,445	4,773,155
	127,056	1,528,836	1,655,892
	10,719	6,567,749	6,578,468
800	17,435	4,315,680	4,333,915
	31,200 750 80	250 10,500 34,171 20,150 88,845 480 2,955 5,262 44,200 12,600 4,720 392,300 90,200 84,120 70,810 163,392 8,491 160,600 15,009 31,200 750 15,710 42,216 80 30,630 127,056 10,719	250 10,500 4,123,058 34,171 6,145,954 20,150 4,107,295 88,845 1,371,019 6,280,557 480 2,955 3,713,019 5,262 117,002 34,849 8,050,487 44,200 7,993,188 12,600 4,629,170 6,352,708 4,720 123,050 392,300 11,358,709 90,200 12,885,370 84,120 9,525,239 70,810 8,155,020 163,392 3,365,322 8,491 8,076,821 160,600 14,034,621 15,009 9,393,778 31,200 59,040 8,325,405 750 15,710 4,963,771 42,216 8,880,708 80 30,630 4,742,445 127,056 1,528,836 10,719 6,567,749

	_			
1/25/22			7,470,591	7,470,591
1/26/22		8,843,675	7,555,482	16,399,157
1/27/22		(8,736,250)	8,924,637	188,387
1/28/22			2,754,336	2,754,336
1/31/22		875	140,492	141,367
2/1/22		395,664	11,213,100	11,608,764
2/2/22		30,240	15,024,832	15,055,072
2/3/22		52,080	9,750,418	9,802,498
2/4/22		76,270	855,455	931,725
2/7/22		211,226	10,248,681	10,459,907
2/8/22		38,836	8,914,968	8,953,804
2/9/22		136,390	11,190,741	11,327,131
2/10/22		59,901	8,660,544	8,720,445
2/11/22	31,800	34,400	7,727,387	7,793,587
2/14/22	750	16,250	3,793,042	3,810,042
2/15/22		250	4,777,520	4,777,770
2/16/22		30,907	6,839,987	6,870,894
2/17/22		27,525	4,503,067	4,530,592
2/18/22		140,774	1,494,880	1,635,654
2/22/22		99,250	7,811,789	7,911,039
2/23/22	320	5,650	7,528,640	7,534,610
2/24/22			10,762,625	10,762,625
2/25/22		49,530	214,523	264,053

	ı			
2/28/22		21,480	5,412,233	5,433,713
3/1/22		29,200	10,939,928	10,969,128
3/2/22		266,360	7,424,877	7,691,237
3/3/22		50,315	11,532,194	11,582,509
3/4/22		24,000	8,997,464	9,021,464
3/7/22		78,520	4,323,549	4,402,069
3/8/22		225,138	9,043,477	9,268,615
3/9/22		15,069	5,872,581	5,887,650
3/10/22		175,400	12,889,300	13,064,700
3/11/22		41,120	8,053,189	8,094,309
3/14/22	29,600	36,400	6,725,005	6,791,005
3/15/22		19,770	3,139,966	3,159,736
3/16/22		(615)	5,335,178	5,334,563
3/17/22	2,496,000	28,757	6,230,960	8,755,717
3/18/22		27,675	4,189,094	4,216,769
3/21/22		114,463	1,464,093	1,578,556
3/22/22	-2,495,250	78,615	5,748,970	3,332,335
3/23/22	480	25,959	3,529,369	3,555,808
3/24/22	320	1,600	6,884,926	6,886,846
3/25/22		37,225	6,891,800	6,929,025
3/28/22		11,000	4,135,167	4,146,167
3/29/22		4,311	6,285,781	6,290,092
3/30/22		25,750	59,769	85,519

3/31/22			42,318	42,318
4/1/22		351,970	21,103,398	21,455,368
4/4/22		44,360	8,508,480	8,552,840
4/5/22		79,180	3,392,031	3,471,211
4/6/22		171,566	8,340,004	8,511,570
4/7/22		39,296	6,435,405	6,474,701
4/8/22		167,520	11,018,735	11,186,255
4/11/22		13,479	7,805,430	7,818,909
4/12/22	26,800	30,000	5,728,332	5,785,132
4/13/22	250	14,420	3,711,085	3,725,755
4/14/22		34,875	3,735,278	3,770,153
4/15/22			67,139	67,139
4/18/22			999,069	999,069
4/19/22		31,517	5,166,730	5,198,247
4/20/22		27,350	4,008,276	4,035,626
4/21/22		53,669	1,556,501	1,610,170
4/22/22		87,875	5,939,910	6,027,785
4/25/22	320	3,660	3,682,824	3,686,804
4/26/22			7,603,001	7,603,001
4/27/22		36,400	6,817,043	6,853,443
4/28/22		12,200	4,358,731	4,370,931
4/29/22		3,440	6,268,745	6,272,185
5/2/22		21,000	145,311	166,311
5/3/22		326,171	10,101,160	10,427,331
5/4/22		13,880	11,252,923	11,266,803
5/5/22		35,420	8,028,298	8,063,718

5/6/22		77,560	3,331,877	3,409,437
5/9/22		206,860	8,095,630	8,302,490
5/10/22		47,013	7,070,028	7,117,041
5/11/22		169,880	12,206,601	12,376,481
5/12/22		8,190	7,425,501	7,433,691
5/13/22	24,800	19,200	6,738,344	6,782,344
5/16/22		42,350	3,015,774	3,058,124
5/17/22		55,200	4,011,924	4,067,124
5/18/22		31,640	5,514,604	5,546,244
5/19/22	80	28,475	3,711,123	3,739,678
5/20/22		38,956	994,765	1,033,721
5/23/22		7,065	5,711,410	5,718,475
5/24/22		160	3,240,610	3,240,770
5/25/22		875	6,668,380	6,669,255
5/26/22		44,400	6,199,410	6,243,810
5/27/22		11,600	4,045,123	4,056,723
5/31/22		3,360	6,723,068	6,726,428
	24,880	1,189,255	124,231,864	

cumulative rrb charges billed this remittance period

For reconciliation to Regulatory Accounting Monthly report

24,880 1,189,255 124,231,864

Reconciliation to Revenue Accounting Monthly Schedule

Total C2 - from above

billed Jun 1 - fs May

billed Jun 2 - fs May

billed May 2 - fs Apr

billed May 3 - fs Apr

r4

per May revenue acct report

variance

	•	
-		

Cumulative T

		_	<u>Pe</u>
RRB <u>Charge/Kwh</u>	Gross <u>Amount</u>	Remittance	<u>KWH</u>
\$0.01207	\$104,535.93	\$103,825.08	8,660,806
\$0.01207	\$15,813.16	\$15,705.63	9,970,927
\$0.01207	\$179,363.24	\$178,143.57	24,831,179
\$0.01207	\$84,122.73	\$83,550.70	31,800,751
\$0.01207	\$96,685.83	\$96,028.37	39,811,176
\$0.01207	\$27,438.34	\$27,251.76	42,084,444
\$0.01207	\$54,071.72	\$53,704.03	46,564,288
\$0.01207	\$72,467.97	\$71,975.18	52,568,262
\$0.01207	\$39,538.92	\$39,270.05	55,844,063
\$0.01207	\$14,048.45	\$13,952.92	57,007,978
\$0.01207	\$66,908.51	\$66,453.53	62,551,351
\$0.01207	\$44,254.26	\$43,953.33	66,217,818
\$0.01207	\$83,107.25	\$82,542.12	73,103,257
\$0.01207	\$81,791.23	\$81,235.05	79,879,664

\$0.01207	\$54,123.01	\$53,754.98	84,363,758
\$0.01207	\$76,760.75	\$76,238.77	90,723,389
\$0.01207	\$3,765.06	\$3,739.45	91,035,324
\$0.01207	\$123,280.76	\$122,442.45	101,249,140
\$0.01207	\$153,219.66	\$152,177.76	113,943,395
\$0.01207	\$116,201.20	\$115,411.03	123,570,669
\$0.01207	\$42,640.87	\$42,350.91	127,103,467
\$0.01207	\$106,292.91	\$105,570.12	135,909,839
\$0.01207	\$54,240.77	\$53,871.93	140,403,689
\$0.01207	\$170,185.04	\$169,027.79	154,503,527
\$0.01207	\$99,546.20	\$98,869.29	162,750,934
\$0.01207	\$94,462.00	\$93,819.66	170,577,115
\$0.01207	\$38,429.31	\$38,167.99	173,760,985
\$0.01207	\$52,274.01	\$51,918.55	178,091,889
\$0.01207	\$87,924.49	\$87,326.61	185,376,437
\$0.01207	\$6,433.78	\$6,390.03	185,909,476
\$0.01207	\$56,990.30	\$56,602.77	190,631,125
\$0.01207	\$80,161.17	\$79,616.07	197,272,481
\$0.01207	\$52,635.77	\$52,277.85	201,633,357
\$0.01207	\$102,199.66	\$101,504.70	210,100,603

\$0.01207	\$99,075.07	\$98,401.36	218,308,977
\$0.01207	\$57,421.93	\$57,031.46	223,066,386
\$0.01207	\$85,577.81	\$84,995.88	230,156,511
\$0.01207	\$3,446.31	\$3,422.88	230,442,038
\$0.01207	\$136,260.02	\$135,333.45	241,731,186
\$0.01207	\$156,226.13	\$155,163.79	254,674,527
\$0.01207	\$119,334.53	\$118,523.06	264,561,398
\$0.01207	\$48,960.49	\$48,627.56	268,617,777
\$0.01207	\$129,040.23	\$128,162.75	279,308,765
\$0.01207	\$66,865.49	\$66,410.81	284,848,574
\$0.01207	\$186,757.00	\$185,487.05	300,321,399
\$0.01207	\$101,328.16	\$100,639.13	308,716,441
\$0.01207	\$115,213.83	\$114,430.38	318,261,912
\$0.01207	\$45,714.44	\$45,403.58	322,049,355
\$0.01207	\$63,200.97	\$62,771.20	327,285,558
\$0.01207	\$97,058.04	\$96,398.05	335,326,821
\$0.01207	\$58,025.38	\$57,630.81	340,134,226
\$0.01207	\$15,960.39	\$15,851.86	341,456,545
\$0.01207	\$89,580.00	\$88,970.86	348,878,252
\$0.01207	\$66,611.10	\$66,158.14	354,396,984

\$0.01207	\$113,565.82	\$112,793.57	363,805,917
\$0.01207	\$109,955.73	\$109,208.03	372,915,754
\$0.01207	\$63,101.38	\$62,672.29	378,143,706
\$0.01207	\$105,697.13	\$104,978.39	386,900,718
\$0.01207	\$3,931.50	\$3,904.77	387,226,443
\$0.01207	\$2,603.86	\$2,586.15	387,442,173
\$0.01207	\$153,620.88	\$152,576.25	400,169,669
\$0.01207	\$92,554.28	\$91,924.91	407,837,795
\$0.01207	\$231,780.22	\$230,204.12	427,040,796
\$0.01207	\$55,267.69	\$54,891.86	431,619,726
\$0.01207	\$133,602.94	\$132,694.44	442,688,735
\$0.01207	\$85,091.17	\$84,512.55	449,738,542
\$0.01207	\$188,280.46	\$187,000.15	465,337,586
\$0.01207	\$118,627.48	\$117,820.82	475,165,878
\$0.01207	\$117,460.35	\$116,661.62	484,897,473
\$0.01207	\$40,269.24	\$39,995.41	488,233,781
\$0.01207	\$66,362.20	\$65,910.94	493,731,892
\$0.01207	\$106,175.47	\$105,453.48	502,528,534
\$0.01207	\$60,410.82	\$60,000.03	507,533,573
\$0.01207	\$24,831.88	\$24,663.02	509,590,895

\$0.01207	\$87,220.14	\$86,627.04	516,817,087
\$0.01207	\$75,933.28	\$75,416.93	523,108,162
\$0.01207	\$95,967.77	\$95,315.19	531,059,096
\$0.01207	\$109,708.89	\$108,962.87	540,148,482
\$0.01207	\$72,051.49	\$71,561.54	546,117,951
\$0.01207	\$98,850.55	\$98,178.36	554,307,723
\$0.01207	\$3,331.80	\$3,309.15	554,583,763
\$0.01207	\$794.06	\$788.66	554,649,551
\$0.01207	\$333,955.22	\$331,684.33	582,317,755
\$0.01207	\$131,343.05	\$130,449.92	593,199,532
\$0.01207	\$52,813.66	\$52,454.53	597,575,146
\$0.01207	\$128,323.93	\$127,451.33	608,206,789
\$0.01207	\$85,781.53	\$85,198.21	615,313,792
\$0.01207	\$184,999.42	\$183,741.43	630,641,002
\$0.01207	\$121,312.81	\$120,487.88	640,691,773
\$0.01207	\$60,237.71	\$59,828.10	645,682,470
\$0.01207	\$67,801.17	\$67,340.13	651,299,800
\$0.01207	\$64,884.36	\$64,443.15	656,675,472
\$0.01207	\$96,464.89	\$95,808.93	664,667,592
\$0.01207	\$66,755.03	\$66,301.10	670,198,249

\$0.01207	\$19,007.55	\$18,878.30	671,773,025
\$0.01207	\$83,732.22	\$83,162.84	678,710,243
\$0.01207	\$51,851.98	\$51,499.39	683,006,182
\$0.01207	\$109,514.86	\$108,770.16	692,079,493
\$0.01207	\$103,484.98	\$102,781.28	700,653,228
\$0.01207	\$52,524.57	\$52,167.41	705,004,891
\$0.01207	\$96,774.19	\$96,116.13	713,022,637
\$0.01207	\$125,508.05	\$124,654.59	723,420,984
\$0.01207	\$157,804.94	\$156,731.87	736,495,130
\$0.01207	\$105,667.47	\$104,948.93	745,249,684
\$0.01207	\$58,904.41	\$58,503.86	750,129,917
\$0.01207	\$82,455.64	\$81,894.94	756,961,370
\$0.01207	\$67,416.19	\$66,957.76	762,546,804
\$0.01207	\$144,355.44	\$143,373.82	774,506,658
\$0.01207	\$96,706.95	\$96,049.34	782,518,833
\$0.01207	\$78,401.92	\$77,868.78	789,014,435
\$0.01207	\$43,823.64	\$43,525.63	792,645,225
\$0.01207	\$39,959.63	\$39,687.90	795,955,882
\$0.01207	\$81,359.34	\$80,806.10	802,696,507
\$0.01207	\$48,229.05	\$47,901.09	806,692,286

\$0.01207	\$14,192.70	\$14,096.19	807,868,152
\$0.01207	\$69,895.20	\$69,419.91	813,658,972
\$0.01207	\$42,580.51	\$42,290.96	817,186,769
\$0.01207	\$85,087.07	\$84,508.47	824,236,236
\$0.01207	\$83,215.52	\$82,649.65	831,130,645
\$0.01207	\$54,911.35	\$54,537.96	835,680,053
\$0.01207	\$78,806.44	\$78,270.56	842,209,170
\$0.01207	\$1,381.40	\$1,372.01	842,323,619
\$0.01207	\$1,185.19	\$1,177.13	842,421,812
\$0.01207	\$354,273.11	\$351,864.05	871,773,354
\$0.01207	\$40,168.22	\$39,895.08	875,101,293
\$0.01207	\$104,750.30	\$104,038.00	883,779,860
\$0.01207	\$67,866.73	\$67,405.23	889,402,621
\$0.01207	\$130,627.97	\$129,739.70	900,225,154
\$0.01207	\$89,792.12	\$89,181.54	907,664,435
\$0.01207	\$66,581.68	\$66,128.93	913,180,730
\$0.01207	\$35,842.09	\$35,598.37	916,150,249
\$0.01207	\$54,552.02	\$54,181.06	920,669,886
\$0.01207	\$113,898.12	\$113,123.61	930,106,350
\$0.01207	\$10,779.91	\$10,706.61	930,999,466

\$0.01207	\$17,239.05	\$17,121.82	932,427,722	
\$0.01207	\$69,624.73	\$69,151.28	938,196,134	
\$0.01207	\$44,562.78	\$44,259.75	941,888,162	
\$0.01207	\$1,299.99	\$1,291.15	941,995,866	
\$0.01207	\$97,425.83	\$96,763.33	950,067,600	
\$0.01207	\$66,457.31	\$66,005.40	955,573,591	
\$0.01207	\$71,571.04	\$71,084.36	961,503,255	
\$0.01207	\$108,141.24	\$107,405.88	970,462,761	
\$0.01207	\$2,945.30	\$2,925.27	970,706,779	
\$0.01207	\$294,720.76	\$292,716.66	24,417,627	
\$0.01207	\$149,601.52	\$148,584.23	36,812,119	
\$0.01207	\$15,545.01	\$15,439.31	38,100,024	
\$0.01207	\$115,990.32	\$115,201.59	47,709,827	
\$0.01207	\$82,380.60	\$81,820.41	54,535,063	
\$0.01207	\$164,783.43	\$163,662.90	68,187,377	
\$0.01207	\$113,037.53	\$112,268.87	77,552,541	
\$0.01207	\$83,269.72	\$82,703.49	84,451,441	
\$0.01207	\$57,260.94	\$56,871.56	89,195,512	
\$0.01207	\$52,572.56	\$52,215.07	93,551,151	
\$0.01207	\$101,639.20	\$100,948.05	101,971,963	

\$0.01207	\$47,947.27	\$47,621.22	105,944,396
\$0.01207	\$16,784.61	\$16,670.48	107,335,002
\$0.01207	\$79,065.33	\$78,527.69	113,885,568
\$0.01207	\$48,464.51	\$48,134.96	117,900,855
\$0.01207	\$1,068.87	\$1,061.60	117,989,411
\$0.01207	\$94,431.12	\$93,788.99	125,813,033
\$0.01207	\$71,994.00	\$71,504.44	131,777,739
\$0.01207	\$84,736.48	\$84,160.27	138,798,160
\$0.01207	\$91,336.18	\$90,715.09	146,365,366
\$0.01207	\$213,867.44	\$212,413.14	164,084,292
\$0.01207	\$110,982.61	\$110,227.93	173,279,206
\$0.01207	\$102,680.90	\$101,982.67	181,786,323
\$0.01207	\$49,238.37	\$48,903.55	185,865,724
\$0.01207	\$117,979.87	\$117,177.61	195,640,361
\$0.01207	\$77,756.99	\$77,228.24	202,082,531
\$0.01207	\$169,358.21	\$168,206.58	216,113,866
\$0.01207	\$108,545.00	\$107,806.90	225,106,824
\$0.01207	\$87,006.05	\$86,414.41	232,315,279
\$0.01207	\$59,622.35	\$59,216.92	237,254,993
\$0.01207	\$56,121.94	\$55,740.31	241,904,698

\$0.01207	\$104,272.21	\$103,563.16	250,543,655
\$0.01207	\$48,181.61	\$47,853.97	254,535,503
\$0.01207	\$652.89	\$648.45	254,589,595
\$0.01207	\$92,086.01	\$91,459.83	262,218,925
\$0.01207	\$55,020.49	\$54,646.35	266,777,375
\$0.01207	\$151,664.81	\$150,633.49	279,342,811
\$0.01207	\$37,346.69	\$37,092.73	282,436,986
\$0.01207	\$63,286.31	\$62,855.96	287,680,259
\$0.01207	\$86,048.59	\$85,463.46	294,809,388
\$0.01207	\$2,014.46	\$2,000.76	294,976,286
\$0.01207	\$1,957.95	\$1,944.63	295,138,502
\$0.00872	\$214,040.41	\$212,756.17	319,684,421
\$0.00872	\$88,226.19	\$87,696.83	329,802,103
\$0.00872	\$35,116.62	\$34,905.92	333,829,238
\$0.00872	\$94,421.93	\$93,855.40	344,657,441
\$0.00872	\$47,410.13	\$47,125.67	350,094,383
\$0.00872	\$124,978.52	\$124,228.65	364,426,782
\$0.00872	\$82,845.97	\$82,348.90	373,927,467
\$0.00872	\$59,846.47	\$59,487.39	380,790,594
\$0.00872	\$37,766.88	\$37,540.28	385,121,658

\$0.00872	\$78,890.35	\$78,417.00	394,168,716
\$0.00872	\$20,767.32	\$20,642.71	396,550,289
\$0.00872	\$44,515.82	\$44,248.72	401,655,314
\$0.00872	\$14,410.34	\$14,323.88	403,307,876
\$0.00872	\$58,522.81	\$58,171.67	410,019,207
\$0.00872	\$36,020.51	\$35,804.39	414,150,000
\$0.00872	\$75,936.99	\$75,481.36	422,858,370
\$0.00872	\$46,392.34	\$46,113.99	428,178,593
\$0.00872	\$78,334.04	\$77,864.04	437,161,855
\$0.00872	\$65,460.14	\$65,067.38	444,668,752
\$0.00872	\$96,974.85	\$96,393.00	455,789,721
\$0.00872	\$116,142.89	\$115,446.03	469,108,860
\$0.00872	\$80,580.87	\$80,097.38	478,349,785
\$0.00872	\$32,571.26	\$32,375.83	482,085,021
\$0.00872	\$78,445.98	\$77,975.31	491,081,120
\$0.00872	\$61,025.46	\$60,659.31	498,079,453
\$0.00872	\$126,193.27	\$125,436.11	512,551,158
\$0.00872	\$75,777.65	\$75,322.98	521,241,255
\$0.00872	\$56,992.97	\$56,651.01	527,777,146
\$0.00872	\$38,405.75	\$38,175.31	532,181,475

\$0.00872	\$37,592.24	\$37,366.69	536,492,512
\$0.00872	\$64,285.53	\$63,899.82	543,864,706
\$0.00872	\$36,892.13	\$36,670.78	548,095,455
\$0.00872	\$10,383.58	\$10,321.28	549,286,233
\$0.00872	\$54,129.25	\$53,804.48	555,493,716
\$0.00872	\$32,510.97	\$32,315.90	559,222,038
\$0.00872	\$65,477.22	\$65,084.36	566,730,894
\$0.00872	\$62,511.95	\$62,136.88	573,899,696
\$0.00872	\$40,132.13	\$39,891.33	578,502,004
\$0.00872	\$56,786.94	\$56,446.22	585,014,268
\$0.00872	\$2,054.35	\$2,042.03	585,249,859
\$0.00872	\$96,963.64	\$96,381.85	596,369,542
\$0.00872	\$100,135.36	\$99,534.55	607,852,955
\$0.00872	\$80,921.77	\$80,436.24	617,132,975
\$0.00872	\$11,682.52	\$11,612.42	618,472,713
\$0.00872	\$93,855.77	\$93,292.63	629,235,989
\$0.00872	\$57,802.08	\$57,455.27	635,864,668
\$0.00872	\$109,089.13	\$108,434.59	648,374,889
\$0.00872	\$69,221.74	\$68,806.41	656,313,162
\$0.00872	\$51,159.87	\$50,852.91	662,180,119

\$0.00872	\$35,400.68	\$35,188.28	666,239,830
\$0.00872	\$1,077.23	\$1,070.77	666,363,366
\$0.00872	\$36,396.66	\$36,178.28	670,537,295
\$0.00872	\$56,101.69	\$55,765.08	676,970,975
\$0.00872	\$36,817.00	\$36,596.10	681,193,108
\$0.00872	\$966.75	\$960.95	681,303,974
\$0.00872	\$11,831.33	\$11,760.34	682,660,778
\$0.00872	\$54,811.68	\$54,482.81	688,946,521
\$0.00872	\$33,744.88	\$33,542.41	692,816,347
\$0.00872	\$66,680.41	\$66,280.33	700,463,183
\$0.00872	\$64,037.33	\$63,653.10	707,806,913
\$0.00872	\$41,229.93	\$40,982.55	712,535,116
\$0.00872	\$61,606.02	\$61,236.39	719,600,027
\$0.00872	\$2,780.01	\$2,763.33	719,918,836
\$0.00872	\$87,028.56	\$86,506.39	729,899,176
\$0.00872	\$101,840.78	\$101,229.73	741,578,164
\$0.00872	\$80,175.60	\$79,694.55	750,772,614
\$0.00872	\$27,103.29	\$26,940.67	753,880,789
\$0.00872	\$81,136.57	\$80,649.75	763,185,441
\$0.00872	\$53,905.78	\$53,582.35	769,367,297

\$0.00872	\$110,652.54	\$109,988.63	782,056,809
\$0.00872	\$73,119.82	\$72,681.11	790,442,110
\$0.00872	\$56,604.92	\$56,265.29	796,933,500
\$0.00872	\$34,623.34	\$34,415.60	800,904,066
\$0.00872	\$31,192.94	\$31,005.78	804,481,238
\$0.00872	\$52,998.33	\$52,680.34	810,559,028
\$0.00872	\$31,699.03	\$31,508.84	814,194,238
\$0.00872	\$13,454.91	\$13,374.18	815,737,232
\$0.00872	\$47,490.73	\$47,205.79	821,183,417
\$0.00872	\$27,046.07	\$26,883.79	824,285,030
\$0.00872	\$61,259.45	\$60,891.89	831,310,196
\$0.00872	\$64,010.93	\$63,626.86	838,650,899
\$0.00872	\$37,528.25	\$37,303.08	842,954,597
\$0.00872	\$54,674.03	\$54,345.99	849,224,555
\$0.00872	\$1,134.12	\$1,127.32	130,060
\$0.00872	\$89,688.10	\$89,149.97	10,415,392
\$0.00872	\$103,349.17	\$102,729.07	22,267,361
\$0.00872	\$71,268.75	\$70,841.14	30,440,383
\$0.00872	\$30,412.59	\$30,230.11	33,928,065
\$0.00872	\$71,657.86	\$71,227.92	42,145,710

\$0.00872	\$55,237.37	\$54,905.95	48,480,271
\$0.00872	\$118,695.06	\$117,982.89	62,092,090
\$0.00872	\$70,162.09	\$69,741.12	70,138,201
\$0.00872	\$53,642.59	\$53,320.73	76,289,874
\$0.00872	\$25,518.32	\$25,365.21	79,216,287
\$0.00872	\$42,733.21	\$42,476.81	84,116,884
\$0.00872	\$60,552.05	\$60,188.74	91,060,927
\$0.00872	\$37,064.89	\$36,842.50	95,311,488
\$0.00872	\$34,835.90	\$34,626.89	99,306,431
\$0.00872	\$28,363.06	\$28,192.88	102,559,075
\$0.00872	\$32,945.05	\$32,747.38	106,337,177
\$0.00872	\$70,337.33	\$69,915.31	114,403,385
\$0.00872	\$61,691.45	\$61,321.30	121,478,092
\$0.00872	\$35,377.13	\$35,164.86	125,535,102
\$0.00872	\$62,169.36	\$61,796.35	132,664,616
\$0.00872	\$2,337.90	\$2,323.87	132,932,724
\$0.00872	\$89,445.27	\$88,908.60	143,190,209
\$0.00872	\$106,277.21	\$105,639.55	155,377,963
\$0.00872	\$73,617.39	\$73,175.68	163,820,324
\$0.00872	\$39,833.86	\$39,594.86	168,388,427

\$0.00872	\$88,308.58	\$87,778.73	178,515,558
\$0.00872	\$57,855.28	\$57,508.15	185,150,338
\$0.00872	\$124,880.23	\$124,130.95	199,471,465
\$0.00872	\$88,249.77	\$87,720.27	209,591,851
\$0.00872	\$64,788.30	\$64,399.57	217,021,702
\$0.00872	\$31,631.23	\$31,441.45	220,649,137
\$0.00872	\$47,582.00	\$47,296.50	226,105,788
\$0.00872	\$75,465.81	\$75,013.02	234,760,124
\$0.00872	\$38,973.87	\$38,740.03	239,229,605
\$0.00872	\$12,549.25	\$12,473.95	240,668,739
\$0.00872	\$66,951.40	\$66,549.69	248,346,652
\$0.00872	\$37,550.51	\$37,325.21	252,652,903
\$0.00872	\$79,977.42	\$79,497.55	261,824,625
\$0.00872	\$74,706.11	\$74,257.88	270,391,840
\$0.00872	\$52,470.41	\$52,155.59	276,409,089
\$0.00872	\$75,001.60	\$74,551.59	285,010,190
\$0.00872	\$1,409.52	\$1,401.06	285,171,832
\$0.00872	\$127,585.33	\$126,819.82	299,803,177
\$0.00872	-\$16,990.50	-\$16,888.56	297,854,725
\$0.00872	\$158,876.81	\$157,923.55	316,074,543

\$0.00872	\$74,436.79	\$73,990.17	324,610,872
\$0.00872	\$57,132.99	\$56,790.19	331,162,820
\$0.00872	\$75,785.75	\$75,331.03	339,853,846
\$0.00872	\$70,855.13	\$70,430.00	347,979,434
\$0.00872	\$150,177.83	\$149,276.76	365,201,662
\$0.00872	\$92,895.98	\$92,338.61	375,854,871
\$0.00872	\$64,090.02	\$63,705.48	383,204,644
\$0.00872	\$26,741.89	\$26,581.44	386,271,375
\$0.00872	\$52,696.84	\$52,380.66	392,314,591
\$0.00872	\$76,437.24	\$75,978.61	401,080,329
\$0.00872	\$39,165.47	\$38,930.48	405,571,782
\$0.00872	\$21,543.58	\$21,414.32	408,042,376
\$0.00872	\$63,755.27	\$63,372.74	415,353,760
\$0.00872	\$31,732.16	\$31,541.77	418,992,769
\$0.00872	\$91,697.95	\$91,147.76	429,508,589
\$0.00872	\$79,686.52	\$79,208.40	438,646,951
\$0.00872	\$47,317.61	\$47,033.70	444,073,282
\$0.00872	\$68,992.35	\$68,578.40	451,985,249
\$0.00872	\$1,212.71	\$1,205.43	452,124,321
\$0.00872	\$110,159.61	\$109,498.65	464,757,304

\$0.00872	\$119,076.65	\$118,362.19	478,412,883
\$0.00872	\$82,496.08	\$82,001.11	487,873,443
\$0.00872	\$34,651.18	\$34,443.27	491,847,202
\$0.00872	\$89,220.96	\$88,685.64	502,078,964
\$0.00872	\$64,239.21	\$63,853.78	509,445,846
\$0.00872	\$125,291.80	\$124,540.05	523,814,172
\$0.00872	\$78,429.34	\$77,958.76	532,808,362
\$0.00872	\$57,513.25	\$57,168.17	539,403,918
\$0.00872	\$38,792.81	\$38,560.06	543,852,635
\$0.00872	\$37,323.83	\$37,099.89	548,132,891
\$0.00872	\$78,893.17	\$78,419.81	557,180,273
\$0.00872	\$34,178.71	\$33,973.64	561,099,850
\$0.00872	-\$467.26	-\$464.46	561,046,265
\$0.00872	\$56,935.91	\$56,594.30	567,575,613
\$0.00872	\$34,058.78	\$33,854.42	571,481,436
\$0.00872	\$66,920.90	\$66,519.37	579,155,851
\$0.00872	\$66,192.74	\$65,795.58	586,746,761
\$0.00872	\$40,794.65	\$40,549.89	591,425,047
\$0.00872	\$63,350.39	\$62,970.29	598,690,000
\$0.00872	\$84,224.25	\$83,718.90	608,348,744

\$0.00872	\$83,725.77	\$83,223.41	617,950,323
\$0.00872	\$83,087.93	\$82,589.40	627,478,755
\$0.00872	\$29,623.03	\$29,445.30	630,875,892
\$0.00872	\$70,256.88	\$69,835.34	638,932,874
\$0.00872	\$51,955.12	\$51,643.39	644,891,030
\$0.00872	\$102,774.39	\$102,157.74	656,677,084
\$0.00872	\$65,378.23	\$64,985.97	664,174,588
\$0.00872	\$29,445.34	\$29,268.67	667,551,347
\$0.00872	\$49,446.45	\$49,149.78	673,221,812
\$0.00872	\$37,894.18	\$37,666.82	677,567,475
\$0.00872	\$18,767.72	\$18,655.11	679,719,736
\$0.00872	\$69,289.72	\$68,873.98	687,665,805
\$0.00872	\$11,949.15	\$11,877.45	689,036,120
\$0.00872	\$51,220.95	\$50,913.62	694,910,082
\$0.00872	\$31,002.54	\$30,816.52	698,465,419
\$0.00872	\$62,520.72	\$62,145.59	705,635,226
\$0.00872	\$56,490.47	\$56,151.53	712,113,491
\$0.00872	\$38,541.11	\$38,309.86	716,533,343
\$0.00872	\$52,594.49	\$52,278.92	722,564,821
\$0.00872	\$931.40	\$925.81	722,671,633

\$0.00872	\$786.74	\$782.02	722,761,856
\$0.00872	\$231,095.31	\$229,708.74	749,263,612
\$0.00872	\$33,560.38	\$33,359.01	753,112,279
\$0.00872	\$59,350.91	\$58,994.80	759,918,576
\$0.00872	\$56,904.30	\$56,562.87	766,444,298
\$0.00872	\$111,105.91	\$110,439.27	779,185,801
\$0.00872	\$62,508.25	\$62,133.20	786,354,178
\$0.00872	\$51,205.85	\$50,898.62	792,226,409
\$0.00872	\$34,467.59	\$34,260.78	796,179,114
\$0.00872	\$31,698.56	\$31,508.37	799,814,270
\$0.00872	\$61,243.05	\$60,875.59	806,837,555
\$0.00872	\$30,510.22	\$30,327.16	810,336,434
\$0.00872	\$1,654.02	\$1,644.09	810,526,115
\$0.00872	\$54,437.23	\$54,110.61	816,768,917
\$0.00872	\$31,379.66	\$31,191.38	820,367,502
\$0.00872	\$62,771.86	\$62,395.23	827,566,110
\$0.00872	\$48,105.37	\$47,816.74	833,082,781
\$0.00872	\$41,616.71	\$41,367.01	837,855,339
\$0.00872	\$64,284.44	\$63,898.74	845,227,408
\$0.00872	\$8,331.71	\$8,281.72	846,182,879

\$0.00872	\$73,300.07	\$72,860.27	854,588,850
\$0.00872	\$136,216.49	\$135,399.19	15,621,157
\$0.00872	\$85,306.42	\$84,794.58	25,404,003
\$0.00872	\$33,074.60	\$32,876.15	29,196,962
\$0.00872	\$78,380.45	\$77,910.17	38,185,546
\$0.00872	\$98,595.58	\$98,004.01	49,492,379
\$0.00872	\$91,437.79	\$90,889.16	59,978,364
\$0.00872	\$79,599.43	\$79,121.83	69,106,739
\$0.00872	\$59,584.91	\$59,227.40	75,939,871
\$0.00872	\$33,851.96	\$33,648.85	79,821,977
\$0.00872	\$38,927.98	\$38,694.41	84,286,195
\$0.00872	\$62,734.78	\$62,358.37	91,480,550
\$0.00872	\$40,202.46	\$39,961.25	96,090,924
\$0.00872	\$19,085.93	\$18,971.41	98,279,677
\$0.00872	\$49,578.36	\$49,280.89	103,965,269
\$0.00872	\$36,986.53	\$36,764.61	108,206,844
\$0.00872	\$888.10	\$882.77	108,308,690
\$0.00872	\$75,944.62	\$75,488.95	117,017,935
\$0.00872	\$73,620.68	\$73,178.95	125,460,673
\$0.00872	\$47,100.34	\$46,817.74	130,862,088

\$0.00872	\$68,528.94	\$68,117.76	138,720,911
\$0.00872	\$102,236.90	\$101,623.48	150,445,326
\$0.00872	\$114,982.63	\$114,292.73	163,631,407
\$0.00872	\$86,035.78	\$85,519.56	173,497,895
\$0.00872	\$35,938.04	\$35,722.41	177,619,230
\$0.00872	\$85,236.54	\$84,725.12	187,394,063
\$0.00872	\$62,726.13	\$62,349.78	194,587,427
\$0.00872	\$121,817.19	\$121,086.28	208,557,288
\$0.00872	\$81,706.75	\$81,216.51	217,927,328
\$0.00872	\$64,660.47	\$64,272.50	225,342,519
\$0.00872	\$37,996.03	\$37,768.05	229,699,862
\$0.00872	\$43,702.99	\$43,440.77	234,711,673
\$0.00872	\$87,229.67	\$86,706.30	244,715,076
\$0.00872	\$3,020.15	\$3,002.03	245,061,424
\$0.00872	\$17,339.70	\$17,235.66	247,049,922
\$0.00872	\$65,174.81	\$64,783.76	254,524,097
\$0.00872	\$34,648.44	\$34,440.55	258,497,542
\$0.00872	\$67,518.39	\$67,113.28	266,240,477
\$0.00872	\$71,568.52	\$71,139.11	274,447,876
\$0.00872	\$41,013.72	\$40,767.64	279,151,284

\$0.00872	\$60,029.34	\$59,669.17	286,035,383
\$0.00872	\$859.16	\$854.00	286,133,910
\$0.00872	\$869.03	\$863.81	286,233,569
\$0.00941	\$227,537.95	\$225,854.17	310,414,010
\$0.00941	\$84,089.04	\$83,466.78	319,350,146
\$0.00941	\$37,423.76	\$37,146.82	323,327,166
\$0.00941	\$81,477.05	\$80,874.12	331,985,726
\$0.00941	\$63,871.81	\$63,399.16	338,773,379
\$0.00941	\$131,765.27	\$130,790.20	352,776,064
\$0.00941	\$78,777.56	\$78,194.60	361,147,749
\$0.00941	\$60,829.30	\$60,379.16	367,612,074
\$0.00941	\$42,976.65	\$42,658.62	372,179,199
\$0.00941	\$39,562.64	\$39,269.88	376,383,518
\$0.00941	\$89,706.79	\$89,042.96	385,916,652
\$0.00941	\$27,896.83	\$27,690.39	388,881,246
\$0.00941	\$13,479.91	\$13,380.16	390,313,755
\$0.00941	\$61,426.50	\$60,971.95	396,841,545
\$0.00941	\$37,060.80	\$36,786.55	400,779,993
\$0.00941	\$80,233.38	\$79,639.65	409,306,388
\$0.00941	\$79,740.59	\$79,150.51	417,780,415

\$0.00941	\$41,900.15	\$41,590.09	422,233,141
\$0.00941	\$70,664.02	\$70,141.10	429,742,601
\$0.00941	\$110,581.97	\$109,763.67	441,494,139
\$0.00941	\$117,624.47	\$116,754.05	453,994,083
\$0.00941	\$81,476.38	\$80,873.46	462,652,572
\$0.00941	\$50,503.80	\$50,130.07	468,019,607
\$0.00941	\$230,597.52	\$228,891.10	492,525,188
\$0.00941	-\$130,161.41	-\$129,198.21	478,692,945
\$0.00941	\$153,322.21	\$152,187.63	494,986,485
\$0.00941	\$76,804.52	\$76,236.17	503,148,496
\$0.00941	\$57,502.81	\$57,077.29	509,259,315
\$0.00941	\$39,317.45	\$39,026.51	513,437,578
\$0.00941	\$41,161.11	\$40,856.52	517,811,766
\$0.00941	\$76,087.70	\$75,524.65	525,897,600
\$0.00941	\$23,527.50	\$23,353.40	528,397,866
\$0.00941	\$12,295.74	\$12,204.75	529,704,533
\$0.00941	\$53,106.52	\$52,713.53	535,348,159
\$0.00941	\$32,866.04	\$32,622.83	538,840,831
\$0.00941	\$6,267.43	\$6,221.05	539,506,870
\$0.00941	\$122,105.68	\$121,202.09	552,483,031

\$0.00941	\$38,802.00	\$38,514.87	556,606,517
\$0.00941	\$55,255.10	\$54,846.21	562,478,472
\$0.00941	\$1,646.25	\$1,634.07	562,653,419
\$0.00941	\$1,012.63	\$1,005.14	562,761,031
\$0.00941	\$188,127.11	\$186,734.97	582,753,285
\$0.00941	\$73,168.20	\$72,626.75	590,528,864
\$0.00941	\$29,409.68	\$29,192.05	593,654,229
\$0.00941	\$77,079.58	\$76,509.19	601,845,470
\$0.00941	\$52,934.59	\$52,542.87	607,470,825
\$0.00941	\$105,079.16	\$104,301.58	618,637,580
\$0.00941	\$64,096.88	\$63,622.57	625,449,151
\$0.00941	\$766.42	\$760.74	625,530,598
\$0.00941	\$52,398.28	\$52,010.53	631,098,959
\$0.00941	\$36,505.25	\$36,235.11	634,978,369
\$0.00941	\$32,361.02	\$32,121.55	638,417,372
\$0.00941	\$50,035.70	\$49,665.43	643,734,662
\$0.00941	\$35,437.70	\$35,175.46	647,500,624
\$0.00941	\$852.46	\$846.15	647,591,215
\$0.00941	\$11,697.84	\$11,611.28	648,834,344
\$0.00941	\$51,919.82	\$51,535.61	654,351,859

\$0.00941	\$30,930.14	\$30,701.26	657,638,803
\$0.00941	\$55,436.87	\$55,026.64	663,530,075
\$0.00941	\$63,609.67	\$63,138.96	670,289,870
\$0.00941	\$37,968.21	\$37,687.25	674,324,749
\$0.00941	\$52,944.25	\$52,552.47	679,951,131
\$0.00941	\$1,839.64	\$1,826.02	680,146,629
\$0.00941	\$84,678.27	\$84,051.65	689,145,382
\$0.00941	\$92,851.32	\$92,164.22	699,012,685
\$0.00941	\$74,967.62	\$74,412.86	706,979,488
\$0.00941	\$29,400.64	\$29,183.08	710,103,892
\$0.00941	\$69,751.45	\$69,235.29	717,516,373
\$0.00941	\$50,254.53	\$49,882.64	722,856,918
\$0.00941	\$106,751.90	\$105,961.94	734,201,435
\$0.00941	\$69,464.73	\$68,950.69	741,583,447
\$0.00941	\$45,524.19	\$45,187.31	746,421,299
\$0.00941	\$33,307.04	\$33,060.57	749,960,836
\$0.00941	\$29,482.48	\$29,264.31	753,093,937
\$0.00941	\$50,269.74	\$49,897.75	758,436,099
\$0.00941	\$36,465.22	\$36,195.38	762,311,255
\$0.00941	\$10,085.50	\$10,010.86	763,383,040

\$0.00941	\$44,836.50	\$44,504.71	768,147,812
\$0.00941	\$27,268.13	\$27,066.34	771,045,594
\$0.00941	\$59,157.83	\$58,720.06	777,332,292
\$0.00941	\$58,178.82	\$57,748.30	783,514,951
\$0.00941	\$31,715.77	\$31,481.08	786,885,384
\$0.00941	\$50,377.84	\$50,005.04	792,239,033
\$0.00941	\$2,425.68	\$2,407.73	792,496,810
\$0.00941	\$85,510.03	\$84,877.26	9,087,145
\$0.00941	\$104,163.63	\$103,392.82	20,156,606
\$0.00941	\$57,155.19	\$56,732.24	26,230,484
\$0.00941	\$29,911.70	\$29,690.35	29,409,198
\$0.00941	\$78,151.29	\$77,572.97	37,714,330
\$0.00941	\$59,417.62	\$58,977.93	44,028,636
\$0.00941	\$127,778.47	\$126,832.90	57,607,644
\$0.00941	\$49,091.49	\$48,728.21	62,824,593
\$0.00941	\$71,549.23	\$71,019.76	70,428,124
\$0.00941	\$17,482.73	\$17,353.35	72,286,012
\$0.00941	\$36,462.81	\$36,192.98	76,160,912
\$0.00941	\$54,688.48	\$54,283.79	81,972,653
\$0.00941	\$39,509.96	\$39,217.58	86,171,373

\$0.00941	\$11,235.81	\$11,152.67	87,365,402
\$0.00941	\$57,102.08	\$56,679.53	93,433,636
\$0.00941	\$34,924.64	\$34,666.20	97,145,075
\$0.00941	\$67,711.90	\$67,210.84	104,340,814
\$0.00941	\$64,447.96	\$63,971.05	111,189,694
\$0.00941	\$45,753.76	\$45,415.19	116,051,943
\$0.00941	\$64,613.58	\$64,135.44	122,918,423
\$0.00941	\$1,497.07	\$1,485.99	123,077,516
\$0.00941	\$119,969.75	\$119,081.97	135,826,692
\$0.00941	\$84,535.71	\$83,910.15	144,810,296
\$0.00941	\$944.93	\$937.94	144,910,714
\$0.00941	\$85,054.99	\$84,425.58	153,949,501
\$0.00941	\$39,360.69	\$39,069.42	158,132,359
\$0.00941	\$87,628.15	\$86,979.70	167,444,596
\$0.00941	\$64,391.66	\$63,915.16	174,287,493
\$0.00941	\$617.76	\$613.19	174,353,142
\$0.00941	\$147,852.24	\$146,758.14	190,065,389
\$0.00941	\$89,929.51	\$89,264.03	199,622,191
\$0.00941	\$50,631.15	\$50,256.48	205,002,760
\$0.00941	\$52,980.80	\$52,588.75	210,633,026

\$0.00941	\$51,469.45	\$51,088.58	216,102,681
\$0.00941	\$75,268.74	\$74,711.75	224,101,484
\$0.00941	\$46,534.40	\$46,190.04	229,046,691
\$0.00941	\$18,768.22	\$18,629.33	231,041,188
\$0.00941	\$63,948.28	\$63,475.06	237,836,967
\$0.00941	\$44,947.99	\$44,615.38	242,613,587
\$0.00941	\$84,658.11	\$84,031.64	251,610,198
\$0.00941	\$86,245.32	\$85,607.11	260,775,482
\$0.00941	\$53,270.59	\$52,876.39	266,436,544
\$0.00941	\$73,886.43	\$73,339.67	274,288,449
\$0.00941	\$960.64	\$953.53	274,390,536
\$0.01490	\$196,147.62	\$194,676.52	287,554,806
\$0.01490	\$269,144.57	\$267,125.99	305,618,200
\$0.01490	\$7,422.15	\$7,366.49	306,116,331
\$0.01490	\$56,551.64	\$56,127.50	309,911,743
\$0.01490	\$136,510.05	\$135,486.22	319,073,491
\$0.01490	\$232,887.72	\$231,141.06	334,703,539
\$0.01490	\$186,634.69	\$185,234.93	347,229,357
\$0.01490	\$172,554.92	\$171,260.76	358,810,224
\$0.01490	\$155,403.10	\$154,237.57	369,239,962

\$0.01490	\$21,959.47	\$21,794.77	370,713,752
\$0.01490	\$90,768.10	\$90,087.34	376,805,571
\$0.01490	\$113,527.33	\$112,675.88	384,424,855
\$0.01490	\$76,746.15	\$76,170.55	389,575,603
\$0.01490	\$20,763.95	\$20,608.22	390,969,157
\$0.01490	\$102,119.83	\$101,353.93	397,822,837
\$0.01490	\$64,371.35	\$63,888.57	402,143,062
\$0.01490	\$129,602.99	\$128,630.96	410,841,249
\$0.01490	\$118,114.49	\$117,228.63	418,768,396
\$0.01490	\$74,693.64	\$74,133.44	423,781,392
\$0.01490	\$105,783.19	\$104,989.82	430,880,935
\$0.01490	\$4,482.65	\$4,449.03	431,181,784
\$0.01490	\$162,917.61	\$161,695.73	442,115,852
\$0.01490	\$187,073.14	\$185,670.09	454,671,096
\$0.01490	\$127,587.55	\$126,630.65	463,234,019
\$0.01490	\$58,230.96	\$57,794.23	467,142,137
\$0.01490	\$149,628.08	\$148,505.87	477,184,290
\$0.01490	\$104,488.40	\$103,704.73	484,196,934
\$0.01490	\$203,193.39	\$201,669.44	497,834,074
\$0.01490	\$124,402.48	\$123,469.47	506,183,234
\$0.01490	\$99,711.74	\$98,963.90	512,875,297

\$0.01490	\$66,688.90	\$66,188.73	517,351,062
\$0.01490	\$64,920.21	\$64,433.31	521,708,123
\$0.01490	\$43,792.59	\$43,464.15	524,647,223
\$0.01490	\$113,261.92	\$112,412.45	532,248,694
\$0.01490	\$23,942.66	\$23,763.09	533,855,584
\$0.01490	\$95,481.06	\$94,764.95	540,263,709
\$0.01490	\$53,379.77	\$52,979.42	543,846,244
\$0.01490	\$106,358.00	\$105,560.32	550,984,365
\$0.01490	\$108,751.05	\$107,935.41	558,283,093
\$0.01490	\$68,208.24	\$67,696.67	562,860,827
\$0.01490	\$99,867.91	\$99,118.90	569,563,371
\$0.01490	\$1,378.77	\$1,368.43	569,655,906
\$0.01490	\$150,143.47	\$149,017.39	579,732,649
\$0.01490	\$169,790.98	\$168,517.55	591,128,017
\$0.01490	\$112,596.17	\$111,751.70	598,684,807
\$0.01490	\$56,264.95	\$55,842.96	602,460,978
\$0.01490	\$120,952.81	\$120,045.66	610,578,616
\$0.01490	\$99,431.04	\$98,685.30	617,251,840
\$0.01490	\$131,020.42	\$130,037.77	626,045,157
\$0.01490	\$166,419.95	\$165,171.80	637,214,281
\$0.01490	\$88,696.94	\$88,031.72	643,167,096

\$0.01490	\$68,716.77	\$68,201.40	647,778,960
\$0.01490	\$45,643.02	\$45,300.70	650,842,250
\$0.01490	\$86,044.83	\$85,399.50	656,617,071
\$0.01490	\$66,013.72	\$65,518.62	661,047,522
\$0.01490	\$17,334.91	\$17,204.90	662,210,939
\$0.01490	\$83,950.94	\$83,321.30	667,845,230
\$0.01490	\$50,261.11	\$49,884.15	671,218,459
\$0.01490	\$106,782.35	\$105,981.49	678,385,060
\$0.01490	\$111,849.43	\$111,010.56	685,891,733
\$0.01490	\$64,559.02	\$64,074.83	690,224,553
\$0.01490	\$87,229.13	\$86,574.91	696,078,857
\$0.01490	\$4,212.48	\$4,180.89	696,361,574
\$0.01490	\$292,968.93	\$290,771.66	716,023,918
\$0.01490	\$114,470.93	\$113,612.40	723,706,531
\$0.01490	\$47,911.61	\$47,552.27	726,922,075
\$0.01490	\$117,410.41	\$116,529.83	734,801,968
\$0.01490	\$87,920.68	\$87,261.28	740,702,685
\$0.01490	\$172,935.67	\$171,638.66	752,309,106
\$0.01490	\$102,351.71	\$101,584.07	759,178,348
\$0.01490	\$90,861.57	\$90,180.11	765,276,440
\$0.01490	\$43,509.89	\$43,183.57	768,196,567
\$0.01490	\$46,118.90	\$45,773.01	771,291,795

\$0.01490	\$84,320.35	\$83,687.95	776,950,879
\$0.01490	\$65,336.19	\$64,846.17	781,335,858
\$0.01490	\$33,081.96	\$32,833.85	783,556,124
\$0.01490	\$53,316.97	\$52,917.09	787,134,444
\$0.01490	\$69,193.62	\$68,674.67	791,778,311
\$0.01490	\$99,261.46	\$98,517.00	798,440,154
\$0.01490	\$104,753.91	\$103,968.26	805,470,618
\$0.01490	\$3,709.41	\$3,681.59	805,719,572
\$0.01490	\$69,127.63	\$68,609.17	810,359,010
\$0.01490	\$98,875.43	\$98,133.87	816,994,945
\$0.01490	\$171,867.22	\$170,578.22	11,534,713
\$0.01490	\$170,867.31	\$169,585.81	23,002,318
\$0.01490	\$91,168.70	\$90,484.94	29,121,023
\$0.01490	\$41,189.20	\$40,880.28	31,885,399
\$0.01490	\$105,369.34	\$104,579.07	38,957,167
\$0.01490	\$144,695.21	\$143,610.00	48,668,255
\$0.01490	\$205,613.55	\$204,071.45	62,467,822
\$0.01490	\$111,349.18	\$110,514.06	69,940,921
\$0.01490	\$85,061.85	\$84,423.89	75,649,770
\$0.01490	\$77,398.85	\$76,818.36	80,844,324
\$0.01490	\$120,195.62	\$119,294.15	88,911,144

\$0.01490	\$1,468.99	\$1,457.97	89,009,734
\$0.01490	\$86,777.26	\$86,126.43	94,833,711
\$0.01490	\$20,375.24	\$20,222.43	96,201,177
\$0.01490	\$100,206.33	\$99,454.78	102,926,434
\$0.01490	\$63,488.30	\$63,012.14	107,187,394
\$0.01490	\$1,917.75	\$1,903.37	107,316,102
\$0.01490	\$122,263.50	\$121,346.52	115,521,706
\$0.01490	\$120,516.01	\$119,612.14	123,610,029
\$0.01490	\$66,475.87	\$65,977.30	128,071,497
\$0.01490	\$97,483.86	\$96,752.73	134,614,038
\$0.01490	\$171,894.28	\$170,605.07	146,150,567
\$0.01490	\$194,364.63	\$192,906.89	159,195,173
\$0.01490	\$138,317.89	\$137,280.51	168,478,253
\$0.01490	\$57,061.13	\$56,633.17	172,307,859
\$0.01490	\$141,390.02	\$140,329.59	181,797,122
\$0.01490	\$147,470.05	\$146,364.03	191,694,441
\$0.01490	\$161,259.39	\$160,049.95	202,517,219
\$0.01490	\$128,505.44	\$127,541.65	211,141,745
\$0.01490	\$109,592.17	\$108,770.23	218,496,924
\$0.01490	\$98,816.87	\$98,075.75	225,128,929
\$0.01490	\$666.57	\$661.57	225,173,665
\$0.01490	\$112,475.18	\$111,631.62	232,722,335

\$0.01490	\$75,714.26	\$75,146.40	237,803,829
\$0.01490	\$22,390.44	\$22,222.51	239,306,543
\$0.01490	\$93,889.97	\$93,185.79	245,607,883
\$0.01490	\$60,116.58	\$59,665.71	249,642,553
\$0.01490	\$110,524.49	\$109,695.56	257,060,304
\$0.01490	\$113,382.03	\$112,531.66	264,669,836
\$0.01490	\$67,318.80	\$66,813.91	269,187,876
\$0.01490	\$97,829.27	\$97,095.55	275,753,599
\$0.00822	\$157,363.62	\$156,592.54	294,897,592
\$0.00822	\$2,998.89	\$2,984.20	295,262,421
\$0.00822	\$90,954.56	\$90,508.89	306,327,453
\$0.00822	\$27,741.40	\$27,605.47	309,702,319
\$0.00822	\$71,727.63	\$71,376.16	318,428,308
\$0.00822	\$55,163.62	\$54,893.32	325,139,211
\$0.00822	\$104,331.11	\$103,819.89	337,831,560
\$0.00822	\$63,762.84	\$63,450.40	345,588,596
\$0.00822	\$54,268.42	\$54,002.50	352,190,593
\$0.00822	\$34,570.28	\$34,400.88	356,396,223
\$0.00822	\$23,900.38	\$23,783.27	359,303,812
\$0.00822	\$69,371.60	\$69,031.68	367,743,179
\$0.00822	\$39,491.59	\$39,298.08	372,547,509
\$0.00822	\$11,116.56	\$11,062.09	373,899,889
\$0.00822	\$56,126.03	\$55,851.01	380,727,873
\$0.00822	\$31,388.32	\$31,234.52	384,546,404
\$0.00822	\$62,630.93	\$62,324.03	392,165,738
\$0.00822	\$66,525.07	\$66,199.10	400,258,812
\$0.00822	\$40,333.25	\$40,135.62	405,165,534

\$0.00822	\$56,012.21	\$55,737.75	411,979,671
\$0.00822	\$1,334.93	\$1,328.39	412,142,071
\$0.00822	\$90,588.95	\$90,145.07	423,162,625
\$0.00822	\$107,494.28	\$106,967.56	436,239,788
\$0.00822	\$76,555.56	\$76,180.44	445,553,117
\$0.00822	\$39,058.41	\$38,867.02	450,304,748
\$0.00822	\$84,097.60	\$83,685.53	460,535,600
\$0.00822	\$16,247.97	\$16,168.36	462,512,239
\$0.00822	\$150,007.09	\$149,272.06	480,761,277
\$0.00822	\$69,830.55	\$69,488.38	489,256,478
\$0.00822	\$59,784.60	\$59,491.66	496,529,544
\$0.00822	\$38,014.13	\$37,827.86	501,154,134
\$0.00822	\$34,221.09	\$34,053.41	505,317,284
\$0.00822	\$44,004.54	\$43,788.91	510,670,634
\$0.00822	\$35,979.33	\$35,803.03	515,047,681
\$0.00822	\$11,417.77	\$11,361.82	516,436,704
\$0.00822	\$50,668.85	\$50,420.58	522,600,798
\$0.00822	\$30,747.04	\$30,596.38	526,341,314
\$0.00822	\$57,883.21	\$57,599.58	533,383,067
\$0.00822	\$61,854.77	\$61,551.68	540,907,978
\$0.00822	\$31,417.63	\$31,263.68	544,730,074
\$0.00822	\$55,969.46	\$55,695.21	551,539,011
\$0.00822	\$2,690.14	\$2,676.96	551,866,279
\$0.00822	\$83,306.83	\$82,898.63	562,000,930
\$0.00822	\$1,090.36	\$1,085.02	562,133,577
\$0.00822	\$100,560.55	\$100,067.81	574,367,221
\$0.00822	\$73,998.73	\$73,636.14	583,369,500
\$0.00822	\$30,102.23	\$29,954.73	587,031,572

\$0.00822	\$44,839.55	\$44,619.84	592,486,505
\$0.00822	\$50,811.21	\$50,562.24	598,667,918
\$0.00822	\$105,450.57	\$104,933.86	611,496,454
\$0.00822	\$64,838.04	\$64,520.34	619,384,294
\$0.00822	\$65,572.42	\$65,251.11	627,361,474
\$0.00822	\$32,222.04	\$32,064.15	631,281,430
\$0.00822	\$30,761.03	\$30,610.30	635,023,648
\$0.00822	\$1,191.75	\$1,185.91	635,168,630
\$0.00822	\$51,575.35	\$51,322.64	641,443,004
\$0.00822	\$34,974.95	\$34,803.57	645,697,864
\$0.00822	\$9,270.55	\$9,225.12	646,825,668
\$0.00822	\$46,654.99	\$46,426.38	652,501,458
\$0.00822	\$32,194.52	\$32,036.76	656,418,066
\$0.00822	\$59,770.40	\$59,477.52	663,689,404
\$0.00822	\$62,023.61	\$61,719.69	671,234,855
\$0.00822	\$33,809.07	\$33,643.41	675,347,881
\$0.00822	\$50,766.97	\$50,518.22	681,523,912
\$0.00822	\$84,086.83	\$83,674.80	691,753,453
\$0.00822	\$84,828.99	\$84,413.32	702,073,281
\$0.00822	\$61,554.93	\$61,253.31	709,561,715
\$0.00822	\$25,951.85	\$25,824.68	712,718,874
\$0.00822	\$56,221.08	\$55,945.59	719,558,421
\$0.00822	\$55,021.53	\$54,751.93	726,252,038
\$0.00822	\$90,819.73	\$90,374.71	737,300,667
\$0.00822	\$56,951.80	\$56,672.74	744,229,110
\$0.00822	\$39,717.23	\$39,522.62	749,060,890
\$0.00822	\$33,882.49	\$33,716.47	753,182,848

\$0.00822	\$30,815.14	\$30,664.15	756,931,649
\$0.00822	\$42,665.13	\$42,456.07	762,122,054
\$0.00822	\$29,390.80	\$29,246.78	765,697,577
\$0.00822	\$9,131.08	\$9,086.34	766,808,414
\$0.00822	\$45,263.76	\$45,041.97	772,314,954
\$0.00822	\$31,577.10	\$31,422.37	776,156,450
\$0.00822	\$77,652.12	\$77,271.63	785,603,180
\$0.00822	\$21,763.80	\$21,657.16	788,250,844
\$0.00822	\$29,205.31	\$29,062.21	791,803,802
\$0.00822	\$48,621.18	\$48,382.94	797,718,788
\$0.00822	\$1,385.29	\$1,378.50	168,527
\$0.00822	\$79,497.55	\$79,108.01	9,839,762
\$0.00822	\$90,490.72	\$90,047.32	20,848,366
\$0.00822	\$67,249.85	\$66,920.33	29,029,613
\$0.00822	\$31,701.10	\$31,545.77	32,886,195
\$0.00822	\$75,723.04	\$75,352.00	42,098,244
\$0.00822	\$52,625.87	\$52,368.00	48,500,418
\$0.00822	\$108,941.25	\$108,407.44	61,753,612
\$0.00822	\$66,298.10	\$65,973.24	69,819,074
\$0.00822	\$54,450.57	\$54,183.76	76,443,231
\$0.00822	\$33,638.33	\$33,473.50	80,535,485
\$0.00822	\$36,040.04	\$35,863.44	84,919,918
\$0.00822	\$55,803.43	\$55,530.00	91,708,657
\$0.00822	\$37,840.26	\$37,654.84	96,312,095
\$0.00822	\$12,211.42	\$12,151.58	97,797,669
\$0.00822	\$55,624.77	\$55,352.21	104,564,673
\$0.00822	\$32,168.25	\$32,010.63	108,478,086
\$0.00822	\$61,882.31	\$61,579.08	116,006,347
\$0.00822	\$62,360.68	\$62,055.11	123,592,804

\$0.00822	\$43,394.71	\$43,182.08	128,871,966
\$0.00822	\$61,441.39	\$61,140.33	136,346,588
\$0.00822	\$1,082.11	\$1,076.80	136,478,231
\$0.00822	\$89,888.91	\$89,448.45	147,413,621
\$0.00822	\$110,736.15	\$110,193.54	160,885,172
\$0.00822	\$78,130.19	\$77,747.35	170,390,061
\$0.00822	\$37,276.29	\$37,093.64	174,924,890
\$0.00822	\$79,717.47	\$79,326.85	184,622,879
\$0.00822	\$58,884.05	\$58,595.52	191,786,389
\$0.00822	\$123,286.68	\$122,682.57	206,784,768
\$0.00822	\$74,638.87	\$74,273.14	215,864,923
\$0.00822	\$53,744.92	\$53,481.57	222,403,235
\$0.00822	\$27,481.16	\$27,346.50	225,746,442
\$0.00822	\$43,893.00	\$43,677.92	231,086,223
\$0.00822	\$63,448.36	\$63,137.46	238,805,001
\$0.00822	\$41,081.35	\$40,880.05	243,802,732
\$0.00822	\$11,409.07	\$11,353.17	245,190,697
\$0.00822	\$56,155.80	\$55,880.64	252,022,303
\$0.00822	\$33,619.65	\$33,454.92	256,112,285
\$0.00822	\$70,197.60	\$69,853.63	264,652,139
\$0.00822	\$68,591.77	\$68,255.67	272,996,636
\$0.00822	\$35,941.74	\$35,765.62	277,369,110
\$0.00822	\$63,092.64	\$62,783.49	285,044,614
\$0.00822	\$1,029.34	\$1,024.30	285,169,838
\$0.00822	\$97,001.52	\$96,526.21	296,970,509
\$0.00822	\$110,989.62	\$110,445.77	310,472,896
\$0.00822	\$72,840.98	\$72,484.06	319,334,329
\$0.00822	\$32,632.69	\$32,472.79	323,304,243
\$0.00822	\$76,742.47	\$76,366.43	332,640,310

\$0.00822	\$60,635.94	\$60,338.82	340,016,945
\$0.00822	\$114,277.20	\$113,717.24	353,919,281
\$0.00822	\$68,227.29	\$67,892.98	362,219,438
\$0.00822	\$62,767.54	\$62,459.98	369,855,392
\$0.00822	\$27,005.12	\$26,872.79	373,140,686
\$0.00822	\$2,558.76	\$2,546.22	373,451,971
\$0.00822	\$37,079.47	\$36,897.79	377,962,856
\$0.00822	\$61,216.95	\$60,916.98	385,410,173
\$0.00822	\$40,283.90	\$40,086.51	390,310,891
\$0.00822	\$11,727.36	\$11,669.89	391,737,577
\$0.00822	\$59,224.92	\$58,934.72	398,942,555
\$0.00822	\$35,159.10	\$34,986.82	403,219,818
\$0.00822	\$69,082.15	\$68,743.64	411,623,972
\$0.00822	\$64,775.29	\$64,457.89	419,504,177
\$0.00822	\$43,734.35	\$43,520.05	424,824,657
\$0.00822	\$66,355.88	\$66,030.73	432,897,148
\$0.00822	\$751.84	\$748.16	432,988,613
\$0.00822	\$101,161.69	\$100,666.00	445,295,388
\$0.00822	\$115,515.36	\$114,949.34	459,348,352
\$0.00822	\$81,134.01	\$80,736.45	469,218,669
\$0.00822	\$38,788.19	\$38,598.13	473,937,427
\$0.00822	\$92,071.73	\$91,620.58	485,138,367
\$0.00822	\$62,643.78	\$62,336.83	492,759,265
\$0.00822	\$124,589.73	\$123,979.24	507,916,166
\$0.00822	\$82,177.49	\$81,774.82	517,913,427
\$0.00822	\$63,377.67	\$63,067.12	525,623,606
\$0.00822	\$39,262.07	\$39,069.68	530,400,013
\$0.00822	\$36,310.29	\$36,132.37	534,817,323
\$0.00822	\$58,800.71	\$58,512.59	541,970,694

\$0.00822	\$40,425.86	\$40,227.77	546,888,682
\$0.00822	\$11,562.78	\$11,506.12	548,295,346
\$0.00822	\$49,436.04	\$49,193.81	554,309,463
\$0.00822	\$65,756.12	\$65,433.92	562,308,991
\$0.00822	\$30,103.16	\$29,955.66	565,971,176
\$0.00822	\$61,512.73	\$61,211.32	573,454,477
\$0.00822	\$41,235.61	\$41,033.55	578,470,974
\$0.00822	\$53,944.48	\$53,680.15	585,033,563
\$0.00822	\$1,582.22	\$1,574.47	585,226,047
\$0.00822	\$175,085.05	\$174,227.13	606,525,931
\$0.00822	\$70,205.94	\$69,861.93	615,066,800
\$0.00822	\$27,862.21	\$27,725.68	618,456,363
\$0.00822	\$66,534.93	\$66,208.91	626,550,637
\$0.00822	\$48,145.95	\$47,910.04	632,407,809
\$0.00822	\$94,818.61	\$94,354.00	643,942,920
\$0.00822	\$58,125.61	\$57,840.79	651,014,162
\$0.00822	\$54,947.57	\$54,678.33	657,698,781
\$0.00822	\$31,438.52	\$31,284.48	661,523,419
\$0.00822	\$21,113.74	\$21,010.28	664,092,000
\$0.00822	\$46,413.39	\$46,185.97	669,738,398
\$0.00822	\$44,566.13	\$44,347.75	675,160,068
\$0.00822	\$10,115.97	\$10,066.40	676,390,721
\$0.00822	\$43,881.52	\$43,666.51	681,729,106
\$0.00822	\$27,668.44	\$27,532.86	685,095,096
\$0.00822	\$57,480.26	\$57,198.60	692,087,828
\$0.00822	\$51,671.73	\$51,418.53	698,373,926
\$0.00822	\$29,721.93	\$29,576.30	701,989,733
\$0.00822	\$50,436.83	\$50,189.69	708,125,600
\$0.00822	\$415.28	\$413.25	708,176,121

\$0.00822	\$164,146.03	\$163,341.71	728,145,224
\$0.00822	\$62,236.83	\$61,931.87	735,716,615
\$0.00822	\$26,305.15	\$26,176.26	738,916,755
\$0.00822	\$63,090.20	\$62,781.06	746,591,962
\$0.00822	\$45,948.91	\$45,723.76	752,181,854
\$0.00822	\$96,890.21	\$96,415.45	763,968,984
\$0.00822	\$56,211.44	\$55,936.01	770,807,359
\$0.00822	\$45,477.74	\$45,254.90	776,339,931
\$0.00822	\$29,057.40	\$28,915.01	779,874,894
\$0.00822	\$29,293.86	\$29,150.32	783,438,624
\$0.00822	\$50,438.03	\$50,190.88	789,574,637
\$0.00822	\$26,246.36	\$26,117.75	792,767,625
\$0.00822	\$10,775.88	\$10,723.08	794,078,559
\$0.00822	\$42,954.66	\$42,744.18	799,304,187
\$0.00822	\$28,614.78	\$28,474.57	802,785,304
\$0.00822	\$53,032.74	\$52,772.88	809,236,975
\$0.00822	\$52,610.54	\$52,352.75	815,637,284
\$0.00822	\$789.55	\$785.68	815,733,336
\$0.00822	\$37,743.60	\$37,558.66	820,325,015
\$0.00822	\$53,104.20	\$52,843.99	826,785,380
\$0.00822	\$89,205.98	\$88,768.87	10,852,309
\$0.00822	\$91,939.47	\$91,488.96	22,037,159
\$0.00822	\$68,239.63	\$67,905.25	30,338,817
\$0.00822	\$33,231.92	\$33,069.09	34,381,630
\$0.00822	\$75,229.56	\$74,860.94	43,533,645
\$0.00822	\$54,374.71	\$54,108.27	50,148,573
\$0.00822	\$103,442.25	\$102,935.38	62,732,788
\$0.00822	\$64,793.43	\$64,475.95	70,615,201
\$0.00822	\$54,946.30	\$54,677.07	77,299,666

\$0.00822	\$35,997.89	\$35,821.50	81,678,971
\$0.00822	\$33,979.90	\$33,813.40	85,812,779
\$0.00822	\$50,800.63	\$50,551.70	91,992,904
\$0.00822	\$33,927.60	\$33,761.35	96,120,349
\$0.00822	\$12,000.08	\$11,941.28	97,580,213
\$0.00822	\$51,626.18	\$51,373.21	103,860,770
\$0.00822	\$30,549.25	\$30,399.56	107,577,224
\$0.00822	\$1,005.01	\$1,000.09	107,699,488
\$0.00822	\$286.46	\$285.06	107,734,337
\$0.00822	\$66,175.00	\$65,850.75	115,784,824
\$0.00822	\$66,067.33	\$65,743.60	123,822,212
\$0.00822	\$38,155.35	\$37,968.39	128,463,982
\$0.00822	\$52,219.26	\$51,963.39	134,816,690
\$0.00822	\$1,050.27	\$1,045.12	134,944,460
\$0.00822	\$96,593.29	\$96,119.99	146,695,469
\$0.00822	\$106,659.19	\$106,136.56	159,671,039
\$0.00822	\$78,988.93	\$78,601.89	169,280,398
\$0.00822	\$67,616.32	\$67,285.00	177,506,228
\$0.00822	\$29,006.03	\$28,863.90	181,034,942
\$0.00822	\$66,461.26	\$66,135.60	189,120,254
\$0.00822	\$116,684.72	\$116,112.96	203,315,475
\$0.00822	\$77,340.23	\$76,961.26	212,724,262
\$0.00822	\$69,176.60	\$68,837.64	221,139,907
\$0.00822	\$40,937.50	\$40,736.91	226,120,138
\$0.00822	\$73,346.44	\$72,987.04	235,043,062
\$0.00822	\$39,235.33	\$39,043.08	239,816,217
\$0.00822	\$13,611.43	\$13,544.74	241,472,109
\$0.00822	\$54,075.01	\$53,810.04	248,050,577
\$0.00822	\$35,624.78	\$35,450.22	252,384,492

\$0.00822	\$61,408.26	\$61,107.36	259,855,083
\$0.00822	\$134,801.07	\$134,140.55	276,254,240
\$0.00822	\$1,548.54	\$1,540.95	276,442,627
\$0.00822	\$22,640.64	\$22,529.70	279,196,963
\$0.00822	\$1,162.04	\$1,156.34	279,338,330
\$0.0095	\$110,283.26	\$109,478.19	290,947,094
\$0.0095	\$143,023.18	\$141,979.11	306,002,166
\$0.0095	\$93,123.73	\$92,443.93	315,804,664
\$0.0095	\$8,851.39	\$8,786.77	316,736,389
\$0.0095	\$99,369.12	\$98,643.72	327,196,296
\$0.0095	\$85,061.14	\$84,440.19	336,150,100
\$0.0095	\$107,607.74	\$106,822.21	347,477,231
\$0.0095	\$82,844.23	\$82,239.46	356,197,676
\$0.0095	\$74,039.08	\$73,498.59	363,991,263
\$0.0095	\$36,195.40	\$35,931.17	367,801,305
\$0.0095	\$45,388.82	\$45,057.48	372,579,075
\$0.0095	\$65,273.49	\$64,797.00	379,449,969
\$0.0095	\$43,040.62	\$42,726.43	383,980,561
\$0.0095	\$15,538.71	\$15,425.28	385,616,215
\$0.0095	\$75,154.87	\$74,606.24	393,527,254
\$0.0095	\$71,578.80	\$71,056.27	401,061,864
\$0.0095	\$102,244.94	\$101,498.55	411,824,489
\$0.0095	\$2,508.50	\$2,490.19	412,088,542

\$0.0095	\$51,620.27	\$51,243.45	417,522,255	
\$0.0095	\$104,206.72	\$103,446.01	428,491,383	
\$0.0095	\$73,066.75	\$72,533.36	436,182,620	
\$0.0095	\$110,033.84	\$109,230.59	447,765,129	
\$0.0095	\$85,703.91	\$85,078.27	456,786,593	
\$0.0095	\$41,819.66	\$41,514.37	461,188,662	
\$0.0095	\$88,051.84	\$87,409.06	470,457,277	
\$0.0095	\$55,932.68	\$55,524.37	476,344,927	
\$0.0095	\$124,114.65	\$123,208.61	489,409,627	
\$0.0095	\$76,895.94	\$76,334.60	497,503,936	
\$0.0095	\$64,514.55	\$64,043.59	504,294,941	
\$0.0095	\$30,017.49	\$29,798.36	507,454,677	
\$0.0095	\$50,678.35	\$50,308.40	512,789,240	
\$0.0095	\$83,179.31	\$82,572.10	521,544,957	
\$0.0095	\$40,059.31	\$39,766.87	525,761,726	
\$0.0095	\$14,996.28	\$14,886.81	527,340,282	
\$0.0095	\$31,657.18	\$31,426.09	530,672,617	
\$0.0095	\$33,780.18	\$33,533.58	534,228,425	
\$0.0095	\$65,425.04	\$64,947.43	541,115,271	
\$0.0095	\$65,825.74	\$65,345.21	548,044,296	
\$0.0095	\$39,388.59	\$39,101.05	552,190,463	
\$0.0095	\$59,755.87	\$59,319.66	558,480,555	
\$0.0095	\$812.43	\$806.50	558,566,074	

\$0.0095	\$402.02	\$399.09	558,608,392
\$0.0095	\$203,826.00	\$202,338.07	580,063,760
\$0.0095	\$81,251.98	\$80,658.84	588,616,600
\$0.0095	\$32,976.50	\$32,735.78	592,087,811
\$0.0095	\$80,859.92	\$80,269.64	600,599,381
\$0.0095	\$61,509.66	\$61,060.64	607,074,082
\$0.0095	\$106,269.42	\$105,493.66	618,260,337
\$0.0095	\$74,279.64	\$73,737.39	626,079,246
\$0.0095	\$54,958.75	\$54,557.56	631,864,378
\$0.0095	\$35,394.67	\$35,136.29	635,590,133
\$0.0095	\$35,816.45	\$35,554.99	639,360,286
\$0.0095	\$637.82	\$633.16	639,427,425
\$0.0095	\$9,491.16	\$9,421.87	640,426,494
\$0.0095	\$49,383.35	\$49,022.85	645,624,741
\$0.0095	\$38,338.45	\$38,058.58	649,660,367
\$0.0095	\$15,296.62	\$15,184.95	651,270,537
\$0.0095	\$57,263.96	\$56,845.93	657,298,322
\$0.0095	\$35,024.64	\$34,768.96	660,985,126
\$0.0095	\$72,228.51	\$71,701.24	668,588,127
\$0.0095	\$65,107.71	\$64,632.42	675,441,570
\$0.0095	\$41,523.84	\$41,220.72	679,812,501
\$0.0095	\$59,585.76	\$59,150.78	686,084,686
\$0.0095	\$1,579.95	\$1,568.42	686,250,997
\$0.0095	\$99,059.64	\$98,336.51	696,678,328
\$0.0095	\$107,034.63	\$106,253.28	707,945,131
\$0.0095	\$76,605.32	\$76,046.10	716,008,849

\$0.0095	\$32,389.65	\$32,153.21	719,418,286
\$0.0095	\$78,873.66	\$78,297.88	727,720,776
\$0.0095	\$67,611.89	\$67,118.32	734,837,817
\$0.0095	\$117,576.57	\$116,718.26	747,214,298
\$0.0095	\$70,620.06	\$70,104.54	754,647,989
\$0.0095	\$64,432.27	\$63,961.91	761,430,333
\$0.0095	\$29,052.18	\$28,840.10	764,488,457
\$0.0095	\$38,637.68	\$38,355.62	768,555,581
\$0.0095	\$52,689.32	\$52,304.69	774,101,825
\$0.0095	\$35,526.94	\$35,267.59	777,841,503
\$0.0095	\$9,820.35	\$9,748.66	778,875,224
\$0.0095	\$54,325.51	\$53,928.94	784,593,699
\$0.0095	\$30,787.32	\$30,562.57	787,834,469
\$0.0095	\$63,357.92	\$62,895.41	794,503,724
\$0.0095	\$59,316.20	\$58,883.19	800,747,534
\$0.0095	\$38,538.87	\$38,257.53	804,804,257
\$0.0095	\$63,901.07	\$63,434.59	811,530,685

\$6,200,021.58

364,874,892

\$35,055.00

(32,549)

(63,796)

364,813,602

364,813,602

his Remittance	Daily KWH Billed		Rate CI	ass GV
Remittance (net of chargeoff)	LPB <u>70</u>	RRB <u>Charge/Kwh</u>	Gross <u>Amount</u>	Remittance (net of chargeoff)
\$103,825.08	7,208,522	\$0.00993	\$71,580.62	\$71,093.88
\$119,530.72	6,338,646	\$0.00993	\$62,942.75	\$62,514.74
\$297,674.29	3,765,262	\$0.00993	\$37,389.05	\$37,134.81
\$381,224.99	9,700,307	\$0.00993	\$96,324.05	\$95,669.04
\$477,253.35	6,624,540	\$0.00993	\$65,781.68	\$65,334.37
\$504,505.12	8,828,444	\$0.00993	\$87,666.45	\$87,070.32
\$558,209.15	8,554,018	\$0.00993	\$84,941.40	\$84,363.80
\$630,184.33	6,118,387	\$0.00993	\$60,755.58	\$60,342.44
\$669,454.38	6,909,217	\$0.00993	\$68,608.52	\$68,141.99
\$683,407.31	5,464,408	\$0.00993	\$54,261.57	\$53,892.59
\$749,860.84	1,493,180	\$0.00993	\$14,827.28	\$14,726.45
\$793,814.17	6,098,119	\$0.00993	\$60,554.32	\$60,142.55
\$876,356.29	2,552,096	\$0.00993	\$25,342.31	\$25,169.99
\$957,591.34	5,241,446	\$0.00993	\$52,047.56	\$51,693.64

ľ				
\$1,011,346.32	1,503,976	\$0.00993	\$14,934.48	\$14,832.93
\$1,087,585.09	1,460,030	\$0.00993	\$14,498.10	\$14,399.51
\$1,091,324.55	626,918	\$0.00993	\$6,225.30	\$6,182.96
\$1,213,767.00	14,516,952	\$0.00993	\$144,153.33	\$143,173.09
\$1,365,944.76	14,805,328	\$0.00993	\$147,016.91	\$146,017.19
\$1,481,355.79	3,569,918	\$0.00993	\$35,449.29	\$35,208.23
\$1,523,706.70	5,386,707	\$0.00993	\$53,490.00	\$53,126.27
\$1,629,276.82	7,769,324	\$0.00993	\$77,149.39	\$76,624.77
\$1,683,148.75	7,084,638	\$0.00993	\$70,350.46	\$69,872.07
\$1,852,176.54	7,445,426	\$0.00993	\$73,933.08	\$73,430.34
\$1,951,045.83	15,129,397	\$0.00993	\$150,234.91	\$149,213.31
\$2,044,865.49	3,401,156	\$0.00993	\$33,773.48	\$33,543.82
\$2,083,033.48	8,594,549	\$0.00993	\$85,343.87	\$84,763.53
\$2,134,952.03	11,381,967	\$0.00993	\$113,022.93	\$112,254.38
\$2,222,278.64	2,243,372	\$0.00993	\$22,276.68	\$22,125.20
\$2,228,668.67	9,272,253	\$0.00993	\$92,073.47	\$91,447.37
\$2,285,271.44	5,855,060	\$0.00993	\$58,140.75	\$57,745.39
\$2,364,887.51	2,020,006	\$0.00993	\$20,058.66	\$19,922.26
\$2,417,165.36	6,395,369	\$0.00993	\$63,506.01	\$63,074.17
\$2,518,670.06	2,229,059	\$0.00993	\$22,134.56	\$21,984.04

ı				
\$2,617,071.42	9,353,385	\$0.00993	\$92,879.11	\$92,247.54
\$2,674,102.88	(3,557,723)	\$0.00993	-\$35,328.19	-\$35,087.96
\$2,759,098.76	4,168,601	\$0.00993	\$41,394.21	\$41,112.73
\$2,762,521.64	694,432	\$0.00993	\$6,895.71	\$6,848.82
\$2,897,855.09	15,119,793	\$0.00993	\$150,139.54	\$149,118.60
\$3,053,018.87	14,083,603	\$0.00993	\$139,850.18	\$138,899.20
\$3,171,541.93	4,100,677	\$0.00993	\$40,719.72	\$40,442.83
\$3,220,169.50	5,760,823	\$0.00993	\$57,204.97	\$56,815.98
\$3,348,332.25	9,068,570	\$0.00993	\$90,050.90	\$89,438.55
\$3,414,743.06	6,924,032	\$0.00993	\$68,755.64	\$68,288.10
\$3,600,230.11	5,693,342	\$0.00993	\$56,534.89	\$56,150.45
\$3,700,869.23	11,739,954	\$0.00993	\$116,577.74	\$115,785.01
\$3,815,299.61	7,029,902	\$0.00993	\$69,806.93	\$69,332.24
\$3,860,703.19	11,140,031	\$0.00993	\$110,620.51	\$109,868.29
\$3,923,474.40	10,617,970	\$0.00993	\$105,436.44	\$104,719.47
\$4,019,872.45	6,626,998	\$0.00993	\$65,806.09	\$65,358.61
\$4,077,503.25	11,390,260	\$0.00993	\$113,105.28	\$112,336.17
\$4,093,355.11	4,341,215	\$0.00993	\$43,108.26	\$42,815.13
\$4,182,325.97	2,420,952	\$0.00993	\$24,040.05	\$23,876.58
\$4,248,484.11	6,795,160	\$0.00993	\$67,475.94	\$67,017.10

\$4,361,277.68	3,842,300	\$0.00993	\$38,154.04	\$37,894.59
\$4,470,485.72	3,514,570	\$0.00993	\$34,899.68	\$34,662.36
\$4,533,158.01	1,713,966	\$0.00993	\$17,019.68	\$16,903.95
\$4,638,136.40	4,776,109	\$0.00993	\$47,426.76	\$47,104.26
\$4,642,041.17	1,315,294	\$0.00993	\$13,060.87	\$12,972.06
\$4,644,627.32	3,784,764	\$0.00993	\$37,582.71	\$37,327.14
\$4,797,203.58	13,084,941	\$0.00993	\$129,933.46	\$129,049.92
\$4,889,128.49	15,241,225	\$0.00993	\$151,345.36	\$150,316.22
\$5,119,332.61	1,970,840	\$0.00993	\$19,570.44	\$19,437.36
\$5,174,224.47	10,519,405	\$0.00993	\$104,457.69	\$103,747.38
\$5,306,918.91	9,638,617	\$0.00993	\$95,711.47	\$95,060.63
\$5,391,431.46	7,893,911	\$0.00993	\$78,386.54	\$77,853.51
\$5,578,431.62	4,852,913	\$0.00993	\$48,189.43	\$47,861.74
\$5,696,252.43	12,585,258	\$0.00993	\$124,971.61	\$124,121.80
\$5,812,914.05	7,232,426	\$0.00993	\$71,817.99	\$71,329.63
\$5,852,909.46	10,655,457	\$0.00993	\$105,808.69	\$105,089.19
\$5,918,820.40	11,900,976	\$0.00993	\$118,176.69	\$117,373.09
\$6,024,273.87	7,384,048	\$0.00993	\$73,323.60	\$72,825.00
\$6,084,273.90	10,123,129	\$0.00993	\$100,522.67	\$99,839.12
\$6,108,936.92	7,275,595	\$0.00993	\$72,246.66	\$71,755.38

1				
\$6,195,563.96	2,055,109	\$0.00993	\$20,407.23	\$20,268.46
\$6,270,980.89	6,451,781	\$0.00993	\$64,066.19	\$63,630.54
\$6,366,296.08	3,253,521	\$0.00993	\$32,307.46	\$32,087.77
\$6,475,258.95	(99,916)	\$0.00993	-\$992.17	-\$985.42
\$6,546,820.49	5,519,389	\$0.00993	\$54,807.53	\$54,434.84
\$6,644,998.85	4,876,549	\$0.00993	\$48,424.13	\$48,094.85
\$6,648,308.00	384,343	\$0.00993	\$3,816.53	\$3,790.57
\$6,649,096.66	681,367	\$0.00993	\$6,765.97	\$6,719.97
\$6,980,780.99	31,933,965	\$0.00993	\$317,104.27	\$314,947.96
\$7,111,230.91	14,465,826	\$0.00993	\$143,645.65	\$142,668.86
\$7,163,685.44	(2,710,224.0)	\$0.00993	-\$26,912.52	-\$26,729.52
\$7,291,136.77	8,933,199	\$0.00993	\$88,706.67	\$88,103.46
\$7,376,334.98	7,668,026	\$0.00993	\$76,143.50	\$75,625.72
\$7,560,076.41	5,549,221	\$0.00993	\$55,103.76	\$54,729.06
\$7,680,564.29	12,041,477	\$0.00993	\$119,571.87	\$118,758.78
\$7,740,392.39	8,023,945	\$0.00993	\$79,677.77	\$79,135.96
\$7,807,732.52	9,233,738	\$0.00993	\$91,691.02	\$91,067.52
\$7,872,175.67	11,560,053	\$0.00993	\$114,791.33	\$114,010.75
\$7,967,984.60	7,010,035	\$0.00993	\$69,609.65	\$69,136.30
\$8,034,285.70	10,811,750	\$0.00993	\$107,360.68	\$106,630.62

ı				
\$8,053,164.00	6,278,524	\$0.00993	\$62,345.74	\$61,921.79
\$8,136,326.84	3,160,685	\$0.00993	\$31,385.60	\$31,172.18
\$8,187,826.23	6,979,645	\$0.00993	\$69,307.87	\$68,836.58
\$8,296,596.39	3,109,133	\$0.00993	\$30,873.69	\$30,663.75
\$8,399,377.67	3,445,467	\$0.00993	\$34,213.49	\$33,980.84
\$8,451,545.08	1,778,451	\$0.00993	\$17,660.02	\$17,539.93
\$8,547,661.21	8,939,635	\$0.00993	\$88,770.58	\$88,166.94
\$8,672,315.80	13,850,796	\$0.00993	\$137,538.40	\$136,603.14
\$8,829,047.67	9,143,116	\$0.00993	\$90,791.14	\$90,173.76
\$8,933,996.60	3,100,546	\$0.00993	\$30,788.42	\$30,579.06
\$8,992,500.46	9,514,033	\$0.00993	\$94,474.35	\$93,831.92
\$9,074,395.40	9,865,419	\$0.00993	\$97,963.61	\$97,297.46
\$9,141,353.16	7,260,650	\$0.00993	\$72,098.25	\$71,607.99
\$9,284,726.98	1,261,887	\$0.00993	\$12,530.54	\$12,445.33
\$9,380,776.32	10,840,143	\$0.00993	\$107,642.62	\$106,910.65
\$9,458,645.10	2,915,757	\$0.00993	\$28,953.47	\$28,756.58
\$9,502,170.73	8,631,273	\$0.00993	\$85,708.54	\$85,125.72
\$9,541,858.63	9,474,898	\$0.00993	\$94,085.74	\$93,445.95
\$9,622,664.73	6,069,340	\$0.00993	\$60,268.55	\$59,858.72
\$9,670,565.82	8,259,285	\$0.00993	\$82,014.70	\$81,457.00

ı				
\$9,684,662.01	6,799,793	\$0.00993	\$67,521.94	\$67,062.80
\$9,754,081.92	2,284,752	\$0.00993	\$22,687.59	\$22,533.31
\$9,796,372.88	6,408,884	\$0.00993	\$63,640.22	\$63,207.46
\$9,880,881.35	1,223,685	\$0.00993	\$12,151.19	\$12,068.56
\$9,963,531.00	3,245,454	\$0.00993	\$32,227.36	\$32,008.21
\$10,018,068.96	1,679,645	\$0.00993	\$16,678.87	\$16,565.46
\$10,096,339.52	3,604,657	\$0.00993	\$35,794.24	\$35,550.84
\$10,097,711.53	305,543	\$0.00993	\$3,034.04	\$3,013.41
\$10,098,888.66	369,699	\$0.00993	\$3,671.11	\$3,646.15
\$10,450,752.71	30,482,655	\$0.00993	\$302,692.76	\$300,634.45
\$10,490,647.79	5,761,431	\$0.00993	\$57,211.01	\$56,821.97
\$10,594,685.79	7,252,695	\$0.00993	\$72,019.26	\$71,529.53
\$10,662,091.02	6,754,960	\$0.00993	\$67,076.75	\$66,620.63
\$10,791,830.72	3,726,602	\$0.00993	\$37,005.16	\$36,753.52
\$10,881,012.26	8,983,106	\$0.00993	\$89,202.24	\$88,595.67
\$10,947,141.19	5,967,335	\$0.00993	\$59,255.64	\$58,852.70
\$10,982,739.56	8,856,524	\$0.00993	\$87,945.28	\$87,347.26
\$11,036,920.62	8,692,160	\$0.00993	\$86,313.15	\$85,726.22
\$11,150,044.23	5,639,259	\$0.00993	\$55,997.84	\$55,617.06
\$11,160,750.84	8,591,032	\$0.00993	\$85,308.95	\$84,728.85

ı				
\$11,177,872.66	5,122,567	\$0.00993	\$50,867.09	\$50,521.19
\$11,247,023.94	2,900,212	\$0.00993	\$28,799.11	\$28,603.27
\$11,291,283.69	6,219,639	\$0.00993	\$61,761.02	\$61,341.04
\$11,292,574.84	805,084	\$0.00993	\$7,994.48	\$7,940.12
\$11,389,338.17	1,271,979	\$0.00993	\$12,630.75	\$12,544.86
\$11,455,343.57	3,511,309	\$0.00993	\$34,867.30	\$34,630.20
\$11,526,427.93	4,641,497	\$0.00993	\$46,090.07	\$45,776.65
\$11,633,833.81	3,008,287	\$0.00993	\$29,872.29	\$29,669.16
\$11,636,759.08	1,439,349	\$0.00993	\$14,292.74	\$14,195.54
\$292,716.66	23,672,680	\$0.00993	\$235,069.71	\$233,471.24
\$441,300.89	6,003,347	\$0.00993	\$59,613.24	\$59,207.87
\$456,740.20	5,750,529	\$0.00993	\$57,102.75	\$56,714.45
\$571,941.79	8,301,665	\$0.00993	\$82,435.53	\$81,874.97
\$653,762.20	7,112,615	\$0.00993	\$70,628.27	\$70,147.99
\$817,425.10	4,504,597	\$0.00993	\$44,730.65	\$44,426.48
\$929,693.97	11,151,613	\$0.00993	\$110,735.52	\$109,982.52
\$1,012,397.46	9,450,325	\$0.00993	\$93,841.73	\$93,203.60
\$1,069,269.02	10,515,394	\$0.00993	\$104,417.86	\$103,707.82
\$1,121,484.09	9,935,056	\$0.00993	\$98,655.11	\$97,984.25
\$1,222,432.14	7,065,804	\$0.00993	\$70,163.43	\$69,686.32

1				
\$1,270,053.36	8,407,215	\$0.00993	\$83,483.64	\$82,915.96
\$1,286,723.84	5,075,396	\$0.00993	\$50,398.68	\$50,055.97
\$1,365,251.53	3,347,143	\$0.00993	\$33,237.13	\$33,011.12
\$1,413,386.49	6,370,708	\$0.00993	\$63,261.13	\$62,830.95
\$1,414,448.09	262,457	\$0.00993	\$2,606.20	\$2,588.48
\$1,508,237.08	2,567,641	\$0.00993	\$25,496.68	\$25,323.30
\$1,579,741.52	3,575,526	\$0.00993	\$35,504.97	\$35,263.54
\$1,663,901.79	3,920,649	\$0.00993	\$38,932.04	\$38,667.31
\$1,754,616.88	7,353,347	\$0.00993	\$73,018.74	\$72,522.21
\$1,967,030.02	14,211,542	\$0.00993	\$141,120.61	\$140,160.99
\$2,077,257.95	9,216,202	\$0.00993	\$91,516.89	\$90,894.57
\$2,179,240.62	3,399,370	\$0.00993	\$33,755.74	\$33,526.21
\$2,228,144.17	5,801,565	\$0.00993	\$57,609.54	\$57,217.80
\$2,345,321.78	8,180,526	\$0.00993	\$81,232.62	\$80,680.24
\$2,422,550.02	6,960,623	\$0.00993	\$69,118.99	\$68,648.98
\$2,590,756.60	4,148,153	\$0.00993	\$41,191.16	\$40,911.06
\$2,698,563.50	10,779,560	\$0.00993	\$107,041.03	\$106,313.15
\$2,784,977.91	8,562,717	\$0.00993	\$85,027.78	\$84,449.59
\$2,844,194.83	10,677,849	\$0.00993	\$106,031.04	\$105,310.03
\$2,899,935.14	10,878,273	\$0.00993	\$108,021.25	\$107,286.71

ľ				
\$3,003,498.30	6,656,549	\$0.00993	\$66,099.53	\$65,650.05
\$3,051,352.27	8,412,714	\$0.00993	\$83,538.25	\$82,970.19
\$3,052,000.72		\$0.00993	\$0.00	\$0.00
\$3,143,460.55	6,928,854	\$0.00993	\$68,803.52	\$68,335.66
\$3,198,106.90	10,295,580	\$0.00993	\$102,235.11	\$101,539.91
\$3,348,740.39	2,786,831	\$0.00993	\$27,673.23	\$27,485.05
\$3,385,833.12	3,034,508	\$0.00993	\$30,132.66	\$29,927.76
\$3,448,689.08	1,655,003	\$0.00993	\$16,434.18	\$16,322.43
\$3,534,152.54	7,258,822	\$0.00993	\$72,080.10	\$71,589.96
\$3,536,153.30	944,719	\$0.00993	\$9,381.06	\$9,317.27
\$3,538,097.93	591,785	\$0.00993	\$5,876.43	\$5,836.47
\$3,750,854.10	22,508,948	\$0.00743	\$167,241.48	\$166,238.03
\$3,838,550.93	3,033,906	\$0.00743	\$22,541.92	\$22,406.67
\$3,873,456.85	5,775,020	\$0.00743	\$42,908.40	\$42,650.95
\$3,967,312.25	7,930,335	\$0.00743	\$58,922.39	\$58,568.85
\$4,014,437.92	6,455,892	\$0.00743	\$47,967.28	\$47,679.47
\$4,138,666.57	4,573,237	\$0.00743	\$33,979.15	\$33,775.28
\$4,221,015.47	11,028,633	\$0.00743	\$81,942.74	\$81,451.09
\$4,280,502.86	7,366,532	\$0.00743	\$54,733.33	\$54,404.93
\$4,318,043.14	8,553,725	\$0.00743	\$63,554.18	\$63,172.85

ı				
\$4,396,460.14	9,647,852	\$0.00743	\$71,683.54	\$71,253.44
\$4,417,102.85	5,837,303	\$0.00743	\$43,371.16	\$43,110.93
\$4,461,351.57	9,257,103	\$0.00743	\$68,780.28	\$68,367.59
\$4,475,675.45	5,963,310	\$0.00743	\$44,307.39	\$44,041.55
\$4,533,847.12	2,237,143	\$0.00743	\$16,621.97	\$16,522.24
\$4,569,651.51	7,572,666	\$0.00743	\$56,264.91	\$55,927.32
\$4,645,132.87	2,792,964	\$0.00743	\$20,751.72	\$20,627.21
\$4,691,246.86	3,427,215	\$0.00743	\$25,464.21	\$25,311.42
\$4,769,110.90	1,998,840	\$0.00743	\$14,851.38	\$14,762.27
\$4,834,178.28	7,818,496	\$0.00743	\$58,091.43	\$57,742.88
\$4,930,571.28	12,808,584	\$0.00743	\$95,167.78	\$94,596.77
\$5,046,017.31	9,472,689	\$0.00743	\$70,382.08	\$69,959.79
\$5,126,114.69	2,548,337	\$0.00743	\$18,934.14	\$18,820.54
\$5,158,490.52	5,051,629	\$0.00743	\$37,533.60	\$37,308.40
\$5,236,465.83	7,439,462	\$0.00743	\$55,275.20	\$54,943.55
\$5,297,125.14	6,648,360	\$0.00743	\$49,397.31	\$49,100.93
\$5,422,561.25	4,684,098	\$0.00743	\$34,802.85	\$34,594.03
\$5,497,884.23	10,078,418	\$0.00743	\$74,882.65	\$74,433.35
\$5,554,535.24	7,661,592	\$0.00743	\$56,925.63	\$56,584.07
\$5,592,710.55	7,993,795	\$0.00743	\$59,393.90	\$59,037.53

•				
\$5,630,077.24	9,852,940	\$0.00743	\$73,207.34	\$72,768.10
\$5,693,977.06	6,869,548	\$0.00743	\$51,040.74	\$50,734.50
\$5,730,647.84	7,743,760	\$0.00743	\$57,536.14	\$57,190.92
\$5,740,969.12	4,661,636	\$0.00743	\$34,635.96	\$34,428.14
\$5,794,773.60	1,512,718	\$0.00743	\$11,239.49	\$11,172.06
\$5,827,089.50	5,795,570	\$0.00743	\$43,061.09	\$42,802.72
\$5,892,173.86	3,324,153	\$0.00743	\$24,698.46	\$24,550.27
\$5,954,310.74	3,358,977	\$0.00743	\$24,957.20	\$24,807.46
\$5,994,202.07	1,332,013	\$0.00743	\$9,896.86	\$9,837.48
\$6,050,648.29	7,442,490	\$0.00743	\$55,297.70	\$54,965.91
\$6,052,690.32	523,262	\$0.00743	\$3,887.84	\$3,864.51
\$6,149,072.17	13,873,316	\$0.00743	\$103,078.74	\$102,460.27
\$6,248,606.72	8,462,519	\$0.00743	\$62,876.52	\$62,499.26
\$6,329,042.96	3,158,565	\$0.00743	\$23,468.14	\$23,327.33
\$6,340,655.38	5,317,885	\$0.00743	\$39,511.89	\$39,274.81
\$6,433,948.01	7,317,572	\$0.00743	\$54,369.56	\$54,043.34
\$6,491,403.28	6,846,521	\$0.00743	\$50,869.65	\$50,564.43
\$6,599,837.87	4,237,328	\$0.00743	\$31,483.35	\$31,294.45
\$6,668,644.28	9,670,306	\$0.00743	\$71,850.37	\$71,419.27
\$6,719,497.19	6,121,299	\$0.00743	\$45,481.25	\$45,208.36

ı				
\$6,754,685.47	8,229,093	\$0.00743	\$61,142.16	\$60,775.31
\$6,755,756.24	400,790	\$0.00743	\$2,977.87	\$2,960.00
\$6,791,934.52	9,721,106	\$0.00743	\$72,227.82	\$71,794.45
\$6,847,699.60	6,089,806	\$0.00743	\$45,247.26	\$44,975.78
\$6,884,295.70	7,763,452	\$0.00743	\$57,682.45	\$57,336.35
\$6,885,256.65	433,349	\$0.00743	\$3,219.78	\$3,200.46
\$6,897,016.99	5,137,521	\$0.00743	\$38,171.78	\$37,942.75
\$6,951,499.80	1,737,499	\$0.00743	\$12,909.62	\$12,832.16
\$6,985,042.21	7,022,716	\$0.00743	\$52,178.78	\$51,865.71
\$7,051,322.54	3,714,286	\$0.00743	\$27,597.14	\$27,431.56
\$7,114,975.64	3,178,787	\$0.00743	\$23,618.39	\$23,476.68
\$7,155,958.19	1,800,549	\$0.00743	\$13,378.08	\$13,297.81
\$7,217,194.58	8,087,157	\$0.00743	\$60,087.58	\$59,727.05
\$7,219,957.91	3,422,589	\$0.00743	\$25,429.84	\$25,277.26
\$7,306,464.30	11,428,375	\$0.00743	\$84,912.83	\$84,403.35
\$7,407,694.03	8,717,046	\$0.00743	\$64,767.65	\$64,379.05
\$7,487,388.58	2,586,214	\$0.00743	\$19,215.57	\$19,100.28
\$7,514,329.25	5,858,394	\$0.00743	\$43,527.87	\$43,266.70
\$7,594,979.00	8,381,330	\$0.00743	\$62,273.28	\$61,899.64
\$7,648,561.35	6,870,047	\$0.00743	\$51,044.45	\$50,738.18

1				
\$7,758,549.98	4,302,234	\$0.00743	\$31,965.60	\$31,773.81
\$7,831,231.09	10,937,655	\$0.00743	\$81,266.78	\$80,779.18
\$7,887,496.38	6,648,834	\$0.00743	\$49,400.84	\$49,104.43
\$7,921,911.98	9,319,467	\$0.00743	\$69,243.64	\$68,828.18
\$7,952,917.76	10,154,547	\$0.00743	\$75,448.28	\$74,995.59
\$8,005,598.10	5,745,229	\$0.00743	\$42,687.05	\$42,430.93
\$8,037,106.94	7,913,080	\$0.00743	\$58,794.18	\$58,441.42
\$8,050,481.12	5,169,359	\$0.00743	\$38,408.34	\$38,177.89
\$8,097,686.91	2,149,973	\$0.00743	\$15,974.30	\$15,878.45
\$8,124,570.70	5,881,504	\$0.00743	\$43,699.57	\$43,437.38
\$8,185,462.59	2,698,157	\$0.00743	\$20,047.31	\$19,927.02
\$8,249,089.45	2,902,220	\$0.00743	\$21,563.49	\$21,434.11
\$8,286,392.53	1,634,395	\$0.00743	\$12,143.55	\$12,070.69
\$8,340,738.52	7,847,218	\$0.00743	\$58,304.83	\$57,955.00
\$1,127.32	499,358	\$0.00743	\$3,710.23	\$3,687.97
\$90,277.29	14,624,762	\$0.00743	\$108,661.98	\$108,010.01
\$193,006.36	8,711,647	\$0.00743	\$64,727.54	\$64,339.17
\$263,847.50	2,782,700	\$0.00743	\$20,675.46	\$20,551.41
\$294,077.61	5,723,644	\$0.00743	\$42,526.67	\$42,271.51
\$365,305.53	7,847,023	\$0.00743	\$58,303.38	\$57,953.56

ı				
\$420,211.48	6,709,862	\$0.00743	\$49,854.27	\$49,555.15
\$538,194.37	3,976,771	\$0.00743	\$29,547.41	\$29,370.12
\$607,935.49	10,443,531	\$0.00743	\$77,595.44	\$77,129.86
\$661,256.22	6,118,533	\$0.00743	\$45,460.70	\$45,187.94
\$686,621.43	8,672,561	\$0.00743	\$64,437.13	\$64,050.51
\$729,098.24	9,867,977	\$0.00743	\$73,319.07	\$72,879.15
\$789,286.98	6,541,248	\$0.00743	\$48,601.47	\$48,309.86
\$826,129.48	8,274,939	\$0.00743	\$61,482.80	\$61,113.90
\$860,756.37	5,661,549	\$0.00743	\$42,065.31	\$41,812.92
\$888,949.25	1,666,886	\$0.00743	\$12,384.96	\$12,310.65
\$921,696.63	6,524,203	\$0.00743	\$48,474.83	\$48,183.98
\$991,611.94	3,651,358	\$0.00743	\$27,129.59	\$26,966.81
\$1,052,933.24	3,002,988	\$0.00743	\$22,312.20	\$22,178.33
\$1,088,098.10	1,633,685	\$0.00743	\$12,138.28	\$12,065.45
\$1,149,894.45	8,419,464	\$0.00743	\$62,556.62	\$62,181.28
\$1,152,218.32	3,208,522	\$0.00743	\$23,839.32	\$23,696.28
\$1,241,126.92	11,486,093	\$0.00743	\$85,341.67	\$84,829.62
\$1,346,766.47	8,844,801	\$0.00743	\$65,716.87	\$65,322.57
\$1,419,942.15	3,155,190	\$0.00743	\$23,443.06	\$23,302.40
\$1,459,537.01	6,077,499	\$0.00743	\$45,155.82	\$44,884.88

\$1,547,315.74	8,548,923	\$0.00743	\$63,518.50	\$63,137.39
\$1,604,823.89	9,192,987	\$0.00743	\$68,303.89	\$67,894.07
\$1,728,954.84	4,092,895	\$0.00743	\$30,410.21	\$30,227.75
\$1,816,675.11	10,869,242	\$0.00743	\$80,758.47	\$80,273.92
\$1,881,074.68	7,152,036	\$0.00743	\$53,139.63	\$52,820.79
\$1,912,516.13	9,991,910	\$0.00743	\$74,239.89	\$73,794.45
\$1,959,812.63	11,169,467	\$0.00743	\$82,989.14	\$82,491.20
\$2,034,825.65	7,281,081	\$0.00743	\$54,098.43	\$53,773.84
\$2,073,565.68	8,976,244	\$0.00743	\$66,693.49	\$66,293.33
\$2,086,039.63	6,160,405	\$0.00743	\$45,771.81	\$45,497.18
\$2,152,589.32	2,983,349	\$0.00743	\$22,166.28	\$22,033.29
\$2,189,914.53	6,606,175	\$0.00743	\$49,083.88	\$48,789.38
\$2,269,412.08	3,050,329	\$0.00743	\$22,663.94	\$22,527.96
\$2,343,669.96	3,373,517	\$0.00743	\$25,065.23	\$24,914.84
\$2,395,825.55	1,547,721	\$0.00743	\$11,499.57	\$11,430.57
\$2,470,377.14	7,944,511	\$0.00743	\$59,027.72	\$58,673.55
\$2,471,778.20	221,554	\$0.00743	\$1,646.15	\$1,636.27
\$2,598,598.02	16,410,925	\$0.00743	\$121,933.17	\$121,201.57
\$2,581,709.46	921,317	\$0.00743	\$6,845.39	\$6,804.31
\$2,739,633.01	11,089,218	\$0.00743	\$82,392.89	\$81,898.53

1				
\$2,813,623.18	3,802,060	\$0.00743	\$28,249.31	\$28,079.81
\$2,870,413.37	6,418,876	\$0.00743	\$47,692.25	\$47,406.10
\$2,945,744.40	8,796,037	\$0.00743	\$65,354.55	\$64,962.43
\$3,016,174.40	7,810,213	\$0.00743	\$58,029.88	\$57,681.70
\$3,165,451.16	5,145,539	\$0.00743	\$38,231.35	\$38,001.97
\$3,257,789.77	12,633,832	\$0.00743	\$93,869.37	\$93,306.16
\$3,321,495.25	7,439,347	\$0.00743	\$55,274.35	\$54,942.70
\$3,348,076.69	10,154,650	\$0.00743	\$75,449.05	\$74,996.36
\$3,400,457.35	11,984,632	\$0.00743	\$89,045.82	\$88,511.54
\$3,476,435.96	7,033,812	\$0.00743	\$52,261.22	\$51,947.66
\$3,515,366.44	10,002,945	\$0.00743	\$74,321.88	\$73,875.95
\$3,536,780.76	5,680,553	\$0.00743	\$42,206.51	\$41,953.27
\$3,600,153.50	2,641,421	\$0.00743	\$19,625.76	\$19,508.00
\$3,631,695.27	6,626,478	\$0.00743	\$49,234.73	\$48,939.32
\$3,722,843.03	3,444,409	\$0.00743	\$25,591.96	\$25,438.41
\$3,802,051.43	3,429,347	\$0.00743	\$25,480.05	\$25,327.17
\$3,849,085.13	1,582,655	\$0.00743	\$11,759.13	\$11,688.57
\$3,917,663.53	9,309,192	\$0.00743	\$69,167.30	\$68,752.29
\$3,918,868.96	605,893	\$0.00743	\$4,501.78	\$4,474.77
\$4,028,367.61	17,078,769	\$0.00743	\$126,895.25	\$126,133.88

\$4,146,729.80	10,329,801	\$0.00743	\$76,750.42	\$76,289.92
\$4,228,730.91	3,631,934	\$0.00743	\$26,985.27	\$26,823.36
\$4,263,174.18	5,522,207	\$0.00743	\$41,030.00	\$40,783.82
\$4,351,859.82	9,235,732	\$0.00743	\$68,621.49	\$68,209.76
\$4,415,713.60	7,340,589	\$0.00743	\$54,540.58	\$54,213.33
\$4,540,253.65	4,456,314	\$0.00743	\$33,110.41	\$32,911.75
\$4,618,212.41	11,206,592	\$0.00743	\$83,264.98	\$82,765.39
\$4,675,380.58	6,980,707	\$0.00743	\$51,866.65	\$51,555.45
\$4,713,940.64	8,817,450	\$0.00743	\$65,513.65	\$65,120.57
\$4,751,040.53	12,357,354	\$0.00743	\$91,815.14	\$91,264.25
\$4,829,460.34	5,953,874	\$0.00743	\$44,237.28	\$43,971.86
\$4,863,433.98	9,078,483	\$0.00743	\$67,453.13	\$67,048.41
\$4,862,969.52	5,276,996	\$0.00743	\$39,208.08	\$38,972.83
\$4,919,563.82	2,352,830	\$0.00743	\$17,481.53	\$17,376.64
\$4,953,418.24	6,595,415	\$0.00743	\$49,003.93	\$48,709.91
\$5,019,937.61	3,090,045	\$0.00743	\$22,959.03	\$22,821.28
\$5,085,733.19	2,956,607	\$0.00743	\$21,967.59	\$21,835.78
\$5,126,283.08	1,737,733	\$0.00743	\$12,911.36	\$12,833.89
\$5,189,253.37	9,188,799	\$0.00743	\$68,272.78	\$67,863.14
\$5,272,972.27	13,724,575	\$0.00743	\$101,973.59	\$101,361.75

1				
\$5,356,195.68	8,746,897	\$0.00743	\$64,989.44	\$64,599.51
\$5,438,785.08	3,009,130	\$0.00743	\$22,357.84	\$22,223.69
\$5,468,230.38	4,889,498	\$0.00743	\$36,328.97	\$36,111.00
\$5,538,065.72	7,189,203	\$0.00743	\$53,415.78	\$53,095.28
\$5,589,709.11	6,539,280	\$0.00743	\$48,586.85	\$48,295.33
\$5,691,866.85	4,069,049	\$0.00743	\$30,233.03	\$30,051.64
\$5,756,852.82	9,778,237	\$0.00743	\$72,652.30	\$72,216.39
\$5,786,121.49	5,995,713	\$0.00743	\$44,548.15	\$44,280.86
\$5,835,271.27	7,849,054	\$0.00743	\$58,318.47	\$57,968.56
\$5,872,938.09	10,004,475	\$0.00743	\$74,333.25	\$73,887.25
\$5,891,593.20	5,810,696	\$0.00743	\$43,173.47	\$42,914.43
\$5,960,467.18	7,963,678	\$0.00743	\$59,170.13	\$58,815.11
\$5,972,344.63	5,305,531	\$0.00743	\$39,420.10	\$39,183.57
\$6,023,258.25	2,355,134	\$0.00743	\$17,498.65	\$17,393.65
\$6,054,074.77	6,098,154	\$0.00743	\$45,309.28	\$45,037.43
\$6,116,220.36	2,571,347	\$0.00743	\$19,105.11	\$18,990.48
\$6,172,371.89	2,563,775	\$0.00743	\$19,048.85	\$18,934.56
\$6,210,681.75	1,451,651	\$0.00743	\$10,785.77	\$10,721.05
\$6,262,960.67	7,613,047	\$0.00743	\$56,564.94	\$56,225.55
\$6,263,886.48	432,138	\$0.00743	\$3,210.79	\$3,191.52

ı				
\$6,264,668.50	272,997	\$0.00743	\$2,028.37	\$2,016.20
\$6,494,377.24	24,621,713	\$0.00743	\$182,939.33	\$181,841.69
\$6,527,736.25	5,360,358	\$0.00743	\$39,827.46	\$39,588.50
\$6,586,731.05	7,730,320	\$0.00743	\$57,436.28	\$57,091.66
\$6,643,293.92	6,035,458	\$0.00743	\$44,843.45	\$44,574.39
\$6,753,733.19	3,852,105	\$0.00743	\$28,621.14	\$28,449.41
\$6,815,866.39	9,368,124	\$0.00743	\$69,605.16	\$69,187.53
\$6,866,765.01	6,483,883	\$0.00743	\$48,175.25	\$47,886.20
\$6,901,025.79	8,072,117	\$0.00743	\$59,975.83	\$59,615.97
\$6,932,534.16	9,900,031	\$0.00743	\$73,557.23	\$73,115.89
\$6,993,409.75	5,687,962	\$0.00743	\$42,261.56	\$42,007.99
\$7,023,736.91	8,068,239	\$0.00743	\$59,947.02	\$59,587.33
\$7,025,381.00	6,120,328	\$0.00743	\$45,474.04	\$45,201.19
\$7,079,491.61	1,675,875	\$0.00743	\$12,451.75	\$12,377.04
\$7,110,682.99	6,908,994	\$0.00743	\$51,333.83	\$51,025.82
\$7,173,078.22	2,826,890	\$0.00743	\$21,003.79	\$20,877.77
\$7,220,894.96	3,207,022	\$0.00743	\$23,828.17	\$23,685.20
\$7,262,261.97	1,469,566	\$0.00743	\$10,918.88	\$10,853.36
\$7,326,160.71	7,672,702	\$0.00743	\$57,008.18	\$56,666.13
\$7,334,442.43	350,320	\$0.00743	\$2,602.88	\$2,587.26

	I			
\$7,407,302.70	13,735,511	\$0.00743	\$102,054.85	\$101,442.52
\$135,399.19	9,294,953	\$0.00743	\$69,061.50	\$68,647.13
\$220,193.77	3,115,703	\$0.00743	\$23,149.67	\$23,010.78
\$253,069.92	4,663,316	\$0.00743	\$34,648.44	\$34,440.55
\$330,980.09	7,898,330	\$0.00743	\$58,684.59	\$58,332.48
\$428,984.10	6,787,284	\$0.00743	\$50,429.52	\$50,126.94
\$519,873.26	5,042,351	\$0.00743	\$37,464.67	\$37,239.88
\$598,995.09	11,077,233	\$0.00743	\$82,303.84	\$81,810.02
\$658,222.49	7,917,190	\$0.00743	\$58,824.72	\$58,471.77
\$691,871.34	9,733,575	\$0.00743	\$72,320.46	\$71,886.54
\$730,565.75	10,780,689	\$0.00743	\$80,100.52	\$79,619.92
\$792,924.12	6,401,897	\$0.00743	\$47,566.09	\$47,280.70
\$832,885.37	7,451,258	\$0.00743	\$55,362.85	\$55,030.67
\$851,856.78	6,492,633	\$0.00743	\$48,240.26	\$47,950.82
\$901,137.67	1,644,018	\$0.00743	\$12,215.05	\$12,141.76
\$937,902.28	8,737,518	\$0.00743	\$64,919.76	\$64,530.24
\$938,785.05	459,367	\$0.00743	\$3,413.10	\$3,392.62
\$1,014,274.00	2,600,039	\$0.00743	\$19,318.29	\$19,202.38
\$1,087,452.95	4,134,177	\$0.00743	\$30,716.94	\$30,532.63
\$1,134,270.69	1,684,899	\$0.00743	\$12,518.80	\$12,443.69

ı				
\$1,202,388.45	8,646,913	\$0.00743	\$64,246.56	\$63,861.08
\$1,304,011.93	13,933,026	\$0.00743	\$103,522.38	\$102,901.25
\$1,418,304.66	9,171,899	\$0.00743	\$68,147.21	\$67,738.33
\$1,503,824.22	2,837,400	\$0.00743	\$21,081.88	\$20,955.39
\$1,539,546.63	5,900,480	\$0.00743	\$43,840.57	\$43,577.52
\$1,624,271.75	8,271,901	\$0.00743	\$61,460.22	\$61,091.46
\$1,686,621.53	6,483,907	\$0.00743	\$48,175.43	\$47,886.38
\$1,807,707.81	4,112,560	\$0.00743	\$30,556.32	\$30,372.98
\$1,888,924.32	10,638,865	\$0.00743	\$79,046.77	\$78,572.49
\$1,953,196.82	8,690,941	\$0.00743	\$64,573.69	\$64,186.25
\$1,990,964.87	10,618,473	\$0.00743	\$78,895.25	\$78,421.88
\$2,034,405.64	9,911,907	\$0.00743	\$73,645.47	\$73,203.60
\$2,121,111.94	6,493,298	\$0.00743	\$48,245.20	\$47,955.73
\$2,124,113.97		\$0.00743	\$0.00	\$0.00
\$2,141,349.63	14,280,923	\$0.00743	\$106,107.26	\$105,470.61
\$2,206,133.39	2,116,367	\$0.00743	\$15,724.61	\$15,630.26
\$2,240,573.94	11,319,096	\$0.00743	\$84,100.88	\$83,596.28
\$2,307,687.22	3,276,742	\$0.00743	\$24,346.19	\$24,200.12
\$2,378,826.33	3,502,698	\$0.00743	\$26,025.05	\$25,868.90
\$2,419,593.97	1,328,401	\$0.00743	\$9,870.02	\$9,810.80

1				
\$2,479,263.14	7,669,412	\$0.00743	\$56,983.73	\$56,641.83
\$2,480,117.14	273,380	\$0.00743	\$2,031.21	\$2,019.03
\$2,480,980.95	71,560	\$0.00743	\$531.69	\$528.50
\$2,706,835.12	19,792,721	\$0.00777	\$153,789.44	\$152,651.40
\$2,790,301.90	3,042,402	\$0.00777	\$23,639.46	\$23,464.53
\$2,827,448.72	5,908,503	\$0.00777	\$45,909.07	\$45,569.34
\$2,908,322.84	7,518,343	\$0.00777	\$58,417.53	\$57,985.24
\$2,971,722.00	6,246,027	\$0.00777	\$48,531.63	\$48,172.50
\$3,102,512.20	4,332,132	\$0.00777	\$33,660.67	\$33,411.58
\$3,180,706.80	9,627,525	\$0.00777	\$74,805.87	\$74,252.31
\$3,241,085.96	7,013,593	\$0.00777	\$54,495.62	\$54,092.35
\$3,283,744.58	9,354,914	\$0.00777	\$72,687.68	\$72,149.79
\$3,323,014.46	10,138,846	\$0.00777	\$78,778.83	\$78,195.87
\$3,412,057.42	6,286,639	\$0.00777	\$48,847.19	\$48,485.72
\$3,439,747.81	8,263,533	\$0.00777	\$64,207.65	\$63,732.51
\$3,453,127.97	6,052,889	\$0.00777	\$47,030.95	\$46,682.92
\$3,514,099.92	1,817,154	\$0.00777	\$14,119.29	\$14,014.80
\$3,550,886.47	6,712,911	\$0.00777	\$52,159.32	\$51,773.34
\$3,630,526.12	3,201,423	\$0.00777	\$24,875.06	\$24,690.98
\$3,709,676.63	3,730,886	\$0.00777	\$28,988.98	\$28,774.47

ı				
\$3,751,266.72	1,667,389	\$0.00777	\$12,955.61	\$12,859.74
\$3,821,407.82	7,956,029	\$0.00777	\$61,818.35	\$61,360.89
\$3,931,171.49	12,831,716	\$0.00777	\$99,702.43	\$98,964.64
\$4,047,925.54	8,441,185	\$0.00777	\$65,588.01	\$65,102.66
\$4,128,799.00	2,990,055	\$0.00777	\$23,232.73	\$23,060.81
\$4,178,929.07	4,953,836	\$0.00777	\$38,491.31	\$38,206.47
\$4,407,820.17	7,484,903	\$0.00777	\$58,157.70	\$57,727.33
\$4,278,621.96	6,573,655	\$0.00777	\$51,077.30	\$50,699.33
\$4,430,809.59	4,151,212	\$0.00777	\$32,254.92	\$32,016.23
\$4,507,045.76	9,480,960	\$0.00777	\$73,667.06	\$73,121.92
\$4,564,123.05	6,269,747	\$0.00777	\$48,715.93	\$48,355.44
\$4,603,149.56	8,230,887	\$0.00777	\$63,953.99	\$63,480.73
\$4,644,006.08	10,855,516	\$0.00777	\$84,347.36	\$83,723.19
\$4,719,530.73	5,979,601	\$0.00777	\$46,461.50	\$46,117.68
\$4,742,884.13	7,221,554	\$0.00777	\$56,111.47	\$55,696.25
\$4,755,088.88	4,830,930	\$0.00777	\$37,536.33	\$37,258.56
\$4,807,802.41	1,815,690	\$0.00777	\$14,107.91	\$14,003.51
\$4,840,425.24	5,503,984	\$0.00777	\$42,765.96	\$42,449.49
\$4,846,646.29	2,629,544	\$0.00777	\$20,431.56	\$20,280.36
\$4,967,848.38	2,835,933	\$0.00777	\$22,035.20	\$21,872.14

I				
\$5,006,363.25	1,832,718	\$0.00777	\$14,240.22	\$14,134.84
\$5,061,209.46	7,344,647	\$0.00777	\$57,067.91	\$56,645.60
\$5,062,843.53	256,796	\$0.00777	\$1,995.30	\$1,980.54
\$5,063,848.67	51,200	\$0.00777	\$397.82	\$394.88
\$5,250,583.64	20,136,550	\$0.00777	\$156,460.99	\$155,303.18
\$5,323,210.39	2,685,368	\$0.00777	\$20,865.31	\$20,710.91
\$5,352,402.44	4,838,409	\$0.00777	\$37,594.44	\$37,316.24
\$5,428,911.63	6,806,390	\$0.00777	\$52,885.65	\$52,494.30
\$5,481,454.50	6,002,961	\$0.00777	\$46,643.01	\$46,297.85
\$5,585,756.08	3,755,014	\$0.00777	\$29,176.46	\$28,960.55
\$5,649,378.65	8,579,816	\$0.00777	\$66,665.17	\$66,171.85
\$5,650,139.39	496,123	\$0.00777	\$3,854.88	\$3,826.35
\$5,702,149.92	6,074,427	\$0.00777	\$47,198.30	\$46,849.03
\$5,738,385.03	8,525,911	\$0.00777	\$66,246.33	\$65,756.11
\$5,770,506.58	9,068,827	\$0.00777	\$70,464.79	\$69,943.35
\$5,820,172.01	5,612,172	\$0.00777	\$43,606.58	\$43,283.89
\$5,855,347.47	6,917,615	\$0.00777	\$53,749.87	\$53,352.12
\$5,856,193.62	604,359	\$0.00777	\$4,695.87	\$4,661.12
\$5,867,804.90	4,867,923	\$0.00777	\$37,823.76	\$37,543.87
\$5,919,340.51	1,302,320	\$0.00777	\$10,119.03	\$10,044.15

I				
\$5,950,041.77	5,538,548	\$0.00777	\$43,034.52	\$42,716.06
\$6,005,068.41	2,540,482	\$0.00777	\$19,739.55	\$19,593.47
\$6,068,207.37	2,839,451	\$0.00777	\$22,062.53	\$21,899.27
\$6,105,894.62	1,379,045	\$0.00777	\$10,715.18	\$10,635.89
\$6,158,447.09	7,902,699	\$0.00777	\$61,403.97	\$60,949.58
\$6,160,273.11	129,338	\$0.00777	\$1,004.96	\$997.52
\$6,244,324.76	12,497,653	\$0.00777	\$97,106.76	\$96,388.17
\$6,336,488.98	7,646,951	\$0.00777	\$59,416.81	\$58,977.12
\$6,410,901.84	2,672,511	\$0.00777	\$20,765.41	\$20,611.75
\$6,440,084.92	4,721,595	\$0.00777	\$36,686.79	\$36,415.31
\$6,509,320.21	7,083,021	\$0.00777	\$55,035.07	\$54,627.81
\$6,559,202.85	5,722,120	\$0.00777	\$44,460.87	\$44,131.86
\$6,665,164.79	3,519,860	\$0.00777	\$27,349.31	\$27,146.93
\$6,734,115.48	8,863,418	\$0.00777	\$68,868.76	\$68,359.13
\$6,779,302.79	5,622,740	\$0.00777	\$43,688.69	\$43,365.39
\$6,812,363.36	7,882,573	\$0.00777	\$61,247.59	\$60,794.36
\$6,841,627.67	8,800,270	\$0.00777	\$68,378.10	\$67,872.10
\$6,891,525.42	2,896,417	\$0.00777	\$22,505.16	\$22,338.62
\$6,927,720.80	7,159,439	\$0.00777	\$55,628.84	\$55,217.19
\$6,937,731.66	4,515,532	\$0.00777	\$35,085.68	\$34,826.05

ı				
\$6,982,236.37	1,178,374	\$0.00777	\$9,155.97	\$9,088.21
\$7,009,302.71	5,097,374	\$0.00777	\$39,606.60	\$39,313.51
\$7,068,022.77	2,254,411	\$0.00777	\$17,516.77	\$17,387.15
\$7,125,771.07	2,657,922	\$0.00777	\$20,652.05	\$20,499.23
\$7,157,252.15	1,221,275	\$0.00777	\$9,489.31	\$9,419.09
\$7,207,257.19	7,619,456	\$0.00777	\$59,203.17	\$58,765.07
\$7,209,664.92	330,860	\$0.00777	\$2,570.78	\$2,551.76
\$84,877.26	10,783,161	\$0.00777	\$83,785.16	\$83,165.15
\$188,270.08	7,684,255	\$0.00777	\$59,706.66	\$59,264.83
\$245,002.32	2,693,616	\$0.00777	\$20,929.40	\$20,774.52
\$274,692.67	4,408,764	\$0.00777	\$34,256.10	\$34,002.60
\$352,265.64	7,632,422	\$0.00777	\$59,303.92	\$58,865.07
\$411,243.57	8,766,872	\$0.00777	\$68,118.60	\$67,614.52
\$538,076.47	3,624,047	\$0.00777	\$28,158.85	\$27,950.47
\$586,804.68	9,040,407	\$0.00777	\$70,243.96	\$69,724.16
\$657,824.44	5,793,806	\$0.00777	\$45,017.87	\$44,684.74
\$675,177.79	9,129,444	\$0.00777	\$70,935.78	\$70,410.86
\$711,370.77	9,916,118	\$0.00777	\$77,048.24	\$76,478.08
\$765,654.56	5,648,134	\$0.00777	\$43,886.00	\$43,561.24
\$804,872.14	7,626,904	\$0.00777	\$59,261.04	\$58,822.51

ı				
\$816,024.81	4,976,444	\$0.00777	\$38,666.97	\$38,380.83
\$872,704.34	1,744,560	\$0.00777	\$13,555.23	\$13,454.92
\$907,370.54	5,989,305	\$0.00777	\$46,536.90	\$46,192.53
\$974,581.38	2,363,009	\$0.00777	\$18,360.58	\$18,224.71
\$1,038,552.43	2,800,263	\$0.00777	\$21,758.04	\$21,597.03
\$1,083,967.62	1,627,180	\$0.00777	\$12,643.19	\$12,549.63
\$1,148,103.06	8,878,345	\$0.00777	\$68,984.74	\$68,474.25
\$1,149,589.05	159,006	\$0.00777	\$1,235.48	\$1,226.33
\$1,268,671.02	11,653,623	\$0.00777	\$90,548.65	\$89,878.59
\$1,352,581.17	11,986,710	\$0.00777	\$93,136.74	\$92,447.52
\$1,353,519.11	658,870	\$0.00777	\$5,119.42	\$5,081.54
\$1,437,944.69	3,377,166	\$0.00777	\$26,240.58	\$26,046.40
\$1,477,014.11	5,858,414	\$0.00777	\$45,519.88	\$45,183.03
\$1,563,993.81	7,950,057	\$0.00777	\$61,771.94	\$61,314.83
\$1,627,908.97	6,273,898	\$0.00777	\$48,748.19	\$48,387.45
\$1,628,522.16	74,228	\$0.00777	\$576.75	\$572.48
\$1,775,280.30	4,028,424	\$0.00777	\$31,300.85	\$31,069.23
\$1,864,544.33	11,236,188	\$0.00777	\$87,305.18	\$86,659.12
\$1,914,800.81	7,548,786	\$0.00777	\$58,654.07	\$58,220.03
\$1,967,389.56	10,537,907	\$0.00777	\$81,879.54	\$81,273.63

ı				
\$2,018,478.14	10,894,491	\$0.00777	\$84,650.20	\$84,023.78
\$2,093,189.89	6,638,057	\$0.00777	\$51,577.70	\$51,196.03
\$2,139,379.93	9,459,055	\$0.00777	\$73,496.86	\$72,952.98
\$2,158,009.26	6,670,480	\$0.00777	\$51,829.63	\$51,446.09
\$2,221,484.32	1,789,319	\$0.00777	\$13,903.01	\$13,800.13
\$2,266,099.70	6,713,438	\$0.00777	\$52,163.41	\$51,777.40
\$2,350,131.34	2,748,600	\$0.00777	\$21,356.62	\$21,198.58
\$2,435,738.45	3,569,953	\$0.00777	\$27,738.53	\$27,533.27
\$2,488,614.84	1,643,732	\$0.00777	\$12,771.80	\$12,677.29
\$2,561,954.51	9,569,245	\$0.00777	\$74,353.03	\$73,802.82
\$2,562,908.04	452,248	\$0.00777	\$3,513.97	\$3,487.96
\$2,757,584.56	16,510,265	\$0.00839	\$138,521.12	\$137,482.21
\$3,024,710.55	9,782,979	\$0.00839	\$82,079.19	\$81,463.60
\$3,032,077.04	2,333,467	\$0.00839	\$19,577.79	\$19,430.95
\$3,088,204.54	4,687,226	\$0.00839	\$39,325.83	\$39,030.88
\$3,223,690.76	8,797,481	\$0.00839	\$73,810.87	\$73,257.28
\$3,454,831.82	5,807,539	\$0.00839	\$48,725.25	\$48,359.81
\$3,640,066.75	3,463,271	\$0.00839	\$29,056.84	\$28,838.92
\$3,811,327.51	9,855,159	\$0.00839	\$82,684.78	\$82,064.65
\$3,965,565.08	6,020,596	\$0.00839	\$50,512.80	\$50,133.95

1				
\$3,987,359.85	8,163,538	\$0.00839	\$68,492.08	\$67,978.39
\$4,077,447.19	15,342,670	\$0.00839	\$128,725.00	\$127,759.56
\$4,190,123.07	10,043,731	\$0.00839	\$84,266.90	\$83,634.90
\$4,266,293.62	7,649,438	\$0.00839	\$64,178.78	\$63,697.44
\$4,286,901.84	5,998,166	\$0.00839	\$50,324.61	\$49,947.18
\$4,388,255.77	2,036,171	\$0.00839	\$17,083.47	\$16,955.35
\$4,452,144.34	6,498,725	\$0.00839	\$54,524.30	\$54,115.37
\$4,580,775.30	3,906,340	\$0.00839	\$32,774.19	\$32,528.39
\$4,698,003.93	3,247,615	\$0.00839	\$27,247.49	\$27,043.13
\$4,772,137.37	2,355,526	\$0.00839	\$19,762.86	\$19,614.64
\$4,877,127.19	9,003,499	\$0.00839	\$75,539.36	\$74,972.81
\$4,881,576.22	62,117	\$0.00839	\$521.16	\$517.25
\$5,043,271.95	15,488,641	\$0.00839	\$129,949.70	\$128,975.08
\$5,228,942.04	9,268,744	\$0.00839	\$77,764.76	\$77,181.53
\$5,355,572.69	3,655,088	\$0.00839	\$30,666.19	\$30,436.19
\$5,413,366.92	5,541,734	\$0.00839	\$46,495.15	\$46,146.43
\$5,561,872.79	9,410,963	\$0.00839	\$78,957.98	\$78,365.79
\$5,665,577.52	5,272,838	\$0.00839	\$44,239.11	\$43,907.32
\$5,867,246.96	6,603,347	\$0.00839	\$55,402.08	\$54,986.57
\$5,990,716.43	12,359,776	\$0.00839	\$103,698.52	\$102,920.78
\$6,089,680.33	5,771,829	\$0.00839	\$48,425.65	\$48,062.45

ı				
\$6,155,869.06	10,522,592	\$0.00839	\$88,284.55	\$87,622.41
\$6,220,302.37	10,163,611	\$0.00839	\$85,272.70	\$84,633.15
\$6,263,766.52	6,246,530	\$0.00839	\$52,408.39	\$52,015.32
\$6,376,178.97	9,188,325	\$0.00839	\$77,090.05	\$76,511.87
\$6,399,942.06	5,580,609	\$0.00839	\$46,821.31	\$46,470.15
\$6,494,707.01	2,032,913	\$0.00839	\$17,056.14	\$16,928.22
\$6,547,686.43	5,914,463	\$0.00839	\$49,622.34	\$49,250.18
\$6,653,246.75	2,275,399	\$0.00839	\$19,090.60	\$18,947.42
\$6,761,182.16	2,875,912	\$0.00839	\$24,128.90	\$23,947.93
\$6,828,878.83	1,935,652	\$0.00839	\$16,240.12	\$16,118.32
\$6,927,997.73	8,941,546	\$0.00839	\$75,019.57	\$74,456.92
\$6,929,366.16	253,498	\$0.00839	\$2,126.85	\$2,110.90
\$7,078,383.55	14,629,953	\$0.00839	\$122,745.31	\$121,824.72
\$7,246,901.10	9,031,198	\$0.00839	\$75,771.75	\$75,203.46
\$7,358,652.80	3,051,721	\$0.00839	\$25,603.94	\$25,411.91
\$7,414,495.76	5,530,741	\$0.00839	\$46,402.92	\$46,054.90
\$7,534,541.42	7,176,247	\$0.00839	\$60,208.71	\$59,757.15
\$7,633,226.72	5,291,342	\$0.00839	\$44,394.36	\$44,061.40
\$7,763,264.49	4,194,671	\$0.00839	\$35,193.29	\$34,929.34
\$7,928,436.29	10,203,574	\$0.00839	\$85,607.99	\$84,965.93
\$8,016,468.01	5,452,814	\$0.00839	\$45,749.11	\$45,405.99

ı				
\$8,084,669.41	10,106,421	\$0.00839	\$84,792.87	\$84,156.93
\$8,129,970.11	9,406,975	\$0.00839	\$78,924.52	\$78,332.59
\$8,215,369.61	5,741,588	\$0.00839	\$48,171.92	\$47,810.63
\$8,280,888.23	8,442,982	\$0.00839	\$70,836.62	\$70,305.34
\$8,298,093.13	5,493,395	\$0.00839	\$46,089.58	\$45,743.91
\$8,381,414.43	1,670,053	\$0.00839	\$14,011.74	\$13,906.66
\$8,431,298.58	6,082,766	\$0.00839	\$51,034.41	\$50,651.65
\$8,537,280.07	2,433,923	\$0.00839	\$20,420.61	\$20,267.46
\$8,648,290.63	3,285,677	\$0.00839	\$27,566.83	\$27,360.08
\$8,712,365.46	1,421,960	\$0.00839	\$11,930.24	\$11,840.77
\$8,798,940.37	7,931,352	\$0.00839	\$66,544.04	\$66,044.96
\$8,803,121.26	720,757	\$0.00839	\$6,047.15	\$6,001.80
\$9,093,892.92	22,524,113	\$0.00839	\$188,977.31	\$187,559.98
\$9,207,505.32	2,707,926	\$0.00839	\$22,719.50	\$22,549.10
\$9,255,057.59	4,945,637	\$0.00839	\$41,493.89	\$41,182.69
\$9,371,587.42	7,143,919	\$0.00839	\$59,937.48	\$59,487.95
\$9,458,848.70	5,545,620	\$0.00839	\$46,527.75	\$46,178.79
\$9,630,487.36	3,829,778	\$0.00839	\$32,131.84	\$31,890.85
\$9,732,071.43	9,029,467	\$0.00839	\$75,757.23	\$75,189.05
\$9,822,251.54	4,849,443	\$0.00839	\$40,686.83	\$40,381.68
\$9,865,435.11	9,186,916	\$0.00839	\$77,078.23	\$76,500.14
\$9,911,208.12	9,433,634	\$0.00839	\$79,148.19	\$78,554.58

	I			
\$9,994,896.07	5,881,224	\$0.00839	\$49,343.47	\$48,973.39
\$10,059,742.24	7,707,395	\$0.00839	\$64,665.04	\$64,180.06
\$10,092,576.09	5,006,953	\$0.00839	\$42,008.34	\$41,693.27
\$10,145,493.18	1,892,622	\$0.00839	\$15,879.10	\$15,760.01
\$10,214,167.85	6,110,916	\$0.00839	\$51,270.59	\$50,886.06
\$10,312,684.85	2,291,723	\$0.00839	\$19,227.56	\$19,083.35
\$10,416,653.11	3,231,087	\$0.00839	\$27,108.82	\$26,905.50
\$10,420,334.70	31,167	\$0.00839	\$261.49	\$259.53
\$10,488,943.87	8,987,803	\$0.00839	\$75,407.67	\$74,842.11
\$10,587,077.74	260,953	\$0.00839	\$2,189.40	\$2,172.98
\$170,578.22	10,779,503	\$0.00839	\$90,440.03	\$89,761.73
\$340,164.03	8,948,758	\$0.00839	\$75,080.08	\$74,516.98
\$430,648.97	2,911,139	\$0.00839	\$24,424.46	\$24,241.27
\$471,529.25	5,478,834	\$0.00839	\$45,967.42	\$45,622.66
\$576,108.32	10,201,331	\$0.00839	\$85,589.17	\$84,947.25
.		4	*	
\$719,718.32	6,450,377	\$0.00839	\$54,118.66	\$53,712.77
\$923,789.77	4,046,874	\$0.00839	\$33,953.27	\$33,698.62
\$1,034,303.83	9,849,975	\$0.00839	\$82,641.29	\$82,021.48
\$1,118,727.72	6,312,387	\$0.00839	\$52,960.93	\$52,563.72
\$1,195,546.08	10,696,477	\$0.00839	\$89,743.44	\$89,070.37
\$1,314,840.23	10,403,957	\$0.00839	\$87,289.20	\$86,634.53

ı				
\$1,316,298.20	5,415,262	\$0.00839	\$45,434.05	\$45,093.29
\$1,402,424.63	7,238,842	\$0.00839	\$60,733.88	\$60,278.38
\$1,422,647.06	6,214,681	\$0.00839	\$52,141.17	\$51,750.11
\$1,522,101.84	1,837,908	\$0.00839	\$15,420.05	\$15,304.40
\$1,585,113.98	6,170,082	\$0.00839	\$51,766.99	\$51,378.74
\$1,587,017.35	489,027	\$0.00839	\$4,102.94	\$4,072.16
\$1,708,363.87	3,809,232	\$0.00839	\$31,959.46	\$31,719.76
\$1,827,976.01	3,651,237	\$0.00839	\$30,633.88	\$30,404.12
\$1,893,953.31	1,817,270	\$0.00839	\$15,246.90	\$15,132.54
\$1,990,706.04	7,752,900	\$0.00839	\$65,046.83	\$64,558.98
\$2,161,311.11	185,224	\$0.00839	\$1,554.03	\$1,542.37
\$2,354,218.00	77,400	\$0.00839	\$649.39	\$644.52
\$2,491,498.51	11,740,010	\$0.00839	\$98,498.68	\$97,759.94
\$2,548,131.68	20,319,616	\$0.00839	\$170,481.58	\$169,202.97
\$2,688,461.27	7,125,533	\$0.00839	\$59,783.22	\$59,334.85
\$2,834,825.30	6,632,855	\$0.00839	\$55,649.65	\$55,232.28
\$2,994,875.25	4,334,370	\$0.00839	\$36,365.36	\$36,092.62
\$3,122,416.90	10,578,836	\$0.00839	\$88,756.43	\$88,090.76
\$3,231,187.13	7,402,357	\$0.00839	\$62,105.78	\$61,639.98
\$3,329,262.88	12,567,649	\$0.00839	\$105,442.58	\$104,651.76
\$3,329,924.45		\$0.00839	\$0.00	\$0.00
\$3,441,556.07	15,589,226	\$0.00839	\$130,793.61	\$129,812.65

I				
\$3,516,702.47	8,410,950	\$0.00839	\$70,567.87	\$70,038.61
\$3,538,924.98	6,505,673	\$0.00839	\$54,582.60	\$54,173.23
\$3,632,110.77	1,995,075	\$0.00839	\$16,738.68	\$16,613.14
\$3,691,776.48	8,880,465	\$0.00839	\$74,507.10	\$73,948.30
\$3,801,472.04	2,494,058	\$0.00839	\$20,925.15	\$20,768.21
\$3,914,003.70	3,278,903	\$0.00839	\$27,510.00	\$27,303.67
\$3,980,817.61	1,640,758	\$0.00839	\$13,765.96	\$13,662.71
\$4,077,913.16	7,107,537	\$0.00839	\$59,632.24	\$59,184.99
\$4,234,505.70	12,248,678	\$0.00685	\$83,903.44	\$83,492.32
\$4,237,489.90	7,983,533	\$0.00685	\$54,687.20	\$54,419.23
\$4,327,998.79	2,674,367	\$0.00685	\$18,319.41	\$18,229.65
\$4,355,604.26	5,307,405	\$0.00685	\$36,355.72	\$36,177.58
\$4,426,980.42	7,010,195	\$0.00685	\$48,019.84	\$47,784.54
\$4,481,873.74	5,864,963	\$0.00685	\$40,175.00	\$39,978.14
\$4,585,693.63	4,133,748	\$0.00685	\$28,316.17	\$28,177.42
\$4,649,144.03	9,552,478	\$0.00685	\$65,434.47	\$65,113.85
\$4,703,146.53	5,897,441	\$0.00685	\$40,397.47	\$40,199.52
\$4,737,547.41	10,679,380	\$0.00685	\$73,153.75	\$72,795.30
\$4,761,330.68	8,941,239	\$0.00685	\$61,247.49	\$60,947.37
\$4,830,362.36	5,326,727	\$0.00685	\$36,488.08	\$36,309.29
\$4,869,660.44	7,385,937	\$0.00685	\$50,593.67	\$50,345.76
\$4,880,722.53	5,855,237	\$0.00685	\$40,108.37	\$39,911.84
\$4,936,573.54	2,081,318	\$0.00685	\$14,257.03	\$14,187.17
\$4,967,808.06	6,554,884	\$0.00685	\$44,900.96	\$44,680.94
\$5,030,132.09	2,859,863	\$0.00685	\$19,590.06	\$19,494.07
\$5,096,331.19	3,003,740	\$0.00685	\$20,575.62	\$20,474.80
\$5,136,466.81	8,232,207	\$0.00685	\$56,390.62	\$56,114.30

\$5,192,204.56	345,872	\$0.00685	\$2,369.22	\$2,357.61
\$5,193,532.95		\$0.00685	\$0.00	\$0.00
\$5,283,678.02	10,533,523	\$0.00685	\$72,154.63	\$71,801.07
\$5,390,645.58	8,642,979	\$0.00685	\$59,204.41	\$58,914.30
\$5,466,826.02	3,243,444	\$0.00685	\$22,217.59	\$22,108.73
\$5,505,693.04	5,765,191	\$0.00685	\$39,491.56	\$39,298.05
\$5,589,378.57	11,452,869	\$0.00685	\$78,452.15	\$78,067.74
\$5,605,546.93	6,211,252	\$0.00685	\$42,547.08	\$42,338.60
\$5,754,818.99	4,285,280	\$0.00685	\$29,354.17	\$29,210.33
\$5,824,307.37	10,054,596	\$0.00685	\$68,873.98	\$68,536.50
\$5,883,799.03	7,003,152	\$0.00685	\$47,971.59	\$47,736.53
\$5,921,626.89	10,043,968	\$0.00685	\$68,801.18	\$68,464.06
\$5,955,680.30	9,133,097	\$0.00685	\$62,561.71	\$62,255.16
\$5,999,469.21	4,353,095	\$0.00685	\$29,818.70	\$29,672.59
\$6,035,272.24	7,539,927	\$0.00685	\$51,648.50	\$51,395.42
\$6,046,634.06	5,571,490	\$0.00685	\$38,164.71	\$37,977.70
\$6,097,054.64	1,801,299	\$0.00685	\$12,338.90	\$12,278.44
\$6,127,651.02	6,262,195	\$0.00685	\$42,896.04	\$42,685.85
\$6,185,250.60	2,706,403	\$0.00685	\$18,538.86	\$18,448.02
\$6,246,802.28	2,707,961	\$0.00685	\$18,549.53	\$18,458.64
\$6,278,065.96	1,527,847	\$0.00685	\$10,465.75	\$10,414.47
\$6,333,761.17	7,846,105	\$0.00685	\$53,745.82	\$53,482.46
\$6,336,438.13	382,030	\$0.00685	\$2,616.91	\$2,604.08
\$6,419,336.76	12,812,692	\$0.00685	\$87,766.94	\$87,336.88
\$6,420,421.78	89,407	\$0.00685	\$612.44	\$609.44
\$6,520,489.59	8,720,426	\$0.00685	\$59,734.92	\$59,442.22
\$6,594,125.73	3,254,105	\$0.00685	\$22,290.62	\$22,181.40
\$6,624,080.46	4,654,773	\$0.00685	\$31,885.20	\$31,728.96
•				

\$6,668,700.30	7,658,355	\$0.00685	\$52,459.73	\$52,202.68
\$6,719,262.54	5,838,485	\$0.00685	\$39,993.62	\$39,797.65
\$6,824,196.40	4,102,459	\$0.00685	\$28,101.84	\$27,964.15
\$6,888,716.74	10,111,872	\$0.00685	\$69,266.32	\$68,926.92
\$6,953,967.85	5,957,528	\$0.00685	\$40,809.07	\$40,609.10
\$6,986,032.00	8,920,685	\$0.00685	\$61,106.69	\$60,807.27
\$7,016,642.30	9,636,428	\$0.00685	\$66,009.53	\$65,686.09
\$7,017,828.21	8,107	\$0.00685	\$55.53	\$55.26
\$7,069,150.85	5,579,561	\$0.00685	\$38,219.99	\$38,032.71
\$7,103,954.42	8,266,801	\$0.00685	\$56,627.59	\$56,350.11
\$7,113,179.54	5,428,831	\$0.00685	\$37,187.49	\$37,005.27
\$7,159,605.92	1,637,677	\$0.00685	\$11,218.09	\$11,163.12
\$7,191,642.68	6,882,952	\$0.00685	\$47,148.22	\$46,917.19
\$7,251,120.20	2,472,471	\$0.00685	\$16,936.43	\$16,853.44
\$7,312,839.89	61,550,865	\$0.00685	\$421,623.43	\$419,557.47
\$7,346,483.30	1,349,790	\$0.00685	\$9,246.06	\$9,200.76
\$7,397,001.52	8,028,848	\$0.00685	\$54,997.61	\$54,728.12
\$7,480,676.32	14,187,811	\$0.00685	\$97,186.51	\$96,710.29
\$7,565,089.64	7,852,109	\$0.00685	\$53,786.95	\$53,523.39
\$7,626,342.95	2,654,060	\$0.00685	\$18,180.31	\$18,091.23
\$7,652,167.63	4,656,549	\$0.00685	\$31,897.36	\$31,741.06
\$7,708,113.22	7,067,947	\$0.00685	\$48,415.44	\$48,178.20
\$7,762,865.15	6,258,301	\$0.00685	\$42,869.36	\$42,659.30
\$7,853,239.86	4,131,549	\$0.00685	\$28,301.11	\$28,162.44
\$7,909,912.60	8,763,551	\$0.00685	\$60,030.32	\$59,736.18
\$7,949,435.22	5,685,664	\$0.00685	\$38,946.80	\$38,755.96
\$7,983,151.69	7,965,016	\$0.00685	\$54,560.36	\$54,293.01

_				
\$8,013,815.84	9,106,163	\$0.00685	\$62,377.22	\$62,071.57
\$8,056,271.91	4,921,397	\$0.00685	\$33,711.57	\$33,546.38
\$8,085,518.69	6,816,379	\$0.00685	\$46,692.20	\$46,463.40
\$8,094,605.03	4,770,075	\$0.00685	\$32,675.01	\$32,514.91
\$8,139,647.00	307,224	\$0.00685	\$2,104.48	\$2,094.17
\$8,171,069.37	6,458,609	\$0.00685	\$44,241.47	\$44,024.69
\$8,248,341.00	2,572,903	\$0.00685	\$17,624.39	\$17,538.03
\$8,269,998.16	2,462,479	\$0.00685	\$16,867.98	\$16,785.33
\$8,299,060.37	1,408,157	\$0.00685	\$9,645.88	\$9,598.61
\$8,347,443.31	7,513,830	\$0.00685	\$51,469.74	\$51,217.53
\$1,378.50	358,257	\$0.00685	\$2,454.06	\$2,442.04
\$80,486.51	11,077,308	\$0.00685	\$75,879.56	\$75,507.75
\$170,533.83	9,674,094	\$0.00685	\$66,267.54	\$65,942.83
\$237,454.16	2,801,887	\$0.00685	\$19,192.93	\$19,098.88
\$268,999.93	6,077,840	\$0.00685	\$41,633.20	\$41,429.20
\$344,351.93	10,853,099	\$0.00685	\$74,343.73	\$73,979.44
\$396,719.93	6,205,288	\$0.00685	\$42,506.22	\$42,297.94
\$505,127.37	4,586,827	\$0.00685	\$31,419.76	\$31,265.81
\$571,100.61	10,309,787	\$0.00685	\$70,622.04	\$70,275.99
\$625,284.37	6,955,285	\$0.00685	\$47,643.70	\$47,410.25
\$658,757.87	10,492,452	\$0.00685	\$71,873.30	\$71,521.12
\$694,621.31	8,753,470	\$0.00685	\$59,961.27	\$59,667.46
\$750,151.31	6,112,193	\$0.00685	\$41,868.52	\$41,663.37
\$787,806.15	8,269,239	\$0.00685	\$56,644.29	\$56,366.73
\$799,957.73	5,912,410	\$0.00685	\$40,500.01	\$40,301.56
\$855,309.94	2,415,604	\$0.00685	\$16,546.89	\$16,465.81
\$887,320.57	6,040,695	\$0.00685	\$41,378.76	\$41,176.00
\$948,899.65	2,872,135	\$0.00685	\$19,674.12	\$19,577.72
\$1,010,954.76	3,001,331	\$0.00685	\$20,559.12	\$20,458.38

•				
\$1,054,136.84	1,737,445	\$0.00685	\$11,901.50	\$11,843.18
\$1,115,277.17	9,628,313	\$0.00685	\$65,953.94	\$65,630.77
\$1,116,353.97	20,116	\$0.00685	\$137.79	\$137.12
\$1,205,802.42	15,646,440	\$0.00685	\$107,178.11	\$106,652.94
\$1,315,995.96	9,874,948	\$0.00685	\$67,643.39	\$67,311.94
\$1,393,743.31	3,527,177	\$0.00685	\$24,161.16	\$24,042.77
\$1,430,836.95	6,575,070	\$0.00685	\$45,039.23	\$44,818.54
\$1,510,163.80	9,093,501	\$0.00685	\$62,290.48	\$61,985.26
\$1,568,759.32	6,345,348	\$0.00685	\$43,465.63	\$43,252.65
\$1,691,441.89	5,159,669	\$0.00685	\$35,343.73	\$35,170.55
\$1,765,715.03	11,447,540	\$0.00685	\$78,415.65	\$78,031.41
\$1,819,196.60	6,839,656	\$0.00685	\$46,851.64	\$46,622.07
\$1,846,543.10	9,838,575	\$0.00685	\$67,394.24	\$67,064.01
\$1,890,221.02	10,092,388	\$0.00685	\$69,132.86	\$68,794.11
\$1,953,358.48	6,076,688	\$0.00685	\$41,625.31	\$41,421.35
\$1,994,238.53	10,607,821	\$0.00685	\$72,663.57	\$72,307.52
\$2,005,591.70	5,953,738	\$0.00685	\$40,783.11	\$40,583.27
\$2,061,472.34	2,285,434	\$0.00685	\$15,655.22	\$15,578.51
\$2,094,927.26	6,222,654	\$0.00685	\$42,625.18	\$42,416.32
\$2,164,780.89	3,230,693	\$0.00685	\$22,130.25	\$22,021.81
\$2,233,036.56	4,067,915	\$0.00685	\$27,865.22	\$27,728.68
\$2,268,802.18	1,775,066	\$0.00685	\$12,159.20	\$12,099.62
\$2,331,585.67	8,605,617	\$0.00685	\$58,948.48	\$58,659.63
\$2,332,609.97	144,591	\$0.00685	\$990.45	\$985.60
\$2,429,136.18	15,652,442	\$0.00685	\$107,219.23	\$106,693.85
\$2,539,581.95	10,947,543	\$0.00685	\$74,990.67	\$74,623.22
\$2,612,066.01	3,330,720	\$0.00685	\$22,815.43	\$22,703.64
\$2,644,538.80	7,041,995	\$0.00685	\$48,237.67	\$48,001.30
\$2,720,905.23	8,219,391	\$0.00685	\$56,302.83	\$56,026.94

-				
\$2,781,244.05	7,147,967	\$0.00685	\$48,963.57	\$48,723.65
\$2,894,961.29	4,164,249	\$0.00685	\$28,525.11	\$28,385.33
\$2,962,854.27	11,080,242	\$0.00685	\$75,899.66	\$75,527.75
\$3,025,314.25	11,243,454	\$0.00685	\$77,017.66	\$76,640.27
\$3,052,187.04	10,182,168	\$0.00685	\$69,747.85	\$69,406.09
\$3,054,733.26	630,807	\$0.00685	\$4,321.03	\$4,299.85
\$3,091,631.05	10,655,547	\$0.00685	\$72,990.50	\$72,632.84
\$3,152,548.03	12,511,381	\$0.00685	\$85,702.96	\$85,283.02
\$3,192,634.54	9,381,206	\$0.00685	\$64,261.26	\$63,946.38
\$3,204,304.43	2,077,357	\$0.00685	\$14,229.90	\$14,160.17
\$3,263,239.15	2,345,312	\$0.00685	\$16,065.39	\$15,986.67
\$3,298,225.97	7,469,462	\$0.00685	\$51,165.81	\$50,915.10
\$3,366,969.61	3,031,624	\$0.00685	\$20,766.62	\$20,664.87
\$3,431,427.50	(2,395,471)	\$0.00685	-\$16,408.98	-\$16,328.57
\$3,474,947.55	1,767,871	\$0.00685	\$12,109.92	\$12,050.58
\$3,540,978.28	10,160,956	\$0.00685	\$69,602.55	\$69,261.50
\$3,541,726.44	197,383	\$0.00685	\$1,352.07	\$1,345.45
\$3,642,392.44	17,026,483	\$0.00685	\$116,631.41	\$116,059.91
\$3,757,341.78	10,676,102	\$0.00685	\$73,131.30	\$72,772.96
\$3,838,078.23	3,978,203	\$0.00685	\$27,250.69	\$27,117.16
\$3,876,676.36	7,162,392	\$0.00685	\$49,062.39	\$48,821.98
\$3,968,296.94	9,561,536	\$0.00685	\$65,496.52	\$65,175.59
\$4,030,633.77	7,177,520	\$0.00685	\$49,166.01	\$48,925.10
\$4,154,613.01	777,931	\$0.00685	\$5,328.83	\$5,302.72
\$4,236,387.83	17,209,117	\$0.00685	\$117,882.45	\$117,304.83
\$4,299,454.95	8,001,737	\$0.00685	\$54,811.90	\$54,543.32
\$4,338,524.63	11,217,062	\$0.00685	\$76,836.87	\$76,460.37
\$4,374,657.00	10,004,685	\$0.00685	\$68,532.09	\$68,196.28
\$4,433,169.59	6,405,469	\$0.00685	\$43,877.46	\$43,662.46

\$4,473,397.36	(26,777,421)	\$0.00685	-\$183,425.33	-\$182,526.55
\$4,484,903.48	6,460,287	\$0.00685	\$44,252.97	\$44,036.13
\$4,534,097.29	2,169,876	\$0.00685	\$14,863.65	\$14,790.82
\$4,599,531.21	6,661,199	\$0.00685	\$45,629.21	\$45,405.63
\$4,629,486.87	5,885,319	\$0.00685	\$40,314.44	\$40,116.89
\$4,690,698.19	474,031	\$0.00685	\$3,247.11	\$3,231.20
\$4,731,731.74	2,142,220	\$0.00685	\$14,674.21	\$14,602.30
\$4,785,411.89	8,985,898	\$0.00685	\$61,553.40	\$61,251.79
\$4,786,986.36	(22,351,592)	\$0.00685	-\$153,108.41	-\$152,358.17
\$4,961,213.49	24,861,921	\$0.00685	\$170,304.16	\$169,469.67
\$5,031,075.42	3,178,242	\$0.00685	\$21,770.96	\$21,664.28
\$5,058,801.10	5,922,283	\$0.00685	\$40,567.64	\$40,368.86
\$5,125,010.01	7,836,733	\$0.00685	\$53,681.62	\$53,418.58
\$5,172,920.05	6,129,553	\$0.00685	\$41,987.44	\$41,781.70
\$5,267,274.05	4,136,826	\$0.00685	\$28,337.26	\$28,198.41
\$5,325,114.84	9,964,464	\$0.00685	\$68,256.58	\$67,922.12
\$5,379,793.17	6,340,792	\$0.00685	\$43,434.43	\$43,221.60
\$5,411,077.65	9,193,731	\$0.00685	\$62,977.06	\$62,668.47
\$5,432,087.93	9,041,916	\$0.00685	\$61,937.12	\$61,633.63
\$5,478,273.90	5,873,448	\$0.00685	\$40,233.12	\$40,035.98
\$5,522,621.65	8,496,819	\$0.00685	\$58,203.21	\$57,918.01
\$5,532,688.05	5,356,315	\$0.00685	\$36,690.76	\$36,510.97
\$5,576,354.56	1,785,055	\$0.00685	\$12,227.63	\$12,167.71
\$5,603,887.42	5,975,391	\$0.00685	\$40,931.43	\$40,730.86
\$5,661,086.02	2,444,720	\$0.00685	\$16,746.33	\$16,664.27
\$5,712,504.55	3,350,303	\$0.00685	\$22,949.58	\$22,837.12
\$5,742,080.85	1,676,372	\$0.00685	\$11,483.15	\$11,426.88
\$5,792,270.54	8,057,599	\$0.00685	\$55,194.55	\$54,924.10
\$5,792,683.79	300,297	\$0.00685	\$2,057.03	\$2,046.95

_				
\$5,956,025.50	24,154,684	\$0.00685	\$165,459.59	\$164,648.83
\$6,017,957.37	2,782,903	\$0.00685	\$19,062.89	\$18,969.48
\$6,044,133.63	5,922,873	\$0.00685	\$40,571.68	\$40,372.88
\$6,106,914.69	7,089,706	\$0.00685	\$48,564.49	\$48,326.52
\$6,152,638.45	5,914,448	\$0.00685	\$40,513.97	\$40,315.45
\$6,249,053.90	4,227,853	\$0.00685	\$28,960.79	\$28,818.89
\$6,304,989.91	9,102,592	\$0.00685	\$62,352.76	\$62,047.23
\$6,350,244.81	6,101,211	\$0.00685	\$41,793.30	\$41,588.51
\$6,379,159.82	9,011,857	\$0.00685	\$61,731.22	\$61,428.74
\$6,408,310.14	8,962,676	\$0.00685	\$61,394.33	\$61,093.50
\$6,458,501.02	5,193,968	\$0.00685	\$35,578.68	\$35,404.35
\$6,484,618.77	7,844,569	\$0.00685	\$53,735.30	\$53,471.99
\$6,495,341.85	5,366,347	\$0.00685	\$36,759.48	\$36,579.36
\$6,538,086.03	1,570,799	\$0.00685	\$10,759.97	\$10,707.25
\$6,566,560.60	6,411,257	\$0.00685	\$43,917.11	\$43,701.92
\$6,619,333.48	2,424,955	\$0.00685	\$16,610.94	\$16,529.55
\$6,671,686.23	3,095,091	\$0.00685	\$21,201.37	\$21,097.49
\$6,672,471.91	499,136	\$0.00685	\$3,419.08	\$3,402.33
\$6,710,030.57	1,553,875	\$0.00685	\$10,644.04	\$10,591.89
\$6,762,874.56	8,635,682	\$0.00685	\$59,154.42	\$58,864.57
\$88,768.87	13,631,236	\$0.00685	\$93,373.97	\$92,916.43
\$180,257.83	9,133,406	\$0.00685	\$62,563.83	\$62,257.27
\$248,163.08	2,843,546	\$0.00685	\$19,478.29	\$19,382.85
\$281,232.17	6,300,908	\$0.00685	\$43,161.22	\$42,949.73
\$356,093.11	8,045,001	\$0.00685	\$55,108.26	\$54,838.23
\$410,201.38	6,694,132	\$0.00685	\$45,854.80	\$45,630.12
\$513,136.76	4,227,495	\$0.00685	\$28,958.34	\$28,816.44
\$577,612.71	10,203,155	\$0.00685	\$69,891.61	\$69,549.14
\$632,289.78	8,660,646	\$0.00685	\$59,325.43	\$59,034.73

-	i			
\$668,111.28	11,449,315	\$0.00685	\$78,427.81	\$78,043.51
\$701,924.68	8,949,613	\$0.00685	\$61,304.85	\$61,004.46
\$752,476.38	5,290,970	\$0.00685	\$36,243.14	\$36,065.55
\$786,237.73	7,546,635	\$0.00685	\$51,694.45	\$51,441.15
\$798,179.01	6,833,643	\$0.00685	\$46,810.45	\$46,581.08
\$849,552.22	1,874,384	\$0.00685	\$12,839.53	\$12,776.62
\$879,951.78	6,184,051	\$0.00685	\$42,360.75	\$42,153.18
\$880,951.87	218,320	\$0.00685	\$1,495.49	\$1,488.16
\$881,236.93	13,755	\$0.00685	\$94.22	\$93.76
\$947,087.68	2,608,654	\$0.00685	\$17,869.28	\$17,781.72
\$1,012,831.28	3,995,924	\$0.00685	\$27,372.08	\$27,237.96
\$1,050,799.67	1,625,461	\$0.00685	\$11,134.41	\$11,079.85
\$1,102,763.06	9,702,824	\$0.00685	\$66,464.34	\$66,138.67
\$1,103,808.18	93,840	\$0.00685	\$642.80	\$639.65
\$1,199,928.17	14,831,874	\$0.00685	\$101,598.34	\$101,100.51
\$1,306,064.73	9,664,614	\$0.00685	\$66,202.61	\$65,878.21
\$1,384,666.62	3,053,947	\$0.00685	\$20,919.54	\$20,817.03
\$1,451,951.62	6,594,071	\$0.00685	\$45,169.39	\$44,948.06
\$1,480,815.52	7,910,866	\$0.00685	\$54,189.43	\$53,923.90
\$1,546,951.12	5,829,244	\$0.00685	\$39,930.32	\$39,734.66
\$1,663,064.08	4,528,500	\$0.00685	\$31,020.23	\$30,868.23
\$1,740,025.34	10,741,676	\$0.00685	\$73,580.48	\$73,219.94
\$1,808,862.98	8,563,235	\$0.00685	\$58,658.16	\$58,370.73
\$1,849,599.89	11,472,556	\$0.00685	\$78,587.01	\$78,201.93
\$1,922,586.93	16,134,309	\$0.00685	\$110,520.02	\$109,978.47
\$1,961,630.01	7,813,227	\$0.00685	\$53,520.60	\$53,258.35
\$1,975,174.75	6,935,864	\$0.00685	\$47,510.67	\$47,277.87
\$2,028,984.79	2,022,220	\$0.00685	\$13,852.21	\$13,784.33
\$2,064,435.01	6,119,967	\$0.00685	\$41,921.77	\$41,716.36

_				
\$2,125,542.37	5,051,852	\$0.00685	\$34,605.19	\$34,435.62
\$2,259,682.92	3,343,352	\$0.00685	\$22,901.96	\$22,789.74
\$2,261,223.87	1,505,824	\$0.00685	\$10,314.89	\$10,264.35
\$2,283,753.57	2,308,369	\$0.00685	\$15,812.33	\$15,734.85
\$2,284,909.91	668,888	\$0.00685	\$4,581.88	\$4,559.43
\$2,394,388.10	13,459,199	\$0.0078	\$104,981.75	\$104,215.39
\$2,536,367.21	13,721,313	\$0.0078	\$107,026.24	\$106,244.95
\$2,628,811.14	2,925,614	\$0.0078	\$22,819.79	\$22,653.20
\$2,637,597.91	6,555,094	\$0.0078	\$51,129.73	\$50,756.49
\$2,736,241.63	8,641,654	\$0.0078	\$67,404.90	\$66,912.85
\$2,820,681.82	6,006,695	\$0.0078	\$46,852.22	\$46,510.20
\$2,927,504.03	4,568,245	\$0.0078	\$35,632.31	\$35,372.20
\$3,009,743.49	10,334,923	\$0.0078	\$80,612.40	\$80,023.93
\$3,083,242.08	6,205,766	\$0.0078	\$48,404.97	\$48,051.62
\$3,119,173.25	12,329,098	\$0.0078	\$96,166.96	\$95,464.95
\$3,164,230.73	7,995,759	\$0.0078	\$62,366.92	\$61,911.64
\$3,229,027.73	5,380,036	\$0.0078	\$41,964.28	\$41,657.94
\$3,271,754.16	7,185,345	\$0.0078	\$56,045.69	\$55,636.56
\$3,287,179.44	6,654,862	\$0.0078	\$51,907.92	\$51,529.00
\$3,361,785.68	2,303,863	\$0.0078	\$17,970.13	\$17,838.95
\$3,432,841.95	6,674,201	\$0.0078	\$52,058.77	\$51,678.74
\$3,534,340.50	3,603,905	\$0.0078	\$28,110.46	\$27,905.25
\$3,536,830.69	3,514,238	\$0.0078	\$27,411.06	\$27,210.96

1				
\$3,588,074.14	9,767,453	\$0.0078	\$76,186.13	\$75,629.97
\$3,691,520.15	128,637	\$0.0078	\$1,003.37	\$996.04
\$3,764,053.51	10,787,949	\$0.0078	\$84,146.00	\$83,531.74
\$3,873,284.10	9,116,208	\$0.0078	\$71,106.42	\$70,587.35
\$3,958,362.37	2,745,284	\$0.0078	\$21,413.22	\$21,256.90
\$3,999,876.74	5,972,316	\$0.0078	\$46,584.06	\$46,244.00
\$4,087,285.80	10,313,476	\$0.0078	\$80,445.11	\$79,857.86
\$4,142,810.17	5,830,464	\$0.0078	\$45,477.62	\$45,145.63
\$4,266,018.78	4,294,546	\$0.0078	\$33,497.46	\$33,252.93
\$4,342,353.38	9,587,838	\$0.0078	\$74,785.14	\$74,239.20
\$4,406,396.97	7,009,714	\$0.0078	\$54,675.77	\$54,276.64
\$4,436,195.33	10,322,094	\$0.0078	\$80,512.33	\$79,924.59
\$4,486,503.73	8,977,581	\$0.0078	\$70,025.13	\$69,513.95
\$4,569,075.83	5,129,045	\$0.0078	\$40,006.55	\$39,714.50
\$4,608,842.70	7,037,170	\$0.0078	\$54,889.93	\$54,489.23
\$4,623,729.51	5,741,060	\$0.0078	\$44,780.27	\$44,453.37
\$4,655,155.60	1,476,556	\$0.0078	\$11,517.14	\$11,433.06
\$4,688,689.18	6,476,037	\$0.0078	\$50,513.09	\$50,144.34
\$4,753,636.61	2,531,249	\$0.0078	\$19,743.74	\$19,599.61
\$4,818,981.82	3,180,723	\$0.0078	\$24,809.64	\$24,628.53
\$4,858,082.87	1,357,760	\$0.0078	\$10,590.53	\$10,513.22
\$4,917,402.53	7,592,618	\$0.0078	\$59,222.42	\$58,790.10
\$4,918,209.03	499,396	\$0.0078	\$3,895.29	\$3,866.85

\$4,918,608.12	122,800	\$0.0078	\$957.84	\$950.85
\$5,120,946.19	21,150,564	\$0.0078	\$164,974.40	\$163,770.09
\$5,201,605.03	2,807,776	\$0.0078	\$21,900.65	\$21,740.78
\$5,234,340.81	5,565,428	\$0.0078	\$43,410.34	\$43,093.44
\$5,314,610.45	7,616,771	\$0.0078	\$59,410.81	\$58,977.11
\$5,375,671.09	5,667,901	\$0.0078	\$44,209.63	\$43,886.90
\$5,481,164.75	4,095,035	\$0.0078	\$31,941.27	\$31,708.10
\$5,554,902.14	9,702,978	\$0.0078	\$75,683.23	\$75,130.74
\$5,609,459.70	6,142,288	\$0.0078	\$47,909.85	\$47,560.10
\$5,644,595.99	8,957,240	\$0.0078	\$69,866.47	\$69,356.45
\$5,680,150.98	7,196,130	\$0.0078	\$56,129.81	\$55,720.07
\$5,680,784.14	381,945	\$0.0078	\$2,979.17	\$2,957.42
\$5,690,206.01		\$0.0078	\$0.00	\$0.00
\$5,739,228.86	5,288,354	\$0.0078	\$41,249.16	\$40,948.04
\$5,777,287.44	10,123,548	\$0.0078	\$78,963.67	\$78,387.24
\$5,792,472.39	3,557,585	\$0.0078	\$27,749.16	\$27,546.59
\$5,849,318.32	1,592,078	\$0.0078	\$12,418.21	\$12,327.56
\$5,884,087.28	8,352,978	\$0.0078	\$65,153.23	\$64,677.61
\$5,955,788.52	8,946,876	\$0.0078	\$69,785.63	\$69,276.20
\$6,020,420.94	(2,782,030)	\$0.0078	-\$21,699.83	-\$21,541.43
\$6,061,641.66	1,774,569	\$0.0078	\$13,841.64	\$13,740.59
\$6,120,792.44	8,080,209	\$0.0078	\$63,025.63	\$62,565.54
\$6,122,360.86	493,946	\$0.0078	\$3,852.78	\$3,824.65
\$6,220,697.37	13,457,602	\$0.0078	\$104,969.30	\$104,203.02
\$6,326,950.65	9,557,649	\$0.0078	\$74,549.66	\$74,005.45
\$6,402,996.75	2,758,687	\$0.0078	\$21,517.76	\$21,360.68

\$6,435,149.96	5,387,113	\$0.0078	\$42,019.48	\$41,712.74
\$6,513,447.84	8,952,254	\$0.0078	\$69,827.58	\$69,317.84
\$6,580,566.16	6,263,772	\$0.0078	\$48,857.42	\$48,500.76
\$6,697,284.42	4,362,497	\$0.0078	\$34,027.48	\$33,779.08
\$6,767,388.96	9,618,364	\$0.0078	\$75,023.24	\$74,475.57
\$6,831,350.87	6,261,722	\$0.0078	\$48,841.43	\$48,484.89
\$6,860,190.97	9,950,782	\$0.0078	\$77,616.10	\$77,049.50
\$6,898,546.59	10,150,101	\$0.0078	\$79,170.79	\$78,592.84
\$6,950,851.28	4,911,019	\$0.0078	\$38,305.95	\$38,026.31
\$6,986,118.87	7,163,832	\$0.0078	\$55,877.89	\$55,469.98
\$6,995,867.53	5,074,890	\$0.0078	\$39,584.14	\$39,295.18
\$7,049,796.47	2,160,081	\$0.0078	\$16,848.63	\$16,725.64
\$7,080,359.04	5,667,211	\$0.0078	\$44,204.25	\$43,881.55
\$7,143,254.45	2,717,770	\$0.0078	\$21,198.61	\$21,043.86
\$7,202,137.64	2,935,835	\$0.0078	\$22,899.51	\$22,732.35
\$7,240,395.17	1,343,468	\$0.0078	\$10,479.05	\$10,402.55
\$7,303,829.76	8,242,081	\$0.0078	\$64,288.23	\$63,818.93

127,430,676

127,430,676

	his Remittance riod	Daily KWH Billed		
<u>KWH</u>	Remittance (net of chargeoff)	LPB <u>90</u>	LPB <u>91</u>	<u>Total</u>
7,208,522	\$71,093.88	7,923,496	0	7,923,496
13,547,168	\$133,608.62	5,856,549		5,856,549
17,312,430	\$170,743.43			0
27,012,737	\$266,412.47	11,422,540		11,422,540
33,637,277	\$331,746.84	(865,880)		(865,880)
42,465,721	\$418,817.15	10,923,970		10,923,970
51,019,739	\$503,180.95	6,197,304		6,197,304
57,138,126	\$563,523.40	4,050,635		4,050,635
64,047,343	\$631,665.38	2,764,189		2,764,189
69,511,751	\$685,557.98	2,260,151		2,260,151
71,004,931	\$700,284.43	651,667		651,667
77,103,050	\$760,426.98	5,435,576		5,435,576
79,655,146	\$785,596.97	957,885		957,885
84,896,592	\$837,290.60	475,040		475,040

	•		
86,400,568	\$852,123.53	(560,705)	(560,705)
87,860,598	\$866,523.04	2,138,451	2,138,451
88,487,516	\$872,706.00	1,883,432	1,883,432
103,004,468	\$1,015,879.09	15,007,387	15,007,387
117,809,796	\$1,161,896.29	9,678,513	9,678,513
121,379,714	\$1,197,104.52	2,644,367	2,644,367
126,766,421	\$1,250,230.78	6,520,967	6,520,967
134,535,745	\$1,326,855.56	6,924,186	6,924,186
141,620,383	\$1,396,727.63	7,519,674	7,519,674
149,065,809	\$1,470,157.96	1,035,266	1,035,266
164,195,206	\$1,619,371.28	12,802,474	12,802,474
167,596,362	\$1,652,915.10	4,542,503	4,542,503
176,190,911	\$1,737,678.63	12,823,863	12,823,863
187,572,878	\$1,849,933.01	5,881,356	5,881,356
189,816,250	\$1,872,058.21	6,603,291	6,603,291
199,088,503	\$1,963,505.58	3,363,097	3,363,097
204,943,563	\$2,021,250.97	4,189,721	4,189,721
206,963,569	\$2,041,173.23	1,637,454	1,637,454
213,358,938	\$2,104,247.41	3,876,616	3,876,616
215,587,997	\$2,126,231.45	1,092,936	1,092,936

	1	1	
224,941,382	\$2,218,478.98	2,535,746	2,535,746
221,383,659	\$2,183,391.02		-
225,552,260	\$2,224,503.75	873,709	873,709
226,246,692	\$2,231,352.57	1,505,069	1,505,069
241,366,485	\$2,380,471.17	14,753,798	14,753,798
255,450,088	\$2,519,370.36	7,054,391	7,054,391
259,550,765	\$2,559,813.19	3,532,242	3,532,242
265,311,588	\$2,616,629.17	8,606,178	8,606,178
274,380,158	\$2,706,067.72	10,119,978	10,119,978
281,304,190	\$2,774,355.82	4,647,384	4,647,384
286,997,532	\$2,830,506.27	0	-
298,737,486	\$2,946,291.29	12,266,536	12,266,536
305,767,388	\$3,015,623.53	6,775,355	6,775,355
316,907,419	\$3,125,491.81	13,301,261	13,301,261
327,525,389	\$3,230,211.29	7,745,920	7,745,920
334,152,387	\$3,295,569.90	2,093,210	2,093,210
345,542,647	\$3,407,906.06	7,487,025	7,487,025
349,883,862	\$3,450,721.19	2,018,682	2,018,682
352,304,814	\$3,474,597.77	0	-
359,099,974	\$3,541,614.88	4,051,168	4,051,168

	•	1	
362,942,274	\$3,579,509.47	518,768	518,768
366,456,844	\$3,614,171.83	401,388	401,388
368,170,810	\$3,631,075.78	0	-
372,946,919	\$3,678,180.04	1,291,464	1,291,464
374,262,213	\$3,691,152.09	3,183,835	3,183,835
378,046,977	\$3,728,479.24	3,032,311	3,032,311
391,131,918	\$3,857,529.15	12,295,056	12,295,056
406,373,143	\$4,007,845.37	4,051,831	4,051,831
408,343,983	\$4,027,282.73	2,579,557	2,579,557
418,863,388	\$4,131,030.11	12,554,838	12,554,838
428,502,005	\$4,226,090.74	9,290,239	9,290,239
436,395,916	\$4,303,944.25	5,898,096	5,898,096
441,248,829	\$4,351,805.99	1,309,718	1,309,718
453,834,087	\$4,475,927.79	14,167,214	14,167,214
461,066,513	\$4,547,257.42	8,472,304	8,472,304
471,721,970	\$4,652,346.61	10,637,028	10,637,028
483,622,946	\$4,769,719.70	9,562,162	9,562,162
491,006,994	\$4,842,544.69	3,766,608	3,766,608
501,130,123	\$4,942,383.81	3,026,502	3,026,502
508,405,718	\$5,014,139.19	686,674	686,674

	•	1	
510,460,827	\$5,034,407.65	4,498,887	4,498,887
516,912,608	\$5,098,038.19		-
520,166,129	\$5,130,125.96	3,989,435	3,989,435
520,066,213	\$5,129,140.54	1,006,414	1,006,414
525,585,602	\$5,183,575.38	899,107	899,107
530,462,151	\$5,231,670.23	1,921,739	1,921,739
530,846,494	\$5,235,460.80	1,826,490	1,826,490
531,527,861	\$5,242,180.77	5,804,486	5,804,486
563,461,826	\$5,557,128.73	31,228,791	31,228,791
577,927,652	\$5,699,797.59	5,292,354	5,292,354
575,217,428	\$5,673,068.07	9,856,548	9,856,548
584,150,627	\$5,761,171.53	8,114,140	8,114,140
591,818,653	\$5,836,797.25	8,259,522	8,259,522
597,367,874	\$5,891,526.31	1,011,815	1,011,815
609,409,351	\$6,010,285.09	13,539,312	13,539,312
617,433,296	\$6,089,421.05	7,654,827	7,654,827
626,667,034	\$6,180,488.57	11,406,859	11,406,859
638,227,087	\$6,294,499.32	9,828,764	9,828,764
645,237,122	\$6,363,635.62	7,820,148	7,820,148
656,048,872	\$6,470,266.24	3,290,494	3,290,494

	•	1	
662,327,396	\$6,532,188.03	2,813,643	2,813,643
665,488,081	\$6,563,360.21	715,084	715,084
672,467,726	\$6,632,196.79	4,840,338	4,840,338
675,576,859	\$6,662,860.54	1,672,617	1,672,617
679,022,326	\$6,696,841.38	452,462	452,462
680,800,777	\$6,714,381.31		-
689,740,412	\$6,802,548.25	9,709,398	9,709,398
703,591,208	\$6,939,151.39	15,150,153	15,150,153
712,734,324	\$7,029,325.15	4,810,448	4,810,448
715,834,870	\$7,059,904.21	930,863	930,863
725,348,903	\$7,153,736.13	5,324,312	5,324,312
735,214,322	\$7,251,033.59	4,421,101	4,421,101
742,474,972	\$7,322,641.58	6,754,417	6,754,417
743,736,859	\$7,335,086.91	2,387,622	2,387,622
754,577,002	\$7,441,997.56	12,822,726	12,822,726
757,492,759	\$7,470,754.14	7,078,782	7,078,782
766,124,032	\$7,555,879.86	10,252,778	10,252,778
775,598,930	\$7,649,325.81	7,309,523	7,309,523
781,668,270	\$7,709,184.53	4,051,702	4,051,702
789,927,555	\$7,790,641.53	2,313,414	2,313,414

		1	
796,727,348	\$7,857,704.33	1,293,546	1,293,546
799,012,100	\$7,880,237.64	1,640,294	1,640,294
805,420,984	\$7,943,445.10	4,397,057	4,397,057
806,644,669	\$7,955,513.66	1,662	1,662
809,890,123	\$7,987,521.87	434,352	434,352
811,569,768	\$8,004,087.33	486,452	486,452
815,174,425	\$8,039,638.17	1,075,543	1,075,543
815,479,968	\$8,042,651.58		-
815,849,667	\$8,046,297.73	959,584	959,584
846,332,322	\$8,346,932.18	22,701,241	22,701,241
852,093,753	\$8,403,754.15	6,161,863	6,161,863
859,346,448	\$8,475,283.68	8,998,334	8,998,334
866,101,408	\$8,541,904.31	13,529,656	13,529,656
869,828,010	\$8,578,657.83	296,401	296,401
878,811,116	\$8,667,253.50	9,869,783	9,869,783
884,778,451	\$8,726,106.20	7,316,014	7,316,014
893,634,975	\$8,813,453.46	11,147,427	11,147,427
902,327,135	\$8,899,179.68	4,390,652	4,390,652
907,966,394	\$8,954,796.74	6,041,513	6,041,513
916,557,426	\$9,039,525.59	2,491,677	2,491,677

		1	
921,679,993	\$9,090,046.78	1,100,087	1,100,087
924,580,205	\$9,118,650.05	2,335,981	2,335,981
930,799,844	\$9,179,991.09	3,754,827	3,754,827
931,604,928	\$9,187,931.21		-
932,876,907	\$9,200,476.07	107,514	107,514
936,388,216	\$9,235,106.27	495,910	495,910
941,029,713	\$9,280,882.92		-
944,038,000	\$9,310,552.08	1,027,219	1,027,219
945,477,349	\$9,324,747.62	1,116,151	1,116,151
23,672,680	\$233,471.24	16,890,001	16,890,001
29,676,027	\$292,679.11	9,339,975	9,339,975
35,426,556	\$349,393.56	7,543,314	7,543,314
43,728,221	\$431,268.53	4,529,916	4,529,916
50,840,836	\$501,416.52	4,844,389	4,844,389
55,345,433	\$545,843.00	54,898	54,898
66,497,046	\$655,825.52	14,701,124	14,701,124
75,947,371	\$749,029.12	7,378,686	7,378,686
86,462,765	\$852,736.94	8,597,789	8,597,789
96,397,821	\$950,721.19	9,212,409	9,212,409
103,463,625	\$1,020,407.51	4,995,858	4,995,858

	•	1	
111,870,840	\$1,103,323.47	2,464,931	2,464,931
116,946,236	\$1,153,379.44	478,368	478,368
120,293,379	\$1,186,390.56	1,220,101	1,220,101
126,664,087	\$1,249,221.51	6,318,445	6,318,445
126,926,544	\$1,251,809.99	22,716	22,716
129,494,185	\$1,277,133.29	(22,716)	(22,716)
133,069,711	\$1,312,396.83	1,197,312	1,197,312
136,990,360	\$1,351,064.14	0	-
144,343,707	\$1,423,586.35	6,936,293	6,936,293
158,555,249	\$1,563,747.34	11,326,186	11,326,186
167,771,451	\$1,654,641.91	6,337,670	6,337,670
171,170,821	\$1,688,168.12	731,552	731,552
176,972,386	\$1,745,385.92	7,843,285	7,843,285
185,152,912	\$1,826,066.16	3,691,955	3,691,955
192,113,535	\$1,894,715.14	5,256,290	5,256,290
196,261,688	\$1,935,626.20		-
207,041,248	\$2,041,939.35	11,773,222	11,773,222
215,603,965	\$2,126,388.94	5,478,256	5,478,256
226,281,814	\$2,231,698.97	10,944,984	10,944,984
237,160,087	\$2,338,985.68	6,172,611	6,172,611

	ı		
243,816,636	\$2,404,635.73	3,737,716	3,737,716
252,229,350	\$2,487,605.92	2,138,015	2,138,015
252,229,350	\$2,487,605.92		-
259,158,204	\$2,555,941.58	1,836,996	1,836,996
269,453,784	\$2,657,481.49	3,920,932	3,920,932
272,240,615	\$2,684,966.54	28,524	28,524
275,275,123	\$2,714,894.30	4,988,100	4,988,100
276,930,126	\$2,731,216.73		-
284,188,948	\$2,802,806.69	6,546,841	6,546,841
285,133,667	\$2,812,123.96	(220,398)	(220,398)
285,725,452	\$2,817,960.43	1,364,944	1,364,944
308,234,400	\$2,984,198.46	16,578,541	16,578,541
311,268,306	\$3,006,605.13	2,831,630	2,831,630
317,043,326	\$3,049,256.08	7,377,706	7,377,706
324,973,661	\$3,107,824.93	3,497,159	3,497,159
331,429,553	\$3,155,504.40	4,671,045	4,671,045
336,002,790	\$3,189,279.68		-
347,031,423	\$3,270,730.77	11,062,439	11,062,439
354,397,955	\$3,325,135.70	8,039,606	8,039,606
362,951,680	\$3,388,308.55	9,484,658	9,484,658

	1	1		
372,599,532	\$3,459,561.99	5,251,743		5,251,743
378,436,835	\$3,502,672.92	3,009,416		3,009,416
387,693,938	\$3,571,040.51	3,182,111		3,182,111
393,657,248	\$3,615,082.06	563,589		563,589
395,894,391	\$3,631,604.30	2,168,415		2,168,415
403,467,057	\$3,687,531.62	3,881,414		3,881,414
406,260,021	\$3,708,158.83			-
409,687,236	\$3,733,470.25	3,066,147		3,066,147
411,686,076	\$3,748,232.52			-
419,504,572	\$3,805,975.40	7,168,258		7,168,258
432,313,156	\$3,900,572.17	12,848,326	0	12,848,326
441,785,845	\$3,970,531.96	6,189,964		6,189,964
444,334,182	\$3,989,352.50	763,004		763,004
449,385,811	\$4,026,660.90	6,098,219		6,098,219
456,825,273	\$4,081,604.45	3,481,622		3,481,622
463,473,633	\$4,130,705.38	4,525,099		4,525,099
468,157,731	\$4,165,299.41	2,132,962		2,132,962
478,236,149	\$4,239,732.76	10,145,207		10,145,207
485,897,741	\$4,296,316.83	6,042,210		6,042,210
493,891,536	\$4,355,354.36	9,528,184		9,528,184

	•	1	
503,744,476	\$4,428,122.46	5,466,156	5,466,156
510,614,024	\$4,478,856.96	3,938,612	3,938,612
518,357,784	\$4,536,047.88	4,225,668	4,225,668
523,019,420	\$4,570,476.02	2,020,198	2,020,198
524,532,138	\$4,581,648.08	536,825	536,825
530,327,708	\$4,624,450.80	3,545,750	3,545,750
533,651,861	\$4,649,001.07	579,016	579,016
537,010,838	\$4,673,808.53	465,112	465,112
538,342,851	\$4,683,646.01		-
545,785,341	\$4,738,611.92	5,769,977	5,769,977
546,308,603	\$4,742,476.43	1,641,797	1,641,797
560,181,919	\$4,844,936.70	17,766,878	17,766,878
568,644,438	\$4,907,435.96	5,106,266	5,106,266
571,803,003	\$4,930,763.29	1,869,232	1,869,232
577,120,888	\$4,970,038.10	6,393,886	6,393,886
584,438,460	\$5,024,081.44	3,909,770	3,909,770
591,284,981	\$5,074,645.87	4,687,203	4,687,203
595,522,309	\$5,105,940.32		-
605,192,615	\$5,177,359.59	8,477,195	8,477,195
611,313,914	\$5,222,567.95	7,441,151	7,441,151

		1	
619,543,007	\$5,283,343.26	9,645,827	9,645,827
619,943,797	\$5,286,303.26	484,563	484,563
629,664,903	\$5,358,097.71	5,573,857	5,573,857
635,754,709	\$5,403,073.49	3,991,849	3,991,849
643,518,161	\$5,460,409.84	3,961,096	3,961,096
643,951,510	\$5,463,610.30	626,390	626,390
649,089,031	\$5,501,553.05	661,028	661,028
650,826,530	\$5,514,385.21	703,048	703,048
657,849,246	\$5,566,250.92	5,074,301	5,074,301
661,563,532	\$5,593,682.48		-
664,742,319	\$5,617,159.16	1,204,137	1,204,137
666,542,868	\$5,630,456.97		-
674,630,025	\$5,690,184.02	7,267,561	7,267,561
678,052,614	\$5,715,461.28	2,133,716	2,133,716
689,480,989	\$5,799,864.63	12,586,585	12,586,585
698,198,035	\$5,864,243.68	4,163,893	4,163,893
700,784,249	\$5,883,343.96	2,525,964	2,525,964
706,642,643	\$5,926,610.66	8,567,014	8,567,014
715,023,973	\$5,988,510.30	5,755,700	5,755,700
721,894,020	\$6,039,248.48	4,719,685	4,719,685

	Ī		
726,196,254	\$6,071,022.29		-
737,133,909	\$6,151,801.47	12,891,656	12,891,656
743,782,743	\$6,200,905.90	6,914,346	6,914,346
753,102,210	\$6,269,734.08	10,997,228	10,997,228
763,256,757	\$6,344,729.67	5,937,387	5,937,387
769,001,986	\$6,387,160.60	3,608,267	3,608,267
776,915,066	\$6,445,602.02	4,029,333	4,029,333
782,084,425	\$6,483,779.91	2,501,669	2,501,669
784,234,398	\$6,499,658.36	2,398,804	2,398,804
790,115,902	\$6,543,095.74	3,727,403	3,727,403
792,814,059	\$6,563,022.76		-
795,716,279	\$6,584,456.87	483,015	483,015
795,716,279 797,350,674	\$6,584,456.87 \$6,596,527.56	483,015 135,054	483,015 135,054
797,350,674	\$6,596,527.56	135,054	135,054
797,350,674 805,197,892	\$6,596,527.56 \$6,654,482.56	135,054 7,380,610	135,054 7,380,610
797,350,674 805,197,892 499,358	\$6,596,527.56 \$6,654,482.56 \$3,687.97	135,054 7,380,610 1,313,911	135,054 7,380,610 1,313,911
797,350,674 805,197,892 499,358 15,124,120	\$6,596,527.56 \$6,654,482.56 \$3,687.97 \$111,697.98	135,054 7,380,610 1,313,911 15,347,369	135,054 7,380,610 1,313,911 15,347,369
797,350,674 805,197,892 499,358 15,124,120 23,835,767	\$6,596,527.56 \$6,654,482.56 \$3,687.97 \$111,697.98 \$176,037.15	135,054 7,380,610 1,313,911 15,347,369 4,019,498	135,054 7,380,610 1,313,911 15,347,369 4,019,498
797,350,674 805,197,892 499,358 15,124,120 23,835,767 26,618,467	\$6,596,527.56 \$6,654,482.56 \$3,687.97 \$111,697.98 \$176,037.15 \$196,588.56	135,054 7,380,610 1,313,911 15,347,369 4,019,498 2,001,437	135,054 7,380,610 1,313,911 15,347,369 4,019,498 2,001,437

	•	1	
46,898,996	\$346,368.78	4,935,720	4,935,720
50,875,767	\$375,738.90		-
61,319,298	\$452,868.76	10,910,534	10,910,534
67,437,831	\$498,056.70	6,877,440	6,877,440
76,110,392	\$562,107.21	11,563,581	11,563,581
85,978,369	\$634,986.36	5,734,433	5,734,433
92,519,617	\$683,296.22	3,901,244	3,901,244
100,794,556	\$744,410.12	2,722,749	2,722,749
106,456,105	\$786,223.04	1,186,338	1,186,338
108,122,991	\$798,533.69	702,421	702,421
114,647,194	\$846,717.67	4,905,726	4,905,726
118,298,552	\$873,684.48	862,424	862,424
121,301,540	\$895,862.81	477,312	477,312
122,935,225	\$907,928.26	2,356,698	2,356,698
131,354,689	\$970,109.54	7,509,163	7,509,163
134,563,211	\$993,805.82	2,334,577	2,334,577
146,049,304	\$1,078,635.44	12,711,611	12,711,611
154,894,105	\$1,143,958.01	4,199,741	4,199,741
158,049,295	\$1,167,260.41	744,473	744,473
164,126,794	\$1,212,145.29	7,874,096	7,874,096

	1	1	
172,675,717	\$1,275,282.68	6,586,038	6,586,038
181,868,704	\$1,343,176.75	5,873,251	5,873,251
185,961,599	\$1,373,404.50	1,476,546	1,476,546
196,830,841	\$1,453,678.42	13,375,372	13,375,372
203,982,877	\$1,506,499.21	6,371,393	6,371,393
213,974,787	\$1,580,293.66	11,284,193	11,284,193
225,144,254	\$1,662,784.86	5,324,544	5,324,544
232,425,335	\$1,716,558.70	4,629,767	4,629,767
241,401,579	\$1,782,852.03	2,672,470	2,672,470
247,561,984	\$1,828,349.21	1,325,690	1,325,690
250,545,333	\$1,850,382.50	2,837,956	2,837,956
257,151,508	\$1,899,171.88	3,226,172	3,226,172
260,201,837	\$1,921,699.84	426,230	426,230
263,575,354	\$1,946,614.68	403,089	403,089
265,123,075	\$1,958,045.25		-
273,067,586	\$2,016,718.80	6,986,195	6,986,195
273,289,140	\$2,018,355.07	762,895	762,895
289,700,065	\$2,139,556.64	17,043,956	17,043,956
290,621,382	\$2,146,360.95	1,431,337	1,431,337
301,710,600	\$2,228,259.48	4,716,280	4,716,280

		1	
305,512,660	\$2,256,339.29	303,968	303,968
311,931,536	\$2,303,745.39	10,429,474	10,429,474
320,727,573	\$2,368,707.82	4,689,167	4,689,167
328,537,786	\$2,426,389.52	5,748,883	5,748,883
333,683,325	\$2,464,391.49	1,040,936	1,040,936
346,317,157	\$2,557,697.65	12,795,534	12,795,534
353,756,504	\$2,612,640.35	7,423,539	7,423,539
363,911,154	\$2,687,636.71	11,752,426	11,752,426
375,895,786	\$2,776,148.25	5,945,966	5,945,966
382,929,598	\$2,828,095.91	4,770,067	4,770,067
392,932,543	\$2,901,971.86	2,601,236	2,601,236
398,613,096	\$2,943,925.13	3,515,210	3,515,210
401,254,517	\$2,963,433.13	3,991,317	3,991,317
407,880,995	\$3,012,372.45	4,085,872	4,085,872
411,325,404	\$3,037,810.86	0	-
414,754,751	\$3,063,138.03	2,016,709	2,016,709
416,337,406	\$3,074,826.60	0	-
425,646,598	\$3,143,578.89	8,761,364	8,761,364
426,252,491	\$3,148,053.66	1,524,634	1,524,634
443,331,260	\$3,274,187.54	19,939,693	19,939,693

453,661,061	\$3,350,477.46	5,239,228	5,239,228
457,292,995	\$3,377,300.82	368,217	368,217
462,815,202	\$3,418,084.64	9,363,886	9,363,886
472,050,934	\$3,486,294.40	4,662,089	4,662,089
479,391,523	\$3,540,507.73	5,710,823	5,710,823
483,847,837	\$3,573,419.48	0	-
495,054,429	\$3,656,184.87	15,001,164	15,001,164
502,035,136	\$3,707,740.32	7,503,029	7,503,029
510,852,586	\$3,772,860.89	11,343,477	11,343,477
523,209,940	\$3,864,125.14	5,833,905	5,833,905
529,163,814	\$3,908,097.00	3,526,384	3,526,384
538,242,297	\$3,975,145.41	3,796,870	3,796,870
543,519,293	\$4,014,118.24	1,190,381	1,190,381
545,872,123	\$4,031,494.88	(248,620)	(248,620)
552,467,538	\$4,080,204.79	5,238,253	5,238,253
555,557,583	\$4,103,026.07	1,367,310	1,367,310
558,514,190	\$4,124,861.85	506,578	506,578
560,251,923	\$4,137,695.74	(1,304,536)	(1,304,536)
569,440,722	\$4,205,558.88	9,493,126	9,493,126
583,165,297	\$4,306,920.63	16,756,263	16,756,263

	•	1	
591,912,194	\$4,371,520.14	5,611,038	5,611,038
594,921,324	\$4,393,743.83	748,084	748,084
599,810,822	\$4,429,854.83	8,461,111	8,461,111
607,000,025	\$4,482,950.11	3,948,515	3,948,515
613,539,305	\$4,531,245.44	4,904,963	4,904,963
617,608,354	\$4,561,297.08	102,738	102,738
627,386,591	\$4,633,513.47	12,221,439	12,221,439
633,382,304	\$4,677,794.33	6,466,703	6,466,703
641,231,358	\$4,735,762.89	9,962,503	9,962,503
651,235,833	\$4,809,650.14	5,241,612	5,241,612
657,046,529	\$4,852,564.57	2,371,136	2,371,136
665,010,207	\$4,911,379.68	4,368,606	4,368,606
670,315,738	\$4,950,563.25	673,547	673,547
672,670,872	\$4,967,956.90	1,750,362	1,750,362
678,769,026	\$5,012,994.33	6,211,862	6,211,862
681,340,373	\$5,031,984.81	142,764	142,764
683,904,148	\$5,050,919.37	444,407	444,407
685,355,799	\$5,061,640.42		-
692,968,846	\$5,117,865.97	5,910,594	5,910,594
693,400,984	\$5,121,057.49		-

		1	
693,673,981	\$5,123,073.69	1,321,130	1,321,130
718,295,694	\$5,304,915.38	20,176,334	20,176,334
723,656,052	\$5,344,503.88	7,882,983	7,882,983
731,386,372	\$5,401,595.54	3,818,644	3,818,644
737,421,830	\$5,446,169.93	3,227,186	3,227,186
741,273,935	\$5,474,619.34	30,574	30,574
750,642,059	\$5,543,806.87	13,749,629	13,749,629
757,125,942	\$5,591,693.07	5,865,643	5,865,643
765,198,059	\$5,651,309.04	11,430,002	11,430,002
775,098,090	\$5,724,424.93	5,128,924	5,128,924
780,786,052	\$5,766,432.92	2,994,532	2,994,532
788,854,291	\$5,826,020.25	2,307,776	2,307,776
794,974,619	\$5,871,221.44	3,873,384	3,873,384
796,650,494	\$5,883,598.48	570,447	570,447
803,559,488	\$5,934,624.30	5,806,988	5,806,988
806,386,378	\$5,955,502.07	1,215,450	1,215,450
809,593,400	\$5,979,187.27	460,905	460,905
811,062,966	\$5,990,040.63		-
818,735,668	\$6,046,706.76	5,759,485	5,759,485
819,085,988	\$6,049,294.02		-

	1	1	
832,821,499	\$6,150,736.54	12,715,513	12,715,513
9,294,953	\$68,647.13	6,280,605	6,280,605
12,410,656	\$91,657.91	45,190	45,190
17,073,972	\$126,098.46	7,926,759	7,926,759
24,972,302	\$184,430.94	3,731,684	3,731,684
31,759,586	\$234,557.88	6,729,017	6,729,017
36,801,937	\$271,797.76	0	-
47,879,170	\$353,607.78	13,509,801	13,509,801
55,796,360	\$412,079.55	5,894,199	5,894,199
65,529,935	\$483,966.09	10,403,037	10,403,037
76,310,624	\$563,586.01	4,762,226	4,762,226
82,712,521	\$610,866.71	3,700,519	3,700,519
90,163,779	\$665,897.38	2,288,101	2,288,101
96,656,412	\$713,848.20	5,226,583	5,226,583
98,300,430	\$725,989.96	545,034	545,034
107,037,948	\$790,520.20	4,784,216	4,784,216
107,497,315	\$793,912.82	0	-
110,097,354	\$813,115.20	237,012	237,012
114,231,531	\$843,647.83	1,086,486	1,086,486
115,916,430	\$856,091.52	0	-

	1		
124,563,343	\$919,952.60	7,607,896	7,607,896
138,496,369	\$1,022,853.85	14,241,807	14,241,807
147,668,268	\$1,090,592.18	4,453,758	4,453,758
150,505,668	\$1,111,547.57		-
156,406,148	\$1,155,125.09	13,974,067	13,974,067
164,678,049	\$1,216,216.55	3,460,316	3,460,316
171,161,956	\$1,264,102.93	3,968,684	3,968,684
175,274,516	\$1,294,475.91	1,996,535	1,996,535
185,913,381	\$1,373,048.40	10,790,522	10,790,522
194,604,322	\$1,437,234.65	5,726,897	5,726,897
205,222,795	\$1,515,656.53	9,734,754	9,734,754
215,134,702	\$1,588,860.13	4,027,092	4,027,092
221,628,000	\$1,636,815.86	2,358,761	2,358,761
221,628,000	\$1,636,815.86		-
235,908,923	\$1,742,286.47	6,343,723	6,343,723
238,025,290	\$1,757,916.73	2,429,701	2,429,701
249,344,386	\$1,841,513.01	4,082,318	4,082,318
252,621,128	\$1,865,713.13		-
256,123,826	\$1,891,582.03	467,594	467,594
257,452,227	\$1,901,392.83	229,392	229,392

	•	1	
265,121,639	\$1,958,034.66	6,604,716	6,604,716
265,395,019	\$1,960,053.69	1,533,060	1,533,060
265,466,579	\$1,960,582.19	0	-
285,259,300	\$2,113,233.59	18,939,936	18,939,936
288,301,702	\$2,136,698.12	961,929	961,929
294,210,205	\$2,182,267.46	6,070,849	6,070,849
301,728,548	\$2,240,252.70	8,393,551	8,393,551
307,974,575	\$2,288,425.20	4,578,100	4,578,100
312,306,707	\$2,321,836.78		-
321,934,232	\$2,396,089.09	10,040,192	10,040,192
328,947,825	\$2,450,181.44	5,644,281	5,644,281
338,302,739	\$2,522,331.23	9,346,369	9,346,369
348,441,585	\$2,600,527.10	6,591,911	6,591,911
354,728,224	\$2,649,012.82	4,260,101	4,260,101
362,991,757	\$2,712,745.33	2,147,153	2,147,153
369,044,646	\$2,759,428.25	6,687,015	6,687,015
370,861,800	\$2,773,443.05	1,790,300	1,790,300
377,574,711	\$2,825,216.39	3,968,001	3,968,001
380,776,134	\$2,849,907.37	248,448	248,448
384,507,020	\$2,878,681.84	499,104	499,104

	•	1		
386,174,409	\$2,891,541.58	0		-
394,130,438	\$2,952,902.47	7,049,808		7,049,808
406,962,154	\$3,051,867.11	14,778,989		14,778,989
415,403,339	\$3,116,969.77	4,419,343		4,419,343
418,393,394	\$3,140,030.58	61,653		61,653
423,347,230	\$3,178,237.05	5,959,083		5,959,083
430,832,133	\$3,235,964.38	3,787,956		3,787,956
437,405,788	\$3,286,663.71	4,881,131		4,881,131
441,557,000	\$3,318,679.94	1,154,200		1,154,200
451,037,960	\$3,391,801.86	9,996,698	1,072	9,997,770
457,307,707	\$3,440,157.30	5,642,025		5,642,025
465,538,594	\$3,503,638.03	9,238,288		9,238,288
476,394,110	\$3,587,361.22	5,000,512		5,000,512
482,373,711	\$3,633,478.90	4,945,931		4,945,931
489,595,265	\$3,689,175.15	2,340,548		2,340,548
494,426,195	\$3,726,433.71	2,075,216		2,075,216
496,241,885	\$3,740,437.22	2,389,230		2,389,230
501,745,869	\$3,782,886.71	4,598,794		4,598,794
504,375,413	\$3,803,167.07			-
507,211,346	\$3,825,039.21	444,673		444,673

	1	1	
509,044,064	\$3,839,174.05	(27,033)	(27,033)
516,388,711	\$3,895,819.65	6,632,356	6,632,356
516,645,507	\$3,897,800.19		-
516,696,707	\$3,898,195.07		-
536,833,257	\$4,053,498.25	19,431,684	19,431,684
539,518,625	\$4,074,209.16	(869,691)	(869,691)
544,357,034	\$4,111,525.40	4,852,744	4,852,744
551,163,424	\$4,164,019.70	4,416,240	4,416,240
557,166,385	\$4,210,317.55	4,289,739	4,289,739
560,921,399	\$4,239,278.10	1,205,354	1,205,354
569,501,215	\$4,305,449.95	11,761,268	11,761,268
569,997,338	\$4,309,276.30	612,675	612,675
576,071,765	\$4,356,125.33	5,060,030	5,060,030
584,597,676	\$4,421,881.44	10,131,434	10,131,434
593,666,503	\$4,491,824.79	5,069,990	5,069,990
599,278,675	\$4,535,108.68	3,097,954	3,097,954
606,196,290	\$4,588,460.80	4,327,208	4,327,208
606,800,649	\$4,593,121.92	1,206,921	1,206,921
611,668,572	\$4,630,665.79	1,990,477	1,990,477
612,970,892	\$4,640,709.94	605,440	605,440

	•	1	
618,509,440	\$4,683,426.00	3,884,407	3,884,407
621,049,922	\$4,703,019.47	840,382	840,382
623,889,373	\$4,724,918.74	518,284	518,284
625,268,418	\$4,735,554.63		-
633,171,117	\$4,796,504.21	6,519,841	6,519,841
633,300,455	\$4,797,501.73		-
645,798,108	\$4,893,889.90	22,622,277	22,622,277
653,445,059	\$4,952,867.02	5,627,273	5,627,273
656,117,570	\$4,973,478.77	64,095	64,095
660,839,165	\$5,009,894.08	4,581,517	4,581,517
667,922,186	\$5,064,521.89	3,887,176	3,887,176
673,644,306	\$5,108,653.75	4,227,574	4,227,574
677,164,166	\$5,135,800.68		-
686,027,584	\$5,204,159.81	10,396,175	10,396,175
691,650,324	\$5,247,525.20	5,331,785	5,331,785
699,532,897	\$5,308,319.56	10,415,083	10,415,083
708,333,167	\$5,376,191.66	5,376,252	5,376,252
711,229,584	\$5,398,530.28	2,582,451	2,582,451
718,389,023	\$5,453,747.47	3,519,573	3,519,573
722,904,555	\$5,488,573.52	1,944,648	1,944,648

	1	1		
724,082,929	\$5,497,661.73	1,047,306		1,047,306
729,180,303	\$5,536,975.24	3,594,733		3,594,733
731,434,714	\$5,554,362.39	769,671		769,671
734,092,636	\$5,574,861.62	462,711		462,711
735,313,911	\$5,584,280.71			-
742,933,367	\$5,643,045.78	6,879,041		6,879,041
743,264,227	\$5,645,597.54	2,759,108		2,759,108
10,783,161	\$83,165.15	11,905,240		11,905,240
18,467,416	\$142,429.98	4,365,876		4,365,876
21,161,032	\$163,204.50	932,190		932,190
25,569,796	\$197,207.10	4,080,605		4,080,605
33,202,218	\$256,072.17	5,042,892		5,042,892
41,969,090	\$323,686.69	6,969,998		6,969,998
45,593,137	\$351,637.16			-
54,633,544	\$421,361.32	13,033,000	521,236	13,554,236
60,427,350	\$466,046.06	6,379,993		6,379,993
69,556,794	\$536,456.92	10,277,058		10,277,058
79,472,912	\$612,935.00	5,615,186		5,615,186
85,121,046	\$656,496.24	2,980,377		2,980,377
92,747,950	\$715,318.75	3,333,031		3,333,031

	•	1	
97,724,394	\$753,699.58	1,722,480	1,722,480
99,468,954	\$767,154.50		-
105,458,259	\$813,347.03	3,802,285	3,802,285
107,821,268	\$831,571.74	2,574,066	2,574,066
110,621,531	\$853,168.77	536,005	536,005
112,248,711	\$865,718.40		-
121,127,056	\$934,192.65	7,694,751	7,694,751
121,286,062	\$935,418.98		-
132,939,685	\$1,025,297.57	16,720,162	16,720,162
144,926,395	\$1,117,745.09	7,731,464	7,731,464
145,585,265	\$1,122,826.63		-
148,962,431	\$1,148,873.03		-
154,820,845	\$1,194,056.06	10,077,398	10,077,398
162,770,902	\$1,255,370.89	4,328,865	4,328,865
169,044,800	\$1,303,758.34	4,886,377	4,886,377
169,119,028	\$1,304,330.82		-
173,147,452	\$1,335,400.05		-
184,383,640	\$1,422,059.17	12,761,711	12,761,711
191,932,426	\$1,480,279.20	8,261,682	8,261,682
202,470,333	\$1,561,552.83	10,432,878	10,432,878

	•	1	
213,364,824	\$1,645,576.61	4,857,627	4,857,627
220,002,881	\$1,696,772.64	2,600,338	2,600,338
229,461,936	\$1,769,725.62	3,008,500	3,008,500
236,132,416	\$1,821,171.71	3,791,380	3,791,380
237,921,735	\$1,834,971.84	1,862,169	1,862,169
244,635,173	\$1,886,749.24	3,777,408	3,777,408
247,383,773	\$1,907,947.82	1,429,080	1,429,080
250,953,726	\$1,935,481.09	485,609	485,609
252,597,458	\$1,948,158.38		-
262,166,703	\$2,021,961.20	8,767,850	8,767,850
262,618,951	\$2,025,449.16	111,840	111,840
279,129,216	\$2,162,931.37	16,399,508	16,399,508
288,912,195	\$2,244,394.97	5,141,460	5,141,460
291,245,662	\$2,263,825.92		-
295,932,888	\$2,302,856.80	5,391,056	5,391,056
304,730,369	\$2,376,114.08	4,829,176	4,829,176
310,537,908	\$2,424,473.89	1,866,303	1,866,303
314,001,179	\$2,453,312.81		-
323,856,338	\$2,535,377.46	6,563,364	6,563,364
329,876,934	\$2,585,511.41	3,866,511	3,866,511

338,040,472	\$2,653,489.80	3,200,719	3,200,719
353,383,142	\$2,781,249.36	16,209,937	16,209,937
363,426,873	\$2,864,884.26	10,232,482	10,232,482
371,076,311	\$2,928,581.70	4,636,799	4,636,799
377,074,477	\$2,978,528.88	2,021,037	2,021,037
379,110,648	\$2,995,484.23	1,203,638	1,203,638
385,609,373	\$3,049,599.60	4,094,807	4,094,807
389,515,713	\$3,082,127.99	1,322,942	1,322,942
392,763,328	\$3,109,171.12	908,903	908,903
395,118,854	\$3,128,785.76	148,128	148,128
404,122,353	\$3,203,758.57	8,215,254	8,215,254
404,184,470	\$3,204,275.82		-
419,673,111	\$3,333,250.90	16,862,457	16,862,457
428,941,855	\$3,410,432.43	3,401,489	3,401,489
432,596,943	\$3,440,868.62	1,491,041	1,491,041
438,138,677	\$3,487,015.05	8,102,391	8,102,391
447,549,640	\$3,565,380.84	5,841,287	5,841,287
452,822,478	\$3,609,288.16	6,359,665	6,359,665
459,425,825	\$3,664,274.73	5,752,300	5,752,300
471,785,601	\$3,767,195.51	13,690,053	13,690,053
477,557,430	\$3,815,257.96	5,115,963	5,115,963

	•	1	
488,080,022	\$3,902,880.37	11,233,738	11,233,738
498,243,633	\$3,987,513.52	6,439,253	6,439,253
504,490,163	\$4,039,528.84	3,421,101	3,421,101
513,678,488	\$4,116,040.71	4,412,247	4,412,247
519,259,097	\$4,162,510.86	3,748,893	3,748,893
521,292,010	\$4,179,439.08	1,312,455	1,312,455
527,206,473	\$4,228,689.26	4,221,741	4,221,741
529,481,872	\$4,247,636.68	0	-
532,357,784	\$4,271,584.61	596,461	596,461
534,293,436	\$4,287,702.93		-
543,234,982	\$4,362,159.85	8,300,056	8,300,056
543,488,480	\$4,364,270.75		-
558,118,433	\$4,486,095.47	17,413,289	17,413,289
567,149,631	\$4,561,298.93	3,720,464	3,720,464
570,201,352	\$4,586,710.84		-
575,732,093	\$4,632,765.74	6,511,134	6,511,134
582,908,340	\$4,692,522.89	4,950,843	4,950,843
588,199,682	\$4,736,584.29	4,868,210	4,868,210
592,394,353	\$4,771,513.63	616,304	616,304
602,597,927	\$4,856,479.56	10,276,351	10,276,351
608,050,741	\$4,901,885.55	5,741,157	5,741,157

	•	1		
618,157,162	\$4,986,042.48	11,819,296		11,819,296
627,564,137	\$5,064,375.07	5,706,264		5,706,264
633,305,725	\$5,112,185.70	5,817,731		5,817,731
641,748,707	\$5,182,491.04	3,230,096		3,230,096
647,242,102	\$5,228,234.95	3,830,155		3,830,155
648,912,155	\$5,242,141.61	1,262,429		1,262,429
654,994,921	\$5,292,793.26	3,701,863		3,701,863
657,428,844	\$5,313,060.72	(4,219,834)		(4,219,834)
660,714,521	\$5,340,420.80	1,244,868		1,244,868
662,136,481	\$5,352,261.57	1,050,091		1,050,091
670,067,833	\$5,418,306.53	8,677,928		8,677,928
670,788,590	\$5,424,308.33	938,521		938,521
693,312,703	\$5,611,868.31	20,704,317		20,704,317
696,020,629	\$5,634,417.41	1,100,937		1,100,937
700,966,266	\$5,675,600.10	5,485,232		5,485,232
708,110,185	\$5,735,088.05	3,791,849		3,791,849
713,655,805	\$5,781,266.84	4,935,424		4,935,424
717,485,583	\$5,813,157.69			-
726,515,050	\$5,888,346.74	9,997,536	498,084	10,495,620
731,364,493	\$5,928,728.42	7,387,299		7,387,299
740,551,409	\$6,005,228.56	9,950,493		9,950,493
749,985,043	\$6,083,783.14	5,550,131		5,550,131

	1		
755,866,267	\$6,132,756.53	2,123,220	2,123,220
763,573,662	\$6,196,936.59	2,531,634	2,531,634
768,580,615	\$6,238,629.86	1,966,234	1,966,234
770,473,237	\$6,254,389.87	3,700,474	3,700,474
776,584,153	\$6,305,275.93	3,762,268	3,762,268
778,875,876	\$6,324,359.28	123,835	123,835
782,106,963	\$6,351,264.78	673,355	673,355
782,138,130	\$6,351,524.31	564,559	564,559
791,125,933	\$6,426,366.42	6,857,696	6,857,696
791,386,886	\$6,428,539.40	2,254,802	2,254,802
10,779,503	\$89,761.73	11,031,636	11,031,636
19,728,261	\$164,278.71	6,209,940	6,209,940
22,639,400	\$188,519.98	288,861	288,861
28,118,234	\$234,142.64	5,919,112	5,919,112
38,319,565	\$319,089.89	5,577,158	5,577,158
44,769,942	\$372,802.66	4,830,301	4,830,301
48,816,816	\$406,501.28	565,707	565,707
58,666,791	\$488,522.76	9,262,252	9,262,252
64,979,178	\$541,086.48	6,170,855	6,170,855
75,675,655	\$630,156.85	11,410,340	11,410,340
86,079,612	\$716,791.38	5,011,859	5,011,859

		1	
91,494,874	\$761,884.67	4,249,037	4,249,037
98,733,716	\$822,163.05	2,590,361	2,590,361
104,948,397	\$873,913.16	2,117,854	2,117,854
106,786,305	\$889,217.56	1,824,329	1,824,329
112,956,387	\$940,596.30	3,613,085	3,613,085
113,445,414	\$944,668.46	858,390	858,390
117,254,646	\$976,388.22		-
120,905,883	\$1,006,792.34	507,591	507,591
122,723,153	\$1,021,924.88	552,361	552,361
130,476,053	\$1,086,483.86	7,025,560	7,025,560
130,661,277	\$1,088,026.23		-
130,738,677	\$1,088,670.75		-
142,478,687	\$1,186,430.69	6,460,141	6,460,141
162,798,303	\$1,355,633.66	15,473,630	15,473,630
169,923,836	\$1,414,968.51	6,493,620	6,493,620
176,556,691	\$1,470,200.79	5,617,479	5,617,479
180,891,061	\$1,506,293.41	1,563,262	1,563,262
191,469,897	\$1,594,384.17	8,834,305	8,834,305
198,872,254	\$1,656,024.15	6,379,106	6,379,106
211,439,903	\$1,760,675.91	10,377,609	10,377,609
211,439,903	\$1,760,675.91		-
227,029,129	\$1,890,488.56	7,121,532	7,121,532

	,	I	
235,440,079	\$1,960,527.17	2,904,321	2,904,321
241,945,752	\$2,014,700.40	2,255,491	2,255,491
243,940,827	\$2,031,313.54	2,145,356	2,145,356
252,821,292	\$2,105,261.84	6,369,251	6,369,251
255,315,350	\$2,126,030.05		-
258,594,253	\$2,153,333.72	720,988	720,988
260,235,011	\$2,166,996.43		-
267,342,548	\$2,226,181.42	6,586,770	6,586,770
279,591,226	\$2,309,673.74	14,379,837	14,379,837
287,574,759	\$2,364,092.97	4,900,190	4,900,190
290,249,126	\$2,382,322.62	506,817	506,817
295,556,531	\$2,418,500.20	5,631,621	5,631,621
302,566,726	\$2,466,284.74	3,348,745	3,348,745
308,431,689	\$2,506,262.88	4,203,041	4,203,041
312,565,437	\$2,534,440.30	8,515	8,515
322,117,915	\$2,599,554.15	9,863,884	9,863,884
328,015,356	\$2,639,753.67	5,237,553	5,237,553
338,694,736	\$2,712,548.97	9,267,605	9,267,605
347,635,975	\$2,773,496.34	5,204,438	5,204,438
352,962,702	\$2,809,805.63	1,839,810	1,839,810
360,348,639	\$2,860,151.39	5,216,860	5,216,860
366,203,876	\$2,900,063.23	3,151,818	3,151,818
368,285,194	\$2,914,250.40	570,732	570,732
374,840,078	\$2,958,931.34	4,334,816	4,334,816
377,699,941	\$2,978,425.41	239,904	239,904
380,703,681	\$2,998,900.21	484,569	484,569
388,935,888	\$3,055,014.51	6,776,387	6,776,387

		•	
389,281,760	\$3,057,372.12	1,845,935	1,845,935
389,281,760	\$3,057,372.12		-
399,815,283	\$3,129,173.19	11,513,758	11,513,758
408,458,262	\$3,188,087.49	4,971,928	4,971,928
411,701,706	\$3,210,196.22	239,771	239,771
417,466,897	\$3,249,494.27	6,349,817	6,349,817
428,919,766	\$3,327,562.01	5,969,667	5,969,667
435,131,018	\$3,369,900.61	5,559,924	5,559,924
439,416,298	\$3,399,110.94	1,660,500	1,660,500
449,470,894	\$3,467,647.44	9,187,054	9,187,054
456,474,046	\$3,515,383.97	5,215,709	5,215,709
466,518,014	\$3,583,848.03	11,506,806	11,506,806
475,651,111	\$3,646,103.19	4,908,861	4,908,861
480,004,206	\$3,675,775.78	1,839,344	1,839,344
487,544,133	\$3,727,171.20	4,802,872	4,802,872
493,115,623	\$3,765,148.90	3,295,359	3,295,359
494,916,922	\$3,777,427.34	481,469	481,469
501,179,117	\$3,820,113.19	4,361,784	4,361,784
503,885,520	\$3,838,561.21	120,354	120,354
506,593,481	\$3,857,019.85	1,049,584	1,049,584
508,121,328	\$3,867,434.32		-
515,967,433	\$3,920,916.78	7,761,332	7,761,332
516,349,463	\$3,923,520.86		-
529,162,155	\$4,010,857.74	15,238,601	15,238,601
529,251,562	\$4,011,467.18		-
537,971,988	\$4,070,909.40	5,480,338	5,480,338
541,226,093	\$4,093,090.80	122,317	122,317
545,880,866	\$4,124,819.76	6,180,901	6,180,901

		•	
553,539,221	\$4,177,022.44	3,726,607	3,726,607
559,377,706	\$4,216,820.09	4,518,613	4,518,613
563,480,165	\$4,244,784.24		-
573,592,037	\$4,313,711.16	9,866,868	9,866,868
579,549,565	\$4,354,320.26	6,016,504	6,016,504
588,470,250	\$4,415,127.53	10,426,031	10,426,031
598,106,678	\$4,480,813.62	5,533,740	5,533,740
598,114,785	\$4,480,868.88	1,322,769	1,322,769
603,694,346	\$4,518,901.59	2,466,163	2,466,163
611,961,147	\$4,575,251.70	5,073,169	5,073,169
617,389,978	\$4,612,256.97	2,075,466	2,075,466
619,027,655	\$4,623,420.09	605,680	605,680
625,910,607	\$4,670,337.28	3,277,416	3,277,416
628,383,078	\$4,687,190.72	1,537,772	1,537,772
689,933,943	\$5,106,748.19	519,494	519,494
691,283,733	\$5,115,948.95	185,628	185,628
699,312,581	\$5,170,677.07	7,306,260	7,306,260
713,500,392	\$5,267,387.36	16,590,454	16,590,454
721,352,501	\$5,320,910.75	4,144,186	4,144,186
724,006,561	\$5,339,001.98	1,041,725	1,041,725
728,663,110	\$5,370,743.04	6,310,223	6,310,223
735,731,057	\$5,418,921.24	3,947,253	3,947,253
741,989,358	\$5,461,580.54	4,257,556	4,257,556
746,120,907	\$5,489,742.98		-
754,884,458	\$5,549,479.16	8,754,992	8,754,992
760,570,122	\$5,588,235.12	6,600,620	6,600,620
768,535,138	\$5,642,528.13	9,813,895	9,813,895

	-	•	
777,641,301	\$5,704,599.70	7,388,838	7,388,838
782,562,698	\$5,738,146.08	2,993,798	2,993,798
789,379,077	\$5,784,609.48	4,860,266	4,860,266
794,149,152	\$5,817,124.39	1,984,253	1,984,253
794,456,376	\$5,819,218.56		-
800,914,985	\$5,863,243.25	4,748,996	4,748,996
803,487,888	\$5,880,781.28		-
805,950,367	\$5,897,566.61	430,721	430,721
807,358,524	\$5,907,165.22		-
814,872,354	\$5,958,382.75	7,330,722	7,330,722
358,257	\$2,442.04	1,992,113	1,992,113
11,435,565	\$77,949.79	13,551,710	13,551,710
21,109,659	\$143,892.62	4,504,834	4,504,834
23,911,546	\$162,991.50	134,838	134,838
29,989,386	\$204,420.70	7,183,221	7,183,221
40,842,485	\$278,400.14	6,360,613	6,360,613
47,047,773	\$320,698.08	4,832,150	4,832,150
51,634,600	\$351,963.89		-
61,944,387	\$422,239.88	9,154,051	9,154,051
68,899,672	\$469,650.13	7,533,766	7,533,766
79,392,124	\$541,171.25	12,126,276	12,126,276
88,145,594	\$600,838.71	5,995,885	5,995,885
94,257,787	\$642,502.08	3,416,089	3,416,089
102,527,026	\$698,868.81	3,157,770	3,157,770
108,439,436	\$739,170.37	3,898,896	3,898,896
110,855,040	\$755,636.18	1,456,347	1,456,347
116,895,735	\$796,812.18	3,632,765	3,632,765
119,767,870	\$816,389.90		-
122,769,201	\$836,848.28	451,934	451,934

	-	•	
124,506,646	\$848,691.46		-
134,134,959	\$914,322.23	8,741,613	8,741,613
134,155,075	\$914,459.35		-
149,801,515	\$1,021,112.29	17,052,183	17,052,183
159,676,463	\$1,088,424.23	5,696,546	5,696,546
163,203,640	\$1,112,467.00		-
169,778,710	\$1,157,285.54	7,573,279	7,573,279
178,872,211	\$1,219,270.80	4,456,273	4,456,273
185,217,559	\$1,262,523.45	5,201,742	5,201,742
190,377,228	\$1,297,694.00	116,721	116,721
201,824,768	\$1,375,725.41	12,027,140	12,027,140
208,664,424	\$1,422,347.48	7,294,005	7,294,005
218,502,999	\$1,489,411.49	10,105,747	10,105,747
228,595,387	\$1,558,205.60	7,099,630	7,099,630
234,672,075	\$1,599,626.95	2,214,737	2,214,737
245,279,896	\$1,671,934.47	5,868,868	5,868,868
251,233,634	\$1,712,517.74	3,356,515	3,356,515
253,519,068	\$1,728,096.25	669,574	669,574
259,741,722	\$1,770,512.57	3,598,053	3,598,053
262,972,415	\$1,792,534.38		-
267,040,330	\$1,820,263.06	447,241	447,241
268,815,396	\$1,832,362.68		-
277,421,013	\$1,891,022.31	8,751,917	8,751,917
277,565,604	\$1,892,007.91	179,184	179,184
293,218,046	\$1,998,701.76	18,576,078	18,576,078
304,165,589	\$2,073,324.98	5,203,609	5,203,609
307,496,309	\$2,096,028.62	676,258	676,258
314,538,304	\$2,144,029.92	7,446,309	7,446,309
322,757,695	\$2,200,056.86	4,410,225	4,410,225

		-	
329,905,662	\$2,248,780.51	5,691,005	5,691,005
334,069,911	\$2,277,165.84	73,375	73,375
345,150,153	\$2,352,693.59	10,016,550	10,016,550
356,393,607	\$2,429,333.86	8,930,622	8,930,622
366,575,775	\$2,498,739.95	10,411,775	10,411,775
367,206,582	\$2,503,039.80		-
377,862,129	\$2,575,672.64	6,504,414	6,504,414
390,373,510	\$2,660,955.66	3,766,053	3,766,053
399,754,716	\$2,724,902.04	3,370,583	3,370,583
401,832,073	\$2,739,062.21	2,038,998	2,038,998
404,177,385	\$2,755,048.88	1,368,304	1,368,304
411,646,847	\$2,805,963.98	4,997,785	4,997,785
414,678,471	\$2,826,628.85	1,006,364	1,006,364
412,283,000	\$2,810,300.28	394,808	394,808
414,050,871	\$2,822,350.86		-
424,211,827	\$2,891,612.36	9,254,457	9,254,457
424,409,210	\$2,892,957.81		-
441,435,693	\$3,009,017.72	20,012,805	20,012,805
452,111,795	\$3,081,790.68	5,497,524	5,497,524
456,089,998	\$3,108,907.84		-
463,252,390	\$3,157,729.82	8,896,728	8,896,728
472,813,926	\$3,222,905.41	4,838,109	4,838,109
479,991,446	\$3,271,830.51	6,055,270	6,055,270
480,769,377	\$3,277,133.23		-
497,978,494	\$3,394,438.06	10,309,950	10,309,950
505,980,231	\$3,448,981.38	8,816,600	8,816,600
517,197,293	\$3,525,441.75	11,677,173	11,677,173
527,201,978	\$3,593,638.03	6,054,782	6,054,782
533,607,447	\$3,637,300.49	5,323,331	5,323,331

	·	<u>.</u>	
506,830,026	\$3,454,773.94	3,653,493	3,653,493
513,290,313	\$3,498,810.07	3,936,909	3,936,909
515,460,189	\$3,513,600.89	644,561	644,561
522,121,388	\$3,559,006.52	4,202,723	4,202,723
528,006,707	\$3,599,123.41		-
528,480,738	\$3,602,354.61	411,286	411,286
530,622,958	\$3,616,956.91		-
539,608,856	\$3,678,208.70	8,339,471	8,339,471
517,257,264	\$3,525,850.53		-
542,119,185	\$3,695,320.20	23,108,327	23,108,327
545,297,427	\$3,716,984.48	704,663	704,663
551,219,710	\$3,757,353.34	6,712,284	6,712,284
559,056,443	\$3,810,771.92	4,654,614	4,654,614
565,185,996	\$3,852,553.62	4,988,645	4,988,645
569,322,822	\$3,880,752.03	995,300	995,300
579,287,286	\$3,948,674.15	9,166,283	9,166,283
585,628,078	\$3,991,895.75	6,560,803	6,560,803
594,821,809	\$4,054,564.22	9,846,045	9,846,045
603,863,725	\$4,116,197.85	5,683,495	5,683,495
609,737,173	\$4,156,233.83	2,428,495	2,428,495
618,233,992	\$4,214,151.84	3,097,109	3,097,109
623,590,307	\$4,250,662.81	3,927,487	3,927,487
625,375,362	\$4,262,830.52	1,754,614	1,754,614
631,350,753	\$4,303,561.38	3,769,100	3,769,100
633,795,473	\$4,320,225.65		-
637,145,776	\$4,343,062.77	575,542	575,542
638,822,148	\$4,354,489.65		-
646,879,747	\$4,409,413.75	7,644,719	7,644,719
647,180,044	\$4,411,460.70		-

	•	
\$4,576,109.53	21,588,627	21,588,627
\$4,595,079.01	1,164,840	1,164,840
\$4,635,451.89	6,158,158	6,158,158
\$4,683,778.41	3,799,124	3,799,124
\$4,724,093.86	4,683,665	4,683,665
\$4,752,912.75	9,461,779	9,461,779
\$4,814,959.98	10,184,460	10,184,460
\$4,856,548.49	5,590,241	5,590,241
\$4,917,977.23	9,727,766	9,727,766
\$4,979,070.73	5,916,087	5,916,087
\$5,014,475.08	3,289,239	3,289,239
\$5,067,947.07	3,217,639	3,217,639
\$5,104,526.43	3,689,964	3,689,964
\$5,115,233.68	577,788	577,788
\$5,158,935.60	3,900,668	3,900,668
\$5,175,465.15	190,365	190,365
\$5,196,562.64	511,640	511,640
\$5,199,964.97		-
\$5,210,556.86		-
\$5,269,421.43	7,812,781	7,812,781
\$92,916.43	16,155,575	16,155,575
\$155,173.70	8,209,778	8,209,778
\$174,556.55		-
\$217,506.28	6,285,010	6,285,010
\$272,344.51	3,746,573	3,746,573
\$317,974.63	5,151,536	5,151,536
\$346,791.07	1,390,600	1,390,600
\$416,340.21	9,036,971	9,036,971
\$475,374.94	5,178,079	5,178,079
	\$4,595,079.01 \$4,635,451.89 \$4,683,778.41 \$4,724,093.86 \$4,752,912.75 \$4,814,959.98 \$4,856,548.49 \$4,917,977.23 \$4,979,070.73 \$5,014,475.08 \$5,067,947.07 \$5,104,526.43 \$5,115,233.68 \$5,158,935.60 \$5,175,465.15 \$5,196,562.64 \$5,199,964.97 \$5,210,556.86 \$5,269,421.43 \$155,173.70 \$174,556.55 \$217,506.28 \$272,344.51 \$317,974.63 \$346,791.07 \$416,340.21	\$4,595,079.01

		_	
81,188,840	\$553,418.45	10,000,134	10,000,134
90,138,453	\$614,422.91	5,303,435	5,303,435
95,429,423	\$650,488.46	1,914,832	1,914,832
102,976,058	\$701,929.61	4,923,855	4,923,855
109,809,701	\$748,510.69	2,707,341	2,707,341
111,684,085	\$761,287.31	1,721,191	1,721,191
117,868,136	\$803,440.49	3,704,953	3,704,953
118,086,456	\$804,928.65	245,016	245,016
118,100,211	\$805,022.41		-
120,708,865	\$822,804.13	65,512	65,512
124,704,789	\$850,042.09	634,370	634,370
126,330,250	\$861,121.94		-
136,033,074	\$927,260.61	7,018,555	7,018,555
136,126,914	\$927,900.26		-
150,958,788	\$1,029,000.77	16,897,513	16,897,513
160,623,402	\$1,094,878.98	5,907,203	5,907,203
163,677,349	\$1,115,696.01	74,242	74,242
170,271,420	\$1,160,644.07	5,520,525	5,520,525
178,182,286	\$1,214,567.97	3,373,491	3,373,491
184,011,530	\$1,254,302.63	4,632,904	4,632,904
188,540,030	\$1,285,170.86		-
199,281,706	\$1,358,390.80	11,166,960	11,166,960
207,844,941	\$1,416,761.53	5,410,823	5,410,823
219,317,497	\$1,494,963.46	9,053,771	9,053,771
235,451,806	\$1,604,941.93	7,140,397	7,140,397
243,265,033	\$1,658,200.28	5,392,128	5,392,128
250,200,897	\$1,705,478.15	3,123,839	3,123,839
252,223,117	\$1,719,262.48	1,153,751	1,153,751
258,343,084	\$1,760,978.84	3,858,226	3,858,226

	-	_	
263,394,936	\$1,795,414.46	668,324	668,324
266,738,288	\$1,818,204.20	644,866	644,866
268,244,112	\$1,828,468.55	145,052	145,052
270,552,481	\$1,844,203.40	1,156,279	1,156,279
271,221,369	\$1,848,762.83		-
284,680,568	\$1,952,978.22	15,666,928	15,666,928
298,401,881	\$2,059,223.17	9,983,192	9,983,192
301,327,495	\$2,081,876.37		-
307,882,589	\$2,132,632.86	5,815,472	5,815,472
316,524,243	\$2,199,545.71	3,504,411	3,504,411
322,530,938	\$2,246,055.91	4,500,978	4,500,978
327,099,183	\$2,281,428.11	945,500	945,500
337,434,106	\$2,361,452.04	8,783,815	8,783,815
343,639,872	\$2,409,503.66	5,494,711	5,494,711
355,968,970	\$2,504,968.61	10,080,255	10,080,255
363,964,729	\$2,566,880.25	4,448,852	4,448,852
369,344,765	\$2,608,538.19	1,937,710	1,937,710
376,530,110	\$2,664,174.75	4,620,194	4,620,194
383,184,972	\$2,715,703.75	4,333,515	4,333,515
385,488,835	\$2,733,542.70		-
392,163,036	\$2,785,221.44	5,023,781	5,023,781
395,766,941	\$2,813,126.69	182,910	182,910
399,281,179	\$2,840,337.65	659,341	659,341

	•	1	
409,048,632	\$2,915,967.62	6,597,125	6,597,125
409,177,269	\$2,916,963.66	1,940,025	1,940,025
419,965,218	\$3,000,495.40	10,820,600	10,820,600
429,081,426	\$3,071,082.75	7,182,987	7,182,987
431,826,710	\$3,092,339.65	921,923	921,923
437,799,026	\$3,138,583.65	6,109,493	6,109,493
448,112,502	\$3,218,441.51	3,536,782	3,536,782
453,942,966	\$3,263,587.14	4,317,350	4,317,350
458,237,512	\$3,296,840.07	1,368,500	1,368,500
467,825,350	\$3,371,079.27	8,660,061	8,660,061
474,835,064	\$3,425,355.91	5,074,202	5,074,202
485,157,158	\$3,505,280.50	9,416,935	9,416,935
494,134,739	\$3,574,794.45	5,507,234	5,507,234
499,263,784	\$3,614,508.95	1,863,987	1,863,987
506,300,954	\$3,668,998.18	5,631,628	5,631,628
512,042,014	\$3,713,451.55	2,827,963	2,827,963
513,518,570	\$3,724,884.61	508,327	508,327
519,994,607	\$3,775,028.95	4,130,035	4,130,035
522,525,856	\$3,794,628.56		-
525,706,579	\$3,819,257.09	599,793	599,793
527,064,339	\$3,829,770.31		-
534,656,957	\$3,888,560.41	7,011,834	7,011,834
535,156,353	\$3,892,427.26		-

	-	•	
535,279,153	\$3,893,378.11		-
556,429,717	\$4,057,148.20	20,746,223	20,746,223
559,237,493	\$4,078,888.98	512,487	512,487
564,802,921	\$4,121,982.42	5,698,731	5,698,731
572,419,692	\$4,180,959.53	3,455,388	3,455,388
578,087,593	\$4,224,846.43	4,215,164	4,215,164
582,182,628	\$4,256,554.53	1,134,400	1,134,400
591,885,606	\$4,331,685.27	7,489,081	7,489,081
598,027,894	\$4,379,245.37	7,156,184	7,156,184
606,985,134	\$4,448,601.82	8,243,503	8,243,503
614,181,264	\$4,504,321.89	5,151,331	5,151,331
614,563,209	\$4,507,279.31	1,092,797	1,092,797
614,563,209	\$4,507,279.31	1,299,094	1,299,094
619,851,563	\$4,548,227.35	3,220,440	3,220,440
629,975,111	\$4,626,614.59	4,574,723	4,574,723
633,532,696	\$4,654,161.18	2,845,491	2,845,491
635,124,774	\$4,666,488.74	556,731	556,731
643,477,752	\$4,731,166.35	4,220,217	4,220,217
652,424,628	\$4,800,442.55		-
649,642,598	\$4,778,901.12	1,591,341	1,591,341
651,417,167	\$4,792,641.71		-
659,497,376	\$4,855,207.25	7,114,073	7,114,073
659,991,322	\$4,859,031.90	2,868,287	2,868,287
673,448,924	\$4,963,234.92	15,152,823	15,152,823
683,006,573	\$5,037,240.37	887,291	887,291
685,765,260	\$5,058,601.05	773,847	773,847

		1	
691,152,373	\$5,100,313.79	7,432,796	7,432,796
700,104,627	\$5,169,631.63	5,064,962	5,064,962
706,368,399	\$5,218,132.39	4,470,117	4,470,117
710,730,896	\$5,251,911.47	2,558,496	2,558,496
720,349,260	\$5,326,387.04	10,439,622	10,439,622
726,610,982	\$5,374,871.93	6,415,554	6,415,554
736,561,764	\$5,451,921.43	11,259,525	11,259,525
746,711,865	\$5,530,514.27	5,880,020	5,880,020
751,622,884	\$5,568,540.58	1,862,483	1,862,483
758,786,716	\$5,624,010.56	5,572,404	5,572,404
763,861,606	\$5,663,305.74	2,592,347	2,592,347
766,021,687	\$5,680,031.38		-
771,688,898	\$5,723,912.93	4,379,887	4,379,887
774,406,668	\$5,744,956.79		-
777,342,503	\$5,767,689.14	569,105	569,105
778,685,971	\$5,778,091.69		-
786,928,052	\$5,841,910.62	8,164,769	8,164,769

96,344,335

0 90,317,399

Total LPB from above

92 & 93 not included in securitization

billed Jun 1 - fs May

billed Jun 2 - fs May

billed May 2 - fs Apr

billed May 3 - fs Apr

per May revenue acct report variance

Rate Class LG

Cumulative This Remittance Period

			Period	
RRB <u>Charge/Kwh</u>	Gross <u>Amount</u>	Remittance (net of chargeoff)	<u>KWH</u>	Remittance (net of chargeoff)
\$0.00371	\$29,396.17	\$29,196.28	7,923,496	\$29,196.28
\$0.00371	\$21,727.80	\$21,580.05	13,780,045	\$50,776.32
\$0.00371	\$0.00	\$0.00	13,780,045	\$50,776.32
\$0.00371	\$42,377.62	\$42,089.46	25,202,585	\$92,865.78
\$0.00371	-\$3,212.41	-\$3,190.57	24,336,705	\$89,675.21
\$0.00371	\$40,527.93	\$40,252.34	35,260,675	\$129,927.55
\$0.00371	\$22,992.00	\$22,835.65	41,457,979	\$152,763.20
\$0.00371	\$15,027.86	\$14,925.67	45,508,614	\$167,688.87
\$0.00371	\$10,255.14	\$10,185.41	48,272,803	\$177,874.27
\$0.00371	\$8,385.16	\$8,328.14	50,532,954	\$186,202.41
\$0.00371	\$2,417.68	\$2,401.24	51,184,621	\$188,603.66
\$0.00371	\$20,165.99	\$20,028.86	56,620,197	\$208,632.52
\$0.00371	\$3,553.75	\$3,529.59	57,578,082	\$212,162.10
\$0.00371	\$1,762.40	\$1,750.41	58,053,122	\$213,912.52

\$0.00371	-\$2,080.22	-\$2,066.07	57,492,417	\$211,846.45
\$0.00371	\$7,933.65	\$7,879.70	59,630,868	\$219,726.15
\$0.00371	\$6,987.53	\$6,940.02	61,514,300	\$226,666.17
\$0.00371	\$55,677.41	\$55,298.80	76,521,687	\$281,964.97
\$0.00371	\$35,907.28	\$35,663.11	86,200,200	\$317,628.08
\$0.00371	\$9,810.60	\$9,743.89	88,844,567	\$327,371.97
\$0.00371	\$24,192.79	\$24,028.28	95,365,534	\$351,400.25
\$0.00371	\$25,688.73	\$25,514.05	102,289,720	\$376,914.30
\$0.00371	\$27,897.99	\$27,708.28	109,809,394	\$404,622.58
\$0.00371	\$3,840.84	\$3,814.72	110,844,660	\$408,437.30
\$0.00371	\$47,497.18	\$47,174.20	123,647,134	\$455,611.50
\$0.00371	\$16,852.69	\$16,738.09	128,189,637	\$472,349.59
\$0.00371	\$47,576.53	\$47,253.01	141,013,500	\$519,602.60
\$0.00371	\$21,819.83	\$21,671.46	146,894,856	\$541,274.05
\$0.00371	\$24,498.21	\$24,331.62	153,498,147	\$565,605.67
\$0.00371	\$12,477.09	\$12,392.25	156,861,244	\$577,997.92
\$0.00371	\$15,543.86	\$15,438.17	161,050,965	\$593,436.09
\$0.00371	\$6,074.95	\$6,033.64	162,688,419	\$599,469.73
\$0.00371	\$14,382.25	\$14,284.45	166,565,035	\$613,754.18
\$0.00371	\$4,054.79	\$4,027.22	167,657,971	\$617,781.40

\$0.00371	\$9,407.62	\$9,343.65	170,193,717	\$627,125.04
\$0.00371	\$0.00	\$0.00	170,193,717	\$627,125.04
\$0.00371	\$3,241.46	\$3,219.42	171,067,426	\$630,344.46
\$0.00371	\$5,583.81	\$5,545.84	172,572,495	\$635,890.30
\$0.00371	\$54,736.59	\$54,364.38	187,326,293	\$690,254.68
\$0.00371	\$26,171.79	\$25,993.82	194,380,684	\$716,248.50
\$0.00371	\$13,104.62	\$13,015.51	197,912,926	\$729,264.01
\$0.00371	\$31,928.92	\$31,711.80	206,519,104	\$760,975.81
\$0.00371	\$37,545.12	\$37,289.81	216,639,082	\$798,265.62
\$0.00371	\$17,241.79	\$17,124.55	221,286,466	\$815,390.17
\$0.00371	\$0.00	\$0.00	221,286,466	\$815,390.17
\$0.00371	\$45,508.85	\$45,199.39	233,553,002	\$860,589.56
\$0.00371	\$25,136.57	\$24,965.64	240,328,357	\$885,555.20
\$0.00371	\$49,347.68	\$49,012.11	253,629,618	\$934,567.31
\$0.00371	\$28,737.36	\$28,541.95	261,375,538	\$963,109.26
\$0.00371	\$7,765.81	\$7,713.00	263,468,748	\$970,822.27
\$0.00371	\$27,776.86	\$27,587.98	270,955,773	\$998,410.25
\$0.00371	\$7,489.31	\$7,438.38	272,974,455	\$1,005,848.63
\$0.00371	\$0.00	\$0.00	272,974,455	\$1,005,848.63
\$0.00371	\$15,029.83	\$14,927.63	277,025,623	\$1,020,776.26

\$0.00371	\$1,924.63	\$1,911.54	277,544,391	\$1,022,687.80
\$0.00371	\$1,489.15	\$1,479.02	277,945,779	\$1,024,166.82
\$0.00371	\$0.00	\$0.00	277,945,779	\$1,024,166.82
\$0.00371	\$4,791.33	\$4,758.75	279,237,243	\$1,028,925.57
\$0.00371	\$11,812.03	\$11,731.71	282,421,078	\$1,040,657.28
\$0.00371	\$11,249.87	\$11,173.37	285,453,389	\$1,051,830.66
\$0.00371	\$45,614.66	\$45,304.48	297,748,445	\$1,097,135.13
\$0.00371	\$15,032.29	\$14,930.07	301,800,276	\$1,112,065.21
\$0.00371	\$9,570.16	\$9,505.08	304,379,833	\$1,121,570.29
\$0.00371	\$46,578.45	\$46,261.72	316,934,671	\$1,167,832.00
\$0.00371	\$34,466.79	\$34,232.41	326,224,910	\$1,202,064.41
\$0.00371	\$21,881.94	\$21,733.14	332,123,006	\$1,223,797.55
\$0.00371	\$4,859.05	\$4,826.01	333,432,724	\$1,228,623.57
\$0.00371	\$52,560.36	\$52,202.95	347,599,938	\$1,280,826.52
\$0.00371	\$31,432.25	\$31,218.51	356,072,242	\$1,312,045.03
\$0.00371	\$39,463.37	\$39,195.02	366,709,270	\$1,351,240.05
\$0.00371	\$35,475.62	\$35,234.39	376,271,432	\$1,386,474.44
\$0.00371	\$13,974.12	\$13,879.09	380,038,040	\$1,400,353.53
\$0.00371	\$11,228.32	\$11,151.97	383,064,542	\$1,411,505.50
\$0.00371	\$2,547.56	\$2,530.24	383,751,216	\$1,414,035.74

\$0.00371	\$16,690.87	\$16,577.37	388,250,103	\$1,430,613.11
\$0.00371	\$0.00	\$0.00	388,250,103	\$1,430,613.11
\$0.00371	\$14,800.80	\$14,700.16	392,239,538	\$1,445,313.27
\$0.00371	\$3,733.80	\$3,708.41	393,245,952	\$1,449,021.68
\$0.00371	\$3,335.69	\$3,313.00	394,145,059	\$1,452,334.68
\$0.00371	\$7,129.65	\$7,081.17	396,066,798	\$1,459,415.85
\$0.00371	\$6,776.28	\$6,730.20	397,893,288	\$1,466,146.05
\$0.00371	\$21,534.64	\$21,388.21	403,697,774	\$1,487,534.26
\$0.00371	\$115,858.81	\$115,070.97	434,926,565	\$1,602,605.23
\$0.00371	\$19,634.63	\$19,501.12	440,218,919	\$1,622,106.35
\$0.00371	\$36,567.79	\$36,319.13	450,075,467	\$1,658,425.48
\$0.00371	\$30,103.46	\$29,898.76	458,189,607	\$1,688,324.24
\$0.00371	\$30,642.83	\$30,434.46	466,449,129	\$1,718,758.70
\$0.00371	\$3,753.83	\$3,728.31	467,460,944	\$1,722,487.01
\$0.00371	\$50,230.85	\$49,889.28	481,000,256	\$1,772,376.29
\$0.00371	\$28,399.41	\$28,206.29	488,655,083	\$1,800,582.58
\$0.00371	\$42,319.45	\$42,031.67	500,061,942	\$1,842,614.25
\$0.00371	\$36,464.71	\$36,216.75	509,890,706	\$1,878,831.00
\$0.00371	\$29,012.75	\$28,815.46	517,710,854	\$1,907,646.46
\$0.00371	\$12,207.73	\$12,124.72	521,001,348	\$1,919,771.18

\$0.00371	\$10,438.62	\$10,367.63	523,814,991	\$1,930,138.81
\$0.00371	\$2,652.96	\$2,634.92	524,530,075	\$1,932,773.73
\$0.00371	\$17,957.65	\$17,835.54	529,370,413	\$1,950,609.27
\$0.00371	\$6,205.41	\$6,163.21	531,043,030	\$1,956,772.48
\$0.00371	\$1,678.63	\$1,667.22	531,495,492	\$1,958,439.70
\$0.00371	\$0.00	\$0.00	531,495,492	\$1,958,439.70
\$0.00371	\$36,021.87	\$35,776.92	541,204,890	\$1,994,216.62
\$0.00371	\$56,207.07	\$55,824.86	556,355,043	\$2,050,041.48
\$0.00371	\$17,846.76	\$17,725.40	561,165,491	\$2,067,766.88
\$0.00371	\$3,453.50	\$3,430.02	562,096,354	\$2,071,196.90
\$0.00371	\$19,753.20	\$19,618.88	567,420,666	\$2,090,815.78
\$0.00371	\$16,402.28	\$16,290.75	571,841,767	\$2,107,106.53
\$0.00371	\$25,058.89	\$24,888.49	578,596,184	\$2,131,995.02
\$0.00371	\$8,858.08	\$8,797.84	580,983,806	\$2,140,792.86
\$0.00371	\$47,572.31	\$47,248.82	593,806,532	\$2,188,041.68
\$0.00371	\$26,262.28	\$26,083.70	600,885,314	\$2,214,125.38
\$0.00371	\$38,037.81	\$37,779.15	611,138,092	\$2,251,904.53
\$0.00371	\$27,118.33	\$26,933.93	618,447,615	\$2,278,838.46
\$0.00371	\$15,031.81	\$14,929.60	622,499,317	\$2,293,768.06
\$0.00371	\$8,582.77	\$8,524.40	624,812,731	\$2,302,292.46

\$0.00371	\$4,799.06	\$4,766.42	626,106,277	\$2,307,058.88
\$0.00371	\$6,085.49	\$6,044.11	627,746,571	\$2,313,102.99
\$0.00371	\$16,313.08	\$16,202.15	632,143,628	\$2,329,305.14
\$0.00371	\$6.17	\$6.12	632,145,290	\$2,329,311.26
\$0.00371	\$1,611.45	\$1,600.49	632,579,642	\$2,330,911.75
\$0.00371	\$1,804.74	\$1,792.46	633,066,094	\$2,332,704.21
\$0.00371	\$3,990.26	\$3,963.13	634,141,637	\$2,336,667.34
\$0.00371	\$0.00	\$0.00	634,141,637	\$2,336,667.34
\$0.00371	\$3,560.06	\$3,535.85	635,101,221	\$2,340,203.19
\$0.00371	\$84,221.60	\$83,648.90	657,802,462	\$2,423,852.09
\$0.00371	\$22,860.51	\$22,705.06	663,964,325	\$2,446,557.15
\$0.00371	\$33,383.82	\$33,156.81	672,962,659	\$2,479,713.96
\$0.00371	\$50,195.02	\$49,853.70	686,492,315	\$2,529,567.66
\$0.00371	\$1,099.65	\$1,092.17	686,788,716	\$2,530,659.83
\$0.00371	\$36,616.89	\$36,367.90	696,658,499	\$2,567,027.73
\$0.00371	\$27,142.41	\$26,957.84	703,974,513	\$2,593,985.57
\$0.00371	\$41,356.95	\$41,075.73	715,121,940	\$2,635,061.30
\$0.00371	\$16,289.32	\$16,178.55	719,512,592	\$2,651,239.85
\$0.00371	\$22,414.01	\$22,261.60	725,554,105	\$2,673,501.45
\$0.00371	\$9,244.12	\$9,181.26	728,045,782	\$2,682,682.71

\$0.00371	\$4,081.32	\$4,053.57	729,145,869	\$2,686,736.28
\$0.00371	\$8,666.49	\$8,607.56	731,481,850	\$2,695,343.84
\$0.00371	\$13,930.41	\$13,835.68	735,236,677	\$2,709,179.52
\$0.00371	\$0.00	\$0.00	735,236,677	\$2,709,179.52
\$0.00371	\$398.88	\$396.16	735,344,191	\$2,709,575.68
\$0.00371	\$1,839.83	\$1,827.32	735,840,101	\$2,711,403.00
\$0.00371	\$0.00	\$0.00	735,840,101	\$2,711,403.00
\$0.00371	\$3,810.98	\$3,785.07	736,867,320	\$2,715,188.07
\$0.00371	\$4,140.92	\$4,112.76	737,983,471	\$2,719,300.83
\$0.00371	\$62,661.90	\$62,235.80	16,890,001	\$62,235.80
\$0.00371	\$34,651.31	\$34,415.68	26,229,976	\$96,651.48
\$0.00371	\$27,985.69	\$27,795.39	33,773,290	\$124,446.87
\$0.00371	\$16,805.99	\$16,691.71	38,303,206	\$141,138.58
\$0.00371	\$17,972.68	\$17,850.47	43,147,595	\$158,989.05
\$0.00371	\$203.67	\$202.29	43,202,493	\$159,191.34
\$0.00371	\$54,541.17	\$54,170.29	57,903,617	\$213,361.63
\$0.00371	\$27,374.93	\$27,188.78	65,282,303	\$240,550.41
\$0.00371	\$31,897.80	\$31,680.89	73,880,092	\$272,231.30
\$0.00371	\$34,178.04	\$33,945.63	83,092,501	\$306,176.93
\$0.00371	\$18,534.63	\$18,408.60	88,088,359	\$324,585.53

\$0.00371	\$9,144.89	\$9,082.71	90,553,290	\$333,668.24
\$0.00371	\$1,774.75	\$1,762.68	91,031,658	\$335,430.92
\$0.00371	\$4,526.57	\$4,495.79	92,251,759	\$339,926.71
\$0.00371	\$23,441.43	\$23,282.03	98,570,204	\$363,208.74
\$0.00371	\$84.28	\$83.70	98,592,920	\$363,292.44
\$0.00371	-\$84.28	-\$83.70	98,570,204	\$363,208.74
\$0.00371	\$4,442.03	\$4,411.82	99,767,516	\$367,620.56
\$0.00371	\$0.00	\$0.00	99,767,516	\$367,620.56
\$0.00371	\$25,733.65	\$25,558.66	106,703,809	\$393,179.22
\$0.00371	\$42,020.15	\$41,734.41	118,029,995	\$434,913.63
\$0.00371	\$23,512.76	\$23,352.87	124,367,665	\$458,266.50
\$0.00371	\$2,714.06	\$2,695.60	125,099,217	\$460,962.10
\$0.00371	\$29,098.59	\$28,900.72	132,942,502	\$489,862.82
\$0.00371	\$13,697.15	\$13,604.01	136,634,457	\$503,466.83
\$0.00371	\$19,500.84	\$19,368.23	141,890,747	\$522,835.06
\$0.00371	\$0.00	\$0.00	141,890,747	\$522,835.06
\$0.00371	\$43,678.65	\$43,381.64	153,663,969	\$566,216.70
\$0.00371	\$20,324.33	\$20,186.12	159,142,225	\$586,402.82
\$0.00371	\$40,605.89	\$40,329.77	170,087,209	\$626,732.59
\$0.00371	\$22,900.39	\$22,744.66	176,259,820	\$649,477.25

\$0.00371	\$13,866.93	\$13,772.63	179,997,536	\$663,249.88
\$0.00371	\$7,932.04	\$7,878.10	182,135,551	\$671,127.98
\$0.00371	\$0.00	\$0.00	182,135,551	\$671,127.98
\$0.00371	\$6,815.26	\$6,768.91	183,972,547	\$677,896.89
\$0.00371	\$14,546.66	\$14,447.74	187,893,479	\$692,344.63
\$0.00371	\$105.82	\$105.10	187,922,003	\$692,449.73
\$0.00371	\$18,505.85	\$18,380.01	192,910,103	\$710,829.74
\$0.00371	\$0.00	\$0.00	192,910,103	\$710,829.74
\$0.00371	\$24,288.78	\$24,123.62	199,456,944	\$734,953.36
\$0.00371	-\$817.68	-\$812.12	199,236,546	\$734,141.24
\$0.00371	\$5,063.94	\$5,029.51	200,601,490	\$739,170.75
\$0.00258	\$42,772.64	\$42,516.00	217,180,031	\$781,686.75
\$0.00258	\$7,305.61	\$7,261.77	220,011,661	\$788,948.52
\$0.00258	\$19,034.48	\$18,920.27	227,389,367	\$807,868.79
\$0.00258	\$9,022.67	\$8,968.53	230,886,526	\$816,837.32
\$0.00258	\$12,051.30	\$11,978.99	235,557,571	\$828,816.31
\$0.00258	\$0.00	\$0.00	235,557,571	\$828,816.31
\$0.00258	\$28,541.09	\$28,369.85	246,620,010	\$857,186.16
\$0.00258	\$20,742.18	\$20,617.73	254,659,616	\$877,803.89
\$0.00258	\$24,470.42	\$24,323.60	264,144,274	\$902,127.49

\$0.00258	\$13,549.50	\$13,468.20	269,396,017	\$915,595.69
\$0.00258	\$7,764.29	\$7,717.71	272,405,433	\$923,313.40
\$0.00258	\$8,209.85	\$8,160.59	275,587,544	\$931,473.99
\$0.00258	\$1,454.06	\$1,445.34	276,151,133	\$932,919.33
\$0.00258	\$5,594.51	\$5,560.94	278,319,548	\$938,480.27
\$0.00258	\$10,014.05	\$9,953.96	282,200,962	\$948,434.23
\$0.00258	\$0.00	\$0.00	282,200,962	\$948,434.23
\$0.00258	\$7,910.66	\$7,863.20	285,267,109	\$956,297.43
\$0.00258	\$0.00	\$0.00	285,267,109	\$956,297.43
\$0.00258	\$18,494.11	\$18,383.14	292,435,367	\$974,680.57
\$0.00258	\$33,148.68	\$32,949.79	305,283,693	\$1,007,630.36
\$0.00258	\$15,970.11	\$15,874.29	311,473,657	\$1,023,504.65
\$0.00258	\$1,968.55	\$1,956.74	312,236,661	\$1,025,461.39
\$0.00258	\$15,733.41	\$15,639.00	318,334,880	\$1,041,100.39
\$0.00258	\$8,982.58	\$8,928.69	321,816,502	\$1,050,029.08
\$0.00258	\$11,674.76	\$11,604.71	326,341,601	\$1,061,633.79
\$0.00258	\$5,503.04	\$5,470.02	328,474,563	\$1,067,103.81
\$0.00258	\$26,174.63	\$26,017.59	338,619,770	\$1,093,121.40
\$0.00258	\$15,588.90	\$15,495.37	344,661,980	\$1,108,616.77
\$0.00258	\$24,582.71	\$24,435.22	354,190,164	\$1,133,051.99

\$0.00258	\$14,102.68	\$14,018.07	359,656,320	\$1,147,070.06
\$0.00258	\$10,161.62	\$10,100.65	363,594,932	\$1,157,170.71
\$0.00258	\$10,902.22	\$10,836.81	367,820,600	\$1,168,007.52
\$0.00258	\$5,212.11	\$5,180.84	369,840,798	\$1,173,188.36
\$0.00258	\$1,385.01	\$1,376.70	370,377,623	\$1,174,565.06
\$0.00258	\$9,148.04	\$9,093.15	373,923,373	\$1,183,658.21
\$0.00258	\$1,493.86	\$1,484.90	374,502,389	\$1,185,143.11
\$0.00258	\$1,199.99	\$1,192.79	374,967,501	\$1,186,335.90
\$0.00258	\$0.00	\$0.00	374,967,501	\$1,186,335.90
\$0.00258	\$14,886.54	\$14,797.22	380,737,478	\$1,201,133.12
\$0.00258	\$4,235.84	\$4,210.42	382,379,275	\$1,205,343.54
\$0.00258	\$45,838.55	\$45,563.51	400,146,153	\$1,250,907.05
\$0.00258	\$13,174.17	\$13,095.12	405,252,419	\$1,264,002.17
\$0.00258	\$4,822.62	\$4,793.68	407,121,651	\$1,268,795.85
\$0.00258	\$16,496.23	\$16,397.25	413,515,537	\$1,285,193.10
\$0.00258	\$10,087.21	\$10,026.68	417,425,307	\$1,295,219.78
\$0.00258	\$12,092.98	\$12,020.43	422,112,510	\$1,307,240.21
\$0.00258	\$0.00	\$0.00	422,112,510	\$1,307,240.21
\$0.00258	\$21,871.16	\$21,739.94	430,589,705	\$1,328,980.15
\$0.00258	\$19,198.17	\$19,082.98	438,030,856	\$1,348,063.13

\$0.00258	\$24,886.23	\$24,736.92	447,676,683	\$1,372,800.05
\$0.00258	\$1,250.17	\$1,242.67	448,161,246	\$1,374,042.72
\$0.00258	\$14,380.55	\$14,294.27	453,735,103	\$1,388,336.99
\$0.00258	\$10,298.97	\$10,237.18	457,726,952	\$1,398,574.17
\$0.00258	\$10,219.63	\$10,158.31	461,688,048	\$1,408,732.48
\$0.00258	\$1,616.09	\$1,606.39	462,314,438	\$1,410,338.87
\$0.00258	\$1,705.45	\$1,695.22	462,975,466	\$1,412,034.09
\$0.00258	\$1,813.86	\$1,802.98	463,678,514	\$1,413,837.07
\$0.00258	\$13,091.70	\$13,013.15	468,752,815	\$1,426,850.22
\$0.00258	\$0.00	\$0.00	468,752,815	\$1,426,850.22
\$0.00258	\$3,106.67	\$3,088.03	469,956,952	\$1,429,938.25
\$0.00258	\$0.00	\$0.00	469,956,952	\$1,429,938.25
\$0.00258	\$18,750.31	\$18,637.81	477,224,513	\$1,448,576.06
\$0.00258	\$5,504.99	\$5,471.96	479,358,229	\$1,454,048.02
\$0.00258	\$32,473.39	\$32,278.55	491,944,814	\$1,486,326.57
\$0.00258	\$10,742.84	\$10,678.39	496,108,707	\$1,497,004.96
\$0.00258	\$6,516.99	\$6,477.89	498,634,671	\$1,503,482.85
\$0.00258	\$22,102.90	\$21,970.28	507,201,685	\$1,525,453.13
\$0.00258	\$14,849.71	\$14,760.61	512,957,385	\$1,540,213.74
\$0.00258	\$12,176.79	\$12,103.73	517,677,070	\$1,552,317.47

\$0.00258	\$0.00	\$0.00	517,677,070	\$1,552,317.47
\$0.00258	\$33,260.47	\$33,060.91	530,568,726	\$1,585,378.38
\$0.00258	\$17,839.01	\$17,731.98	537,483,072	\$1,603,110.36
\$0.00258	\$28,372.85	\$28,202.61	548,480,300	\$1,631,312.97
\$0.00258	\$15,318.46	\$15,226.55	554,417,687	\$1,646,539.52
\$0.00258	\$9,309.33	\$9,253.47	558,025,954	\$1,655,792.99
\$0.00258	\$10,395.68	\$10,333.31	562,055,287	\$1,666,126.30
\$0.00258	\$6,454.31	\$6,415.58	564,556,956	\$1,672,541.88
\$0.00258	\$6,188.91	\$6,151.78	566,955,760	\$1,678,693.66
\$0.00258	\$9,616.70	\$9,559.00	570,683,163	\$1,688,252.66
\$0.00258	\$0.00	\$0.00	570,683,163	\$1,688,252.66
\$0.00258	\$1,246.18	\$1,238.70	571,166,178	\$1,689,491.36
\$0.00258	\$348.44	\$346.35	571,301,232	\$1,689,837.71
\$0.00258	\$19,041.97	\$18,927.72	578,681,842	\$1,708,765.43
\$0.00258	\$3,389.89	\$3,369.55	1,313,911	\$3,369.55
\$0.00258	\$39,596.21	\$39,358.63	16,661,280	\$42,728.18
\$0.00258	\$10,370.30	\$10,308.08	20,680,778	\$53,036.26
\$0.00258	\$5,163.71	\$5,132.73	22,682,215	\$58,168.99
\$0.00258	\$21,528.27	\$21,399.10	31,026,507	\$79,568.09
\$0.00258	\$10,525.28	\$10,462.12	35,106,071	\$90,030.21

\$0.00258	\$12,734.16	\$12,657.75	40,041,791	\$102,687.96
\$0.00258	\$0.00	\$0.00	40,041,791	\$102,687.96
\$0.00258	\$28,149.18	\$27,980.28	50,952,325	\$130,668.24
\$0.00258	\$17,743.80	\$17,637.33	57,829,765	\$148,305.57
\$0.00258	\$29,834.04	\$29,655.03	69,393,346	\$177,960.60
\$0.00258	\$14,794.84	\$14,706.07	75,127,779	\$192,666.67
\$0.00258	\$10,065.21	\$10,004.82	79,029,023	\$202,671.49
\$0.00258	\$7,024.69	\$6,982.54	81,751,772	\$209,654.03
\$0.00258	\$3,060.75	\$3,042.39	82,938,110	\$212,696.42
\$0.00258	\$1,812.25	\$1,801.37	83,640,531	\$214,497.79
\$0.00258	\$12,656.77	\$12,580.83	88,546,257	\$227,078.62
\$0.00258	\$2,225.05	\$2,211.70	89,408,681	\$229,290.32
\$0.00258	\$1,231.46	\$1,224.08	89,885,993	\$230,514.40
\$0.00258	\$6,080.28	\$6,043.80	92,242,691	\$236,558.20
\$0.00258	\$19,373.64	\$19,257.40	99,751,854	\$255,815.60
\$0.00258	\$6,023.21	\$5,987.07	102,086,431	\$261,802.67
\$0.00258	\$32,795.96	\$32,599.18	114,798,042	\$294,401.85
\$0.00258	\$10,835.33	\$10,770.32	118,997,783	\$305,172.17
\$0.00258	\$1,920.74	\$1,909.22	119,742,256	\$307,081.39
\$0.00258	\$20,315.17	\$20,193.28	127,616,352	\$327,274.67

\$0.00258	\$16,991.98	\$16,890.03	134,202,390	\$344,164.70
\$0.00258	\$15,152.99	\$15,062.07	140,075,641	\$359,226.77
\$0.00258	\$3,809.49	\$3,786.63	141,552,187	\$363,013.40
\$0.00258	\$34,508.46	\$34,301.41	154,927,559	\$397,314.81
\$0.00258	\$16,438.19	\$16,339.56	161,298,952	\$413,654.37
\$0.00258	\$29,113.22	\$28,938.54	172,583,145	\$442,592.91
\$0.00258	\$13,737.32	\$13,654.90	177,907,689	\$456,247.81
\$0.00258	\$11,944.80	\$11,873.13	182,537,456	\$468,120.94
\$0.00258	\$6,894.97	\$6,853.60	185,209,926	\$474,974.54
\$0.00258	\$3,420.28	\$3,399.76	186,535,616	\$478,374.30
\$0.00258	\$7,321.93	\$7,277.99	189,373,572	\$485,652.29
\$0.00258	\$8,323.52	\$8,273.58	192,599,744	\$493,925.87
\$0.00258	\$1,099.67	\$1,093.08	193,025,974	\$495,018.95
\$0.00258	\$1,039.97	\$1,033.73	193,429,063	\$496,052.68
\$0.00258	\$0.00	\$0.00	193,429,063	\$496,052.68
\$0.00258	\$18,024.38	\$17,916.24	200,415,258	\$513,968.92
\$0.00258	\$1,968.27	\$1,956.46	201,178,153	\$515,925.38
\$0.00258	\$43,973.41	\$43,709.57	218,222,109	\$559,634.95
\$0.00258	\$3,692.85	\$3,670.69	219,653,446	\$563,305.64
\$0.00258	\$12,168.00	\$12,094.99	224,369,726	\$575,400.63

\$0.00258	\$784.24	\$779.53	224,673,694	\$576,180.16
\$0.00258	\$26,908.04	\$26,746.59	235,103,168	\$602,926.75
\$0.00258	\$12,098.05	\$12,025.46	239,792,335	\$614,952.21
\$0.00258	\$14,832.12	\$14,743.13	245,541,218	\$629,695.34
\$0.00258	\$2,685.61	\$2,669.50	246,582,154	\$632,364.84
\$0.00258	\$33,012.48	\$32,814.40	259,377,688	\$665,179.24
\$0.00258	\$19,152.73	\$19,037.81	266,801,227	\$684,217.05
\$0.00258	\$30,321.26	\$30,139.33	278,553,653	\$714,356.38
\$0.00258	\$15,340.59	\$15,248.55	284,499,619	\$729,604.93
\$0.00258	\$12,306.77	\$12,232.93	289,269,686	\$741,837.86
\$0.00258	\$6,711.19	\$6,670.92	291,870,922	\$748,508.78
\$0.00258	\$9,069.24	\$9,014.83	295,386,132	\$757,523.61
\$0.00258	\$10,297.60	\$10,235.81	299,377,449	\$767,759.42
\$0.00258	\$10,541.55	\$10,478.30	303,463,321	\$778,237.72
\$0.00258	\$0.00	\$0.00	303,463,321	\$778,237.72
\$0.00258	\$5,203.11	\$5,171.89	305,480,030	\$783,409.61
\$0.00258	\$0.00	\$0.00	305,480,030	\$783,409.61
\$0.00258	\$22,604.32	\$22,468.69	314,241,394	\$805,878.30
\$0.00258	\$3,933.56	\$3,909.95	315,766,028	\$809,788.25
\$0.00258	\$51,444.41	\$51,135.74	335,705,721	\$860,923.99

\$0.00258	\$13,517.21	\$13,436.10	340,944,949	\$874,360.09
\$0.00258	\$950.00	\$944.30	341,313,166	\$875,304.39
\$0.00258	\$24,158.83	\$24,013.87	350,677,052	\$899,318.26
\$0.00258	\$12,028.19	\$11,956.02	355,339,141	\$911,274.28
\$0.00258	\$14,733.92	\$14,645.52	361,049,964	\$925,919.80
\$0.00258	\$0.00	\$0.00	361,049,964	\$925,919.80
\$0.00258	\$38,703.00	\$38,470.79	376,051,128	\$964,390.59
\$0.00258	\$19,357.81	\$19,241.67	383,554,157	\$983,632.26
\$0.00258	\$29,266.17	\$29,090.57	394,897,634	\$1,012,722.83
\$0.00258	\$15,051.47	\$14,961.17	400,731,539	\$1,027,684.00
\$0.00258	\$9,098.07	\$9,043.48	404,257,923	\$1,036,727.48
\$0.00258	\$9,795.92	\$9,737.15	408,054,793	\$1,046,464.63
\$0.00258	\$3,071.18	\$3,052.76	409,245,174	\$1,049,517.39
\$0.00258	-\$641.44	-\$637.59	408,996,554	\$1,048,879.80
\$0.00258	\$13,514.69	\$13,433.60	414,234,807	\$1,062,313.40
\$0.00258	\$3,527.66	\$3,506.49	415,602,117	\$1,065,819.89
\$0.00258	\$1,306.97	\$1,299.13	416,108,695	\$1,067,119.02
\$0.00258	-\$3,365.70	-\$3,345.51	414,804,159	\$1,063,773.51
\$0.00258	\$24,492.27	\$24,345.31	424,297,285	\$1,088,118.82
\$0.00258	\$43,231.16	\$42,971.77	441,053,548	\$1,131,090.59

\$0.00258	\$14,476.48	\$14,389.62	446,664,586	\$1,145,480.21
\$0.00258	\$1,930.06	\$1,918.48	447,412,670	\$1,147,398.69
\$0.00258	\$21,829.67	\$21,698.69	455,873,781	\$1,169,097.38
\$0.00258	\$10,187.17	\$10,126.05	459,822,296	\$1,179,223.43
\$0.00258	\$12,654.80	\$12,578.88	464,727,259	\$1,191,802.31
\$0.00258	\$265.06	\$263.47	464,829,997	\$1,192,065.78
\$0.00258	\$31,531.31	\$31,342.12	477,051,436	\$1,223,407.90
\$0.00258	\$16,684.09	\$16,583.99	483,518,139	\$1,239,991.89
\$0.00258	\$25,703.26	\$25,549.04	493,480,642	\$1,265,540.93
\$0.00258	\$13,523.36	\$13,442.22	498,722,254	\$1,278,983.15
\$0.00258	\$6,117.53	\$6,080.83	501,093,390	\$1,285,063.98
\$0.00258	\$11,271.00	\$11,203.38	505,461,996	\$1,296,267.36
\$0.00258	\$1,737.75	\$1,727.32	506,135,543	\$1,297,994.68
\$0.00258	\$4,515.93	\$4,488.84	507,885,905	\$1,302,483.52
\$0.00258	\$16,026.60	\$15,930.44	514,097,767	\$1,318,413.96
\$0.00258	\$368.33	\$366.12	514,240,531	\$1,318,780.08
\$0.00258	\$1,146.57	\$1,139.69	514,684,938	\$1,319,919.77
\$0.00258	\$0.00	\$0.00	514,684,938	\$1,319,919.77
\$0.00258	\$15,249.33	\$15,157.84	520,595,532	\$1,335,077.61
\$0.00258	\$0.00	\$0.00	520,595,532	\$1,335,077.61

\$0.00258	\$3,408.52	\$3,388.06	521,916,662	\$1,338,465.67
\$0.00258	\$52,054.94	\$51,742.61	542,092,996	\$1,390,208.28
\$0.00258	\$20,338.10	\$20,216.07	549,975,979	\$1,410,424.35
\$0.00258	\$9,852.10	\$9,792.99	553,794,623	\$1,420,217.34
\$0.00258	\$8,326.14	\$8,276.18	557,021,809	\$1,428,493.52
\$0.00258	\$78.88	\$78.41	557,052,383	\$1,428,571.93
\$0.00258	\$35,474.04	\$35,261.20	570,802,012	\$1,463,833.13
\$0.00258	\$15,133.36	\$15,042.56	576,667,655	\$1,478,875.69
\$0.00258	\$29,489.41	\$29,312.47	588,097,657	\$1,508,188.16
\$0.00258	\$13,232.62	\$13,153.23	593,226,581	\$1,521,341.39
\$0.00258	\$7,725.89	\$7,679.54	596,221,113	\$1,529,020.93
\$0.00258	\$5,954.06	\$5,918.34	598,528,889	\$1,534,939.27
\$0.00258	\$9,993.33	\$9,933.37	602,402,273	\$1,544,872.64
\$0.00258	\$1,471.75	\$1,462.92	602,972,720	\$1,546,335.56
\$0.00258	\$14,982.03	\$14,892.14	608,779,708	\$1,561,227.70
\$0.00258	\$3,135.86	\$3,117.05	609,995,158	\$1,564,344.75
\$0.00258	\$1,189.13	\$1,182.00	610,456,063	\$1,565,526.75
\$0.00258	\$0.00	\$0.00	610,456,063	\$1,565,526.75
\$0.00258	\$14,859.47	\$14,770.31	616,215,548	\$1,580,297.06
\$0.00258	\$0.00	\$0.00	616,215,548	\$1,580,297.06

\$0.00258	\$32,806.02	\$32,609.19	628,931,061	\$1,612,906.25
\$0.00258	\$16,203.96	\$16,106.74	6,280,605	\$16,106.74
\$0.00258	\$116.59	\$115.89	6,325,795	\$16,222.63
\$0.00258	\$20,451.04	\$20,328.33	14,252,554	\$36,550.96
\$0.00258	\$9,627.74	\$9,569.98	17,984,238	\$46,120.94
\$0.00258	\$17,360.86	\$17,256.70	24,713,255	\$63,377.64
\$0.00258	\$0.00	\$0.00	24,713,255	\$63,377.64
\$0.00258	\$34,855.29	\$34,646.15	38,223,056	\$98,023.79
\$0.00258	\$15,207.03	\$15,115.79	44,117,255	\$113,139.58
\$0.00258	\$26,839.84	\$26,678.80	54,520,292	\$139,818.38
\$0.00258	\$12,286.54	\$12,212.82	59,282,518	\$152,031.20
\$0.00258	\$9,547.34	\$9,490.05	62,983,037	\$161,521.25
\$0.00258	\$5,903.30	\$5,867.88	65,271,138	\$167,389.13
\$0.00258	\$13,484.58	\$13,403.68	70,497,721	\$180,792.81
\$0.00258	\$1,406.19	\$1,397.75	71,042,755	\$182,190.56
\$0.00258	\$12,343.28	\$12,269.22	75,826,971	\$194,459.78
\$0.00258	\$0.00	\$0.00	75,826,971	\$194,459.78
\$0.00258	\$611.49	\$607.82	76,063,983	\$195,067.60
\$0.00258	\$2,803.13	\$2,786.32	77,150,469	\$197,853.92
\$0.00258	\$0.00	\$0.00	77,150,469	\$197,853.92

\$0.00258	\$19,628.37	\$19,510.60	84,758,365	\$217,364.52
\$0.00258	\$36,743.86	\$36,523.40	99,000,172	\$253,887.92
\$0.00258	\$11,490.70	\$11,421.75	103,453,930	\$265,309.67
\$0.00258	\$0.00	\$0.00	103,453,930	\$265,309.67
\$0.00258	\$36,053.09	\$35,836.77	117,427,997	\$301,146.44
\$0.00258	\$8,927.62	\$8,874.05	120,888,313	\$310,020.49
\$0.00258	\$10,239.20	\$10,177.77	124,856,997	\$320,198.26
\$0.00258	\$5,151.06	\$5,120.15	126,853,532	\$325,318.41
\$0.00258	\$27,839.55	\$27,672.51	137,644,054	\$352,990.92
\$0.00258	\$14,775.39	\$14,686.74	143,370,951	\$367,677.66
\$0.00258	\$25,115.67	\$24,964.97	153,105,705	\$392,642.63
\$0.00258	\$10,389.90	\$10,327.56	157,132,797	\$402,970.19
\$0.00258	\$6,085.60	\$6,049.09	159,491,558	\$409,019.28
\$0.00258	\$0.00	\$0.00	159,491,558	\$409,019.28
\$0.00258	\$16,366.81	\$16,268.60	165,835,281	\$425,287.88
\$0.00258	\$6,268.63	\$6,231.02	168,264,982	\$431,518.90
\$0.00258	\$10,532.38	\$10,469.19	172,347,300	\$441,988.09
\$0.00258	\$0.00	\$0.00	172,347,300	\$441,988.09
\$0.00258	\$1,206.39	\$1,199.15	172,814,894	\$443,187.24
\$0.00258	\$591.83	\$588.28	173,044,286	\$443,775.52

\$0.00258	\$17,040.17	\$16,937.93	179,649,002	\$460,713.45
\$0.00258	\$3,955.29	\$3,931.56	181,182,062	\$464,645.01
\$0.00258	\$0.00	\$0.00	181,182,062	\$464,645.01
\$0.00293	\$55,494.01	\$55,083.36	200,121,998	\$519,728.37
\$0.00293	\$2,818.45	\$2,797.60	201,083,927	\$522,525.97
\$0.00293	\$17,787.59	\$17,655.96	207,154,776	\$540,181.93
\$0.00293	\$24,593.10	\$24,411.12	215,548,327	\$564,593.05
\$0.00293	\$13,413.83	\$13,314.57	220,126,427	\$577,907.62
\$0.00293	\$0.00	\$0.00	220,126,427	\$577,907.62
\$0.00293	\$29,417.76	\$29,200.07	230,166,619	\$607,107.69
\$0.00293	\$16,537.74	\$16,415.36	235,810,900	\$623,523.05
\$0.00293	\$27,384.86	\$27,182.21	245,157,269	\$650,705.26
\$0.00293	\$19,314.30	\$19,171.37	251,749,180	\$669,876.63
\$0.00293	\$12,482.10	\$12,389.73	256,009,281	\$682,266.36
\$0.00293	\$6,291.16	\$6,244.60	258,156,434	\$688,510.96
\$0.00293	\$19,592.95	\$19,447.97	264,843,449	\$707,958.93
\$0.00293	\$5,245.58	\$5,206.76	266,633,749	\$713,165.69
\$0.00293	\$11,626.24	\$11,540.21	270,601,750	\$724,705.90
\$0.00293	\$727.95	\$722.57	270,850,198	\$725,428.47
\$0.00293	\$1,462.37	\$1,451.55	271,349,302	\$726,880.02

\$0.00293	\$0.00	\$0.00	271,349,302	\$726,880.02
\$0.00293	\$20,655.94	\$20,503.08	278,399,110	\$747,383.10
\$0.00293	\$43,302.44	\$42,982.00	293,178,099	\$790,365.10
\$0.00293	\$12,948.67	\$12,852.85	297,597,442	\$803,217.95
\$0.00293	\$180.64	\$179.31	297,659,095	\$803,397.26
\$0.00293	\$17,460.11	\$17,330.91	303,618,178	\$820,728.17
\$0.00293	\$11,098.71	\$11,016.58	307,406,134	\$831,744.75
\$0.00293	\$14,301.71	\$14,195.88	312,287,265	\$845,940.63
\$0.00293	\$3,381.81	\$3,356.78	313,441,465	\$849,297.41
\$0.00293	\$29,293.47	\$29,076.69	323,439,235	\$878,374.10
\$0.00293	\$16,531.13	\$16,408.80	329,081,260	\$894,782.90
\$0.00293	\$27,068.18	\$26,867.88	338,319,548	\$921,650.78
\$0.00293	\$14,651.50	\$14,543.08	343,320,060	\$936,193.86
\$0.00293	\$14,491.58	\$14,384.34	348,265,991	\$950,578.20
\$0.00293	\$6,857.81	\$6,807.06	350,606,539	\$957,385.26
\$0.00293	\$6,080.38	\$6,035.39	352,681,755	\$963,420.65
\$0.00293	\$7,000.44	\$6,948.64	355,070,985	\$970,369.29
\$0.00293	\$13,474.47	\$13,374.76	359,669,779	\$983,744.05
\$0.00293	\$0.00	\$0.00	359,669,779	\$983,744.05
\$0.00293	\$1,302.89	\$1,293.25	360,114,452	\$985,037.30

\$0.00293	-\$79.21	-\$78.62	360,087,419	\$984,958.68
\$0.00293	\$19,432.80	\$19,289.00	366,719,775	\$1,004,247.68
\$0.00293	\$0.00	\$0.00	366,719,775	\$1,004,247.68
\$0.00293	\$0.00	\$0.00	366,719,775	\$1,004,247.68
\$0.00293	\$56,934.83	\$56,513.52	386,151,459	\$1,060,761.20
\$0.00293	-\$2,548.19	-\$2,529.34	385,281,768	\$1,058,231.86
\$0.00293	\$14,218.54	\$14,113.32	390,134,512	\$1,072,345.18
\$0.00293	\$12,939.58	\$12,843.83	394,550,752	\$1,085,189.01
\$0.00293	\$12,568.94	\$12,475.93	398,840,491	\$1,097,664.94
\$0.00293	\$3,531.69	\$3,505.55	400,045,845	\$1,101,170.49
\$0.00293	\$34,460.52	\$34,205.51	411,807,113	\$1,135,376.00
\$0.00293	\$1,795.14	\$1,781.85	412,419,788	\$1,137,157.85
\$0.00293	\$14,825.89	\$14,716.18	417,479,818	\$1,151,874.03
\$0.00293	\$29,685.10	\$29,465.43	427,611,252	\$1,181,339.46
\$0.00293	\$14,855.07	\$14,745.14	432,681,242	\$1,196,084.60
\$0.00293	\$9,077.01	\$9,009.84	435,779,196	\$1,205,094.44
\$0.00293	\$12,678.72	\$12,584.90	440,106,404	\$1,217,679.34
\$0.00293	\$3,536.28	\$3,510.11	441,313,325	\$1,221,189.45
\$0.00293	\$5,832.10	\$5,788.94	443,303,802	\$1,226,978.39
\$0.00293	\$1,773.94	\$1,760.81	443,909,242	\$1,228,739.20

\$0.00293	\$11,381.31	\$11,297.09	447,793,649	\$1,240,036.29
\$0.00293	\$2,462.32	\$2,444.10	448,634,031	\$1,242,480.39
\$0.00293	\$1,518.57	\$1,507.33	449,152,315	\$1,243,987.72
\$0.00293	\$0.00	\$0.00	449,152,315	\$1,243,987.72
\$0.00293	\$19,103.13	\$18,961.77	455,672,156	\$1,262,949.49
\$0.00293	\$0.00	\$0.00	455,672,156	\$1,262,949.49
\$0.00293	\$66,283.27	\$65,792.78	478,294,433	\$1,328,742.27
\$0.00293	\$16,487.91	\$16,365.90	483,921,706	\$1,345,108.17
\$0.00293	\$187.80	\$186.41	483,985,801	\$1,345,294.58
\$0.00293	\$13,423.84	\$13,324.51	488,567,318	\$1,358,619.09
\$0.00293	\$11,389.43	\$11,305.14	492,454,494	\$1,369,924.23
\$0.00293	\$12,386.79	\$12,295.13	496,682,068	\$1,382,219.36
\$0.00293	\$0.00	\$0.00	496,682,068	\$1,382,219.36
\$0.00293	\$30,460.79	\$30,235.38	507,078,243	\$1,412,454.74
\$0.00293	\$15,622.13	\$15,506.53	512,410,028	\$1,427,961.27
\$0.00293	\$30,516.19	\$30,290.37	522,825,111	\$1,458,251.64
\$0.00293	\$15,752.42	\$15,635.85	528,201,363	\$1,473,887.49
\$0.00293	\$7,566.58	\$7,510.59	530,783,814	\$1,481,398.08
\$0.00293	\$10,312.35	\$10,236.04	534,303,387	\$1,491,634.12
\$0.00293	\$5,697.82	\$5,655.65	536,248,035	\$1,497,289.77

\$0.00293	\$3,068.61	\$3,045.90	537,295,341	\$1,500,335.67	
\$0.00293	\$10,532.57	\$10,454.63	540,890,074	\$1,510,790.30	
\$0.00293	\$2,255.14	\$2,238.45	541,659,745	\$1,513,028.75	
\$0.00293	\$1,355.74	\$1,345.71	542,122,456	\$1,514,374.46	
\$0.00293	\$0.00	\$0.00	542,122,456	\$1,514,374.46	
\$0.00293	\$20,155.59	\$20,006.44	549,001,497	\$1,534,380.90	
\$0.00293	\$8,084.19	\$8,024.36	551,760,605	\$1,542,405.26	
\$0.00293	\$34,882.35	\$34,624.22	11,905,240	\$34,624.22	
\$0.00293	\$12,792.02	\$12,697.36	16,271,116	\$47,321.58	
\$0.00293	\$2,731.32	\$2,711.10	17,203,306	\$50,032.68	
\$0.00293	\$11,956.17	\$11,867.70	21,283,911	\$61,900.38	
\$0.00293	\$14,775.67	\$14,666.33	26,326,803	\$76,566.71	
\$0.00293	\$20,422.09	\$20,270.97	33,296,801	\$96,837.68	
\$0.00293	\$0.00	\$0.00	33,296,801	\$96,837.68	
\$0.00293	\$39,713.91	\$39,420.03	46,851,037	\$136,257.71	
\$0.00293	\$18,693.38	\$18,555.05	53,231,030	\$154,812.76	
\$0.00293	\$30,111.78	\$29,888.95	63,508,088	\$184,701.71	
\$0.00293	\$16,452.49	\$16,330.75	69,123,274	\$201,032.46	
\$0.00293	\$8,732.50	\$8,667.88	72,103,651	\$209,700.34	
\$0.00293	\$9,765.78	\$9,693.51	75,436,682	\$219,393.85	

\$0.00293	\$5,046.87	\$5,009.52	77,159,162	\$224,403.37
\$0.00293	\$0.00	\$0.00	77,159,162	\$224,403.37
\$0.00293	\$11,140.70	\$11,058.25	80,961,447	\$235,461.62
\$0.00293	\$7,542.01	\$7,486.20	83,535,513	\$242,947.82
\$0.00293	\$1,570.49	\$1,558.87	84,071,518	\$244,506.69
\$0.00293	\$0.00	\$0.00	84,071,518	\$244,506.69
\$0.00293	\$22,545.62	\$22,378.78	91,766,269	\$266,885.47
\$0.00293	\$0.00	\$0.00	91,766,269	\$266,885.47
\$0.00293	\$48,990.07	\$48,627.55	108,486,431	\$315,513.02
\$0.00293	\$22,653.19	\$22,485.56	116,217,895	\$337,998.58
\$0.00293	\$0.00	\$0.00	116,217,895	\$337,998.58
\$0.00293	\$0.00	\$0.00	116,217,895	\$337,998.58
\$0.00293	\$29,526.78	\$29,308.28	126,295,293	\$367,306.86
\$0.00293	\$12,683.57	\$12,589.72	130,624,158	\$379,896.58
\$0.00293	\$14,317.08	\$14,211.14	135,510,535	\$394,107.72
\$0.00293	\$0.00	\$0.00	135,510,535	\$394,107.72
\$0.00293	\$0.00	\$0.00	135,510,535	\$394,107.72
\$0.00293	\$37,391.81	\$37,115.11	148,272,246	\$431,222.83
\$0.00293	\$24,206.73	\$24,027.60	156,533,928	\$455,250.43
\$0.00293	\$30,568.33	\$30,342.13	166,966,806	\$485,592.56

\$0.00293	\$14,232.85	\$14,127.52	171,824,433	\$499,720.08
\$0.00293	\$7,618.99	\$7,562.61	174,424,771	\$507,282.69
\$0.00293	\$8,814.91	\$8,749.67	177,433,271	\$516,032.36
\$0.00293	\$11,108.74	\$11,026.54	181,224,651	\$527,058.90
\$0.00293	\$5,456.16	\$5,415.78	183,086,820	\$532,474.68
\$0.00293	\$11,067.81	\$10,985.90	186,864,228	\$543,460.58
\$0.00293	\$4,187.20	\$4,156.22	188,293,308	\$547,616.80
\$0.00293	\$1,422.83	\$1,412.31	188,778,917	\$549,029.11
\$0.00293	\$0.00	\$0.00	188,778,917	\$549,029.11
\$0.00293	\$25,689.80	\$25,499.70	197,546,767	\$574,528.81
\$0.00293	\$327.69	\$325.27	197,658,607	\$574,854.08
\$0.00296	\$48,542.54	\$48,178.47	214,058,115	\$623,032.55
\$0.00296	\$15,218.72	\$15,104.58	219,199,575	\$638,137.13
\$0.00296	\$0.00	\$0.00	219,199,575	\$638,137.13
\$0.00296	\$15,957.53	\$15,837.84	224,590,631	\$653,974.97
\$0.00296	\$14,294.36	\$14,187.15	229,419,807	\$668,162.12
\$0.00296	\$5,524.26	\$5,482.82	231,286,110	\$673,644.94
\$0.00296	\$0.00	\$0.00	231,286,110	\$673,644.94
\$0.00296	\$19,427.56	\$19,281.85	237,849,474	\$692,926.79
\$0.00296	\$11,444.87	\$11,359.04	241,715,985	\$704,285.83

\$0.00296	\$9,474.13	\$9,403.07	244,916,704	\$713,688.90
\$0.00296	\$47,981.41	\$47,621.55	261,126,641	\$761,310.45
\$0.00296	\$30,288.15	\$30,060.99	271,359,123	\$791,371.44
\$0.00296	\$13,724.93	\$13,621.99	275,995,922	\$804,993.43
\$0.00296	\$5,982.27	\$5,937.40	278,016,959	\$810,930.83
\$0.00296	\$3,562.77	\$3,536.05	279,220,597	\$814,466.88
\$0.00296	\$12,120.63	\$12,029.72	283,315,404	\$826,496.60
\$0.00296	\$3,915.91	\$3,886.54	284,638,346	\$830,383.14
\$0.00296	\$2,690.35	\$2,670.18	285,547,249	\$833,053.32
\$0.00296	\$438.46	\$435.17	285,695,377	\$833,488.49
\$0.00296	\$24,317.15	\$24,134.77	293,910,631	\$857,623.26
\$0.00296	\$0.00	\$0.00	293,910,631	\$857,623.26
\$0.00296	\$49,912.87	\$49,538.53	310,773,088	\$907,161.79
\$0.00296	\$10,068.41	\$9,992.89	314,174,577	\$917,154.68
\$0.00296	\$4,413.48	\$4,380.38	315,665,618	\$921,535.06
\$0.00296	\$23,983.08	\$23,803.20	323,768,009	\$945,338.26
\$0.00296	\$17,290.21	\$17,160.53	329,609,296	\$962,498.79
\$0.00296	\$18,824.61	\$18,683.42	335,968,961	\$981,182.21
\$0.00296	\$17,026.81	\$16,899.11	341,721,261	\$998,081.32
\$0.00296	\$40,522.56	\$40,218.64	355,411,314	\$1,038,299.96
\$0.00296	\$15,143.25	\$15,029.68	360,527,277	\$1,053,329.64

\$0.00296	\$33,251.86	\$33,002.48	371,761,015	\$1,086,332.12
\$0.00296	\$19,060.19	\$18,917.24	378,200,268	\$1,105,249.36
\$0.00296	\$10,126.46	\$10,050.51	381,621,369	\$1,115,299.87
\$0.00296	\$13,060.25	\$12,962.30	386,033,616	\$1,128,262.17
\$0.00296	\$11,096.72	\$11,013.50	389,782,509	\$1,139,275.67
\$0.00296	\$3,884.87	\$3,855.73	391,094,964	\$1,143,131.40
\$0.00296	\$12,496.35	\$12,402.63	395,316,705	\$1,155,534.03
\$0.00296	\$0.00	\$0.00	395,316,705	\$1,155,534.03
\$0.00296	\$1,765.52	\$1,752.28	395,913,166	\$1,157,286.31
\$0.00296	\$0.00	\$0.00	395,913,166	\$1,157,286.31
\$0.00296	\$24,568.17	\$24,383.90	404,213,222	\$1,181,670.21
\$0.00296	\$0.00	\$0.00	404,213,222	\$1,181,670.21
\$0.00296	\$51,543.34	\$51,156.76	421,626,511	\$1,232,826.97
\$0.00296	\$11,012.57	\$10,929.98	425,346,975	\$1,243,756.95
\$0.00296	\$0.00	\$0.00	425,346,975	\$1,243,756.95
\$0.00296	\$19,272.96	\$19,128.41	431,858,109	\$1,262,885.36
\$0.00296	\$14,654.50	\$14,544.59	436,808,952	\$1,277,429.95
\$0.00296	\$14,409.90	\$14,301.83	441,677,162	\$1,291,731.78
\$0.00296	\$1,824.26	\$1,810.58	442,293,466	\$1,293,542.36
\$0.00296	\$30,418.00	\$30,189.86	452,569,817	\$1,323,732.22
\$0.00296	\$16,993.82	\$16,866.37	458,310,974	\$1,340,598.59

\$0.00296	\$34,985.12	\$34,722.73	470,130,270	\$1,375,321.32
\$0.00296	\$16,890.54	\$16,763.86	475,836,534	\$1,392,085.18
\$0.00296	\$17,220.48	\$17,091.33	481,654,265	\$1,409,176.51
\$0.00296	\$9,561.08	\$9,489.38	484,884,361	\$1,418,665.89
\$0.00296	\$11,337.26	\$11,252.23	488,714,516	\$1,429,918.12
\$0.00296	\$3,736.79	\$3,708.76	489,976,945	\$1,433,626.88
\$0.00296	\$10,957.51	\$10,875.33	493,678,808	\$1,444,502.21
\$0.00296	-\$12,490.71	-\$12,397.03	489,458,974	\$1,432,105.18
\$0.00296	\$3,684.81	\$3,657.17	490,703,842	\$1,435,762.35
\$0.00296	\$3,108.27	\$3,084.96	491,753,933	\$1,438,847.31
\$0.00296	\$25,686.67	\$25,494.02	500,431,861	\$1,464,341.33
\$0.00296	\$2,778.02	\$2,757.19	501,370,382	\$1,467,098.52
\$0.00296	\$61,284.78	\$60,825.14	522,074,699	\$1,527,923.66
\$0.00296	\$3,258.77	\$3,234.33	523,175,636	\$1,531,157.99
\$0.00296	\$16,236.29	\$16,114.51	528,660,868	\$1,547,272.50
\$0.00296	\$11,223.87	\$11,139.69	532,452,717	\$1,558,412.19
\$0.00296	\$14,608.86	\$14,499.29	537,388,141	\$1,572,911.48
\$0.00296	\$0.00	\$0.00	537,388,141	\$1,572,911.48
\$0.00296	\$31,067.04	\$30,834.03	547,883,761	\$1,603,745.51
\$0.00296	\$21,866.41	\$21,702.41	555,271,060	\$1,625,447.92
\$0.00296	\$29,453.46	\$29,232.56	565,221,553	\$1,654,680.48
\$0.00296	\$16,428.39	\$16,305.17	570,771,684	\$1,670,985.65

\$0.00296	\$6,284.73	\$6,237.60	572,894,904	\$1,677,223.25
\$0.00296	\$7,493.64	\$7,437.43	575,426,538	\$1,684,660.68
\$0.00296	\$5,820.05	\$5,776.40	577,392,772	\$1,690,437.08
\$0.00296	\$10,953.40	\$10,871.25	581,093,246	\$1,701,308.33
\$0.00296	\$11,136.31	\$11,052.79	584,855,514	\$1,712,361.12
\$0.00296	\$366.55	\$363.80	584,979,349	\$1,712,724.92
\$0.00296	\$1,993.13	\$1,978.18	585,652,704	\$1,714,703.10
\$0.00296	\$1,671.09	\$1,658.56	586,217,263	\$1,716,361.66
\$0.00296	\$20,298.78	\$20,146.54	593,074,959	\$1,736,508.20
\$0.00296	\$6,674.21	\$6,624.16	595,329,761	\$1,743,132.36
\$0.00296	\$32,653.64	\$32,408.74	11,031,636	\$32,408.74
\$0.00296	\$18,381.42	\$18,243.56	17,241,576	\$50,652.30
\$0.00296	\$855.03	\$848.62	17,530,437	\$51,500.92
\$0.00296	\$17,520.57	\$17,389.17	23,449,549	\$68,890.09
\$0.00296	\$16,508.39	\$16,384.57	29,026,707	\$85,274.66
ФО ООООО	** ** ** ** ** ** ** **	** ** ** ** ** ** ** **	00.057.000	#00.405.40
\$0.00296	\$14,297.69	\$14,190.46	33,857,008	\$99,465.12
\$0.00296	\$1,674.49	\$1,661.93	34,422,715	\$101,127.05
\$0.00296	\$27,416.27	\$27,210.64	43,684,967	\$128,337.69
\$0.00296	\$18,265.73	\$18,128.74	49,855,822	\$146,466.43
\$0.00296	\$33,774.61	\$33,521.30	61,266,162	\$179,987.73
\$0.00296	\$14,835.10	\$14,723.84	66,278,021	\$194,711.57

\$0.00296	\$12,577.15	\$12,482.82	70,527,058	\$207,194.39
\$0.00296	\$7,667.47	\$7,609.96	73,117,419	\$214,804.35
\$0.00296	\$6,268.85	\$6,221.83	75,235,273	\$221,026.18
\$0.00296	\$5,400.01	\$5,359.51	77,059,602	\$226,385.69
\$0.00296	\$10,694.73	\$10,614.52	80,672,687	\$237,000.21
\$0.00296	\$2,540.83	\$2,521.78	81,531,077	\$239,521.99
\$0.00296	\$0.00	\$0.00	81,531,077	\$239,521.99
\$0.00296	\$1,502.47	\$1,491.20	82,038,668	\$241,013.19
\$0.00296	\$1,634.99	\$1,622.73	82,591,029	\$242,635.92
\$0.00296	\$20,795.66	\$20,639.69	89,616,589	\$263,275.61
\$0.00296	\$0.00	\$0.00	89,616,589	\$263,275.61
\$0.00296	\$0.00	\$0.00	89,616,589	\$263,275.61
\$0.00296	\$19,122.02	\$18,978.60	96,076,730	\$282,254.21
\$0.00296	\$45,801.94	\$45,458.43	111,550,360	\$327,712.64
\$0.00296	\$19,221.12	\$19,076.96	118,043,980	\$346,789.60
\$0.00296	\$16,627.74	\$16,503.03	123,661,459	\$363,292.63
\$0.00296	\$4,627.26	\$4,592.55	125,224,721	\$367,885.18
\$0.00296	\$26,149.54	\$25,953.42	134,059,026	\$393,838.60
\$0.00296	\$18,882.15	\$18,740.54	140,438,132	\$412,579.14
\$0.00296	\$30,717.72	\$30,487.34	150,815,741	\$443,066.48
\$0.00296	\$0.00	\$0.00	150,815,741	\$443,066.48
\$0.00296	\$21,079.73	\$20,921.64	157,937,273	\$463,988.12

\$0.00296	\$8,596.79	\$8,532.31	160,841,594	\$472,520.43
\$0.00296	\$6,676.25	\$6,626.18	163,097,085	\$479,146.61
\$0.00296	\$6,350.25	\$6,302.63	165,242,441	\$485,449.24
\$0.00296	\$18,852.98	\$18,711.59	171,611,692	\$504,160.83
\$0.00296	\$0.00	\$0.00	171,611,692	\$504,160.83
\$0.00296	\$2,134.12	\$2,118.12	172,332,680	\$506,278.95
\$0.00296	\$0.00	\$0.00	172,332,680	\$506,278.95
\$0.00296	\$19,496.84	\$19,350.61	178,919,450	\$525,629.56
\$0.00266	\$38,250.37	\$38,062.94	193,299,287	\$563,692.50
\$0.00266	\$13,034.51	\$12,970.64	198,199,477	\$576,663.14
\$0.00266	\$1,348.13	\$1,341.53	198,706,294	\$578,004.67
\$0.00266	\$14,980.11	\$14,906.71	204,337,915	\$592,911.38
\$0.00266	\$8,907.66	\$8,864.01	207,686,660	\$601,775.39
\$0.00266	\$11,180.09	\$11,125.31	211,889,701	\$612,900.70
\$0.00266	\$22.65	\$22.54	211,898,216	\$612,923.24
\$0.00266	\$26,237.93	\$26,109.37	221,762,100	\$639,032.61
\$0.00266	\$13,931.89	\$13,863.62	226,999,653	\$652,896.23
\$0.00266	\$24,651.83	\$24,531.04	236,267,258	\$677,427.27
\$0.00266	\$13,843.81	\$13,775.97	241,471,696	\$691,203.24
\$0.00266	\$4,893.89	\$4,869.91	243,311,506	\$696,073.15
\$0.00266	\$13,876.85	\$13,808.85	248,528,366	\$709,882.00
\$0.00266	\$8,383.84	\$8,342.76	251,680,184	\$718,224.76
\$0.00266	\$1,518.15	\$1,510.71	252,250,916	\$719,735.47
\$0.00266	\$11,530.61	\$11,474.11	256,585,732	\$731,209.58
\$0.00266	\$638.14	\$635.02	256,825,636	\$731,844.60
\$0.00266	\$1,288.95	\$1,282.64	257,310,205	\$733,127.24
\$0.00266	\$18,025.19	\$17,936.87	264,086,592	\$751,064.11

\$0.00266	\$4,910.19	\$4,886.13	265,932,527	\$755,950.24
\$0.00266	\$0.00	\$0.00	265,932,527	\$755,950.24
\$0.00266	\$30,626.60	\$30,476.53	277,446,285	\$786,426.77
\$0.00266	\$13,225.33	\$13,160.52	282,418,213	\$799,587.29
\$0.00266	\$637.79	\$634.67	282,657,984	\$800,221.96
\$0.00266	\$16,890.51	\$16,807.75	289,007,801	\$817,029.71
\$0.00266	\$15,879.31	\$15,801.51	294,977,468	\$832,831.22
\$0.00266	\$14,789.40	\$14,716.93	300,537,392	\$847,548.15
\$0.00266	\$4,416.93	\$4,395.29	302,197,892	\$851,943.44
\$0.00266	\$24,437.56	\$24,317.82	311,384,946	\$876,261.26
\$0.00266	\$13,873.79	\$13,805.80	316,600,655	\$890,067.06
\$0.00266	\$30,608.10	\$30,458.12	328,107,461	\$920,525.18
\$0.00266	\$13,057.57	\$12,993.59	333,016,322	\$933,518.77
\$0.00266	\$4,892.66	\$4,868.68	334,855,666	\$938,387.45
\$0.00266	\$12,775.64	\$12,713.04	339,658,538	\$951,100.49
\$0.00266	\$8,765.65	\$8,722.70	342,953,897	\$959,823.19
\$0.00266	\$1,280.71	\$1,274.43	343,435,366	\$961,097.62
\$0.00266	\$11,602.35	\$11,545.49	347,797,150	\$972,643.11
\$0.00266	\$320.14	\$318.57	347,917,504	\$972,961.68
\$0.00266	\$2,791.89	\$2,778.21	348,967,088	\$975,739.89
\$0.00266	\$0.00	\$0.00	348,967,088	\$975,739.89
\$0.00266	\$20,645.14	\$20,543.98	356,728,420	\$996,283.87
\$0.00266	\$0.00	\$0.00	356,728,420	\$996,283.87
\$0.00266	\$40,534.68	\$40,336.06	371,967,021	\$1,036,619.93
\$0.00266	\$0.00	\$0.00	371,967,021	\$1,036,619.93
\$0.00266	\$14,577.70	\$14,506.27	377,447,359	\$1,051,126.20
\$0.00266	\$325.36	\$323.77	377,569,676	\$1,051,449.97
\$0.00266	\$16,441.20	\$16,360.63	383,750,577	\$1,067,810.60

\$0.00266	\$9,912.77	\$9,864.20	387,477,184	\$1,077,674.80
\$0.00266	\$12,019.51	\$11,960.61	391,995,797	\$1,089,635.41
\$0.00266	\$0.00	\$0.00	391,995,797	\$1,089,635.41
\$0.00266	\$26,245.87	\$26,117.26	401,862,665	\$1,115,752.67
\$0.00266	\$16,003.90	\$15,925.48	407,879,169	\$1,131,678.15
\$0.00266	\$27,733.24	\$27,597.35	418,305,200	\$1,159,275.50
\$0.00266	\$14,719.75	\$14,647.62	423,838,940	\$1,173,923.12
\$0.00266	\$3,518.57	\$3,501.32	425,161,709	\$1,177,424.44
\$0.00266	\$6,559.99	\$6,527.85	427,627,872	\$1,183,952.29
\$0.00266	\$13,494.63	\$13,428.51	432,701,041	\$1,197,380.80
\$0.00266	\$5,520.74	\$5,493.69	434,776,507	\$1,202,874.49
\$0.00266	\$1,611.11	\$1,603.21	435,382,187	\$1,204,477.70
\$0.00266	\$8,717.93	\$8,675.21	438,659,603	\$1,213,152.91
\$0.00266	\$4,090.47	\$4,070.43	440,197,375	\$1,217,223.34
\$0.00266	\$1,381.85	\$1,375.08	440,716,869	\$1,218,598.42
\$0.00266	\$493.77	\$491.35	440,902,497	\$1,219,089.77
\$0.00266	\$19,434.65	\$19,339.42	448,208,757	\$1,238,429.19
\$0.00266	\$44,130.61	\$43,914.37	464,799,211	\$1,282,343.56
\$0.00266	\$11,023.53	\$10,969.52	468,943,397	\$1,293,313.08
\$0.00266	\$2,770.99	\$2,757.41	469,985,122	\$1,296,070.49
\$0.00266	\$16,785.19	\$16,702.95	476,295,345	\$1,312,773.44
\$0.00266	\$10,499.69	\$10,448.24	480,242,598	\$1,323,221.68
\$0.00266	\$11,325.10	\$11,269.61	484,500,154	\$1,334,491.29
\$0.00266	\$0.00	\$0.00	484,500,154	\$1,334,491.29
\$0.00266	\$23,288.28	\$23,174.17	493,255,146	\$1,357,665.46
\$0.00266	\$17,557.65	\$17,471.62	499,855,766	\$1,375,137.08
\$0.00266	\$26,104.96	\$25,977.05	509,669,661	\$1,401,114.13

\$0.00266	\$19,654.31	\$19,558.00	517,058,499	\$1,420,672.13
\$0.00266	\$7,963.50	\$7,924.48	520,052,297	\$1,428,596.61
\$0.00266	\$12,928.31	\$12,864.96	524,912,563	\$1,441,461.57
\$0.00266	\$5,278.11	\$5,252.25	526,896,816	\$1,446,713.82
\$0.00266	\$0.00	\$0.00	526,896,816	\$1,446,713.82
\$0.00266	\$12,632.33	\$12,570.43	531,645,812	\$1,459,284.25
\$0.00266	\$0.00	\$0.00	531,645,812	\$1,459,284.25
\$0.00266	\$1,145.72	\$1,140.10	532,076,533	\$1,460,424.35
\$0.00266	\$0.00	\$0.00	532,076,533	\$1,460,424.35
\$0.00266	\$19,499.72	\$19,404.17	539,407,255	\$1,479,828.52
\$0.00266	\$5,299.02	\$5,273.06	1,992,113	\$5,273.06
\$0.00266	\$36,047.55	\$35,870.92	15,543,823	\$41,143.98
\$0.00266	\$11,982.86	\$11,924.14	20,048,657	\$53,068.12
\$0.00266	\$358.67	\$356.91	20,183,495	\$53,425.03
\$0.00266	\$19,107.37	\$19,013.74	27,366,716	\$72,438.77
\$0.00266	\$16,919.23	\$16,836.33	33,727,329	\$89,275.10
\$0.00266	\$12,853.52	\$12,790.54	38,559,479	\$102,065.64
\$0.00266	\$0.00	\$0.00	38,559,479	\$102,065.64
\$0.00266	\$24,349.78	\$24,230.46	47,713,530	\$126,296.10
\$0.00266	\$20,039.82	\$19,941.62	55,247,296	\$146,237.72
\$0.00266	\$32,255.89	\$32,097.84	67,373,572	\$178,335.56
\$0.00266	\$15,949.05	\$15,870.90	73,369,457	\$194,206.46
\$0.00266	\$9,086.80	\$9,042.27	76,785,546	\$203,248.73
\$0.00266	\$8,399.67	\$8,358.51	79,943,316	\$211,607.24
\$0.00266	\$10,371.06	\$10,320.25	83,842,212	\$221,927.49
\$0.00266	\$3,873.88	\$3,854.90	85,298,559	\$225,782.39
\$0.00266	\$9,663.15	\$9,615.81	88,931,324	\$235,398.20
\$0.00266	\$0.00	\$0.00	88,931,324	\$235,398.20
\$0.00266	\$1,202.14	\$1,196.25	89,383,258	\$236,594.45

\$0.00266	\$0.00	\$0.00	89,383,258	\$236,594.45
\$0.00266	\$23,252.69	\$23,138.75	98,124,871	\$259,733.20
\$0.00266	\$0.00	\$0.00	98,124,871	\$259,733.20
\$0.00266	\$45,358.81	\$45,136.55	115,177,054	\$304,869.75
\$0.00266	\$15,152.81	\$15,078.56	120,873,600	\$319,948.31
\$0.00266	\$0.00	\$0.00	120,873,600	\$319,948.31
\$0.00266	\$20,144.92	\$20,046.21	128,446,879	\$339,994.52
\$0.00266	\$11,853.69	\$11,795.60	132,903,152	\$351,790.12
\$0.00266	\$13,836.63	\$13,768.83	138,104,894	\$365,558.95
\$0.00266	\$310.48	\$308.96	138,221,615	\$365,867.91
\$0.00266	\$31,992.19	\$31,835.43	150,248,755	\$397,703.34
\$0.00266	\$19,402.05	\$19,306.98	157,542,760	\$417,010.32
\$0.00266	\$26,881.29	\$26,749.57	167,648,507	\$443,759.89
\$0.00266	\$18,885.02	\$18,792.48	174,748,137	\$462,552.37
\$0.00266	\$5,891.20	\$5,862.33	176,962,874	\$468,414.70
\$0.00266	\$15,611.19	\$15,534.69	182,831,742	\$483,949.39
\$0.00266	\$8,928.33	\$8,884.58	186,188,257	\$492,833.97
\$0.00266	\$1,781.07	\$1,772.34	186,857,831	\$494,606.31
\$0.00266	\$9,570.82	\$9,523.92	190,455,884	\$504,130.23
\$0.00266	\$0.00	\$0.00	190,455,884	\$504,130.23
\$0.00266	\$1,189.66	\$1,183.83	190,903,125	\$505,314.06
\$0.00266	\$0.00	\$0.00	190,903,125	\$505,314.06
\$0.00266	\$23,280.10	\$23,166.03	199,655,042	\$528,480.09
\$0.00266	\$476.63	\$474.29	199,834,226	\$528,954.38
\$0.00266	\$49,412.37	\$49,170.25	218,410,304	\$578,124.63
\$0.00266	\$13,841.60	\$13,773.78	223,613,913	\$591,898.41
\$0.00266	\$1,798.85	\$1,790.03	224,290,171	\$593,688.44
\$0.00266	\$19,807.18	\$19,710.13	231,736,480	\$613,398.57
\$0.00266	\$11,731.20	\$11,673.72	236,146,705	\$625,072.29

\$0.00266	\$15,138.07	\$15,063.90	241,837,710	\$640,136.19
\$0.00266	\$195.18	\$194.22	241,911,085	\$640,330.41
\$0.00266	\$26,644.02	\$26,513.47	251,927,635	\$666,843.88
\$0.00266	\$23,755.45	\$23,639.05	260,858,257	\$690,482.93
\$0.00266	\$27,695.32	\$27,559.61	271,270,032	\$718,042.54
\$0.00266	\$0.00	\$0.00	271,270,032	\$718,042.54
\$0.00266	\$17,301.74	\$17,216.96	277,774,446	\$735,259.50
\$0.00266	\$10,017.70	\$9,968.61	281,540,499	\$745,228.11
\$0.00266	\$8,965.75	\$8,921.82	284,911,082	\$754,149.93
\$0.00266	\$5,423.73	\$5,397.16	286,950,080	\$759,547.09
\$0.00266	\$3,639.69	\$3,621.85	288,318,384	\$763,168.94
\$0.00266	\$13,294.11	\$13,228.97	293,316,169	\$776,397.91
\$0.00266	\$2,676.93	\$2,663.81	294,322,533	\$779,061.72
\$0.00266	\$1,050.19	\$1,045.04	294,717,341	\$780,106.76
\$0.00266	\$0.00	\$0.00	294,717,341	\$780,106.76
\$0.00266	\$24,616.86	\$24,496.23	303,971,798	\$804,602.99
\$0.00266	\$0.00	\$0.00	303,971,798	\$804,602.99
\$0.00266	\$53,234.06	\$52,973.21	323,984,603	\$857,576.20
\$0.00266	\$14,623.41	\$14,551.76	329,482,127	\$872,127.96
\$0.00266	\$0.00	\$0.00	329,482,127	\$872,127.96
\$0.00266	\$23,665.30	\$23,549.34	338,378,855	\$895,677.30
\$0.00266	\$12,869.37	\$12,806.31	343,216,964	\$908,483.61
\$0.00266	\$16,107.02	\$16,028.09	349,272,234	\$924,511.70
\$0.00266	\$0.00	\$0.00	349,272,234	\$924,511.70
\$0.00266	\$27,424.47	\$27,290.09	359,582,184	\$951,801.79
\$0.00266	\$23,452.16	\$23,337.24	368,398,784	\$975,139.03
\$0.00266	\$31,061.28	\$30,909.08	380,075,957	\$1,006,048.11
\$0.00266	\$16,105.72	\$16,026.80	386,130,739	\$1,022,074.91
\$0.00266	\$14,160.06	\$14,090.68	391,454,070	\$1,036,165.59

\$0.00266	\$9,718.29	\$9,670.67	395,107,563	\$1,045,836.26
\$0.00266	\$10,472.18	\$10,420.86	399,044,472	\$1,056,257.12
\$0.00266	\$1,714.53	\$1,706.13	399,689,033	\$1,057,963.25
\$0.00266	\$11,179.24	\$11,124.46	403,891,756	\$1,069,087.71
\$0.00266	\$0.00	\$0.00	403,891,756	\$1,069,087.71
\$0.00266	\$1,094.02	\$1,088.66	404,303,042	\$1,070,176.37
\$0.00266	\$0.00	\$0.00	404,303,042	\$1,070,176.37
\$0.00266	\$22,182.99	\$22,074.30	412,642,513	\$1,092,250.67
\$0.00266	\$0.00	\$0.00	412,642,513	\$1,092,250.67
\$0.00266	\$61,468.15	\$61,166.96	435,750,840	\$1,153,417.63
\$0.00266	\$1,874.40	\$1,865.22	436,455,503	\$1,155,282.85
\$0.00266	\$17,854.68	\$17,767.19	443,167,787	\$1,173,050.04
\$0.00266	\$12,381.27	\$12,320.61	447,822,401	\$1,185,370.65
\$0.00266	\$13,269.80	\$13,204.77	452,811,046	\$1,198,575.42
\$0.00266	\$2,647.50	\$2,634.53	453,806,346	\$1,201,209.95
\$0.00266	\$24,382.31	\$24,262.84	462,972,629	\$1,225,472.79
\$0.00266	\$17,451.74	\$17,366.22	469,533,432	\$1,242,839.01
\$0.00266	\$26,190.48	\$26,062.15	479,379,477	\$1,268,901.16
\$0.00266	\$15,118.10	\$15,044.02	485,062,972	\$1,283,945.18
\$0.00266	\$6,459.80	\$6,428.14	487,491,467	\$1,290,373.32
\$0.00266	\$8,238.31	\$8,197.94	490,588,576	\$1,298,571.26
\$0.00266	\$10,447.12	\$10,395.92	494,516,063	\$1,308,967.18
\$0.00266	\$4,667.27	\$4,644.40	496,270,677	\$1,313,611.58
\$0.00266	\$10,025.81	\$9,976.68	500,039,777	\$1,323,588.26
\$0.00266	\$0.00	\$0.00	500,039,777	\$1,323,588.26
\$0.00266	\$1,530.94	\$1,523.44	500,615,319	\$1,325,111.70
\$0.00266	\$0.00	\$0.00	500,615,319	\$1,325,111.70
\$0.00266	\$20,334.95	\$20,235.31	508,260,038	\$1,345,347.01
\$0.00266	\$0.00	\$0.00	508,260,038	\$1,345,347.01

\$0.00266	\$57,425.75	\$57,144.36	529,848,665	\$1,402,491.37
\$0.00266	\$3,098.47	\$3,083.29	531,013,505	\$1,405,574.66
\$0.00266	\$16,380.70	\$16,300.43	537,171,663	\$1,421,875.09
\$0.00266	\$10,105.67	\$10,056.15	540,970,787	\$1,431,931.24
\$0.00266	\$12,458.55	\$12,397.50	545,654,452	\$1,444,328.74
\$0.00266	\$25,168.33	\$25,045.01	555,116,231	\$1,469,373.75
\$0.00266	\$27,090.66	\$26,957.92	565,300,691	\$1,496,331.67
\$0.00266	\$14,870.04	\$14,797.18	570,890,932	\$1,511,128.85
\$0.00266	\$25,875.86	\$25,749.07	580,618,698	\$1,536,877.92
\$0.00266	\$15,736.79	\$15,659.68	586,534,785	\$1,552,537.60
\$0.00266	\$8,749.38	\$8,706.50	589,824,024	\$1,561,244.10
\$0.00266	\$8,558.92	\$8,516.98	593,041,663	\$1,569,761.08
\$0.00266	\$9,815.30	\$9,767.21	596,731,627	\$1,579,528.29
\$0.00266	\$1,536.92	\$1,529.39	597,309,415	\$1,581,057.68
\$0.00266	\$10,375.78	\$10,324.94	601,210,083	\$1,591,382.62
\$0.00266	\$506.37	\$503.89	601,400,448	\$1,591,886.51
\$0.00266	\$1,360.96	\$1,354.29	601,912,088	\$1,593,240.80
\$0.00266	\$0.00	\$0.00	601,912,088	\$1,593,240.80
\$0.00266	\$0.00	\$0.00	601,912,088	\$1,593,240.80
\$0.00266	\$20,782.00	\$20,680.17	609,724,869	\$1,613,920.97
\$0.00266	\$42,973.83	\$42,763.26	16,155,575	\$42,763.26
\$0.00266	\$21,838.01	\$21,731.00	24,365,353	\$64,494.26
\$0.00266	\$0.00	\$0.00	24,365,353	\$64,494.26
\$0.00266	\$16,718.13	\$16,636.21	30,650,363	\$81,130.47
\$0.00266	\$9,965.88	\$9,917.05	34,396,936	\$91,047.52
\$0.00266	\$13,703.09	\$13,635.94	39,548,472	\$104,683.46
\$0.00266	\$3,699.00	\$3,680.87	40,939,072	\$108,364.33
\$0.00266	\$24,038.34	\$23,920.55	49,976,043	\$132,284.88
\$0.00266	\$13,773.69	\$13,706.20	55,154,122	\$145,991.08

\$0.00266	\$26,600.36	\$26,470.01	65,154,256	\$172,461.09
\$0.00266	\$14,107.14	\$14,038.01	70,457,691	\$186,499.10
\$0.00266	\$5,093.45	\$5,068.50	72,372,523	\$191,567.60
\$0.00266	\$13,097.45	\$13,033.28	77,296,378	\$204,600.88
\$0.00266	\$7,201.53	\$7,166.24	80,003,719	\$211,767.12
\$0.00266	\$4,578.37	\$4,555.93	81,724,910	\$216,323.05
\$0.00266	\$9,855.17	\$9,806.88	85,429,863	\$226,129.93
\$0.00266	\$651.74	\$648.55	85,674,879	\$226,778.48
\$0.00266	\$0.00	\$0.00	85,674,879	\$226,778.48
\$0.00266	\$174.26	\$173.41	85,740,391	\$226,951.89
\$0.00266	\$1,687.42	\$1,679.16	86,374,761	\$228,631.05
\$0.00266	\$0.00	\$0.00	86,374,761	\$228,631.05
\$0.00266	\$18,669.36	\$18,577.88	93,393,316	\$247,208.93
\$0.00266	\$0.00	\$0.00	93,393,316	\$247,208.93
\$0.00266	\$44,947.38	\$44,727.14	110,290,829	\$291,936.07
\$0.00266	\$15,713.16	\$15,636.17	116,198,032	\$307,572.24
\$0.00266	\$197.48	\$196.52	116,272,274	\$307,768.76
\$0.00266	\$14,684.60	\$14,612.64	121,792,799	\$322,381.40
\$0.00266	\$8,973.49	\$8,929.52	125,166,290	\$331,310.92
\$0.00266	\$12,323.52	\$12,263.14	129,799,194	\$343,574.06
\$0.00266	\$0.00	\$0.00	129,799,194	\$343,574.06
\$0.00266	\$29,704.11	\$29,558.56	140,966,154	\$373,132.62
\$0.00266	\$14,392.79	\$14,322.26	146,376,977	\$387,454.88
\$0.00266	\$24,083.03	\$23,965.02	155,430,748	\$411,419.90
\$0.00266	\$18,993.46	\$18,900.39	162,571,145	\$430,320.29
\$0.00266	\$14,343.06	\$14,272.78	167,963,273	\$444,593.07
\$0.00266	\$8,309.41	\$8,268.70	171,087,112	\$452,861.77
\$0.00266	\$3,068.98	\$3,053.94	172,240,863	\$455,915.71
\$0.00266	\$10,262.88	\$10,212.59	176,099,089	\$466,128.30

\$0.00266	\$1,777.74	\$1,769.03	176,767,413	\$467,897.33
\$0.00266	\$1,715.34	\$1,706.94	177,412,279	\$469,604.27
\$0.00266	\$385.84	\$383.95	177,557,331	\$469,988.22
\$0.00266	\$3,075.70	\$3,060.63	178,713,610	\$473,048.85
\$0.00266	\$0.00	\$0.00	178,713,610	\$473,048.85
\$0.0030	\$47,000.78	\$46,657.68	194,380,538	\$519,706.53
\$0.0030	\$29,949.58	\$29,730.94	204,363,730	\$549,437.47
\$0.0030	\$0.00	\$0.00	204,363,730	\$549,437.47
\$0.0030	\$17,446.42	\$17,319.06	210,179,202	\$566,756.53
\$0.0030	\$10,513.23	\$10,436.49	213,683,613	\$577,193.02
\$0.0030	\$13,502.93	\$13,404.36	218,184,591	\$590,597.38
\$0.0030	\$2,836.50	\$2,815.79	219,130,091	\$593,413.17
\$0.0030	\$26,351.45	\$26,159.08	227,913,906	\$619,572.25
\$0.0030	\$16,484.13	\$16,363.80	233,408,617	\$635,936.05
\$0.0030	\$30,240.77	\$30,020.01	243,488,872	\$665,956.06
\$0.0030	\$13,346.56	\$13,249.13	247,937,724	\$679,205.19
\$0.0030	\$5,813.13	\$5,770.69	249,875,434	\$684,975.88
\$0.0030	\$13,860.58	\$13,759.40	254,495,628	\$698,735.28
\$0.0030	\$13,000.55	\$12,905.64	258,829,143	\$711,640.92
\$0.0030	\$0.00	\$0.00	258,829,143	\$711,640.92
\$0.0030	\$15,071.34	\$14,961.32	263,852,924	\$726,602.24
\$0.0030	\$548.73	\$544.72	264,035,834	\$727,146.96
\$0.0030	\$1,978.02	\$1,963.58	264,695,175	\$729,110.54

\$0.0030	\$19,791.38	\$19,646.90	271,292,300	\$748,757.44
\$0.0030	\$5,820.08	\$5,777.59	273,232,325	\$754,535.03
\$0.0030	\$32,461.80	\$32,224.83	284,052,925	\$786,759.86
\$0.0030	\$21,548.96	\$21,391.65	291,235,912	\$808,151.51
\$0.0030	\$2,765.77	\$2,745.58	292,157,835	\$810,897.09
\$0.0030	\$18,328.48	\$18,194.68	298,267,328	\$829,091.77
\$0.0030	\$10,610.35	\$10,532.89	301,804,110	\$839,624.66
\$0.0030	\$12,952.05	\$12,857.50	306,121,460	\$852,482.16
\$0.0030	\$4,105.50	\$4,075.53	307,489,960	\$856,557.69
\$0.0030	\$25,980.18	\$25,790.53	316,150,021	\$882,348.22
\$0.0030	\$15,222.61	\$15,111.48	321,224,223	\$897,459.70
\$0.0030	\$28,250.81	\$28,044.57	330,641,158	\$925,504.27
\$0.0030	\$16,521.70	\$16,401.09	336,148,392	\$941,905.36
\$0.0030	\$5,591.96	\$5,551.14	338,012,379	\$947,456.50
\$0.0030	\$16,894.88	\$16,771.55	343,644,007	\$964,228.05
\$0.0030	\$8,483.89	\$8,421.96	346,471,970	\$972,650.01
\$0.0030	\$1,524.98	\$1,513.85	346,980,297	\$974,163.86
\$0.0030	\$12,390.11	\$12,299.66	351,110,332	\$986,463.52
\$0.0030	\$0.00	\$0.00	351,110,332	\$986,463.52
\$0.0030	\$1,799.38	\$1,786.24	351,710,125	\$988,249.76
\$0.0030	\$0.00	\$0.00	351,710,125	\$988,249.76
\$0.0030	\$21,035.50	\$20,881.94	358,721,959	\$1,009,131.70
\$0.0030	\$0.00	\$0.00	358,721,959	\$1,009,131.70

\$0.0030	\$0.00	\$0.00	358,721,959	\$1,009,131.70
\$0.0030	\$62,238.67	\$61,784.33	379,468,182	\$1,070,916.03
\$0.0030	\$1,537.46	\$1,526.24	379,980,669	\$1,072,442.27
\$0.0030	\$17,096.19	\$16,971.39	385,679,400	\$1,089,413.66
\$0.0030	\$10,366.16	\$10,290.49	389,134,788	\$1,099,704.15
\$0.0030	\$12,645.49	\$12,553.18	393,349,952	\$1,112,257.33
\$0.0030	\$3,403.20	\$3,378.36	394,484,352	\$1,115,635.69
\$0.0030	\$22,467.24	\$22,303.23	401,973,433	\$1,137,938.92
\$0.0030	\$21,468.55	\$21,311.83	409,129,617	\$1,159,250.75
\$0.0030	\$24,730.51	\$24,549.98	417,373,120	\$1,183,800.73
\$0.0030	\$15,453.99	\$15,341.18	422,524,451	\$1,199,141.91
\$0.0030	\$3,278.39	\$3,254.46	423,617,248	\$1,202,396.37
\$0.0030	\$3,897.28	\$3,868.83	424,916,342	\$1,206,265.20
\$0.0030	\$9,661.32	\$9,590.79	428,136,782	\$1,215,855.99
\$0.0030	\$13,724.17	\$13,623.98	432,711,505	\$1,229,479.97
\$0.0030	\$8,536.47	\$8,474.16	435,556,996	\$1,237,954.13
\$0.0030	\$1,670.19	\$1,658.00	436,113,727	\$1,239,612.13
\$0.0030	\$12,660.65	\$12,568.23	440,333,944	\$1,252,180.36
\$0.0030	\$0.00	\$0.00	440,333,944	\$1,252,180.36
\$0.0030	\$4,774.02	\$4,739.17	441,925,285	\$1,256,919.53
\$0.0030	\$0.00	\$0.00	441,925,285	\$1,256,919.53
\$0.0030	\$21,342.22	\$21,186.42	449,039,358	\$1,278,105.95
\$0.0030	\$8,604.86	\$8,542.05	451,907,645	\$1,286,648.00
\$0.0030	\$45,458.47	\$45,126.62	467,060,468	\$1,331,774.62
\$0.0030	\$2,661.87	\$2,642.44	467,947,759	\$1,334,417.06
\$0.0030	\$2,321.54	\$2,304.59	468,721,606	\$1,336,721.65

\$0.0030	\$22,298.39	\$22,135.61	476,154,402	\$1,358,857.26
\$0.0030	\$15,194.89	\$15,083.96	481,219,364	\$1,373,941.22
\$0.0030	\$13,410.35	\$13,312.46	485,689,481	\$1,387,253.68
\$0.0030	\$7,675.49	\$7,619.46	488,247,977	\$1,394,873.14
\$0.0030	\$31,318.87	\$31,090.24	498,687,599	\$1,425,963.38
\$0.0030	\$19,246.66	\$19,106.16	505,103,153	\$1,445,069.54
\$0.0030	\$33,778.58	\$33,531.99	516,362,678	\$1,478,601.53
\$0.0030	\$17,640.06	\$17,511.29	522,242,698	\$1,496,112.82
\$0.0030	\$5,587.45	\$5,546.66	524,105,181	\$1,501,659.48
\$0.0030	\$16,717.21	\$16,595.18	529,677,585	\$1,518,254.66
\$0.0030	\$7,777.04	\$7,720.27	532,269,932	\$1,525,974.93
\$0.0030	\$0.00	\$0.00	532,269,932	\$1,525,974.93
\$0.0030	\$13,139.66	\$13,043.74	536,649,819	\$1,539,018.67
\$0.0030	\$0.00	\$0.00	536,649,819	\$1,539,018.67
\$0.0030	\$1,707.32	\$1,694.85	537,218,924	\$1,540,713.52
\$0.0030	\$0.00	\$0.00	537,218,924	\$1,540,713.52
\$0.0030	\$24,494.31	\$24,315.50	545,383,693	\$1,565,029.02

\$1,317,820.09

226,301,356

440

\$342,265.00

(1,937,854)

(192,954)

224,513,253

224,513,253

KWH Billed	Rate Class R			Cumulative Th Per
C2 <u>R</u>	RRB Charge/Kwh	Gross <u>Amount</u>	Remittance (net of chargeoff)	<u>KWH</u>
15,999,703	\$0.01338	\$214,076.03	\$212,620.31	15,999,703
4,993,413	\$0.01338	\$66,811.87	\$66,357.55	20,993,116
20,367,397	\$0.01338	\$272,515.77	\$270,662.66	41,360,513
14,494,085	\$0.01338	\$193,930.86	\$192,612.13	55,854,598
13,897,060	\$0.01338	\$185,942.66	\$184,678.25	69,751,658
4,364,809	\$0.01338	\$58,401.14	\$58,004.02	74,116,467
12,338,863	\$0.01338	\$165,093.99	\$163,971.35	86,455,330
9,683,211	\$0.01338	\$129,561.36	\$128,680.35	96,138,541
5,759,341	\$0.01338	\$77,059.98	\$76,535.97	101,897,882
4,595,890	\$0.01338	\$61,493.01	\$61,074.86	106,493,772
7,407,613	\$0.01338	\$99,113.86	\$98,439.89	113,901,385
8,550,549	\$0.01338	\$114,406.35	\$113,628.38	122,451,934
7,649,640	\$0.01338	\$102,352.18	\$101,656.19	130,101,574
9,345,523	\$0.01338	\$125,043.10	\$124,192.80	139,447,097

9,307,464	\$0.01338	\$124,533.87	\$123,687.04	148,754,561
6,103,245	\$0.01338	\$81,661.42	\$81,106.12	154,857,806
307,517	\$0.01338	\$4,114.58	\$4,086.60	155,165,323
13,482,157	\$0.01338	\$180,391.26	\$179,164.60	168,647,480
14,304,053	\$0.01338	\$191,388.23	\$190,086.79	182,951,533
14,335,296	\$0.01338	\$191,806.26	\$190,501.98	197,286,829
9,488,941	\$0.01338	\$126,962.03	\$126,098.69	206,775,770
15,618,797	\$0.01338	\$208,979.50	\$207,558.44	222,394,567
7,227,404	\$0.01338	\$96,702.67	\$96,045.09	229,621,971
21,048,895	\$0.01338	\$281,634.22	\$279,719.10	250,670,866
17,218,838	\$0.01338	\$230,388.05	\$228,821.41	267,889,704
12,732,075	\$0.01338	\$170,355.16	\$169,196.75	280,621,779
6,649,004	\$0.01338	\$88,963.67	\$88,358.72	287,270,783
12,187,253	\$0.01338	\$163,065.45	\$161,956.60	299,458,036
11,806,256	\$0.01338	\$157,967.71	\$156,893.52	311,264,292
1,347,605	\$0.01338	\$18,030.95	\$17,908.34	312,611,897
10,722,967	\$0.01338	\$143,473.30	\$142,497.68	323,334,864
9,182,109	\$0.01338	\$122,856.62	\$122,021.19	332,516,973
12,411,736	\$0.01338	\$166,069.03	\$164,939.76	344,928,709
10,319,426	\$0.01338	\$138,073.92	\$137,135.02	355,248,135

12,031,440	\$0.01338	\$160,980.67	\$159,886.00	367,279,575
10,376,971	\$0.01338	\$138,843.87	\$137,899.73	377,656,546
7,023,130	\$0.01338	\$93,969.48	\$93,330.49	384,679,676
44,439	\$0.01338	\$594.59	\$590.55	384,724,115
16,495,070	\$0.01338	\$220,704.04	\$219,203.25	401,219,185
15,139,983	\$0.01338	\$202,572.97	\$201,195.48	416,359,168
16,787,590	\$0.01338	\$224,617.95	\$223,090.55	433,146,758
12,177,856	\$0.01338	\$162,939.71	\$161,831.72	445,324,614
21,583,107	\$0.01338	\$288,781.97	\$286,818.25	466,907,721
10,286,344	\$0.01338	\$137,631.28	\$136,695.39	477,194,065
26,842,942	\$0.01338	\$359,158.56	\$356,716.29	504,037,007
20,251,092	\$0.01338	\$270,959.61	\$269,117.09	524,288,099
18,460,616	\$0.01338	\$247,003.04	\$245,323.42	542,748,715
9,394,653	\$0.01338	\$125,700.46	\$124,845.69	552,143,368
17,706,130	\$0.01338	\$236,908.02	\$235,297.04	569,849,498
14,738,880	\$0.01338	\$197,206.21	\$195,865.21	584,588,378
10,142,475	\$0.01338	\$135,706.32	\$134,783.51	594,730,853
6,247,715	\$0.01338	\$83,594.43	\$83,025.98	600,978,568
11,247,353	\$0.01338	\$150,489.58	\$149,466.25	612,225,921
16,918,475	\$0.01338	\$226,369.20	\$224,829.88	629,144,396

13,180,748	\$0.01338	\$176,358.41	\$175,159.17	642,325,144
15,595,661	\$0.01338	\$208,669.94	\$207,250.99	657,920,805
13,712,854	\$0.01338	\$183,477.99	\$182,230.34	671,633,659
11,002,748	\$0.01338	\$147,216.77	\$146,215.69	682,636,407
218,883	\$0.01338	\$2,928.65	\$2,908.74	682,855,290
300,791	\$0.01338	\$4,024.58	\$3,997.22	683,156,081
20,303,353	\$0.01338	\$271,658.86	\$269,811.58	703,459,434
14,368,981	\$0.01338	\$192,256.97	\$190,949.62	717,828,415
27,052,374	\$0.01338	\$361,960.76	\$359,499.43	744,880,789
15,162,611	\$0.01338	\$202,875.74	\$201,496.18	760,043,400
23,188,114	\$0.01338	\$310,256.97	\$308,147.22	783,231,514
14,905,922	\$0.01338	\$199,441.24	\$198,085.04	798,137,436
29,040,963	\$0.01338	\$388,568.08	\$385,925.82	827,178,399
24,184,603	\$0.01338	\$323,589.99	\$321,389.58	851,363,002
18,831,257	\$0.01338	\$251,962.22	\$250,248.88	870,194,259
10,471,471	\$0.01338	\$140,108.28	\$139,155.55	880,665,730
16,558,875	\$0.01338	\$221,557.75	\$220,051.15	897,224,605
15,811,498	\$0.01338	\$211,557.84	\$210,119.25	913,036,103
10,510,392	\$0.01338	\$140,629.04	\$139,672.77	923,546,495
7,688,223	\$0.01338	\$102,868.42	\$102,168.92	931,234,718

11,802,719	\$0.01338	\$157,920.38	\$156,846.52	943,037,437
20,121,833	\$0.01338	\$269,230.13	\$267,399.36	963,159,270
8,386,527	\$0.01338	\$112,211.73	\$111,448.69	971,545,797
15,161,496	\$0.01338	\$202,860.82	\$201,481.36	986,707,293
15,317,466	\$0.01338	\$204,947.70	\$203,554.05	1,002,024,759
9,808,835	\$0.01338	\$131,242.21	\$130,349.77	1,011,833,594
219,964	\$0.01338	\$2,943.12	\$2,923.11	1,012,053,558
222,865	\$0.01338	\$2,981.93	\$2,961.66	1,012,276,423
39,280,610	\$0.01338	\$525,574.56	\$522,000.65	1,051,557,033
20,925,664	\$0.01338	\$279,985.38	\$278,081.48	1,072,482,697
14,308,762	\$0.01338	\$191,451.24	\$190,149.37	1,086,791,459
21,894,592	\$0.01338	\$292,949.64	\$290,957.58	1,108,686,051
14,887,228	\$0.01338	\$199,191.11	\$197,836.61	1,123,573,279
27,416,878	\$0.01338	\$366,837.83	\$364,343.33	1,150,990,157
22,594,295	\$0.01338	\$302,311.67	\$300,255.95	1,173,584,452
12,512,393	\$0.01338	\$167,415.82	\$166,277.39	1,186,096,845
11,363,961	\$0.01338	\$152,049.80	\$151,015.86	1,197,460,806
15,614,408	\$0.01338	\$208,920.78	\$207,500.12	1,213,075,214
13,524,168	\$0.01338	\$180,953.37	\$179,722.88	1,226,599,382
11,527,139	\$0.01338	\$154,233.12	\$153,184.33	1,238,126,521

5,081,435	\$0.01338	\$67,989.60	\$67,527.27	1,243,207,956
11,013,729	\$0.01338	\$147,363.69	\$146,361.62	1,254,221,685
13,541,806	\$0.01338	\$181,189.36	\$179,957.28	1,267,763,491
11,856,111	\$0.01338	\$158,634.77	\$157,556.05	1,279,619,602
13,361,525	\$0.01338	\$178,777.20	\$177,561.52	1,292,981,127
10,055,872	\$0.01338	\$134,547.57	\$133,632.64	1,303,036,999
9,409,137	\$0.01338	\$125,894.25	\$125,038.17	1,312,446,136
15,873,323	\$0.01338	\$212,385.06	\$210,940.84	1,328,319,459
14,586,994	\$0.01338	\$195,173.98	\$193,846.80	1,342,906,453
13,810,187	\$0.01338	\$184,780.30	\$183,523.80	1,356,716,640
10,575,261	\$0.01338	\$141,496.99	\$140,534.81	1,367,291,901
13,804,102	\$0.01338	\$184,698.88	\$183,442.93	1,381,096,003
10,196,881	\$0.01338	\$136,434.27	\$135,506.51	1,391,292,884
18,691,271	\$0.01338	\$250,089.21	\$248,388.60	1,409,984,155
17,137,826	\$0.01338	\$229,304.11	\$227,744.84	1,427,121,981
11,107,559	\$0.01338	\$148,619.14	\$147,608.53	1,438,229,540
8,554,764	\$0.01338	\$114,462.74	\$113,684.40	1,446,784,304
8,510,794	\$0.01338	\$113,874.42	\$113,100.08	1,455,295,098
11,942,200	\$0.01338	\$159,786.64	\$158,700.09	1,467,237,298
7,614,279	\$0.01338	\$101,879.05	\$101,186.28	1,474,851,577

4,877,428	\$0.01338	\$65,259.99	\$64,816.22	1,479,729,005
8,562,106	\$0.01338	\$114,560.98	\$113,781.96	1,488,291,111
9,365,137	\$0.01338	\$125,305.53	\$124,453.46	1,497,656,248
8,288,820	\$0.01338	\$110,904.41	\$110,150.26	1,505,945,068
10,337,975	\$0.01338	\$138,322.11	\$137,381.52	1,516,283,043
9,784,278	\$0.01338	\$130,913.64	\$130,023.43	1,526,067,321
6,877,853	\$0.01338	\$92,025.67	\$91,399.90	1,532,945,174
188,212	\$0.01338	\$2,518.28	\$2,501.15	1,533,133,386
53,111	\$0.01338	\$710.63	\$705.79	1,533,186,497
41,680,820	\$0.01338	\$557,689.37	\$553,897.08	1,574,867,317
9,452,933	\$0.01338	\$126,480.24	\$125,620.18	1,584,320,250
17,060,771	\$0.01338	\$228,273.12	\$226,720.86	1,601,381,021
11,507,835	\$0.01338	\$153,974.83	\$152,927.80	1,612,888,856
18,652,808	\$0.01338	\$249,574.57	\$247,877.46	1,631,541,664
15,834,975	\$0.01338	\$211,871.97	\$210,431.24	1,647,376,639
9,692,875	\$0.01338	\$129,690.67	\$128,808.77	1,657,069,514
9,477,529	\$0.01338	\$126,809.34	\$125,947.03	1,666,547,043
12,232,695	\$0.01338	\$163,673.46	\$162,560.48	1,678,779,738
18,038,437	\$0.01338	\$241,354.29	\$239,713.08	1,696,818,175
2,475,070	\$0.01338	\$33,116.44	\$32,891.24	1,699,293,245

5,488,445	\$0.01338	\$73,435.39	\$72,936.03	1,704,781,690
9,256,197	\$0.01338	\$123,847.92	\$123,005.75	1,714,037,887
10,533,874	\$0.01338	\$140,943.23	\$139,984.82	1,724,571,761
(10,062)	\$0.01338	-\$134.63	-\$133.71	1,724,561,699
10,874,680	\$0.01338	\$145,503.22	\$144,513.80	1,735,436,379
7,307,717	\$0.01338	\$97,777.25	\$97,112.37	1,742,744,096
13,366,096	\$0.01338	\$178,838.36	\$177,622.26	1,756,110,192
14,340,520	\$0.01338	\$191,876.16	\$190,571.40	1,770,450,712
232,268	\$0.01338	\$3,107.75	\$3,086.61	1,770,682,980
36,620,351	\$0.01338	\$489,980.30	\$486,648.43	36,620,351
23,545,972	\$0.01338	\$315,045.11	\$312,902.80	60,166,323
5,411,781	\$0.01338	\$72,409.63	\$71,917.24	65,578,104
21,531,257	\$0.01338	\$288,088.22	\$286,129.22	87,109,361
14,931,323	\$0.01338	\$199,781.10	\$198,422.59	102,040,684
26,525,838	\$0.01338	\$354,915.71	\$352,502.29	128,566,522
21,390,032	\$0.01338	\$286,198.63	\$284,252.48	149,956,554
13,179,930	\$0.01338	\$176,347.46	\$175,148.30	163,136,484
14,343,648	\$0.01338	\$191,918.01	\$190,612.97	177,480,132
14,092,055	\$0.01338	\$188,551.70	\$187,269.54	191,572,187
14,340,332	\$0.01338	\$191,873.64	\$190,568.90	205,912,519

11,211,236	\$0.01338	\$150,006.34	\$148,986.29	217,123,755
5,371,751	\$0.01338	\$71,874.03	\$71,385.28	222,495,506
12,005,563	\$0.01338	\$160,634.43	\$159,542.12	234,501,069
12,413,752	\$0.01338	\$166,096.00	\$164,966.55	246,914,821
174,710	\$0.01338	\$2,337.62	\$2,321.72	247,089,531
11,005,683	\$0.01338	\$147,256.04	\$146,254.70	258,095,214
9,738,669	\$0.01338	\$130,303.39	\$129,417.33	267,833,883
16,452,266	\$0.01338	\$220,131.32	\$218,634.43	284,286,149
9,464,175	\$0.01338	\$126,630.66	\$125,769.57	293,750,324
24,968,286	\$0.01338	\$334,075.67	\$331,803.95	318,718,610
15,732,294	\$0.01338	\$210,498.09	\$209,066.71	334,450,904
18,842,214	\$0.01338	\$252,108.82	\$250,394.48	353,293,118
13,814,026	\$0.01338	\$184,831.67	\$183,574.81	367,107,144
22,640,273	\$0.01338	\$302,926.85	\$300,866.95	389,747,417
13,065,548	\$0.01338	\$174,817.03	\$173,628.28	402,812,965
30,647,779	\$0.01338	\$410,067.28	\$407,278.83	433,460,744
20,790,924	\$0.01338	\$278,182.56	\$276,290.92	454,251,668
14,910,870	\$0.01338	\$199,507.44	\$198,150.79	469,162,538
15,421,440	\$0.01338	\$206,338.87	\$204,935.76	484,583,978
15,820,827	\$0.01338	\$211,682.67	\$210,243.22	500,404,805

17,495,725	\$0.01338	\$234,092.80	\$232,500.97	517,900,530
11,788,865	\$0.01338	\$157,735.01	\$156,662.42	529,689,395
33,008	\$0.01338	\$441.65	\$438.64	529,722,403
14,426,352	\$0.01338	\$193,024.59	\$191,712.02	544,148,755
14,827,861	\$0.01338	\$198,396.78	\$197,047.68	558,976,616
16,738,900	\$0.01338	\$223,966.48	\$222,443.51	575,715,516
8,044,734	\$0.01338	\$107,638.54	\$106,906.60	583,760,250
13,714,008	\$0.01338	\$183,493.43	\$182,245.67	597,474,258
8,961,854	\$0.01338	\$119,909.61	\$119,094.22	606,436,112
111,614	\$0.01338	\$1,493.40	\$1,483.24	606,547,726
107,785	\$0.01338	\$1,442.16	\$1,432.36	606,655,511
35,825,145	\$0.00948	\$339,622.37	\$337,584.64	642,480,656
19,434,624	\$0.00948	\$184,240.24	\$183,134.79	661,915,280
12,281,628	\$0.00948	\$116,429.83	\$115,731.25	674,196,908
20,547,494	\$0.00948	\$194,790.24	\$193,621.50	694,744,402
15,621,251	\$0.00948	\$148,089.46	\$147,200.92	710,365,653
29,208,872	\$0.00948	\$276,900.11	\$275,238.71	739,574,525
21,844,486	\$0.00948	\$207,085.73	\$205,843.21	761,419,011
13,629,625	\$0.00948	\$129,208.85	\$128,433.59	775,048,636
13,131,435	\$0.00948	\$124,486.00	\$123,739.09	788,180,071

21,563,049	\$0.00948	\$204,417.70	\$203,191.20	809,743,120
5,787,586	\$0.00948	\$54,866.32	\$54,537.12	815,530,706
11,725,115	\$0.00948	\$111,154.09	\$110,487.17	827,255,821
7,231,119	\$0.00948	\$68,551.01	\$68,139.70	834,486,940
10,773,104	\$0.00948	\$102,129.03	\$101,516.25	845,260,044
12,370,472	\$0.00948	\$117,272.07	\$116,568.44	857,630,516
11,694,529	\$0.00948	\$110,864.13	\$110,198.95	869,325,045
7,975,741	\$0.00948	\$75,610.02	\$75,156.36	877,300,786
20,043,963	\$0.00948	\$190,016.77	\$188,876.67	897,344,749
9,011,175	\$0.00948	\$85,425.94	\$84,913.38	906,355,924
18,142,837	\$0.00948	\$171,994.09	\$170,962.13	924,498,761
16,680,679	\$0.00948	\$158,132.84	\$157,184.04	941,179,440
16,616,489	\$0.00948	\$157,524.32	\$156,579.17	957,795,929
11,332,054	\$0.00948	\$107,427.87	\$106,783.30	969,127,983
19,328,534	\$0.00948	\$183,234.50	\$182,135.10	988,456,517
14,855,183	\$0.00948	\$140,827.13	\$139,982.17	1,003,311,700
28,875,197	\$0.00948	\$273,736.87	\$272,094.45	1,032,186,897
18,999,193	\$0.00948	\$180,112.35	\$179,031.68	1,051,186,090
12,654,018	\$0.00948	\$119,960.09	\$119,240.33	1,063,840,108
12,663,759	\$0.00948	\$120,052.44	\$119,332.12	1,076,503,867

13,448,061	\$0.00948	\$127,487.62	\$126,722.69	1,089,951,928
13,690,876	\$0.00948	\$129,789.50	\$129,010.77	1,103,642,804
9,249,163	\$0.00948	\$87,682.07	\$87,155.97	1,112,891,967
4,474,271	\$0.00948	\$42,416.09	\$42,161.59	1,117,366,238
10,464,738	\$0.00948	\$99,205.72	\$98,610.48	1,127,830,976
10,601,866	\$0.00948	\$100,505.69	\$99,902.66	1,138,432,842
9,513,251	\$0.00948	\$90,185.62	\$89,644.51	1,147,946,093
11,691,507	\$0.00948	\$110,835.49	\$110,170.47	1,159,637,600
10,723,819	\$0.00948	\$101,661.80	\$101,051.83	1,170,361,419
7,714,667	\$0.00948	\$73,135.04	\$72,696.23	1,178,076,086
170,653	\$0.00948	\$1,617.79	\$1,608.08	1,178,246,739
17,372,731	\$0.00948	\$164,693.49	\$163,705.33	1,195,619,470
13,959,041	\$0.00948	\$132,331.71	\$131,537.72	1,209,578,511
15,130,155	\$0.00948	\$143,433.87	\$142,573.27	1,224,708,666
3,789,790	\$0.00948	\$35,927.21	\$35,711.65	1,228,498,456
23,454,801	\$0.00948	\$222,351.51	\$221,017.40	1,251,953,257
13,438,958	\$0.00948	\$127,401.32	\$126,636.91	1,265,392,215
22,598,010	\$0.00948	\$214,229.13	\$212,943.76	1,287,990,225
16,093,211	\$0.00948	\$152,563.64	\$151,648.26	1,304,083,436
10,414,032	\$0.00948	\$98,725.02	\$98,132.67	1,314,497,468

11,305,625	\$0.00948	\$107,177.33	\$106,534.26	1,325,803,093
148,567	\$0.00948	\$1,408.42	\$1,399.96	1,325,951,660
12,694,342	\$0.00948	\$120,342.36	\$119,620.31	1,338,646,002
10,755,341	\$0.00948	\$101,960.63	\$101,348.87	1,349,401,343
8,455,845	\$0.00948	\$80,161.41	\$79,680.44	1,357,857,188
58,969	\$0.00948	\$559.03	\$555.67	1,357,916,157
5,719,674	\$0.00948	\$54,222.51	\$53,897.17	1,363,635,831
9,374,697	\$0.00948	\$88,872.13	\$88,338.89	1,373,010,528
10,753,869	\$0.00948	\$101,946.68	\$101,335.00	1,383,764,397
8,823,310	\$0.00948	\$83,644.98	\$83,143.11	1,392,587,707
11,028,279	\$0.00948	\$104,548.08	\$103,920.80	1,403,615,986
10,920,176	\$0.00948	\$103,523.27	\$102,902.13	1,414,536,162
7,388,963	\$0.00948	\$70,047.37	\$69,627.09	1,421,925,125
185,507	\$0.00948	\$1,758.61	\$1,748.05	1,422,110,632
14,528,602	\$0.00948	\$137,731.15	\$136,904.76	1,436,639,234
12,618,477	\$0.00948	\$119,623.16	\$118,905.42	1,449,257,711
14,852,272	\$0.00948	\$140,799.54	\$139,954.74	1,464,109,983
8,531,853	\$0.00948	\$80,881.97	\$80,396.67	1,472,641,836
18,379,844	\$0.00948	\$174,240.92	\$173,195.48	1,491,021,680
11,799,181	\$0.00948	\$111,856.24	\$111,185.10	1,502,820,861

21,438,721	\$0.00948	\$203,239.08	\$202,019.64	1,524,259,582
16,419,929	\$0.00948	\$155,660.93	\$154,726.96	1,540,679,511
10,741,924	\$0.00948	\$101,833.44	\$101,222.44	1,551,421,435
10,926,099	\$0.00948	\$103,579.42	\$102,957.94	1,562,347,534
10,187,903	\$0.00948	\$96,581.32	\$96,001.83	1,572,535,437
10,019,278	\$0.00948	\$94,982.76	\$94,412.86	1,582,554,715
7,056,106	\$0.00948	\$66,891.88	\$66,490.53	1,589,610,821
5,398,627	\$0.00948	\$51,178.98	\$50,871.91	1,595,009,448
7,903,563	\$0.00948	\$74,925.78	\$74,476.22	1,602,913,011
8,350,217	\$0.00948	\$79,160.06	\$78,685.10	1,611,263,228
8,032,793	\$0.00948	\$76,150.88	\$75,693.97	1,619,296,021
10,816,132	\$0.00948	\$102,536.93	\$101,921.71	1,630,112,153
9,094,491	\$0.00948	\$86,215.77	\$85,698.48	1,639,206,644
6,291,659	\$0.00948	\$59,644.93	\$59,287.06	1,645,498,303
49,286	\$0.00948	\$467.23	\$464.43	49,286
14,412,974	\$0.00948	\$136,634.99	\$135,815.18	14,462,260
12,057,660	\$0.00948	\$114,306.62	\$113,620.78	26,519,920
12,899,758	\$0.00948	\$122,289.71	\$121,555.97	39,419,678
9,135,684	\$0.00948	\$86,606.28	\$86,086.65	48,555,362
14,812,851	\$0.00948	\$140,425.83	\$139,583.27	63,368,213

11,947,326	\$0.00948	\$113,260.65	\$112,581.09	75,315,539
22,066,757	\$0.00948	\$209,192.86	\$207,937.70	97,382,296
14,880,728	\$0.00948	\$141,069.30	\$140,222.89	112,263,024
9,496,671	\$0.00948	\$90,028.44	\$89,488.27	121,759,695
8,743,458	\$0.00948	\$82,887.98	\$82,390.65	130,503,153
12,663,086	\$0.00948	\$120,046.06	\$119,325.78	143,166,239
10,626,227	\$0.00948	\$100,736.63	\$100,132.21	153,792,466
7,805,188	\$0.00948	\$73,993.18	\$73,549.22	161,597,654
6,870,732	\$0.00948	\$65,134.54	\$64,743.73	168,468,386
6,611,863	\$0.00948	\$62,680.46	\$62,304.38	175,080,249
10,567,852	\$0.00948	\$100,183.24	\$99,582.14	185,648,101
9,064,290	\$0.00948	\$85,929.47	\$85,413.89	194,712,391
10,254,678	\$0.00948	\$97,214.35	\$96,631.06	204,967,069
8,080,962	\$0.00948	\$76,607.52	\$76,147.87	213,048,031
7,812,427	\$0.00948	\$74,061.81	\$73,617.44	220,860,458
372,449	\$0.00948	\$3,530.82	\$3,509.63	221,232,907
14,465,531	\$0.00948	\$137,133.23	\$136,310.43	235,698,438
12,355,150	\$0.00948	\$117,126.82	\$116,424.06	248,053,588
13,901,241	\$0.00948	\$131,783.76	\$130,993.06	261,954,829
13,858,187	\$0.00948	\$131,375.61	\$130,587.36	275,813,016

19,687,448	\$0.00948	\$186,637.01	\$185,517.18	295,500,464
12,993,679	\$0.00948	\$123,180.08	\$122,441.00	308,494,143
26,817,319	\$0.00948	\$254,228.18	\$252,702.82	335,311,462
20,608,236	\$0.00948	\$195,366.08	\$194,193.88	355,919,698
12,947,463	\$0.00948	\$122,741.95	\$122,005.50	368,867,161
12,745,061	\$0.00948	\$120,823.18	\$120,098.24	381,612,222
15,782,669	\$0.00948	\$149,619.70	\$148,721.98	397,394,891
15,268,255	\$0.00948	\$144,743.06	\$143,874.60	412,663,146
8,551,612	\$0.00948	\$81,069.28	\$80,582.87	421,214,758
6,103,556	\$0.00948	\$57,861.71	\$57,514.54	427,318,314
13,727,897	\$0.00948	\$130,140.46	\$129,359.62	441,046,211
14,419,556	\$0.00948	\$136,697.39	\$135,877.21	455,465,767
13,068,619	\$0.00948	\$123,890.51	\$123,147.17	468,534,386
14,549,836	\$0.00948	\$137,932.45	\$137,104.85	483,084,222
15,203,285	\$0.00948	\$144,127.14	\$143,262.38	498,287,507
11,049,753	\$0.00948	\$104,751.66	\$104,123.15	509,337,260
161,103	\$0.00948	\$1,527.26	\$1,518.09	509,498,363
20,741,762	\$0.00948	\$196,631.90	\$195,452.11	530,240,125
179,666	\$0.00948	\$1,703.23	\$1,693.01	530,419,791
19,524,199	\$0.00948	\$185,089.41	\$183,978.87	549,943,990

21,462,317	\$0.00948	\$203,462.77	\$202,241.99	571,406,307
18,608,977	\$0.00948	\$176,413.10	\$175,354.62	590,015,284
17,601,659	\$0.00948	\$166,863.73	\$165,862.54	607,616,943
18,136,674	\$0.00948	\$171,935.67	\$170,904.06	625,753,617
34,148,010	\$0.00948	\$323,723.13	\$321,780.80	659,901,627
24,481,681	\$0.00948	\$232,086.34	\$230,693.82	684,383,308
13,697,760	\$0.00948	\$129,854.76	\$129,075.64	698,081,068
9,526,890	\$0.00948	\$90,314.92	\$89,773.03	707,607,958
20,580,676	\$0.00948	\$195,104.81	\$193,934.18	728,188,634
15,688,300	\$0.00948	\$148,725.08	\$147,832.73	743,876,934
8,867,065	\$0.00948	\$84,059.78	\$83,555.42	752,743,999
6,440,444	\$0.00948	\$61,055.41	\$60,689.08	759,184,443
12,069,729	\$0.00948	\$114,421.03	\$113,734.50	771,254,172
10,840,834	\$0.00948	\$102,771.11	\$102,154.48	782,095,006
18,267,706	\$0.00948	\$173,177.85	\$172,138.79	800,362,712
14,651,480	\$0.00948	\$138,896.03	\$138,062.65	815,014,192
12,868,252	\$0.00948	\$121,991.03	\$121,259.08	827,882,444
9,212,821	\$0.00948	\$87,337.54	\$86,813.52	837,095,265
165,058	\$0.00948	\$1,564.75	\$1,555.36	837,260,323
18,595,153	\$0.00948	\$176,282.05	\$175,224.36	855,855,476

14,623,475	\$0.00948	\$138,630.54	\$137,798.76	870,478,951
16,818,335	\$0.00948	\$159,437.82	\$158,481.19	887,297,286
11,743,109	\$0.00948	\$111,324.67	\$110,656.73	899,040,395
19,786,741	\$0.00948	\$187,578.30	\$186,452.83	918,827,136
14,810,335	\$0.00948	\$140,401.98	\$139,559.56	933,637,471
24,814,396	\$0.00948	\$235,240.47	\$233,829.03	958,451,867
18,023,381	\$0.00948	\$170,861.65	\$169,836.48	976,475,248
11,065,591	\$0.00948	\$104,901.80	\$104,272.39	987,540,839
12,394,763	\$0.00948	\$117,502.35	\$116,797.34	999,935,602
12,711,433	\$0.00948	\$120,504.38	\$119,781.36	1,012,647,035
10,962,825	\$0.00948	\$103,927.58	\$103,304.02	1,023,609,860
6,831,167	\$0.00948	\$64,759.46	\$64,370.91	1,030,441,027
6,515,891	\$0.00948	\$61,770.65	\$61,400.02	1,036,956,918
9,193,407	\$0.00948	\$87,153.50	\$86,630.58	1,046,150,325
10,693,275	\$0.00948	\$101,372.25	\$100,764.01	1,056,843,600
8,562,320	\$0.00948	\$81,170.79	\$80,683.77	1,065,405,920
10,847,724	\$0.00948	\$102,836.42	\$102,219.40	1,076,253,644
9,731,831	\$0.00948	\$92,257.76	\$91,704.21	1,085,985,475
7,318,115	\$0.00948	\$69,375.73	\$68,959.48	1,093,303,590
12,723,297	\$0.00948	\$120,616.86	\$119,893.15	1,106,026,887

9,011,545	\$0.00948	\$85,429.45	\$84,916.87	1,115,038,432
14,370,753	\$0.00948	\$136,234.74	\$135,417.33	1,129,409,185
8,939,528	\$0.00948	\$84,746.73	\$84,238.25	1,138,348,713
14,299,140	\$0.00948	\$135,555.85	\$134,742.51	1,152,647,853
10,755,525	\$0.00948	\$101,962.38	\$101,350.60	1,163,403,378
19,563,328	\$0.00948	\$185,460.35	\$184,347.59	1,182,966,706
13,587,893	\$0.00948	\$128,813.23	\$128,040.35	1,196,554,599
5,456,419	\$0.00948	\$51,726.85	\$51,416.49	1,202,011,018
12,703,437	\$0.00948	\$120,428.58	\$119,706.01	1,214,714,455
11,285,027	\$0.00948	\$106,982.06	\$106,340.16	1,225,999,482
147,585	\$0.00948	\$1,399.11	\$1,390.71	1,226,147,067
12,545,123	\$0.00948	\$118,927.77	\$118,214.20	1,238,692,190
10,111,497	\$0.00948	\$95,856.99	\$95,281.85	1,248,803,687
7,849,742	\$0.00948	\$74,415.55	\$73,969.06	1,256,653,429
9,263,899	\$0.00948	\$87,821.76	\$87,294.83	1,265,917,328
9,082,398	\$0.00948	\$86,101.13	\$85,584.53	1,274,999,726
8,500,349	\$0.00948	\$80,583.31	\$80,099.81	1,283,500,075
10,029,213	\$0.00948	\$95,076.94	\$94,506.48	1,293,529,288
6,020,591	\$0.00948	\$57,075.20	\$56,732.75	1,299,549,879
239,313	\$0.00948	\$2,268.69	\$2,255.08	1,299,789,192

41,241	\$0.00948	\$390.96	\$388.62	1,299,830,433
34,960,117	\$0.00948	\$331,421.91	\$329,433.38	1,334,790,550
10,237,151	\$0.00948	\$97,048.19	\$96,465.90	1,345,027,701
12,807,901	\$0.00948	\$121,418.90	\$120,690.39	1,357,835,602
12,297,404	\$0.00948	\$116,579.39	\$115,879.91	1,370,133,006
22,911,224	\$0.00948	\$217,198.40	\$215,895.21	1,393,044,230
13,165,842	\$0.00948	\$124,812.18	\$124,063.31	1,406,210,072
10,349,148	\$0.00948	\$98,109.92	\$97,521.26	1,416,559,220
12,546,736	\$0.00948	\$118,943.06	\$118,229.40	1,429,105,956
10,846,792	\$0.00948	\$102,827.59	\$102,210.62	1,439,952,748
12,591,850	\$0.00948	\$119,370.74	\$118,654.51	1,452,544,598
8,938,925	\$0.00948	\$84,741.01	\$84,232.56	1,461,483,523
142,203	\$0.00948	\$1,348.08	\$1,340.00	1,461,625,726
10,347,116	\$0.00948	\$98,090.66	\$97,502.12	1,471,972,842
10,530,597	\$0.00948	\$99,830.06	\$99,231.08	1,482,503,439
8,967,118	\$0.00948	\$85,008.28	\$84,498.23	1,491,470,557
7,424,036	\$0.00948	\$70,379.86	\$69,957.58	1,498,894,593
15,524,377	\$0.00948	\$147,171.09	\$146,288.07	1,514,418,970
7,426,125	\$0.00948	\$70,399.67	\$69,977.27	1,521,845,095
115,556	\$0.00948	\$1,095.47	\$1,088.90	1,521,960,651

11,448,763	\$0.00948	\$108,534.27	\$107,883.07	1,533,409,414
22,816,750	\$0.00948	\$216,302.79	\$215,004.97	22,816,750
17,800,340	\$0.00948	\$168,747.22	\$167,734.74	40,617,090
11,769,543	\$0.00948	\$111,575.27	\$110,905.82	52,386,633
19,552,546	\$0.00948	\$185,358.14	\$184,245.99	71,939,179
23,856,979	\$0.00948	\$226,164.16	\$224,807.18	95,796,158
21,065,791	\$0.00948	\$199,703.70	\$198,505.48	116,861,949
20,737,989	\$0.00948	\$196,596.14	\$195,416.56	137,599,938
14,310,156	\$0.00948	\$135,660.28	\$134,846.32	151,910,094
11,321,230	\$0.00948	\$107,325.26	\$106,681.31	163,231,324
14,609,627	\$0.00948	\$138,499.26	\$137,668.27	177,840,951
13,872,495	\$0.00948	\$131,511.25	\$130,722.19	191,713,446
10,242,616	\$0.00948	\$97,100.00	\$96,517.40	201,956,062
8,288,524	\$0.00948	\$78,575.21	\$78,103.76	210,244,586
9,081,987	\$0.00948	\$86,097.24	\$85,580.65	219,326,573
13,125,638	\$0.00948	\$124,431.05	\$123,684.46	232,452,211
113,333	\$0.00948	\$1,074.40	\$1,067.95	232,565,544
12,552,690	\$0.00948	\$118,999.50	\$118,285.50	245,118,234
14,958,448	\$0.00948	\$141,806.09	\$140,955.25	260,076,682
14,289,673	\$0.00948	\$135,466.10	\$134,653.30	274,366,355

10,468,557	\$0.00948	\$99,241.92	\$98,646.47	284,834,912
19,615,193	\$0.00948	\$185,952.03	\$184,836.32	304,450,105
17,277,932	\$0.00948	\$163,794.80	\$162,812.03	321,728,037
19,796,868	\$0.00948	\$187,674.31	\$186,548.26	341,524,905
13,913,206	\$0.00948	\$131,897.19	\$131,105.81	355,438,111
22,868,897	\$0.00948	\$216,797.14	\$215,496.36	378,307,008
16,235,074	\$0.00948	\$153,908.50	\$152,985.05	394,542,082
29,433,954	\$0.00948	\$279,033.88	\$277,359.68	423,976,036
21,960,770	\$0.00948	\$208,188.10	\$206,938.97	445,936,806
14,764,626	\$0.00948	\$139,968.65	\$139,128.84	460,701,432
12,506,862	\$0.00948	\$118,565.05	\$117,853.66	473,208,294
18,452,242	\$0.00948	\$174,927.25	\$173,877.69	491,660,536
19,161,591	\$0.00948	\$181,651.88	\$180,561.97	510,822,127
2,052,267	\$0.00948	\$19,455.49	\$19,338.76	512,874,394
7,268,300	\$0.00948	\$68,903.48	\$68,490.06	520,142,694
14,339,657	\$0.00948	\$135,939.95	\$135,124.31	534,482,351
12,754,167	\$0.00948	\$120,909.50	\$120,184.05	547,236,518
10,598,500	\$0.00948	\$100,473.78	\$99,870.94	557,835,018
13,819,078	\$0.00948	\$131,004.86	\$130,218.83	571,654,096
11,709,581	\$0.00948	\$111,006.83	\$110,340.79	583,363,677

8,787,068	\$0.00948	\$83,301.40	\$82,801.60	592,150,745
(33,935)	\$0.00948	-\$321.70	-\$319.77	592,116,810
76,154	\$0.00948	\$721.94	\$717.61	592,192,964
33,957,470	\$0.01005	\$341,272.57	\$338,747.16	626,150,434
16,585,029	\$0.01005	\$166,679.54	\$165,446.11	642,735,463
12,322,797	\$0.01005	\$123,844.11	\$122,927.66	655,058,260
17,789,711	\$0.01005	\$178,786.60	\$177,463.57	672,847,971
14,226,012	\$0.01005	\$142,971.42	\$141,913.43	687,073,983
28,072,928	\$0.01005	\$282,132.93	\$280,045.14	715,146,911
18,099,311	\$0.01005	\$181,898.08	\$180,552.03	733,246,222
12,800,798	\$0.01005	\$128,648.02	\$127,696.02	746,047,020
12,719,085	\$0.01005	\$127,826.80	\$126,880.89	758,766,105
13,672,739	\$0.01005	\$137,411.03	\$136,394.19	772,438,844
14,034,599	\$0.01005	\$141,047.72	\$140,003.97	786,473,443
10,979,914	\$0.01005	\$110,348.14	\$109,531.56	797,453,357
6,376,292	\$0.01005	\$64,081.73	\$63,607.53	803,829,649
10,394,415	\$0.01005	\$104,463.87	\$103,690.84	814,224,064
11,606,998	\$0.01005	\$116,650.33	\$115,787.12	825,831,062
11,702,218	\$0.01005	\$117,607.29	\$116,737.00	837,533,280
13,381,203	\$0.01005	\$134,481.09	\$133,485.93	850,914,483

11,862,048	\$0.01005	\$119,213.58	\$118,331.40	862,776,531
8,739,645	\$0.01005	\$87,833.43	\$87,183.46	871,516,176
18,488,776	\$0.01005	\$185,812.20	\$184,437.19	890,004,952
16,636,953	\$0.01005	\$167,201.38	\$165,964.09	906,641,905
14,616,333	\$0.01005	\$146,894.15	\$145,807.13	921,258,238
14,408,769	\$0.01005	\$144,808.13	\$143,736.55	935,667,007
14,660,533	\$0.01005	\$147,338.36	\$146,248.05	950,327,540
13,167,347	\$0.01005	\$132,331.84	\$131,352.58	963,494,887
26,462,373	\$0.01005	\$265,946.85	\$263,978.84	989,957,260
17,286,294	\$0.01005	\$173,727.25	\$172,441.67	1,007,243,554
11,615,304	\$0.01005	\$116,733.81	\$115,869.98	1,018,858,858
11,973,892	\$0.01005	\$120,337.61	\$119,447.12	1,030,832,750
13,294,923	\$0.01005	\$133,613.98	\$132,625.23	1,044,127,673
9,835,017	\$0.01005	\$98,841.92	\$98,110.49	1,053,962,690
9,731,856	\$0.01005	\$97,805.15	\$97,081.39	1,063,694,546
5,253,996	\$0.01005	\$52,802.66	\$52,411.92	1,068,948,542
8,898,564	\$0.01005	\$89,430.57	\$88,768.78	1,077,847,106
10,448,573	\$0.01005	\$105,008.16	\$104,231.10	1,088,295,679
1,718,532	\$0.01005	\$17,271.25	\$17,143.44	1,090,014,211
18,214,942	\$0.01005	\$183,060.17	\$181,705.52	1,108,229,153

10,455,667	\$0.01005	\$105,079.45	\$104,301.87	1,118,684,820
7,122,263	\$0.01005	\$71,578.74	\$71,049.06	1,125,807,083
66,408	\$0.01005	\$667.40	\$662.46	1,125,873,491
112,989	\$0.01005	\$1,135.54	\$1,127.14	1,125,986,480
29,251,339	\$0.01005	\$293,975.96	\$291,800.53	1,155,237,819
15,053,945	\$0.01005	\$151,292.15	\$150,172.59	1,170,291,764
10,346,872	\$0.01005	\$103,986.06	\$103,216.57	1,180,638,636
18,595,922	\$0.01005	\$186,889.02	\$185,506.04	1,199,234,558
12,958,786	\$0.01005	\$130,235.80	\$129,272.05	1,212,193,344
23,573,290	\$0.01005	\$236,911.56	\$235,158.42	1,235,766,634
16,883,875	\$0.01005	\$169,682.94	\$168,427.29	1,252,650,509
150,525	\$0.01005	\$1,512.78	\$1,501.58	1,252,801,034
12,384,052	\$0.01005	\$124,459.72	\$123,538.72	1,265,185,086
12,853,741	\$0.01005	\$129,180.10	\$128,224.16	1,278,038,827
12,494,034	\$0.01005	\$125,565.04	\$124,635.86	1,290,532,861
11,653,050	\$0.01005	\$117,113.15	\$116,246.52	1,302,185,911
9,122,393	\$0.01005	\$91,680.05	\$91,001.62	1,311,308,304
14,433	\$0.01005	\$145.05	\$143.98	1,311,322,737
6,330,718	\$0.01005	\$63,623.72	\$63,152.90	1,317,653,455
10,307,674	\$0.01005	\$103,592.12	\$102,825.54	1,327,961,129

11,228,385	\$0.01005	\$112,845.27	\$112,010.21	1,339,189,514
9,567,627	\$0.01005	\$96,154.65	\$95,443.11	1,348,757,141
12,993,327	\$0.01005	\$130,582.94	\$129,616.62	1,361,750,468
12,126,755	\$0.01005	\$121,873.89	\$120,972.02	1,373,877,223
8,300,792	\$0.01005	\$83,422.96	\$82,805.63	1,382,178,015
(24,289)	\$0.01005	-\$244.10	-\$242.30	1,382,153,726
16,445,867	\$0.01005	\$165,280.96	\$164,057.88	1,398,599,593
15,248,467	\$0.01005	\$153,247.09	\$152,113.06	1,413,848,060
16,561,623	\$0.01005	\$166,444.31	\$165,212.62	1,430,409,683
11,336,442	\$0.01005	\$113,931.24	\$113,088.15	1,441,746,125
17,676,689	\$0.01005	\$177,650.72	\$176,336.11	1,459,422,814
13,045,664	\$0.01005	\$131,108.92	\$130,138.72	1,472,468,478
25,383,460	\$0.01005	\$255,103.77	\$253,216.01	1,497,851,938
18,867,096	\$0.01005	\$189,614.31	\$188,211.17	1,516,719,034
10,963,860	\$0.01005	\$110,186.79	\$109,371.41	1,527,682,894
12,008,165	\$0.01005	\$120,682.06	\$119,789.01	1,539,691,059
11,014,917	\$0.01005	\$110,699.92	\$109,880.74	1,550,705,976
11,741,108	\$0.01005	\$117,998.14	\$117,124.95	1,562,447,084
9,063,420	\$0.01005	\$91,087.37	\$90,413.32	1,571,510,504
5,073,086	\$0.01005	\$50,984.51	\$50,607.23	1,576,583,590

8,332,850	\$0.01005	\$83,745.14	\$83,125.43	1,584,916,440
9,738,563	\$0.01005	\$97,872.56	\$97,148.30	1,594,655,003
9,272,766	\$0.01005	\$93,191.30	\$92,501.68	1,603,927,769
10,824,766	\$0.01005	\$108,788.90	\$107,983.86	1,614,752,535
10,098,934	\$0.01005	\$101,494.29	\$100,743.23	1,624,851,469
7,000,168	\$0.01005	\$70,351.69	\$69,831.09	1,631,851,637
134,864	\$0.01005	\$1,355.38	\$1,345.35	1,631,986,501
16,085,184	\$0.01005	\$161,656.10	\$160,459.84	16,085,184
12,218,171	\$0.01005	\$122,792.62	\$121,883.95	28,303,355
15,576,512	\$0.01005	\$156,543.95	\$155,385.52	43,879,867
10,735,084	\$0.01005	\$107,887.59	\$107,089.23	54,614,951
18,467,505	\$0.01005	\$185,598.43	\$184,225.00	73,082,456
14,025,524	\$0.01005	\$140,956.52	\$139,913.44	87,107,980
24,281,655	\$0.01005	\$244,030.63	\$242,224.81	111,389,635
17,336,778	\$0.01005	\$174,234.62	\$172,945.28	128,726,413
11,150,397	\$0.01005	\$112,061.49	\$111,232.23	139,876,810
12,746,040	\$0.01005	\$128,097.70	\$127,149.78	152,622,850
13,322,217	\$0.01005	\$133,888.28	\$132,897.51	165,945,067
11,662,201	\$0.01005	\$117,205.12	\$116,337.80	177,607,268
9,226,837	\$0.01005	\$92,729.71	\$92,043.51	186,834,105

5,736,533	\$0.01005	\$57,652.16	\$57,225.53	192,570,638
11,176,718	\$0.01005	\$112,326.02	\$111,494.80	203,747,356
13,600,277	\$0.01005	\$136,682.78	\$135,671.33	217,347,633
11,320,947	\$0.01005	\$113,775.52	\$112,933.58	228,668,580
11,330,664	\$0.01005	\$113,873.17	\$113,030.51	239,999,244
14,232,782	\$0.01005	\$143,039.46	\$141,980.97	254,232,026
9,566,092	\$0.01005	\$96,139.22	\$95,427.79	263,798,118
152,271	\$0.01005	\$1,530.32	\$1,519.00	263,950,389
21,325,381	\$0.01005	\$214,320.08	\$212,734.11	285,275,770
11,906,645	\$0.01005	\$119,661.78	\$118,776.29	297,182,415
11,099	\$0.01005	\$111.54	\$110.72	297,193,514
19,753,902	\$0.01005	\$198,526.72	\$197,057.62	316,947,416
14,475,877	\$0.01005	\$145,482.56	\$144,405.99	331,423,293
21,227,296	\$0.01005	\$213,334.32	\$211,755.65	352,650,589
16,111,109	\$0.01005	\$161,916.65	\$160,718.46	368,761,698
134,964	\$0.01005	\$1,356.39	\$1,346.35	368,896,662
36,100,590	\$0.01005	\$362,810.93	\$360,126.13	404,997,252
25,511,057	\$0.01005	\$256,386.12	\$254,488.87	430,508,309
13,297,349	\$0.01005	\$133,638.36	\$132,649.43	443,805,658
17,318,482	\$0.01005	\$174,050.74	\$172,762.77	461,124,140

19,075,569	\$0.01005	\$191,709.47	\$190,290.82	480,199,709
17,617,854	\$0.01005	\$177,059.43	\$175,749.19	497,817,563
12,527,410	\$0.01005	\$125,900.47	\$124,968.81	510,344,973
7,289,206	\$0.01005	\$73,256.52	\$72,714.42	517,634,179
14,193,570	\$0.01005	\$142,645.38	\$141,589.80	531,827,749
17,431,053	\$0.01005	\$175,182.08	\$173,885.74	549,258,802
15,201,444	\$0.01005	\$152,774.51	\$151,643.98	564,460,246
17,485,877	\$0.01005	\$175,733.06	\$174,432.64	581,946,123
17,347,551	\$0.01005	\$174,342.89	\$173,052.75	599,293,674
11,684,242	\$0.01005	\$117,426.63	\$116,557.68	610,977,916
172,094	\$0.01005	\$1,729.54	\$1,716.75	611,150,010
24,860,408	\$0.01045	\$259,791.26	\$257,842.83	636,010,418
27,401,445	\$0.01045	\$286,345.10	\$284,197.51	663,411,863
1,387,606	\$0.01045	\$14,500.48	\$14,391.73	664,799,469
8,242,929	\$0.01045	\$86,138.61	\$85,492.57	673,042,398
18,373,802	\$0.01045	\$192,006.23	\$190,566.18	691,416,200
49,097,129	\$0.01045	\$513,065.00	\$509,217.01	740,513,329
29,175,627	\$0.01045	\$304,885.30	\$302,598.66	769,688,956
31,107,288	\$0.01045	\$325,071.16	\$322,633.13	800,796,244
30,648,323	\$0.01045	\$320,274.98	\$317,872.91	831,444,567

3,150,504	\$0.01045	\$32,922.77	\$32,675.85	834,595,071
22,480,492	\$0.01045	\$234,921.14	\$233,159.23	857,075,563
16,698,989	\$0.01045	\$174,504.44	\$173,195.65	873,774,552
12,193,119	\$0.01045	\$127,418.09	\$126,462.46	885,967,671
7,222,780	\$0.01045	\$75,478.05	\$74,911.97	893,190,451
12,743,985	\$0.01045	\$133,174.64	\$132,175.83	905,934,436
16,432,161	\$0.01045	\$171,716.08	\$170,428.21	922,366,597
15,294,698	\$0.01045	\$159,829.59	\$158,630.87	937,661,295
13,329,937	\$0.01045	\$139,297.84	\$138,253.11	950,991,232
14,484,225	\$0.01045	\$151,360.15	\$150,224.95	965,475,457
10,240,692	\$0.01045	\$107,015.23	\$106,212.62	975,716,149
366,570	\$0.01045	\$3,830.66	\$3,801.93	976,082,719
18,783,778	\$0.01045	\$196,290.48	\$194,818.30	994,866,497
16,100,525	\$0.01045	\$168,250.49	\$166,988.61	1,010,967,022
15,529,562	\$0.01045	\$162,283.92	\$161,066.79	1,026,496,584
14,846,257	\$0.01045	\$155,143.39	\$153,979.81	1,041,342,841
21,864,443	\$0.01045	\$228,483.43	\$226,769.80	1,063,207,284
15,429,577	\$0.01045	\$161,239.08	\$160,029.79	1,078,636,861
28,332,822	\$0.01045	\$296,077.99	\$293,857.40	1,106,969,683
19,547,520	\$0.01045	\$204,271.58	\$202,739.55	1,126,517,203
12,863,546	\$0.01045	\$134,424.06	\$133,415.88	1,139,380,749

14,519,720	\$0.01045	\$151,731.07	\$150,593.09	1,153,900,469
12,708,134	\$0.01045	\$132,800.00	\$131,804.00	1,166,608,603
8,059,814	\$0.01045	\$84,225.06	\$83,593.37	1,174,668,417
12,413,826	\$0.01045	\$129,724.48	\$128,751.55	1,187,082,243
6,228,573	\$0.01045	\$65,088.59	\$64,600.42	1,193,310,816
10,220,289	\$0.01045	\$106,802.02	\$106,001.00	1,203,531,105
10,914,804	\$0.01045	\$114,059.70	\$113,204.25	1,214,445,909
9,771,139	\$0.01045	\$102,108.40	\$101,342.59	1,224,217,048
11,390,868	\$0.01045	\$119,034.57	\$118,141.81	1,235,607,916
11,292,424	\$0.01045	\$118,005.83	\$117,120.79	1,246,900,340
7,826,474	\$0.01045	\$81,786.65	\$81,173.25	1,254,726,814
97,322	\$0.01045	\$1,017.01	\$1,009.39	1,254,824,136
15,034,859	\$0.01045	\$157,114.28	\$155,935.92	1,269,858,995
13,231,722	\$0.01045	\$138,271.49	\$137,234.46	1,283,090,717
14,041,290	\$0.01045	\$146,731.48	\$145,630.99	1,297,132,007
11,424,888	\$0.01045	\$119,390.08	\$118,494.65	1,308,556,895
14,988,526	\$0.01045	\$156,630.10	\$155,455.37	1,323,545,421
12,379,767	\$0.01045	\$129,368.57	\$128,398.30	1,335,925,188
18,330,173	\$0.01045	\$191,550.31	\$190,113.68	1,354,255,361
20,078,343	\$0.01045	\$209,818.68	\$208,245.04	1,374,333,704
12,278,248	\$0.01045	\$128,307.69	\$127,345.38	1,386,611,952

12,583,624	\$0.01045	\$131,498.87	\$130,512.63	1,399,195,576
10,051,018	\$0.01045	\$105,033.14	\$104,245.39	1,409,246,594
10,078,327	\$0.01045	\$105,318.52	\$104,528.63	1,419,324,921
8,939,531	\$0.01045	\$93,418.10	\$92,717.46	1,428,264,452
5,212,984	\$0.01045	\$54,475.68	\$54,067.12	1,433,477,436
8,773,681	\$0.01045	\$91,684.97	\$90,997.33	1,442,251,117
9,940,437	\$0.01045	\$103,877.57	\$103,098.48	1,452,191,554
9,403,295	\$0.01045	\$98,264.43	\$97,527.45	1,461,594,849
11,616,795	\$0.01045	\$121,395.51	\$120,485.04	1,473,211,644
10,101,647	\$0.01045	\$105,562.21	\$104,770.49	1,483,313,291
6,929,025	\$0.01045	\$72,408.31	\$71,865.25	1,490,242,316
(13,714)	\$0.01045	-\$143.31	-\$142.24	1,490,228,602
27,219,812	\$0.01045	\$284,447.04	\$282,313.68	1,517,448,414
13,965,299	\$0.01045	\$145,937.37	\$144,842.84	1,531,413,713
10,027,301	\$0.01045	\$104,785.30	\$103,999.41	1,541,441,014
16,111,156	\$0.01045	\$168,361.58	\$167,098.87	1,557,552,170
12,511,858	\$0.01045	\$130,748.92	\$129,768.30	1,570,064,028
23,477,219	\$0.01045	\$245,336.94	\$243,496.91	1,593,541,247
15,161,381	\$0.01045	\$158,436.43	\$157,248.16	1,608,702,628
11,866,736	\$0.01045	\$124,007.39	\$123,077.34	1,620,569,364
9,552,860	\$0.01045	\$99,827.39	\$99,078.68	1,630,122,224
9,898,565	\$0.01045	\$103,440.00	\$102,664.20	1,640,020,789

12,139,450	\$0.01045	\$126,857.25	\$125,905.82	1,652,160,239
9,599,276	\$0.01045	\$100,312.43	\$99,560.09	1,661,759,515
6,673,791	\$0.01045	\$69,741.12	\$69,218.06	1,668,433,306
7,676,333	\$0.01045	\$80,217.68	\$79,616.05	1,676,109,639
12,058,608	\$0.01045	\$126,012.45	\$125,067.36	1,688,168,247
9,153,978	\$0.01045	\$95,659.07	\$94,941.63	1,697,322,225
11,774,456	\$0.01045	\$123,043.07	\$122,120.24	1,709,096,681
341,155	\$0.01045	\$3,565.07	\$3,538.33	1,709,437,836
12,527,813	\$0.01045	\$130,915.65	\$129,933.78	1,721,965,649
8,655,502	\$0.01045	\$90,450.00	\$89,771.62	1,730,621,151
19,770,941	\$0.01045	\$206,606.33	\$205,056.79	19,770,941
16,458,696	\$0.01045	\$171,993.37	\$170,703.42	36,229,637
12,073,201	\$0.01045	\$126,164.95	\$125,218.71	48,302,838
4,481,671	\$0.01045	\$46,833.46	\$46,482.21	52,784,509
20,643,362	\$0.01045	\$215,723.13	\$214,105.21	73,427,871
21,563,321	\$0.01045	\$225,336.70	\$223,646.68	94,991,192
30,865,729	\$0.01045	\$322,546.87	\$320,127.77	125,856,921
18,707,961	\$0.01045	\$195,498.19	\$194,031.96	144,564,882
12,465,252	\$0.01045	\$130,261.88	\$129,284.92	157,030,134
16,848,070	\$0.01045	\$176,062.33	\$174,741.86	173,878,204
21,550,330	\$0.01045	\$225,200.95	\$223,511.94	195,428,534

134,473	\$0.01045	\$1,405.24	\$1,394.70	195,563,007
14,481,469	\$0.01045	\$151,331.35	\$150,196.37	210,044,476
7,184,723	\$0.01045	\$75,080.36	\$74,517.25	217,229,199
13,465,250	\$0.01045	\$140,711.86	\$139,656.52	230,694,449
13,745,642	\$0.01045	\$143,641.96	\$142,564.64	244,440,091
68,100	\$0.01045	\$711.65	\$706.31	244,508,191
13,126,998	\$0.01045	\$137,177.13	\$136,148.30	257,635,189
16,225,351	\$0.01045	\$169,554.92	\$168,283.26	273,860,540
13,661,851	\$0.01045	\$142,766.34	\$141,695.60	287,522,391
9,113,911	\$0.01045	\$95,240.37	\$94,526.07	296,636,302
21,957,183	\$0.01045	\$229,452.56	\$227,731.67	318,593,485
19,786,051	\$0.01045	\$206,764.23	\$205,213.50	338,379,536
20,972,230	\$0.01045	\$219,159.80	\$217,516.10	359,351,766
13,773,588	\$0.01045	\$143,933.99	\$142,854.49	373,125,354
23,829,267	\$0.01045	\$249,015.84	\$247,148.22	396,954,621
23,547,121	\$0.01045	\$246,067.41	\$244,221.91	420,501,742
26,703,982	\$0.01045	\$279,056.61	\$276,963.69	447,205,724
23,645,617	\$0.01045	\$247,096.70	\$245,243.47	470,851,341
17,173,142	\$0.01045	\$179,459.33	\$178,113.39	488,024,483
24,454,903	\$0.01045	\$255,553.74	\$253,637.08	512,479,386
64,157	\$0.01045	\$670.44	\$665.41	512,543,543
18,760,084	\$0.01045	\$196,042.88	\$194,572.56	531,303,627

13,592,798	\$0.01045	\$142,044.74	\$140,979.40	544,896,425
7,274,478	\$0.01045	\$76,018.30	\$75,448.16	552,170,903
12,071,461	\$0.01045	\$126,146.77	\$125,200.67	564,242,364
13,697,715	\$0.01045	\$143,141.12	\$142,067.56	577,940,079
12,093,834	\$0.01045	\$126,380.57	\$125,432.71	590,033,913
13,894,195	\$0.01045	\$145,194.34	\$144,105.38	603,928,108
13,176,237	\$0.01045	\$137,691.68	\$136,658.99	617,104,345
9,044,728	\$0.01045	\$94,517.41	\$93,808.53	626,149,073
28,990,797	\$0.00810	\$234,825.46	\$233,674.81	655,139,870
864,228	\$0.00810	\$7,000.25	\$6,965.95	656,004,098
22,918,518	\$0.00810	\$185,640.00	\$184,730.36	678,922,616
12,405,124	\$0.00810	\$100,481.50	\$99,989.15	691,327,740
20,416,675	\$0.00810	\$165,375.07	\$164,564.73	711,744,415
15,749,272	\$0.00810	\$127,569.10	\$126,944.01	727,493,687
28,421,295	\$0.00810	\$230,212.49	\$229,084.45	755,914,982
20,197,242	\$0.00810	\$163,597.66	\$162,796.03	776,112,224
13,514,425	\$0.00810	\$109,466.84	\$108,930.45	789,626,649
13,968,783	\$0.00810	\$113,147.14	\$112,592.72	803,595,432
9,695,405	\$0.00810	\$78,532.78	\$78,147.97	813,290,837
21,059,976	\$0.00810	\$170,585.81	\$169,749.94	834,350,813
13,511,770	\$0.00810	\$109,445.34	\$108,909.05	847,862,583
5,278,377	\$0.00810	\$42,754.85	\$42,545.35	853,140,960
12,804,464	\$0.00810	\$103,716.16	\$103,207.95	865,945,424
13,109,392	\$0.00810	\$106,186.08	\$105,665.76	879,054,816
11,662,232	\$0.00810	\$94,464.08	\$94,001.21	890,717,048
14,592,223	\$0.00810	\$118,197.01	\$117,617.84	905,309,271
13,609,087	\$0.00810	\$110,233.60	\$109,693.46	918,918,358

3,846,561 9,194,388 7,821,424 5,748,524 5,683,576 9,519,868 3,720,261 2,962,138 3,269,752 3,876,591
7,821,424 5,748,524 5,683,576 9,519,868 8,720,261 2,962,138 8,269,752
5,748,524 5,683,576 9,519,868 8,720,261 2,962,138 8,269,752
5,683,576 9,519,868 8,720,261 2,962,138 8,269,752
9,519,868 3,720,261 2,962,138 3,269,752
3,720,261 2,962,138 3,269,752
2,962,138 3,269,752
3,269,752
3.876.591
, ,
3,667,546
3,594,798
2,244,262
5,161,136
5,345,974
,886,510
2,328,851
3,606,486
3,660,108
3,340,961
5,123,766
6,495,487
5,597,103
,,,,,,,,,,,,,,,,,,,,,,,,,,,,,,,,,,,,,,,
2,695,636
2,695,636
2,695,636 2,853,059

17,598,695	\$0.00810	\$142,549.43	\$141,850.94	1,303,901,659
13,333,895	\$0.00810	\$108,004.55	\$107,475.33	1,317,235,554
25,018,023	\$0.00810	\$202,645.99	\$201,653.02	1,342,253,577
18,070,805	\$0.00810	\$146,373.52	\$145,656.29	1,360,324,382
11,155,442	\$0.00810	\$90,359.08	\$89,916.32	1,371,479,824
11,248,024	\$0.00810	\$91,108.99	\$90,662.56	1,382,727,848
11,548,376	\$0.00810	\$93,541.85	\$93,083.49	1,394,276,224
33,418	\$0.00810	\$270.69	\$269.36	1,394,309,642
11,925,199	\$0.00810	\$96,594.11	\$96,120.80	1,406,234,841
9,268,603	\$0.00810	\$75,075.68	\$74,707.81	1,415,503,444
4,496,366	\$0.00810	\$36,420.56	\$36,242.10	1,419,999,810
9,108,120	\$0.00810	\$73,775.77	\$73,414.27	1,429,107,930
11,983,948	\$0.00810	\$97,069.98	\$96,594.34	1,441,091,878
9,621,914	\$0.00810	\$77,937.50	\$77,555.61	1,450,713,792
12,155,967	\$0.00810	\$98,463.33	\$97,980.86	1,462,869,759
10,488,463	\$0.00810	\$84,956.55	\$84,540.26	1,473,358,222
7,180,521	\$0.00810	\$58,162.22	\$57,877.23	1,480,538,743
15,659,429	\$0.00810	\$126,841.37	\$126,219.85	1,496,198,172
12,075,685	\$0.00810	\$97,813.05	\$97,333.76	1,508,273,857
13,343,580	\$0.00810	\$108,083.00	\$107,553.39	1,521,617,437
9,196,077	\$0.00810	\$74,488.22	\$74,123.23	1,530,813,514
14,905,541	\$0.00810	\$120,734.88	\$120,143.28	1,545,719,055
12,523,058	\$0.00810	\$101,436.77	\$100,939.73	1,558,242,113
20,627,881	\$0.00810	\$167,085.84	\$166,267.12	1,578,869,994
15,175,895	\$0.00810	\$122,924.75	\$122,322.42	1,594,045,889
9,708,601	\$0.00810	\$78,639.67	\$78,254.33	1,603,754,490
10,386,875	\$0.00810	\$84,133.69	\$83,721.43	1,614,141,365

i				
11,505,848	\$0.00810	\$93,197.37	\$92,740.70	1,625,647,213
9,563,576	\$0.00810	\$77,464.97	\$77,085.39	1,635,210,789
7,332,136	\$0.00810	\$59,390.30	\$59,099.29	1,642,542,925
4,494,269	\$0.00810	\$36,403.58	\$36,225.20	1,647,037,194
8,761,954	\$0.00810	\$70,971.83	\$70,624.07	1,655,799,148
10,699,857	\$0.00810	\$86,668.84	\$86,244.16	1,666,499,005
10,447,348	\$0.00810	\$84,623.52	\$84,208.86	1,676,946,353
5,505,057	\$0.00810	\$44,590.96	\$44,372.47	1,682,451,410
8,047,191	\$0.00810	\$65,182.25	\$64,862.85	1,690,498,601
6,456,114	\$0.00810	\$52,294.52	\$52,038.28	1,696,954,715
159,666	\$0.00810	\$1,293.29	\$1,286.96	159,666
14,631,807	\$0.00810	\$118,517.64	\$117,936.90	14,791,473
12,832,308	\$0.00810	\$103,941.69	\$103,432.38	27,623,781
14,235,172	\$0.00810	\$115,304.89	\$114,739.90	41,858,953
11,468,035	\$0.00810	\$92,891.08	\$92,435.92	53,326,988
19,050,332	\$0.00810	\$154,307.69	\$153,551.58	72,377,320
13,527,419	\$0.00810	\$109,572.09	\$109,035.19	85,904,739
25,838,322	\$0.00810	\$209,290.41	\$208,264.89	111,743,061
18,613,922	\$0.00810	\$150,772.77	\$150,033.98	130,356,983
12,590,479	\$0.00810	\$101,982.88	\$101,483.16	142,947,462
13,054,449	\$0.00810	\$105,741.04	\$105,222.91	156,001,911
13,557,455	\$0.00810	\$109,815.39	\$109,277.29	169,559,366
12,799,889	\$0.00810	\$103,679.10	\$103,171.07	182,359,255
9,709,957	\$0.00810	\$78,650.65	\$78,265.26	192,069,212
6,574,235	\$0.00810	\$53,251.30	\$52,990.37	198,643,447
11,776,616	\$0.00810	\$95,390.59	\$94,923.18	210,420,063
12,986,876	\$0.00810	\$105,193.70	\$104,678.25	223,406,939
11,109,763	\$0.00810	\$89,989.08	\$89,548.13	234,516,702
13,286,680	\$0.00810	\$107,622.11	\$107,094.76	247,803,382

İ				
14,156,490	\$0.00810	\$114,667.57	\$114,105.70	261,959,872
10,033,251	\$0.00810	\$81,269.33	\$80,871.11	271,993,123
54,113	\$0.00810	\$438.32	\$436.17	272,047,236
16,729,588	\$0.00810	\$135,509.66	\$134,845.67	288,776,824
20,089,285	\$0.00810	\$162,723.21	\$161,925.86	308,866,109
20,128,316	\$0.00810	\$163,039.36	\$162,240.47	328,994,425
14,994,330	\$0.00810	\$121,454.07	\$120,858.95	343,988,755
21,980,480	\$0.00810	\$178,041.89	\$177,169.48	365,969,235
15,975,042	\$0.00810	\$129,397.84	\$128,763.79	381,944,277
32,204,806	\$0.00810	\$260,858.93	\$259,580.72	414,149,083
22,569,436	\$0.00810	\$182,812.43	\$181,916.65	436,718,519
13,421,112	\$0.00810	\$108,711.01	\$108,178.32	450,139,631
12,885,154	\$0.00810	\$104,369.75	\$103,858.34	463,024,785
16,999,589	\$0.00810	\$137,696.67	\$137,021.96	480,024,374
15,652,369	\$0.00810	\$126,784.19	\$126,162.95	495,676,743
12,295,517	\$0.00810	\$99,593.69	\$99,105.68	507,972,260
5,710,624	\$0.00810	\$46,256.05	\$46,029.40	513,682,884
13,107,989	\$0.00810	\$106,174.71	\$105,654.45	526,790,873
13,960,197	\$0.00810	\$113,077.60	\$112,523.52	540,751,070
13,460,531	\$0.00810	\$109,030.30	\$108,496.05	554,211,601
15,670,366	\$0.00810	\$126,929.96	\$126,308.01	569,881,967
12,350,288	\$0.00810	\$100,037.33	\$99,547.15	582,232,255
11,157,222	\$0.00810	\$90,373.50	\$89,930.67	593,389,477
107,842	\$0.00810	\$873.52	\$869.24	593,497,319
19,411,247	\$0.00810	\$157,231.10	\$156,460.67	612,908,566
17,194,895	\$0.00810	\$139,278.65	\$138,596.18	630,103,461
17,636,609	\$0.00810	\$142,856.53	\$142,156.54	647,740,070
12,721,974	\$0.00810	\$103,047.99	\$102,543.05	660,462,044
21,690,826	\$0.00810	\$175,695.69	\$174,834.78	682,152,870

İ				
16,258,821	\$0.00810	\$131,696.45	\$131,051.14	698,411,691
29,152,231	\$0.00810	\$236,133.07	\$234,976.02	727,563,922
20,637,388	\$0.00810	\$167,162.84	\$166,343.74	748,201,310
15,074,118	\$0.00810	\$122,100.36	\$121,502.06	763,275,428
12,704,349	\$0.00810	\$102,905.23	\$102,400.99	775,979,777
1,189,829	\$0.00810	\$9,637.61	\$9,590.39	777,169,606
15,155,412	\$0.00810	\$122,758.84	\$122,157.32	792,325,018
14,580,609	\$0.00810	\$118,102.93	\$117,524.23	806,905,627
11,302,363	\$0.00810	\$91,549.14	\$91,100.55	818,207,990
6,880,102	\$0.00810	\$55,728.83	\$55,455.75	825,088,092
13,045,484	\$0.00810	\$105,668.42	\$105,150.65	838,133,576
15,562,649	\$0.00810	\$126,057.46	\$125,439.78	853,696,225
13,198,638	\$0.00810	\$106,908.97	\$106,385.11	866,894,863
15,119,730	\$0.00810	\$122,469.81	\$121,869.71	882,014,593
15,140,925	\$0.00810	\$122,641.49	\$122,040.55	897,155,518
11,006,309	\$0.00810	\$89,151.10	\$88,714.26	908,161,827
92,746	\$0.00810	\$751.24	\$747.56	908,254,573
21,578,759	\$0.00810	\$174,787.95	\$173,931.49	929,833,332
18,712,346	\$0.00810	\$151,570.00	\$150,827.31	948,545,678
20,967,565	\$0.00810	\$169,837.28	\$169,005.07	969,513,243
16,636,254	\$0.00810	\$134,753.66	\$134,093.36	986,149,497
25,843,937	\$0.00810	\$209,335.89	\$208,310.14	1,011,993,434
17,880,504	\$0.00810	\$144,832.08	\$144,122.41	1,029,873,938
33,438,514	\$0.00810	\$270,851.96	\$269,524.79	1,063,312,452
25,094,722	\$0.00810	\$203,267.25	\$202,271.24	1,088,407,174
15,146,925	\$0.00810	\$122,690.09	\$122,088.91	1,103,554,099
16,525,725	\$0.00810	\$133,858.37	\$133,202.47	1,120,079,824
14,394,197	\$0.00810	\$116,593.00	\$116,021.69	1,134,474,021
13,708,176	\$0.00810	\$111,036.23	\$110,492.15	1,148,182,197

11,130,944	\$0.00810	\$90,160.65	\$89,718.86	1,159,313,141
6,379,204	\$0.00810	\$51,671.55	\$51,418.36	1,165,692,345
10,010,575	\$0.00810	\$81,085.66	\$80,688.34	1,175,702,920
17,904,903	\$0.00810	\$145,029.71	\$144,319.07	1,193,607,823
14,646,147	\$0.00810	\$118,633.79	\$118,052.49	1,208,253,970
4,483,753	\$0.00810	\$36,318.40	\$36,140.44	1,212,737,723
12,194,615	\$0.00810	\$98,776.38	\$98,292.38	1,224,932,338
7,579,331	\$0.00810	\$61,392.58	\$61,091.76	1,232,511,669
200,502	\$0.00810	\$1,624.07	\$1,616.11	1,232,712,171
28,402,669	\$0.00810	\$230,061.62	\$228,934.32	1,261,114,840
15,765,481	\$0.00810	\$127,700.40	\$127,074.66	1,276,880,321
10,583,877	\$0.00810	\$85,729.40	\$85,309.33	1,287,464,198
15,722,794	\$0.00810	\$127,354.63	\$126,730.59	1,303,186,992
11,989,511	\$0.00810	\$97,115.04	\$96,639.18	1,315,176,503
20,164,915	\$0.00810	\$163,335.81	\$162,535.47	1,335,341,418
15,919,560	\$0.00810	\$128,948.44	\$128,316.59	1,351,260,978
11,867,788	\$0.00810	\$96,129.08	\$95,658.05	1,363,128,766
10,637,193	\$0.00810	\$86,161.26	\$85,739.07	1,373,765,959
7,960,377	\$0.00810	\$64,479.05	\$64,163.11	1,381,726,336
10,106,017	\$0.00810	\$81,858.74	\$81,457.63	1,391,832,353
11,440,380	\$0.00810	\$92,667.08	\$92,213.01	1,403,272,733
5,718,945	\$0.00810	\$46,323.45	\$46,096.47	1,408,991,678
8,568,693	\$0.00810	\$69,406.41	\$69,066.32	1,417,560,371
9,483,777	\$0.00810	\$76,818.59	\$76,442.18	1,427,044,148
9,225,073	\$0.00810	\$74,723.09	\$74,356.95	1,436,269,221
8,726,862	\$0.00810	\$70,687.58	\$70,341.21	1,444,996,083
8,211,976	\$0.00810	\$66,517.01	\$66,191.07	1,453,208,059
7,558,028	\$0.00810	\$61,220.03	\$60,920.05	1,460,766,087
78,703	\$0.00810	\$637.49	\$634.37	1,460,844,790

İ				
26,930,078	\$0.00810	\$218,133.63	\$217,064.78	1,487,774,868
13,716,978	\$0.00810	\$111,107.52	\$110,563.09	1,501,491,846
9,473,493	\$0.00810	\$76,735.29	\$76,359.29	1,510,965,339
15,437,385	\$0.00810	\$125,042.82	\$124,430.11	1,526,402,724
11,693,506	\$0.00810	\$94,717.40	\$94,253.28	1,538,096,230
22,992,518	\$0.00810	\$186,239.40	\$185,326.82	1,561,088,748
15,349,879	\$0.00810	\$124,334.02	\$123,724.78	1,576,438,627
10,046,119	\$0.00810	\$81,373.56	\$80,974.83	1,586,484,746
10,833,442	\$0.00810	\$87,750.88	\$87,320.90	1,597,318,188
11,714,873	\$0.00810	\$94,890.47	\$94,425.51	1,609,033,061
11,870,409	\$0.00810	\$96,150.31	\$95,679.18	1,620,903,470
7,518,751	\$0.00810	\$60,901.88	\$60,603.46	1,628,422,221
5,529,155	\$0.00810	\$44,786.16	\$44,566.70	1,633,951,376
8,981,804	\$0.00810	\$72,752.61	\$72,396.12	1,642,933,180
11,016,535	\$0.00810	\$89,233.93	\$88,796.69	1,653,949,715
9,200,999	\$0.00810	\$74,528.09	\$74,162.90	1,663,150,714
11,598,706	\$0.00810	\$93,949.52	\$93,489.17	1,674,749,420
78,429	\$0.00810	\$635.27	\$632.16	1,674,827,849
12,418,452	\$0.00810	\$100,589.46	\$100,096.57	1,687,246,301
8,679,798	\$0.00810	\$70,306.36	\$69,961.86	1,695,926,099
18,415,338	\$0.00810	\$149,164.24	\$148,433.33	18,415,338
15,600,215	\$0.00810	\$126,361.74	\$125,742.57	34,015,553
16,958,378	\$0.00810	\$137,362.86	\$136,689.78	50,973,931
12,988,229	\$0.00810	\$105,204.65	\$104,689.15	63,962,160
20,900,910	\$0.00810	\$169,297.37	\$168,467.81	84,863,070
16,099,624	\$0.00810	\$130,406.95	\$129,767.96	100,962,694
27,143,598	\$0.00810	\$219,863.14	\$218,785.81	128,106,292
19,629,407	\$0.00810	\$158,998.20	\$158,219.11	147,735,699
14,353,301	\$0.00810	\$116,261.74	\$115,692.06	162,089,000

14,208,211	\$0.00810	\$115,086.51	\$114,522.59	176,297,211
14,144,753	\$0.00810	\$114,572.50	\$114,011.09	190,441,964
13,248,831	\$0.00810	\$107,315.53	\$106,789.68	203,690,795
10,574,993	\$0.00810	\$85,657.44	\$85,237.72	214,265,788
7,200,259	\$0.00810	\$58,322.10	\$58,036.32	221,466,047
11,933,847	\$0.00810	\$96,664.16	\$96,190.51	233,399,894
12,721,676	\$0.00810	\$103,045.58	\$102,540.65	246,121,570
192,430	\$0.00810	\$1,558.68	\$1,551.05	246,314,000
(48,339)	\$0.00810	-\$391.55	-\$389.63	246,265,661
13,026,222	\$0.00810	\$105,512.40	\$104,995.39	259,291,883
16,307,045	\$0.00810	\$132,087.06	\$131,439.84	275,598,928
13,381,836	\$0.00810	\$108,392.87	\$107,861.75	288,980,764
8,937,425	\$0.00810	\$72,393.14	\$72,038.42	297,918,189
134,386	\$0.00810	\$1,088.53	\$1,083.19	298,052,575
21,217,742	\$0.00810	\$171,863.71	\$171,021.58	319,270,317
19,333,498	\$0.00810	\$156,601.33	\$155,833.99	338,603,815
20,832,900	\$0.00810	\$168,746.49	\$167,919.63	359,436,715
24,243,675	\$0.00810	\$196,373.77	\$195,411.54	383,680,390
8,591,380	\$0.00810	\$69,590.18	\$69,249.19	392,271,770
21,826,917	\$0.00810	\$176,798.03	\$175,931.72	414,098,687
32,994,679	\$0.00810	\$267,256.90	\$265,947.34	447,093,366
26,326,088	\$0.00810	\$213,241.31	\$212,196.43	473,419,454
18,874,494	\$0.00810	\$152,883.40	\$152,134.27	492,293,948
18,800,425	\$0.00810	\$152,283.44	\$151,537.25	511,094,373
23,337,949	\$0.00810	\$189,037.39	\$188,111.10	534,432,322
13,274,205	\$0.00810	\$107,521.06	\$106,994.21	547,706,527
7,923,629	\$0.00810	\$64,181.39	\$63,866.91	555,630,156
13,073,868	\$0.00810	\$105,898.33	\$105,379.43	568,704,024
15,475,894	\$0.00810	\$125,354.74	\$124,740.50	584,179,918

12,227,162	\$0.00810	\$99,040.01	\$98,554.72	596,407,080
15,051,792	\$0.00810	\$121,919.52	\$121,322.11	611,458,872
14,201,398	\$0.00810	\$115,031.32	\$114,467.67	625,660,270
9,709,191	\$0.00810	\$78,644.45	\$78,259.09	635,369,461
151,043	\$0.00810	\$1,223.45	\$1,217.45	635,520,504
21,296,146	\$0.0096	\$204,443.00	\$202,950.57	656,816,650
24,279,567	\$0.0096	\$233,083.84	\$231,382.33	681,096,217
25,679,322	\$0.0096	\$246,521.49	\$244,721.88	706,775,539
2,471,003	\$0.0096	\$23,721.63	\$23,548.46	709,246,542
25,796,248	\$0.0096	\$247,643.98	\$245,836.18	735,042,790
20,762,779	\$0.0096	\$199,322.68	\$197,867.62	755,805,569
27,581,069	\$0.0096	\$264,778.26	\$262,845.38	783,386,638
22,537,129	\$0.0096	\$216,356.44	\$214,777.04	805,923,767
16,381,121	\$0.0096	\$157,258.76	\$156,110.77	822,304,888
14,710,188	\$0.0096	\$141,217.80	\$140,186.91	837,015,076
16,719,539	\$0.0096	\$160,507.57	\$159,335.87	853,734,615
14,776,797	\$0.0096	\$141,857.25	\$140,821.69	868,511,412
11,724,138	\$0.0096	\$112,551.72	\$111,730.10	880,235,550
7,272,229	\$0.0096	\$69,813.40	\$69,303.76	887,507,779
15,100,780	\$0.0096	\$144,967.49	\$143,909.23	902,608,559
16,892,803	\$0.0096	\$162,170.91	\$160,987.06	919,501,362
20,650,304	\$0.0096	\$198,242.92	\$196,795.75	940,151,666
132,050	\$0.0096	\$1,267.68	\$1,258.43	940,283,716

15,131,933	\$0.0096	\$145,266.56	\$144,206.11	955,415,649
13,148,756	\$0.0096	\$126,228.06	\$125,306.59	968,564,405
16,906,889	\$0.0096	\$162,306.13	\$161,121.30	985,471,294
15,780,522	\$0.0096	\$151,493.01	\$150,387.11	1,001,251,816
18,110,382	\$0.0096	\$173,859.67	\$172,590.49	1,019,362,198
14,955,777	\$0.0096	\$143,575.46	\$142,527.36	1,034,317,975
20,231,069	\$0.0096	\$194,218.26	\$192,800.47	1,054,549,044
13,890,054	\$0.0096	\$133,344.52	\$132,371.10	1,068,439,098
28,058,611	\$0.0096	\$269,362.67	\$267,396.32	1,096,497,709
19,725,348	\$0.0096	\$189,363.34	\$187,980.99	1,116,223,057
14,242,948	\$0.0096	\$136,732.30	\$135,734.16	1,130,466,005
11,127,519	\$0.0096	\$106,824.18	\$106,044.37	1,141,593,524
16,537,810	\$0.0096	\$158,762.98	\$157,604.01	1,158,131,334
12,968,875	\$0.0096	\$124,501.20	\$123,592.34	1,171,100,209
10,271,705	\$0.0096	\$98,608.37	\$97,888.53	1,181,371,914
6,828,343	\$0.0096	\$65,552.09	\$65,073.56	1,188,200,257
10,169,685	\$0.0096	\$97,628.98	\$96,916.28	1,198,369,942
10,955,794	\$0.0096	\$105,175.62	\$104,407.84	1,209,325,736
9,956,037	\$0.0096	\$95,577.96	\$94,880.24	1,219,281,773
12,751,764	\$0.0096	\$122,416.93	\$121,523.29	1,232,033,537
10,842,744	\$0.0096	\$104,090.34	\$103,330.48	1,242,876,281
7,873,371	\$0.0096	\$75,584.36	\$75,032.60	1,250,749,652
(845)	\$0.0096	-\$8.11	-\$8.05	1,250,748,807

104,692	\$0.0096	\$1,005.04	\$997.71	1,250,853,499
31,341,889	\$0.0096	\$300,882.13	\$298,685.69	1,282,195,388
16,636,506	\$0.0096	\$159,710.46	\$158,544.57	1,298,831,894
10,668,530	\$0.0096	\$102,417.89	\$101,670.24	1,309,500,424
17,606,987	\$0.0096	\$169,027.08	\$167,793.18	1,327,107,411
15,327,186	\$0.0096	\$147,140.99	\$146,066.86	1,342,434,597
21,509,624	\$0.0096	\$206,492.39	\$204,985.00	1,363,944,221
18,127,461	\$0.0096	\$174,023.63	\$172,753.25	1,382,071,682
11,211,412	\$0.0096	\$107,629.56	\$106,843.86	1,393,283,094
11,544,475	\$0.0096	\$110,826.96	\$110,017.92	1,404,827,569
11,359,243	\$0.0096	\$109,048.73	\$108,252.68	1,416,186,812
52,586	\$0.0096	\$504.83	\$501.14	1,416,239,398
2,871,947	\$0.0096	\$27,570.69	\$27,369.43	1,419,111,345
9,425,703	\$0.0096	\$90,486.75	\$89,826.20	1,428,537,048
9,126,492	\$0.0096	\$87,614.32	\$86,974.74	1,437,663,540
6,562,608	\$0.0096	\$63,001.04	\$62,541.13	1,444,226,148
9,843,308	\$0.0096	\$94,495.76	\$93,805.94	1,454,069,456
11,363,208	\$0.0096	\$109,086.80	\$108,290.46	1,465,432,664
11,630,441	\$0.0096	\$111,652.23	\$110,837.17	1,477,063,105
11,078,029	\$0.0096	\$106,349.08	\$105,572.73	1,488,141,134
10,752,771	\$0.0096	\$103,226.60	\$102,473.05	1,498,893,905
7,281,774	\$0.0096	\$69,905.03	\$69,394.72	1,506,175,679
217,730	\$0.0096	\$2,090.21	\$2,074.95	1,506,393,409
16,380,505	\$0.0096	\$157,252.85	\$156,104.90	1,522,773,914
14,437,035	\$0.0096	\$138,595.54	\$137,583.79	1,537,210,949
14,606,275	\$0.0096	\$140,220.24	\$139,196.63	1,551,817,224

9,842,485	\$0.0096	\$94,487.86	\$93,798.09	1,561,659,709
17,033,112	\$0.0096	\$163,517.88	\$162,324.19	1,578,692,821
13,913,842	\$0.0096	\$133,572.88	\$132,597.80	1,592,606,663
23,722,721	\$0.0096	\$227,738.12	\$226,075.63	1,616,329,384
15,918,913	\$0.0096	\$152,821.56	\$151,705.97	1,632,248,297
12,486,260	\$0.0096	\$119,868.10	\$118,993.06	1,644,734,557
10,068,721	\$0.0096	\$96,659.72	\$95,954.11	1,654,803,278
12,417,057	\$0.0096	\$119,203.75	\$118,333.56	1,667,220,335
10,225,577	\$0.0096	\$98,165.54	\$97,448.93	1,677,445,912
7,946,080	\$0.0096	\$76,282.37	\$75,725.51	1,685,391,992
4,995,211	\$0.0096	\$47,954.03	\$47,603.96	1,690,387,203
9,362,807	\$0.0096	\$89,882.95	\$89,226.80	1,699,750,010
9,988,923	\$0.0096	\$95,893.66	\$95,193.64	1,709,738,933
8,674,299	\$0.0096	\$83,273.27	\$82,665.38	1,718,413,232
10,736,313	\$0.0096	\$103,068.60	\$102,316.20	1,729,149,545
9,711,307	\$0.0096	\$93,228.55	\$92,547.98	1,738,860,852
7,916,772	\$0.0096	\$76,001.01	\$75,446.20	1,746,777,624

240,601,945

240,601,945

Remittance				Rate
d	K	WH Billed		
Remittance (net of chargeoff)	LPB <u>80</u>	C2 <u>OL</u>	<u>Total</u>	RRB Charge/Kwh
\$212,620.31	0	419	419	\$0.01430
\$278,977.85		1,817	1,817	\$0.01430
\$549,640.52		3,602	3,602	\$0.01430
\$742,252.65		3,630	3,630	\$0.01430
\$926,930.90		2,550	2,550	\$0.01430
\$984,934.92		2,303	2,303	\$0.01430
\$1,148,906.26		2,036	2,036	\$0.01430
\$1,277,586.61		9,114	9,114	\$0.01430
\$1,354,122.58		1,519	1,519	\$0.01430
\$1,415,197.44		2,459	2,459	\$0.01430
\$1,513,637.33		3,447	3,447	\$0.01430
\$1,627,265.71		611	611	\$0.01430
\$1,728,921.90		2,670	2,670	\$0.01430
\$1,853,114.70		1,403	1,403	\$0.01430

\$1,976,801.74		2,487	2,487	\$0.01430
\$2,057,907.86		1,874	1,874	\$0.01430
\$2,061,994.46	801,570	1,228	802,798	\$0.01430
\$2,241,159.06		6,271	6,271	\$0.01430
\$2,431,245.85	(16,949)		(16,949)	\$0.01430
\$2,621,747.83	1,885	776	2,661	\$0.01430
\$2,747,846.52		722	722	\$0.01430
\$2,955,404.96		324	324	\$0.01430
\$3,051,450.05		2,352	2,352	\$0.01430
\$3,331,169.15		2,998	2,998	\$0.01430
\$3,559,990.56		3,627	3,627	\$0.01430
\$3,729,187.31		2,353	2,353	\$0.01430
\$3,817,546.03		2,234	2,234	\$0.01430
\$3,979,502.63		1,958	1,958	\$0.01430
\$4,136,396.16		8,764	8,764	\$0.01430
\$4,154,304.50		1,026	1,026	\$0.01430
\$4,296,802.18		2,861	2,861	\$0.01430
\$4,418,823.37		3,224	3,224	\$0.01430
\$4,583,763.13		674	674	\$0.01430
\$4,720,898.15		2,581	2,581	\$0.01430

\$4,880,784.15		1,375	1,375	\$0.01430
\$5,018,683.88		2,400	2,400	\$0.01430
\$5,112,014.37		1,815	1,815	\$0.01430
\$5,112,604.92		1,191	1,191	\$0.01430
\$5,331,808.17	781,919	6,096	788,015	\$0.01430
\$5,533,003.65			-	\$0.01430
\$5,756,094.20		802	802	\$0.01430
\$5,917,925.92		390	390	\$0.01430
\$6,204,744.17		318	318	\$0.01430
\$6,341,439.56		2,426	2,426	\$0.01430
\$6,698,155.85	(929)	3,094	2,165	\$0.01430
\$6,967,272.94		3,579	3,579	\$0.01430
\$7,212,596.36		2,601	2,601	\$0.01430
\$7,337,442.05		2,303	2,303	\$0.01430
\$7,572,739.10		2,019	2,019	\$0.01430
\$7,768,604.31		7,127	7,127	\$0.01430
\$7,903,387.82		1,678	1,678	\$0.01430
\$7,986,413.81		2,335	2,335	\$0.01430
\$8,135,880.06		3,315	3,315	\$0.01430
\$8,360,709.94		696	696	\$0.01430

1	1			
\$8,535,869.12		2,670	2,670	\$0.01430
\$8,743,120.10		1,591	1,591	\$0.01430
\$8,925,350.44		2,307	2,307	\$0.01430
\$9,071,566.13		1,874	1,874	\$0.01430
\$9,074,474.87	824,472	1,507	825,979	\$0.01430
\$9,078,472.09		5,983	5,983	\$0.01430
\$9,348,283.67		324	324	\$0.01430
\$9,539,233.29			-	\$0.01430
\$9,898,732.72		647	647	\$0.01430
\$10,100,228.90		846	846	\$0.01430
\$10,408,376.12		314	314	\$0.01430
\$10,606,461.16		1,298	1,298	\$0.01430
\$10,992,386.98		2,989	2,989	\$0.01430
\$11,313,776.56		4,038	4,038	\$0.01430
\$11,564,025.43		2,465	2,465	\$0.01430
\$11,703,180.98		2,262	2,262	\$0.01430
\$11,923,232.13		1,772	1,772	\$0.01430
\$12,133,351.38		9,439	9,439	\$0.01430
\$12,273,024.15		1,780	1,780	\$0.01430
\$12,375,193.07		3,066	3,066	\$0.01430

1				
\$12,532,039.59		3,830	3,830	\$0.01430
\$12,799,438.95		1,297	1,297	\$0.01430
\$12,910,887.64		1,326	1,326	\$0.01430
\$13,112,369.00		1,576	1,576	\$0.01430
\$13,315,923.05		2,749	2,749	\$0.01430
\$13,446,272.82		2,161	2,161	\$0.01430
\$13,449,195.93		1,366	1,366	\$0.01430
\$13,452,157.59	789,675	2,242	791,917	\$0.01430
\$13,974,158.24		4,955	4,955	\$0.01430
\$14,252,239.72		1,035	1,035	\$0.01430
\$14,442,389.09		965	965	\$0.01430
\$14,733,346.67		417	417	\$0.01430
\$14,931,183.28	132,597	1,512	134,109	\$0.01430
\$15,295,526.61		3,043	3,043	\$0.01430
\$15,595,782.56		4,690	4,690	\$0.01430
\$15,762,059.95		2,401	2,401	\$0.01430
\$15,913,075.81		2,983	2,983	\$0.01430
\$16,120,575.93		2,069	2,069	\$0.01430
\$16,300,298.81		10,702	10,702	\$0.01430
\$16,453,483.14		2,154	2,154	\$0.01430

•				
\$16,521,010.41		3,457	3,457	\$0.01430
\$16,667,372.03		4,343	4,343	\$0.01430
\$16,847,329.31		1,339	1,339	\$0.01430
\$17,004,885.36		1,581	1,581	\$0.01430
\$17,182,446.88		2,052	2,052	\$0.01430
\$17,316,079.52		3,006	3,006	\$0.01430
\$17,441,117.69		2,601	2,601	\$0.01430
\$17,652,058.53	1,019,632	9,773	1,029,405	\$0.01430
\$17,845,905.33		145	145	\$0.01430
\$18,029,429.13		1,227	1,227	\$0.01430
\$18,169,963.94		1,009	1,009	\$0.01430
\$18,353,406.87		477	477	\$0.01430
\$18,488,913.38		1,688	1,688	\$0.01430
\$18,737,301.98		3,403	3,403	\$0.01430
\$18,965,046.82		5,001	5,001	\$0.01430
\$19,112,655.35		3,079	3,079	\$0.01430
\$19,226,339.75		2,940	2,940	\$0.01430
\$19,339,439.83		2,333	2,333	\$0.01430
\$19,498,139.92		12,014	12,014	\$0.01430
\$19,599,326.20		2,658	2,658	\$0.01430

	1			
\$19,664,142.42		4,033	4,033	\$0.01430
\$19,777,924.38		4,799	4,799	\$0.01430
\$19,902,377.84		1,498	1,498	\$0.01430
\$20,012,528.10		1,890	1,890	\$0.01430
\$20,149,909.62		2,054	2,054	\$0.01430
\$20,279,933.05		3,581	3,581	\$0.01430
\$20,371,332.95		2,792	2,792	\$0.01430
\$20,373,834.10		1,779	1,779	\$0.01430
\$20,374,539.89	1,108,592	2,886	1,111,478	\$0.01430
\$20,928,436.97		7,588	7,588	\$0.01430
\$21,054,057.15		1,123	1,123	\$0.01430
\$21,280,778.01		475	475	\$0.01430
\$21,433,705.81		1,758	1,758	\$0.01430
\$21,681,583.27		3,571	3,571	\$0.01430
\$21,892,014.51		5,207	5,207	\$0.01430
\$22,020,823.28		3,206	3,206	\$0.01430
\$22,146,770.31		3,064	3,064	\$0.01430
\$22,309,330.79		2,229	2,229	\$0.01430
\$22,549,043.87		13,430	13,430	\$0.01430
\$22,581,935.11		2,026	2,026	\$0.01430

,	1			
\$22,654,871.14		4,204	4,204	\$0.01430
\$22,777,876.89		4,996	4,996	\$0.01430
\$22,917,861.71		1,600	1,600	\$0.01430
\$22,917,728.00		1,288	1,288	\$0.01430
\$23,062,241.80	(14,791)	902	(13,889)	\$0.01430
\$23,159,354.17		4,058	4,058	\$0.01430
\$23,336,976.43		3,220	3,220	\$0.01430
\$23,527,547.83		2,403	2,403	\$0.01430
\$23,530,634.44	963,867		963,867	\$0.01430
\$486,648.43		9,707	9,707	\$0.01430
\$799,551.23		1,591	1,591	\$0.01430
\$871,468.47		711	711	\$0.01430
\$1,157,597.69		774	774	\$0.01430
\$1,356,020.28		1,973	1,973	\$0.01430
\$1,708,522.57		3,926	3,926	\$0.01430
\$1,992,775.05		5,772	5,772	\$0.01430
\$2,167,923.35		3,453	3,453	\$0.01430
\$2,358,536.32		3,483	3,483	\$0.01430
\$2,545,805.86		2,728	2,728	\$0.01430
\$2,736,374.76		13,864	13,864	\$0.01430

\$2,885,361.05		2,949	2,949	\$0.01430
\$2,956,746.33		4,444	4,444	\$0.01430
\$3,116,288.45		3,203	3,203	\$0.01430
\$3,281,255.00		1,772	1,772	\$0.01430
\$3,283,576.72		1,429	1,429	\$0.01430
\$3,429,831.42		1,879	1,879	\$0.01430
\$3,559,248.75		4,493	4,493	\$0.01430
\$3,777,883.18		3,985	3,985	\$0.01430
\$3,903,652.75	1,259,963	2,241	1,262,204	\$0.01430
\$4,235,456.70		10,668	10,668	\$0.01430
, ,		,	,	•
\$4,444,523.41		0	-	\$0.01430
			1,334	
\$4,444,523.41		0	-	\$0.01430
\$4,444,523.41 \$4,694,917.89		0 1,334	- 1,334	\$0.01430 \$0.01430
\$4,444,523.41 \$4,694,917.89 \$4,878,492.70		0 1,334 1,271	- 1,334 1,271	\$0.01430 \$0.01430 \$0.01430
\$4,444,523.41 \$4,694,917.89 \$4,878,492.70 \$5,179,359.65		0 1,334 1,271 525	- 1,334 1,271 525	\$0.01430 \$0.01430 \$0.01430 \$0.01430
\$4,444,523.41 \$4,694,917.89 \$4,878,492.70 \$5,179,359.65 \$5,352,987.93		0 1,334 1,271 525 1,809	- 1,334 1,271 525 1,809	\$0.01430 \$0.01430 \$0.01430 \$0.01430
\$4,444,523.41 \$4,694,917.89 \$4,878,492.70 \$5,179,359.65 \$5,352,987.93 \$5,760,266.76		0 1,334 1,271 525 1,809 4,095	- 1,334 1,271 525 1,809 4,095	\$0.01430 \$0.01430 \$0.01430 \$0.01430 \$0.01430
\$4,444,523.41 \$4,694,917.89 \$4,878,492.70 \$5,179,359.65 \$5,352,987.93 \$5,760,266.76 \$6,036,557.68		0 1,334 1,271 525 1,809 4,095 5,772	- 1,334 1,271 525 1,809 4,095 5,772	\$0.01430 \$0.01430 \$0.01430 \$0.01430 \$0.01430 \$0.01430

\$6,882,388.42		14,261	14,261	\$0.01430
\$7,039,050.84		3,268	3,268	\$0.01430
\$7,039,489.48			-	\$0.01430
\$7,231,201.50		8,985	8,985	\$0.01430
\$7,428,249.18		1,914	1,914	\$0.01430
\$7,650,692.69		2,609	2,609	\$0.01430
\$7,757,599.29		1,995	1,995	\$0.01430
\$7,939,844.96		4,131	4,131	\$0.01430
\$8,058,939.18		3,219	3,219	\$0.01430
\$8,060,422.42		2,051	2,051	\$0.01430
\$8,061,854.78	1,283,968	3,335	1,287,303	\$0.01430
\$8,399,439.42	1,284	7,252	8,536	\$0.01081
\$8,582,574.21		770	770	\$0.01081
\$8,698,305.46		1,051	1,051	\$0.01081
\$8,891,926.96		446	446	\$0.01081
\$9,039,127.88		1,649	1,649	\$0.01081
\$9,314,366.59		3,502	3,502	\$0.01081
\$9,520,209.80		5,483	5,483	\$0.01081
\$9,648,643.39		3,246	3,246	\$0.01081
\$9,772,382.48		2,618	2,618	\$0.01081

ı				
\$9,975,573.68		3,569	3,569	\$0.01081
\$10,030,110.80		10,333	10,333	\$0.01081
\$10,140,597.97		2,493	2,493	\$0.01081
\$10,208,737.67		3,814	3,814	\$0.01081
\$10,310,253.92		4,673	4,673	\$0.01081
\$10,426,822.36		1,495	1,495	\$0.01081
\$10,537,021.31		1,772	1,772	\$0.01081
\$10,612,177.67		1,880	1,880	\$0.01081
\$10,801,054.34		3,659	3,659	\$0.01081
\$10,885,967.72	913,994	2,785	916,779	\$0.01081
\$11,056,929.85		10,681	10,681	\$0.01081
\$11,214,113.89	166,186	47	166,233	\$0.01081
\$11,370,693.06		1,038	1,038	\$0.01081
\$11,477,476.36		994	994	\$0.01081
\$11,659,611.46		424	424	\$0.01081
\$11,799,593.63		1,562	1,562	\$0.01081
\$12,071,688.08		3,318	3,318	\$0.01081
\$12,250,719.76		4,612	4,612	\$0.01081
\$12,369,960.09		2,844	2,844	\$0.01081
\$12,489,292.21		2,717	2,717	\$0.01081

•	1			
\$12,616,014.90		2,140	2,140	\$0.01081
\$12,745,025.67		11,010	11,010	\$0.01081
\$12,832,181.64		700	700	\$0.01081
\$12,874,343.23		3,440	3,440	\$0.01081
\$12,972,953.71		4,596	4,596	\$0.01081
\$13,072,856.37		2,988	2,988	\$0.01081
\$13,162,500.88		1,682	1,682	\$0.01081
\$13,272,671.35		1,944	1,944	\$0.01081
\$13,373,723.18		3,306	3,306	\$0.01081
\$13,446,419.41		2,571	2,571	\$0.01081
\$13,448,027.49		222	222	\$0.01081
\$13,611,732.82	851,836	8,445	860,281	\$0.01081
\$13,743,270.54		42	42	\$0.01081
\$13,885,843.81		1,025	1,025	\$0.01081
\$13,921,555.46		587	587	\$0.01081
\$14,142,572.86	160,553	676	161,229	\$0.01081
\$14,269,209.77		1,386	1,386	\$0.01081
\$14,482,153.53		2,951	2,951	\$0.01081
\$14,633,801.79		4,101	4,101	\$0.01081
\$14,731,934.46		2,531	2,531	\$0.01081

•				
\$14,838,468.72		2,414	2,414	\$0.01081
\$14,839,868.68		1,038	1,038	\$0.01081
\$14,959,488.99		9,376	9,376	\$0.01081
\$15,060,837.86		2,823	2,823	\$0.01081
\$15,140,518.30		2,809	2,809	\$0.01081
\$15,141,073.97		2,736	2,736	\$0.01081
\$15,194,971.14		908	908	\$0.01081
\$15,283,310.03		2,464	2,464	\$0.01081
\$15,384,645.03		831	831	\$0.01081
\$15,467,788.14		1,327	1,327	\$0.01081
\$15,571,708.94		941	941	\$0.01081
\$15,674,611.07		2,934	2,934	\$0.01081
\$15,744,238.16	901,546	2,289	903,835	\$0.01081
\$15,745,986.21		8,662	8,662	\$0.01081
\$15,882,890.97		297	297	\$0.01081
\$16,001,796.39		35	35	\$0.01081
\$16,141,751.13		864	864	\$0.01081
\$16,222,147.80		401	401	\$0.01081
\$16,395,343.28		663	663	\$0.01081
\$16,506,528.38		1,161	1,161	\$0.01081

	1			
\$16,708,548.02		2,489	2,489	\$0.01081
\$16,863,274.98		3,461	3,461	\$0.01081
\$16,964,497.42		2,135	2,135	\$0.01081
\$17,067,455.36		2,006	2,006	\$0.01081
\$17,163,457.19		1,617	1,617	\$0.01081
\$17,257,870.05		8,260	8,260	\$0.01081
\$17,324,360.58		1,703	1,703	\$0.01081
\$17,375,232.49		2,550	2,550	\$0.01081
\$17,449,708.71		2,992	2,992	\$0.01081
\$17,528,393.81		1,593	1,593	\$0.01081
\$17,604,087.78		1,155	1,155	\$0.01081
\$17,706,009.49		1,458	1,458	\$0.01081
\$17,791,707.97		2,477	2,477	\$0.01081
\$17,850,995.03		1,931	1,931	\$0.01081
\$464.43	743,565	1,228	744,793	\$0.01081
\$136,279.61		6,356	6,356	\$0.01081
\$249,900.39		34	34	\$0.01081
\$371,456.36		836	836	\$0.01081
\$457,543.01		722	722	\$0.01081
\$597,126.28		308	308	\$0.01081

I			
	1,136	1,136	\$0.01081
	2,382	2,382	\$0.01081
	3,349	3,349	\$0.01081
	2,067	2,067	\$0.01081
	1,970	1,970	\$0.01081
	1,552	1,552	\$0.01081
	7,991	7,991	\$0.01081
	1,649	1,649	\$0.01081
	2,496	2,496	\$0.01081
	3,339	3,339	\$0.01081
	1,029	1,029	\$0.01081
	1,120	1,120	\$0.01081
	1,409	1,409	\$0.01081
	2,321	2,321	\$0.01081
	1,949	1,949	\$0.01081
738,659	7,072	745,731	\$0.01081
	297	297	\$0.01081
	35	35	\$0.01081
	848	848	\$0.01081
	762	762	\$0.01081
	738,659	2,382 3,349 2,067 1,970 1,552 7,991 1,649 2,496 3,339 1,029 1,120 1,409 2,321 1,949 738,659 7,072 297 35 848	2,382 2,382 3,349 3,349 2,067 2,067 1,970 1,970 1,552 1,552 7,991 7,991 1,649 1,649 2,496 2,496 3,339 3,339 1,029 1,029 1,120 1,120 1,409 1,409 2,321 2,321 1,949 1,949 738,659 7,072 745,731 297 297 35 35 848 848

	318	318	\$0.01081
	1,068	1,068	\$0.01081
	2,558	2,558	\$0.01081
	3,461	3,461	\$0.01081
	2,151	2,151	\$0.01081
	2,039	2,039	\$0.01081
	1,600	1,600	\$0.01081
	8,483	8,483	\$0.01081
	1,480	1,480	\$0.01081
	2,502	2,502	\$0.01081
	3,706	3,706	\$0.01081
	1,062	1,062	\$0.01081
	895	895	\$0.01081
	1,456	1,456	\$0.01081
	2,737	2,737	\$0.01081
	1,931	1,931	\$0.01081
1,705,659	1,228	1,706,887	\$0.01081
	6,392	6,392	\$0.01081
		-	\$0.01081
	39	39	\$0.01081
	1,705,659	1,068 2,558 3,461 2,151 2,039 1,600 8,483 1,480 2,502 3,706 1,062 895 1,456 2,737 1,931 1,705,659 1,228 6,392	1,068

ı				
\$5,384,430.20		960	960	\$0.01081
\$5,559,784.82		1,032	1,032	\$0.01081
\$5,725,647.36		682	682	\$0.01081
\$5,896,551.42		787	787	\$0.01081
\$6,218,332.22		2,720	2,720	\$0.01081
\$6,449,026.04		3,848	3,848	\$0.01081
\$6,578,101.68		2,331	2,331	\$0.01081
\$6,667,874.71		2,262	2,262	\$0.01081
\$6,861,808.89		1,776	1,776	\$0.01081
\$7,009,641.62		9,190	9,190	\$0.01081
\$7,093,197.04		1,642	1,642	\$0.01081
\$7,153,886.12		2,539	2,539	\$0.01081
\$7,267,620.62		3,866	3,866	\$0.01081
\$7,369,775.10		1,858	1,858	\$0.01081
\$7,541,913.89		1,283	1,283	\$0.01081
\$7,679,976.54		1,615	1,615	\$0.01081
\$7,801,235.62		2,749	2,749	\$0.01081
\$7,888,049.14		2,144	2,144	\$0.01081
\$7,889,604.50		1,366	1,366	\$0.01081
\$8,064,828.86	849,722	7,164	856,886	\$0.01081

,	I			
\$8,202,627.62	0	46	46	\$0.01081
\$8,361,108.81		1,115	1,115	\$0.01081
\$8,471,765.54		965	965	\$0.01081
\$8,658,218.37		408	408	\$0.01081
\$8,797,777.93		1,512	1,512	\$0.01081
\$9,031,606.96		3,169	3,169	\$0.01081
\$9,201,443.44		4,502	4,502	\$0.01081
\$9,305,715.83		2,711	2,711	\$0.01081
\$9,422,513.17		2,631	2,631	\$0.01081
\$9,542,294.53		2,074	2,074	\$0.01081
\$9,645,598.55		10,676	10,676	\$0.01081
\$9,709,969.46		1,868	1,868	\$0.01081
\$9,771,369.48		4,050	4,050	\$0.01081
\$9,858,000.06		4,344	4,344	\$0.01081
\$9,958,764.07		1,375	1,375	\$0.01081
\$10,039,447.84		1,490	1,490	\$0.01081
\$10,141,667.24		1,715	1,715	\$0.01081
\$10,233,371.45		3,200	3,200	\$0.01081
\$10,302,330.93	986,590	2,495	989,085	\$0.01081
\$10,422,224.08		10,030	10,030	\$0.01081

\$10,507,140.95	51	51	\$0.01081
\$10,642,558.28	1,101	1,101	\$0.01081
\$10,726,796.53	1,079	1,079	\$0.01081
\$10,861,539.04	466	466	\$0.01081
\$10,962,889.64	1,688	1,688	\$0.01081
\$11,147,237.23	3,544	3,544	\$0.01081
\$11,275,277.58	5,048	5,048	\$0.01081
\$11,326,694.07	2,601	2,601	\$0.01081
\$11,446,400.08	3,398	3,398	\$0.01081
\$11,552,740.24	2,338	2,338	\$0.01081
\$11,554,130.95	10,347	10,347	\$0.01081
\$11,672,345.15	3,584	3,584	\$0.01081
\$11,767,627.00	4,363	4,363	\$0.01081
\$11,841,596.06	4,906	4,906	\$0.01081
\$11,928,890.89	1,661	1,661	\$0.01081
\$12,014,475.42	1,595	1,595	\$0.01081
\$12,094,575.23	1,851	1,851	\$0.01081
\$12,189,081.71	3,581	3,581	\$0.01081
\$12,245,814.46	2,792	2,792	\$0.01081
\$12,248,069.54	1,779	1,779	\$0.01081

1				
\$12,248,458.16	1,081,148	3,026	1,084,174	\$0.01081
\$12,577,891.54		7,298	7,298	\$0.01081
\$12,674,357.44		793	793	\$0.01081
\$12,795,047.83		1,116	1,116	\$0.01081
\$12,910,927.74		1,886	1,886	\$0.01081
\$13,126,822.95		3,695	3,695	\$0.01081
\$13,250,886.26		3,371	3,371	\$0.01081
\$13,348,407.52		3,181	3,181	\$0.01081
\$13,466,636.92		4,949	4,949	\$0.01081
\$13,568,847.54		2,468	2,468	\$0.01081
\$13,687,502.05		12,865	12,865	\$0.01081
\$13,771,734.61		3,041	3,041	\$0.01081
\$13,773,074.61		2,805	2,805	\$0.01081
\$13,870,576.73		5,210	5,210	\$0.01081
\$13,969,807.81		1,728	1,728	\$0.01081
\$14,054,306.04		1,731	1,731	\$0.01081
\$14,124,263.62		1,982	1,982	\$0.01081
\$14,270,551.69		3,790	3,790	\$0.01081
\$14,340,528.96		2,908	2,908	\$0.01081
\$14,341,617.86		2,000	2,000	\$0.01081

1				
\$14,449,500.93	1,148,088	9,649	1,157,737	\$0.01081
\$215,004.97		221	221	\$0.01081
\$382,739.71		1,269	1,269	\$0.01081
\$493,645.53		1,244	1,244	\$0.01081
\$677,891.52		552	552	\$0.01081
\$902,698.70		2,545	2,545	\$0.01081
\$1,101,204.18		3,493	3,493	\$0.01081
\$1,296,620.74		5,826	5,826	\$0.01081
\$1,431,467.06		3,521	3,521	\$0.01081
\$1,538,148.37		3,393	3,393	\$0.01081
\$1,675,816.64		2,734	2,734	\$0.01081
\$1,806,538.83		13,776	13,776	\$0.01081
\$1,903,056.23		2,374	2,374	\$0.01081
\$1,981,159.99		5,053	5,053	\$0.01081
\$2,066,740.64		5,003	5,003	\$0.01081
\$2,190,425.10		1,772	1,772	\$0.01081
\$2,191,493.05		1,171	1,171	\$0.01081
\$2,309,778.55		1,885	1,885	\$0.01081
\$2,450,733.80		4,210	4,210	\$0.01081
\$2,585,387.10		3,985	3,985	\$0.01081

\$2,684,033.57	1,274,426	2,506	1,276,932	\$0.01081
\$2,868,869.89		10,819	10,819	\$0.01081
\$3,031,681.92		59	59	\$0.01081
\$3,218,230.18		1,269	1,269	\$0.01081
\$3,349,335.99		1,244	1,244	\$0.01081
\$3,564,832.35		439	439	\$0.01081
\$3,717,817.40		1,949	1,949	\$0.01081
\$3,995,177.08		4,089	4,089	\$0.01081
\$4,202,116.05		5,826	5,826	\$0.01081
\$4,341,244.89		3,521	3,521	\$0.01081
\$4,459,098.55		3,488	3,488	\$0.01081
\$4,632,976.24		2,676	2,676	\$0.01081
\$4,813,538.21		14,103	14,103	\$0.01081
\$4,832,876.97		217	217	\$0.01081
\$4,901,367.03		6,023	6,023	\$0.01081
\$5,036,491.34		5,911	5,911	\$0.01081
\$5,156,675.39		1,772	1,772	\$0.01081
\$5,256,546.33		1,840	1,840	\$0.01081
\$5,386,765.16		2,162	2,162	\$0.01081
\$5,497,105.95		4,131	4,131	\$0.01081

1				
\$5,579,907.55		3,219	3,219	\$0.01081
\$5,579,587.78		2,132	2,132	\$0.01081
\$5,580,305.39	1,261,590	3,495	1,265,085	\$0.01081
\$5,919,052.55		7,483	7,483	\$0.01196
\$6,084,498.66		1,114	1,114	\$0.01196
\$6,207,426.32		1,090	1,090	\$0.01196
\$6,384,889.89		388	388	\$0.01196
\$6,526,803.32		1,666	1,666	\$0.01196
\$6,806,848.46		3,638	3,638	\$0.01196
\$6,987,400.49		5,023	5,023	\$0.01196
\$7,115,096.51		3,140	3,140	\$0.01196
\$7,241,977.40		2,971	2,971	\$0.01196
\$7,378,371.59		2,371	2,371	\$0.01196
\$7,518,375.56		12,039	12,039	\$0.01196
\$7,627,907.12		2,079	2,079	\$0.01196
\$7,691,514.65		4,131	4,131	\$0.01196
\$7,795,205.49		4,768	4,768	\$0.01196
\$7,910,992.61		1,552	1,552	\$0.01196
\$8,027,729.61		1,616	1,616	\$0.01196
\$8,161,215.54		1,898	1,898	\$0.01196

•	1			
\$8,279,546.94		3,618	3,618	\$0.01196
\$8,366,730.40		3,029	3,029	\$0.01196
\$8,551,167.59	1,105,641	11,244	1,116,885	\$0.01196
\$8,717,131.68		47	47	\$0.01196
\$8,862,938.81		1,016	1,016	\$0.01196
\$9,006,675.36		1,107	1,107	\$0.01196
\$9,152,923.41		242	242	\$0.01196
\$9,284,275.99		886	886	\$0.01196
\$9,548,254.83		3,950	3,950	\$0.01196
\$9,720,696.50		4,656	4,656	\$0.01196
\$9,836,566.48		2,822	2,822	\$0.01196
\$9,956,013.60		2,717	2,717	\$0.01196
\$10,088,638.83		2,100	2,100	\$0.01196
\$10,186,749.32		10,900	10,900	\$0.01196
\$10,283,830.71		2,055	2,055	\$0.01196
\$10,336,242.63		3,376	3,376	\$0.01196
\$10,425,011.41		4,399	4,399	\$0.01196
\$10,529,242.51		1,763	1,763	\$0.01196
\$10,546,385.95		1,432	1,432	\$0.01196
\$10,728,091.47		1,779	1,779	\$0.01196

,	1			
\$10,832,393.34		3,306	3,306	\$0.01196
\$10,903,442.40		2,571	2,571	\$0.01196
\$10,904,104.86		1,710	1,710	\$0.01196
\$10,905,232.00	999,374	2,662	1,002,036	\$0.01196
\$11,197,032.53		6,122	6,122	\$0.01196
\$11,347,205.12		905	905	\$0.01196
\$11,450,421.69		886	886	\$0.01196
\$11,635,927.73		315	315	\$0.01196
\$11,765,199.78		1,386	1,386	\$0.01196
\$12,000,358.20		2,912	2,912	\$0.01196
\$12,168,785.49		4,140	4,140	\$0.01196
\$12,170,287.07		1,594	1,594	\$0.01196
\$12,293,825.79		2,907	2,907	\$0.01196
\$12,422,049.95		1,246	1,246	\$0.01196
\$12,546,685.81		9,592	9,592	\$0.01196
\$12,662,932.33		2,570	2,570	\$0.01196
\$12,753,933.95		426	426	\$0.01196
\$12,754,077.93		2,141	2,141	\$0.01196
\$12,817,230.83		3,952	3,952	\$0.01196
\$12,920,056.37		2,396	2,396	\$0.01196

	1			
\$13,032,066.58		831	831	\$0.01196
\$13,127,509.69		1,405	1,405	\$0.01196
\$13,257,126.31		676	676	\$0.01196
\$13,378,098.33		2,934	2,934	\$0.01196
\$13,460,903.96		2,289	2,289	\$0.01196
\$13,460,661.66	889,011	1,458	890,469	\$0.01196
\$13,624,719.54		7,766	7,766	\$0.01196
\$13,776,832.60		35	35	\$0.01196
\$13,942,045.22		763	763	\$0.01196
\$14,055,133.37		746	746	\$0.01196
\$14,231,469.48		266	266	\$0.01196
\$14,361,608.20		1,136	1,136	\$0.01196
\$14,614,824.21		2,457	2,457	\$0.01196
\$14,803,035.38		3,527	3,527	\$0.01196
\$14,912,406.79		2,118	2,118	\$0.01196
\$15,032,195.80		2,039	2,039	\$0.01196
\$15,142,076.54		(3,689)	(3,689)	\$0.01196
\$15,259,201.49		(4,363)	(4,363)	\$0.01196
\$15,349,614.81		1,424	1,424	\$0.01196
\$15,400,222.04		2,831	2,831	\$0.01196

,	1			
\$15,483,347.47		3,263	3,263	\$0.01196
\$15,580,495.77		1,062	1,062	\$0.01196
\$15,672,997.45		1,155	1,155	\$0.01196
\$15,780,981.31		1,302	1,302	\$0.01196
\$15,881,724.54		2,477	2,477	\$0.01196
\$15,951,555.63		1,931	1,931	\$0.01196
\$15,952,900.98	757,600	7,518	765,118	\$0.01196
\$160,459.84		288	288	\$0.01196
\$282,343.79		34	34	\$0.01196
\$437,729.31		738	738	\$0.01196
\$544,818.54		722	722	\$0.01196
\$729,043.54		258	258	\$0.01196
\$868,956.98		1,136	1,136	\$0.01196
\$1,111,181.79		2,459	2,459	\$0.01196
\$1,284,127.07		3,381	3,381	\$0.01196
\$1,395,359.30		1,969	1,969	\$0.01196
\$1,522,509.08		1,983	1,983	\$0.01196
\$1,655,406.59		1,552	1,552	\$0.01196
\$1,771,744.39		7,450	7,450	\$0.01196
\$1,863,787.90		1,417	1,417	\$0.01196

\$1,921,013.43		2,709	2,709	\$0.01196
\$2,032,508.23		3,322	3,322	\$0.01196
\$2,168,179.56		1,155	1,155	\$0.01196
\$2,281,113.14		92	92	\$0.01196
\$2,394,143.65		1,324	1,324	\$0.01196
\$2,536,124.62		1,989	1,989	\$0.01196
\$2,631,552.41		1,788	1,788	\$0.01196
\$2,633,071.41	719,712	1,033	720,745	\$0.01196
\$2,845,805.52		6,073	6,073	\$0.01196
\$2,964,581.81		264	264	\$0.01196
\$2,964,692.53			-	\$0.01196
\$3,161,750.15		894	894	\$0.01196
\$3,306,156.14		746	746	\$0.01196
\$3,517,911.79		651	651	\$0.01196
\$3,678,630.25		1,441	1,441	\$0.01196
\$3,679,976.60			-	\$0.01196
\$4,040,102.73		3,637	3,637	\$0.01196
\$4,294,591.60		2,819	2,819	\$0.01196
\$4,427,241.03		2,573	2,573	\$0.01196
\$4,600,003.80		1,476	1,476	\$0.01196

\$4,790,294.62		760	760	\$0.01196
\$4,966,043.81		8,316	8,316	\$0.01196
\$5,091,012.62		1,298	1,298	\$0.01196
\$5,163,727.04		2,467	2,467	\$0.01196
\$5,305,316.84		3,484	3,484	\$0.01196
\$5,479,202.58		1,076	1,076	\$0.01196
\$5,630,846.56		1,155	1,155	\$0.01196
\$5,805,279.20		1,675	1,675	\$0.01196
\$5,978,331.95		1,935	1,935	\$0.01196
\$6,094,889.63		1,846	1,846	\$0.01196
\$6,096,606.38	743,674	1,045	744,719	\$0.01196
\$6,354,449.21		5,918	5,918	\$0.01141
\$6,638,646.72		753	753	\$0.01141
\$6,653,038.45			-	\$0.01141
\$6,738,531.02		352	352	\$0.01141
\$6,929,097.20		474	474	\$0.01141
\$7,438,314.21		2,175	2,175	\$0.01141
\$7,740,912.87		887	887	\$0.01141
\$8,063,546.00		4,289	4,289	\$0.01141
\$8,381,418.91		3,998	3,998	\$0.01141

Ī	1			
\$8,414,094.76		1,719	1,719	\$0.01141
\$8,647,253.99		1,997	1,997	\$0.01141
\$8,820,449.64		8,940	8,940	\$0.01141
\$8,946,912.10		1,485	1,485	\$0.01141
\$9,021,824.07		3,109	3,109	\$0.01141
\$9,153,999.90		3,441	3,441	\$0.01141
\$9,324,428.11		1,166	1,166	\$0.01141
\$9,483,058.98		1,283	1,283	\$0.01141
\$9,621,312.09		1,732	1,732	\$0.01141
\$9,771,537.04		2,145	2,145	\$0.01141
\$9,877,749.66		2,074	2,074	\$0.01141
\$9,881,551.59	838,308	1,073	839,381	\$0.01141
\$10,076,369.89		6,341	6,341	\$0.01141
\$10,243,358.50		459	459	\$0.01141
\$10,404,425.29		1,201	1,201	\$0.01141
\$10,558,405.10		965	965	\$0.01141
\$10,785,174.90		383	383	\$0.01141
\$10,945,204.69		1,382	1,382	\$0.01141
\$11,239,062.09		3,286	3,286	\$0.01141
\$11,441,801.64		4,486	4,486	\$0.01141
\$11,575,217.52		3,063	3,063	\$0.01141

•				
\$11,725,810.61		2,162	2,162	\$0.01141
\$11,857,614.61		2,094	2,094	\$0.01141
\$11,941,207.98		9,188	9,188	\$0.01141
\$12,069,959.53		2,827	2,827	\$0.01141
\$12,134,559.95		3,616	3,616	\$0.01141
\$12,240,560.95		3,991	3,991	\$0.01141
\$12,353,765.20		1,313	1,313	\$0.01141
\$12,455,107.79		1,490	1,490	\$0.01141
\$12,573,249.60		2,234	2,234	\$0.01141
\$12,690,370.39		2,498	2,498	\$0.01141
\$12,771,543.64		2,415	2,415	\$0.01141
\$12,772,553.03	949,846	1,156	951,002	\$0.01141
\$12,928,488.95		7,633	7,633	\$0.01141
\$13,065,723.41		505	505	\$0.01141
\$13,211,354.40		1,015	1,015	\$0.01141
\$13,329,849.05		1,262	1,262	\$0.01141
\$13,485,304.42		428	428	\$0.01141
\$13,613,702.72		1,495	1,495	\$0.01141
\$13,803,816.40		3,915	3,915	\$0.01141
\$14,012,061.44		3,256	3,256	\$0.01141
\$14,139,406.82		5,251	5,251	\$0.01141

1				
\$14,269,919.45		2,568	2,568	\$0.01141
\$14,374,164.84		2,255	2,255	\$0.01141
\$14,478,693.47		11,376	11,376	\$0.01141
\$14,571,410.93		1,590	1,590	\$0.01141
\$14,625,478.05		3,814	3,814	\$0.01141
\$14,716,475.38		4,693	4,693	\$0.01141
\$14,819,573.86		1,467	1,467	\$0.01141
\$14,917,101.31		1,617	1,617	\$0.01141
\$15,037,586.35		2,606	2,606	\$0.01141
\$15,142,356.84		2,795	2,795	\$0.01141
\$15,214,222.09		2,625	2,625	\$0.01141
\$15,214,079.85		1,397	1,397	\$0.01141
\$15,496,393.53	1,077,676	8,770	1,086,446	\$0.01141
\$15,641,236.37		1,395	1,395	\$0.01141
\$15,745,235.78		1,123	1,123	\$0.01141
\$15,912,334.65		446	446	\$0.01141
\$16,042,102.95		1,838	1,838	\$0.01141
\$16,285,599.86		3,810	3,810	\$0.01141
\$16,442,848.02		5,226	5,226	\$0.01141
\$16,565,925.36		3,633	3,633	\$0.01141
\$16,665,004.04		2,469	2,469	\$0.01141
\$16,767,668.24		2,309	2,309	\$0.01141

•	1			
\$16,893,574.06		12,075	12,075	\$0.01141
\$16,993,134.15		1,703	1,703	\$0.01141
\$17,062,352.21		4,026	4,026	\$0.01141
\$17,141,968.26		4,070	4,070	\$0.01141
\$17,267,035.62		2,290	2,290	\$0.01141
\$17,361,977.25		1,731	1,731	\$0.01141
\$17,484,097.49		2,620	2,620	\$0.01141
\$17,487,635.82		2,047	2,047	\$0.01141
\$17,617,569.60	1,127,340	3,385	1,130,725	\$0.01141
\$17,707,341.22		8,664	8,664	\$0.01141
\$205,056.79		1,921	1,921	\$0.01141
\$375,760.21		582	582	\$0.01141
\$500,978.92		853	853	\$0.01141
\$547,461.13		778	778	\$0.01141
\$761,566.34		1,319	1,319	\$0.01141
\$985,213.02		2,234	2,234	\$0.01141
\$1,305,340.79		4,104	4,104	\$0.01141
\$1,499,372.75		5,762	5,762	\$0.01141
\$1,628,657.67		3,166	3,166	\$0.01141
\$1,803,399.53		3,730	3,730	\$0.01141
\$2,026,911.47		5,113	5,113	\$0.01141

1	1			
\$2,028,306.17		10,667	10,667	\$0.01141
\$2,178,502.54		2,190	2,190	\$0.01141
\$2,253,019.79		4,369	4,369	\$0.01141
\$2,392,676.31		5,084	5,084	\$0.01141
\$2,535,240.95		2,091	2,091	\$0.01141
\$2,535,947.26		819	819	\$0.01141
\$2,672,095.56		1,912	1,912	\$0.01141
\$2,840,378.82		4,002	4,002	\$0.01141
\$2,982,074.42		3,748	3,748	\$0.01141
\$3,076,600.49	1,241,054	1,935	1,242,989	\$0.01141
\$3,304,332.16		9,601	9,601	\$0.01141
\$3,509,545.66		623	623	\$0.01141
\$3,727,061.76		1,382	1,382	\$0.01141
\$3,869,916.25		1,244	1,244	\$0.01141
\$4,117,064.47		723	723	\$0.01141
\$4,361,286.38		1,963	1,963	\$0.01141
\$4,638,250.07		4,084	4,084	\$0.01141
\$4,883,493.54		6,009	6,009	\$0.01141
\$5,061,606.93		3,966	3,966	\$0.01141
\$5,315,244.01		3,599	3,599	\$0.01141
\$5,315,909.42		54	54	\$0.01141
\$5,510,481.98		14,751	14,751	\$0.01141

\$5,651,461.38		2,866	2,866	\$0.01141	
\$5,726,909.54		4,450	4,450	\$0.01141	
\$5,852,110.21		5,037	5,037	\$0.01141	
\$5,994,177.77		2,043	2,043	\$0.01141	
\$6,119,610.48		1,515	1,515	\$0.01141	
\$6,263,715.86		2,895	2,895	\$0.01141	
\$6,400,374.85		3,224	3,224	\$0.01141	
\$6,494,183.38		3,116	3,116	\$0.01141	
\$6,727,858.19	1,130,548	11,680	1,142,228	\$0.01098	
\$6,734,824.14			-	\$0.01098	
\$6,919,554.50		1,167	1,167	\$0.01098	
\$7,019,543.65		1,051	1,051	\$0.01098	
\$7,184,108.38		511	511	\$0.01098	
\$7,311,052.39		1,747	1,747	\$0.01098	
\$7,540,136.84		3,586	3,586	\$0.01098	
\$7,702,932.87		5,075	5,075	\$0.01098	
\$7,811,863.32		3,352	3,352	\$0.01098	
\$7,924,456.04		2,308	2,308	\$0.01098	
\$8,002,604.01		1,938	1,938	\$0.01098	
\$8,172,353.95		11,490	11,490	\$0.01098	
\$8,281,263.00		1,914	1,914	\$0.01098	
\$8,323,808.35		3,368	3,368	\$0.01098	
\$8,427,016.30		4,255	4,255	\$0.01098	
\$8,532,682.06		1,723	1,723	\$0.01098	
\$8,626,683.27		1,282	1,282	\$0.01098	
\$8,744,301.11		2,470	2,470	\$0.01098	
\$8,853,994.57		2,724	2,724	\$0.01098	

-				
\$8,934,018.96	943,736	9,976	953,712	\$0.01098
\$8,936,822.55		1,314	1,314	\$0.01098
\$9,086,962.23		33	33	\$0.01098
\$9,239,520.52		630	630	\$0.01098
\$9,392,142.91		1,103	1,103	\$0.01098
\$9,503,667.71		994	994	\$0.01098
\$9,698,730.38		622	622	\$0.01098
\$9,773,222.77		843	843	\$0.01098
\$10,057,813.08		4,075	4,075	\$0.01098
\$10,223,910.59		4,803	4,803	\$0.01098
\$10,343,130.27		3,178	3,178	\$0.01098
\$10,463,448.55		2,189	2,189	\$0.01098
\$10,573,467.46		2,167	2,167	\$0.01098
\$10,677,581.47		10,588	10,588	\$0.01098
\$10,759,674.42		1,466	1,466	\$0.01098
\$10,804,332.86		3,384	3,384	\$0.01098
\$10,896,561.68		4,199	4,199	\$0.01098
\$10,987,462.91		1,490	1,490	\$0.01098
\$11,068,498.22		1,218	1,218	\$0.01098
\$11,170,709.83		2,318	2,318	\$0.01098
\$11,241,501.96		2,259	2,259	\$0.01098
\$11,333,161.56		2,598	2,598	\$0.01098
\$11,333,980.62	583,724	1,292	585,016	\$0.01098
\$11,463,739.79		7,647	7,647	\$0.01098
\$11,465,008.67			-	\$0.01098
\$11,592,145.41		481	481	\$0.01098
\$11,731,471.17		982	982	\$0.01098
\$11,815,228.37		886	886	\$0.01098

1	1			
\$11,957,079.31		820	820	\$0.01098
\$12,064,554.64		1,082	1,082	\$0.01098
\$12,266,207.66		2,869	2,869	\$0.01098
\$12,411,863.95		4,425	4,425	\$0.01098
\$12,501,780.27		2,827	2,827	\$0.01098
\$12,592,442.83		1,945	1,945	\$0.01098
\$12,685,526.32		1,913	1,913	\$0.01098
\$12,685,795.68		7,472	7,472	\$0.01098
\$12,781,916.48		2,708	2,708	\$0.01098
\$12,856,624.29		2,481	2,481	\$0.01098
\$12,892,866.39		3,725	3,725	\$0.01098
\$12,966,280.66		1,688	1,688	\$0.01098
\$13,062,875.00		714	714	\$0.01098
\$13,140,430.61		1,079	1,079	\$0.01098
\$13,238,411.47		2,069	2,069	\$0.01098
\$13,322,951.73		2,101	2,101	\$0.01098
\$13,380,828.96	716,305	2,215	718,520	\$0.01098
\$13,507,048.81		7,950	7,950	\$0.01098
\$13,604,382.57		406	406	\$0.01098
\$13,711,935.96		827	827	\$0.01098
\$13,786,059.19		700	700	\$0.01098
\$13,906,202.47		365	365	\$0.01098
\$14,007,142.20		1,239	1,239	\$0.01098
\$14,173,409.32		2,551	2,551	\$0.01098
\$14,295,731.74		3,604	3,604	\$0.01098
\$14,373,986.07		2,329	2,329	\$0.01098
\$14,457,707.50		1,643	1,643	\$0.01098

	•			
\$14,550,448.20		1,656	1,656	\$0.01098
\$14,627,533.59		7,939	7,939	\$0.01098
\$14,686,632.88		1,100	1,100	\$0.01098
\$14,722,858.08		2,642	2,642	\$0.01098
\$14,793,482.15		3,075	3,075	\$0.01098
\$14,879,726.31		1,435	1,435	\$0.01098
\$14,963,935.17		835	835	\$0.01098
\$15,008,307.64		1,528	1,528	\$0.01098
\$15,073,170.49		1,693	1,693	\$0.01098
\$15,125,208.77		1,869	1,869	\$0.01098
\$1,286.96	711,528	6,404	717,932	\$0.01098
\$119,223.86		144	144	\$0.01098
\$222,656.24		553	553	\$0.01098
\$337,396.14		832	832	\$0.01098
\$429,832.06		722	722	\$0.01098
\$583,383.64		354	354	\$0.01098
\$692,418.83		994	994	\$0.01098
\$900,683.72		2,347	2,347	\$0.01098
\$1,050,717.70		3,614	3,614	\$0.01098
\$1,152,200.86		2,311	2,311	\$0.01098
\$1,257,423.77		1,803	1,803	\$0.01098
\$1,366,701.06		1,534	1,534	\$0.01098
\$1,469,872.13		7,679	7,679	\$0.01098
\$1,548,137.39		1,064	1,064	\$0.01098
\$1,601,127.76		2,583	2,583	\$0.01098
\$1,696,050.94		2,928	2,928	\$0.01098
\$1,800,729.19		1,082	1,082	\$0.01098
\$1,890,277.32		836	836	\$0.01098
\$1,997,372.08		1,637	1,637	\$0.01098

\$2,111,477.78		1,812	1,812	\$0.01098
\$2,192,348.89		1,811	1,811	\$0.01098
\$2,192,785.06	688,530	936	689,466	\$0.01098
\$2,327,630.73		5,452	5,452	\$0.01098
\$2,489,556.59		472	472	\$0.01098
\$2,651,797.06		697	697	\$0.01098
\$2,772,656.01		142	142	\$0.01098
\$2,949,825.49		365	365	\$0.01098
\$3,078,589.28		1,196	1,196	\$0.01098
\$3,338,170.00		2,551	2,551	\$0.01098
\$3,520,086.65		3,604	3,604	\$0.01098
\$3,628,264.97		234	234	\$0.01098
\$3,732,123.31		1,643	1,643	\$0.01098
\$3,869,145.27		1,549	1,549	\$0.01098
\$3,995,308.22		7,972	7,972	\$0.01098
\$4,094,413.90		1,100	1,100	\$0.01098
\$4,140,443.30		2,542	2,542	\$0.01098
\$4,246,097.75		3,148	3,148	\$0.01098
\$4,358,621.27		1,119	1,119	\$0.01098
\$4,467,117.32		910	910	\$0.01098
\$4,593,425.33		1,738	1,738	\$0.01098
\$4,692,972.48		1,612	1,612	\$0.01098
\$4,782,903.15		1,951	1,951	\$0.01098
\$4,783,772.39		965	965	\$0.01098
\$4,940,233.06	710,792	5,817	716,609	\$0.01098
\$5,078,829.24		451	451	\$0.01098
\$5,220,985.78		838	838	\$0.01098
\$5,323,528.83		756	756	\$0.01098
\$5,498,363.61		366	366	\$0.01098

,	1			
\$5,629,414.75		1,289	1,289	\$0.01098
\$5,864,390.77		2,655	2,655	\$0.01098
\$6,030,734.51		3,763	3,763	\$0.01098
\$6,152,236.57		2,856	2,856	\$0.01098
\$6,254,637.56		1,658	1,658	\$0.01098
\$6,264,227.95		821	821	\$0.01098
\$6,386,385.27		7,172	7,172	\$0.01098
\$6,503,909.50		2,326	2,326	\$0.01098
\$6,595,010.05		2,115	2,115	\$0.01098
\$6,650,465.80		3,308	3,308	\$0.01098
\$6,755,616.45		790	790	\$0.01098
\$6,881,056.23		1,132	1,132	\$0.01098
\$6,987,441.34		919	919	\$0.01098
\$7,109,311.05		1,757	1,757	\$0.01098
\$7,231,351.60		1,681	1,681	\$0.01098
\$7,320,065.86		1,974	1,974	\$0.01098
\$7,320,813.42	716,493	978	717,471	\$0.01098
\$7,494,744.91		5,859	5,859	\$0.01098
\$7,645,572.22		497	497	\$0.01098
\$7,814,577.29		937	937	\$0.01098
\$7,948,670.65		807	807	\$0.01098
\$8,156,980.79		410	410	\$0.01098
\$8,301,103.20		1,400	1,400	\$0.01098
\$8,570,627.99		1,557	1,557	\$0.01098
\$8,772,899.23		5,399	5,399	\$0.01098
\$8,894,988.14		2,733	2,733	\$0.01098
\$9,028,190.61		1,650	1,650	\$0.01098
\$9,144,212.30		1,805	1,805	\$0.01098
\$9,254,704.45		9,193	9,193	\$0.01098

	_			
\$9,344,423.31		1,245	1,245	\$0.01098
\$9,395,841.67		3,015	3,015	\$0.01098
\$9,476,530.01		3,323	3,323	\$0.01098
\$9,620,849.08		1,365	1,365	\$0.01098
\$9,738,901.57		1,029	1,029	\$0.01098
\$9,775,042.01		1,966	1,966	\$0.01098
\$9,873,334.39		1,878	1,878	\$0.01098
\$9,934,426.15		2,204	2,204	\$0.01098
\$9,936,042.26	799,500	1,093	800,593	\$0.01098
\$10,164,976.58		7,098	7,098	\$0.01098
\$10,292,051.24		1,103	1,103	\$0.01098
\$10,377,360.57		1,027	1,027	\$0.01098
\$10,504,091.16		488	488	\$0.01098
\$10,600,730.34		1,658	1,658	\$0.01098
\$10,763,265.81		1,847	1,847	\$0.01098
\$10,891,582.40		6,370	6,370	\$0.01098
\$10,987,240.45		3,181	3,181	\$0.01098
\$11,072,979.52		2,189	2,189	\$0.01098
\$11,137,142.63		1,726	1,726	\$0.01098
\$11,218,600.26		10,553	10,553	\$0.01098
\$11,310,813.27		1,728	1,728	\$0.01098
\$11,356,909.74		3,496	3,496	\$0.01098
\$11,425,976.06		4,036	4,036	\$0.01098
\$11,502,418.24		1,492	1,492	\$0.01098
\$11,576,775.19		1,218	1,218	\$0.01098
\$11,647,116.40		2,323	2,323	\$0.01098
\$11,713,307.47		2,107	2,107	\$0.01098
\$11,774,227.52		2,709	2,709	\$0.01098
\$11,774,861.89		1,290	1,290	\$0.01098

I				
\$11,991,926.67	890,386	8,278	898,664	\$0.01098
\$12,102,489.76		1,235	1,235	\$0.01098
\$12,178,849.05		1,070	1,070	\$0.01098
\$12,303,279.16		521	521	\$0.01098
\$12,397,532.44		1,776	1,776	\$0.01098
\$12,582,859.26		3,910	3,910	\$0.01098
\$12,706,584.04		5,163	5,163	\$0.01098
\$12,787,558.87		3,413	3,413	\$0.01098
\$12,874,879.77		2,089	2,089	\$0.01098
\$12,969,305.28		2,329	2,329	\$0.01098
\$13,064,984.46		11,472	11,472	\$0.01098
\$13,125,587.92		1,740	1,740	\$0.01098
\$13,170,154.62		3,823	3,823	\$0.01098
\$13,242,550.74		4,616	4,616	\$0.01098
\$13,331,347.43		1,602	1,602	\$0.01098
\$13,405,510.33		1,304	1,304	\$0.01098
\$13,498,999.50		2,501	2,501	\$0.01098
\$13,499,631.66		1,564	1,564	\$0.01098
\$13,599,728.23		3,334	3,334	\$0.01098
\$13,669,690.09	991,919	1,667	993,586	\$0.01098
\$148,433.33		8,317	8,317	\$0.01098
\$274,175.90		634	634	\$0.01098
\$410,865.68		1,286	1,286	\$0.01098
\$515,554.83		1,160	1,160	\$0.01098
\$684,022.64		565	565	\$0.01098
\$813,790.60		1,926	1,926	\$0.01098
\$1,032,576.41		3,961	3,961	\$0.01098
\$1,190,795.52		5,605	5,605	\$0.01098
\$1,306,487.58		3,705	3,705	\$0.01098

\$1,421,010.17	2,268	2,268	\$0.01098
\$1,535,021.26	2,803	2,803	\$0.01098
\$1,641,810.94	12,275	12,275	\$0.01098
\$1,727,048.66	1,710	1,710	\$0.01098
\$1,785,084.98	4,070	4,070	\$0.01098
\$1,881,275.49	4,698	4,698	\$0.01098
\$1,983,816.14	1,740	1,740	\$0.01098
\$1,985,367.19	714	714	\$0.01098
\$1,984,977.56	1,088	1,088	\$0.01098
\$2,089,972.95	2,390	2,390	\$0.01098
\$2,221,412.79	4,541	4,541	\$0.01098
\$2,329,274.54	2,379	2,379	\$0.01098
\$2,401,312.96	303	303	\$0.01098
\$2,402,396.15	853,739	853,739	\$0.01098
\$2,573,417.73	8,755	8,755	\$0.01098
\$2,729,251.72	612	612	\$0.01098
\$2,897,171.35	1,248	1,248	\$0.01098
\$3,092,582.89	1,441	1,441	\$0.01098
\$3,161,832.08	98	98	\$0.01098
\$3,337,763.80	1,991	1,991	\$0.01098
\$3,603,711.14	3,835	3,835	\$0.01098
\$3,815,907.57	5,480	5,480	\$0.01098
\$3,968,041.84	3,813	3,813	\$0.01098
\$4,119,579.09	2,965	2,965	\$0.01098
\$4,307,690.19	13,590	13,590	\$0.01098
\$4,414,684.40	1,656	1,656	\$0.01098
\$4,478,551.31	3,948	3,948	\$0.01098
\$4,583,930.74	4,549	4,549	\$0.01098
	4,549	1,010	φοιο 1000

_				
\$4,807,225.96		1,368	1,368	\$0.01098
\$4,928,548.07		2,809	2,809	\$0.01098
\$5,043,015.74		2,501	2,501	\$0.01098
\$5,121,274.83	(3,221)	2,937	(284)	\$0.01098
\$5,122,492.28	1,029,826	1,455	1,031,281	\$0.01098
\$5,325,442.85	328	8,409	8,737	\$0.0126
\$5,556,825.18	340	721	1,061	\$0.0126
\$5,801,547.06	344	1,041	1,385	\$0.0126
\$5,825,095.52	384	723	1,107	\$0.0126
\$6,070,931.70	456	541	997	\$0.0126
\$6,268,799.32	488	1,467	1,955	\$0.0126
\$6,531,644.70	528	3,196	3,724	\$0.0126
\$6,746,421.74	512	4,525	5,037	\$0.0126
\$6,902,532.51		2,907	2,907	\$0.0126
\$7,042,719.42		2,142	2,142	\$0.0126
\$7,202,055.29		2,061	2,061	\$0.0126
\$7,342,876.98		9,927	9,927	\$0.0126
\$7,454,607.08		1,381	1,381	\$0.0126
\$7,523,910.84		2,963	2,963	\$0.0126
\$7,667,820.07		3,859	3,859	\$0.0126
\$7,828,807.13		1,705	1,705	\$0.0126
\$8,025,602.88		2,565	2,565	\$0.0126
\$8,026,861.31		878	878	\$0.0126

•				
\$8,171,067.42	855,206	1,921	857,127	\$0.0126
\$8,296,374.01		9,316	9,316	\$0.0126
\$8,457,495.31		1,416	1,416	\$0.0126
\$8,607,882.42		497	497	\$0.0126
\$8,780,472.91		1,016	1,016	\$0.0126
\$8,923,000.27		913	913	\$0.0126
\$9,115,800.74		652	652	\$0.0126
\$9,248,171.84		1,309	1,309	\$0.0126
\$9,515,568.16		3,118	3,118	\$0.0126
\$9,703,549.15		4,413	4,413	\$0.0126
\$9,839,283.31		2,917	2,917	\$0.0126
\$9,945,327.68		2,010	2,010	\$0.0126
\$10,102,931.69		1,958	1,958	\$0.0126
\$10,226,524.03		9,682	9,682	\$0.0126
\$10,324,412.56		1,346	1,346	\$0.0126
\$10,389,486.12		3,206	3,206	\$0.0126
\$10,486,402.40		3,703	3,703	\$0.0126
\$10,590,810.24		1,373	1,373	\$0.0126
\$10,685,690.48		1,116	1,116	\$0.0126
\$10,807,213.77		2,284	2,284	\$0.0126
\$10,910,544.25		1,774	1,774	\$0.0126
\$10,985,576.85		2,486	2,486	\$0.0126
\$10,985,568.80		1,145	1,145	\$0.0126

\$10,986,566.51	830,705	2,322	833,027	\$0.0126
\$11,285,252.20		4,941	4,941	\$0.0126
\$11,443,796.77		850	850	\$0.0126
\$11,545,467.01		766	766	\$0.0126
\$11,713,260.19		376	376	\$0.0126
\$11,859,327.05	867	974	1,841	\$0.0126
\$12,064,312.05	8,763	2,617	11,380	\$0.0126
\$12,237,065.30	585	3,697	4,282	\$0.0126
\$12,343,909.16	619	2,450	3,069	\$0.0126
\$12,453,927.08	614	1,686	2,300	\$0.0126
\$12,562,179.76	539	1,938	2,477	\$0.0126
\$12,562,680.90	540	6,617	7,157	\$0.0126
\$12,590,050.33	210	737	947	\$0.0126
\$12,679,876.53	200	3,237	3,437	\$0.0126
\$12,766,851.27	220	2,706	2,926	\$0.0126
\$12,829,392.40	220	1,591	1,811	\$0.0126
\$12,923,198.34	180	986	1,166	\$0.0126
\$13,031,488.80	404	490	894	\$0.0126
\$13,142,325.97		940	940	\$0.0126
\$13,247,898.70		1,660	1,660	\$0.0126
\$13,350,371.75		1,574	1,574	\$0.0126
\$13,419,766.47		1,966	1,966	\$0.0126
\$13,421,841.42	693,152	6,587	699,739	\$0.0126
\$13,577,946.32		315	315	\$0.0126
\$13,715,530.11		375	375	\$0.0126
\$13,854,726.74		765	765	\$0.0126

\$13,948,524.83		688	688	\$0.0126
\$14,110,849.02		333	333	\$0.0126
\$14,243,446.82		873	873	\$0.0126
\$14,469,522.45		2,228	2,228	\$0.0126
\$14,621,228.42		3,437	3,437	\$0.0126
\$14,740,221.48		2,197	2,197	\$0.0126
\$14,836,175.59		1,515	1,515	\$0.0126
\$14,954,509.15		1,735	1,735	\$0.0126
\$15,051,958.08		7,336	7,336	\$0.0126
\$15,127,683.59		961	961	\$0.0126
\$15,175,287.55		2,413	2,413	\$0.0126
\$15,264,514.35		2,789	2,789	\$0.0126
\$15,359,707.99		1,036	1,036	\$0.0126
\$15,442,373.37		840	840	\$0.0126
\$15,544,689.57		1,484	1,484	\$0.0126
\$15,637,237.55		1,409	1,409	\$0.0126
\$15,712,683.75	619,058	1,767	620,825	\$0.0126

1,312,210 41,083

1,312,210 41,083 1,353,293

Class OL		Cumulative This Remittance Period		
Gross <u>Amount</u>	Remittance (net of chargeoff)	<u>KWH</u>	Remittance (net of chargeoff)	Total <u>KWH</u>
\$5.99	\$5.95	419	\$5.95	39,792,946
\$25.98	\$25.81	2,236	\$31.76	18,500,546
\$51.51	\$51.16	5,838	\$82.92	38,996,513
\$51.91	\$51.56	9,468	\$134.47	42,590,134
\$36.47	\$36.22	12,018	\$170.69	27,668,695
\$32.93	\$32.71	14,321	\$203.40	26,392,794
\$29.11	\$28.92	16,357	\$232.31	31,572,065
\$130.33	\$129.44	25,471	\$361.76	25,865,321
\$21.72	\$21.57	26,990	\$383.33	18,710,067
\$35.16	\$34.92	29,449	\$418.26	13,486,823
\$49.29	\$48.96	32,896	\$467.21	15,099,280
\$8.74	\$8.68	33,507	\$475.89	23,751,322
\$38.18	\$37.92	36,177	\$513.81	18,047,730
\$20.06	\$19.93	37,580	\$533.74	21,839,819

				1
\$35.56	\$35.32	40,067	\$569.06	14,737,316
\$26.80	\$26.62	41,941	\$595.68	16,063,231
\$11,480.01	\$11,401.95	844,739	\$11,997.63	3,932,600
\$89.68	\$89.07	851,010	\$12,086.69	53,226,583
-\$242.37	-\$240.72	834,061	\$11,845.97	51,465,200
\$38.05	\$37.79	836,722	\$11,883.76	30,179,516
\$10.32	\$10.25	837,444	\$11,894.02	24,930,135
\$4.63	\$4.60	837,768	\$11,898.62	39,119,003
\$33.63	\$33.40	840,120	\$11,932.02	26,327,918
\$42.87	\$42.58	843,118	\$11,974.60	43,632,423
\$51.87	\$51.51	846,745	\$12,026.12	53,401,743
\$33.65	\$33.42	849,098	\$12,059.54	28,504,268
\$31.95	\$31.73	851,332	\$12,091.26	31,253,520
\$28.00	\$27.81	853,290	\$12,119.07	33,783,438
\$125.33	\$124.47	862,054	\$12,243.55	27,946,231
\$14.67	\$14.57	863,080	\$12,258.12	14,517,020
\$40.91	\$40.63	865,941	\$12,298.75	25,492,258
\$46.10	\$45.79	869,165	\$12,344.54	19,484,149
\$9.64	\$9.57	869,839	\$12,354.11	27,045,271
\$36.91	\$36.66	872,420	\$12,390.77	22,111,248

				1
\$19.66	\$19.53	873,795	\$12,410.30	32,130,320
\$34.32	\$34.09	876,195	\$12,444.39	11,579,057
\$25.95	\$25.78	878,010	\$12,470.17	19,157,380
\$17.03	\$16.92	879,201	\$12,487.08	2,530,658
\$11,268.61	\$11,191.99	1,667,216	\$23,679.07	58,445,824
\$0.00	\$0.00	1,667,216	\$23,679.07	49,221,318
\$11.47	\$11.39	1,668,018	\$23,690.46	34,308,182
\$5.58	\$5.54	1,668,408	\$23,696.00	30,601,626
\$4.55	\$4.52	1,668,726	\$23,700.51	51,462,961
\$34.69	\$34.46	1,671,152	\$23,734.97	27,399,995
\$30.96	\$30.75	1,673,317	\$23,765.72	48,011,274
\$51.18	\$50.83	1,676,896	\$23,816.55	52,656,203
\$37.19	\$36.94	1,679,497	\$23,853.49	41,813,945
\$32.93	\$32.71	1,681,800	\$23,886.20	37,625,691
\$28.87	\$28.68	1,683,819	\$23,914.88	41,308,242
\$101.92	\$101.22	1,690,946	\$24,016.10	31,507,478
\$24.00	\$23.83	1,692,624	\$24,039.93	33,828,843
\$33.39	\$33.16	1,694,959	\$24,073.10	13,932,266
\$47.40	\$47.08	1,698,274	\$24,120.18	21,093,327
\$9.95	\$9.89	1,698,970	\$24,130.06	33,284,231

				1
\$38.18	\$37.92	1,701,640	\$24,167.98	26,953,419
\$22.75	\$22.60	1,703,231	\$24,190.58	28,623,047
\$32.99	\$32.77	1,705,538	\$24,223.35	20,657,079
\$26.80	\$26.62	1,707,412	\$24,249.96	25,829,207
\$11,811.50	\$11,731.18	2,533,391	\$35,981.14	5,869,716
\$85.56	\$84.98	2,539,374	\$36,066.12	7,339,579
\$4.63	\$4.60	2,539,698	\$36,070.72	58,411,170
\$0.00	\$0.00	2,539,698	\$36,070.72	41,330,163
\$9.25	\$9.19	2,540,345	\$36,079.91	50,806,419
\$12.10	\$12.02	2,541,191	\$36,091.93	42,816,630
\$4.49	\$4.46	2,541,505	\$36,096.39	53,186,293
\$18.56	\$18.44	2,542,803	\$36,114.82	35,749,034
\$42.74	\$42.45	2,545,792	\$36,157.27	50,805,627
\$57.74	\$57.35	2,549,830	\$36,214.62	60,769,405
\$35.25	\$35.01	2,552,295	\$36,249.63	44,270,047
\$32.35	\$32.13	2,554,557	\$36,281.76	35,102,526
\$25.34	\$25.17	2,556,329	\$36,306.93	43,521,896
\$134.98	\$134.06	2,565,768	\$36,440.99	35,768,235
\$25.45	\$25.28	2,567,548	\$36,466.27	28,666,842
\$43.84	\$43.55	2,570,614	\$36,509.81	17,710,880

				1
\$54.77	\$54.40	2,574,444	\$36,564.21	25,586,737
\$18.55	\$18.42	2,575,741	\$36,582.63	32,865,986
\$18.96	\$18.83	2,577,067	\$36,601.46	23,581,743
\$22.54	\$22.38	2,578,643	\$36,623.84	25,158,956
\$39.31	\$39.04	2,581,392	\$36,662.88	27,708,180
\$30.90	\$30.69	2,583,553	\$36,693.57	24,799,056
\$19.53	\$19.40	2,584,919	\$36,712.97	2,708,203
\$11,324.41	\$11,247.41	3,376,836	\$47,960.38	7,566,423
\$70.86	\$70.37	3,381,791	\$48,030.75	130,116,525
\$14.80	\$14.70	3,382,826	\$48,045.45	51,566,656
\$13.80	\$13.71	3,383,791	\$48,059.16	25,831,665
\$5.96	\$5.92	3,384,208	\$48,065.08	49,573,991
\$1,917.76	\$1,904.72	3,518,317	\$49,969.80	38,055,888
\$43.51	\$43.22	3,521,360	\$50,013.02	49,308,167
\$67.07	\$66.61	3,526,050	\$50,079.63	58,230,545
\$34.33	\$34.10	3,528,451	\$50,113.73	33,184,263
\$42.66	\$42.37	3,531,434	\$50,156.10	37,624,871
\$29.59	\$29.39	3,533,503	\$50,185.49	42,380,966
\$153.04	\$152.00	3,544,205	\$50,337.49	36,357,173
\$30.80	\$30.59	3,546,359	\$50,368.08	31,162,194

				1
\$49.44	\$49.10	3,549,816	\$50,417.18	15,751,835
\$62.10	\$61.68	3,554,159	\$50,478.86	21,831,059
\$19.15	\$19.02	3,555,498	\$50,497.88	29,659,067
\$22.61	\$22.45	3,557,079	\$50,520.33	25,712,753
\$29.34	\$29.14	3,559,131	\$50,549.47	25,835,241
\$42.99	\$42.69	3,562,137	\$50,592.16	16,188,992
\$37.19	\$36.94	3,564,738	\$50,629.10	36,078,517
\$14,720.49	\$14,620.39	4,594,143	\$65,249.49	56,302,024
\$2.07	\$2.06	4,594,288	\$65,251.55	41,614,849
\$17.55	\$17.43	4,595,515	\$65,268.98	26,597,377
\$14.43	\$14.33	4,596,524	\$65,283.31	30,294,848
\$6.82	\$6.77	4,597,001	\$65,290.08	34,922,552
\$24.14	\$23.97	4,598,689	\$65,314.05	29,799,070
\$48.66	\$48.33	4,602,092	\$65,362.38	34,304,037
\$71.51	\$71.03	4,607,093	\$65,433.41	48,817,871
\$44.03	\$43.73	4,610,172	\$65,477.14	27,600,779
\$42.04	\$41.76	4,613,112	\$65,518.90	31,072,545
\$33.36	\$33.14	4,615,445	\$65,552.04	28,608,205
\$171.80	\$170.63	4,627,459	\$65,722.67	28,815,881
\$38.01	\$37.75	4,630,117	\$65,760.42	22,185,415

				1
\$57.67	\$57.28	4,634,150	\$65,817.70	14,150,666
\$68.63	\$68.16	4,638,949	\$65,885.86	18,282,771
\$21.42	\$21.28	4,640,447	\$65,907.14	23,700,373
\$27.03	\$26.84	4,642,337	\$65,933.98	16,565,524
\$29.37	\$29.17	4,644,391	\$65,963.15	20,914,244
\$51.21	\$50.86	4,647,972	\$66,014.01	16,503,364
\$39.93	\$39.65	4,650,764	\$66,053.66	18,089,962
\$25.44	\$25.27	4,652,543	\$66,078.93	609,983
\$15,894.14	\$15,786.06	5,764,021	\$81,864.99	2,592,065
\$108.51	\$107.77	5,771,609	\$81,972.76	124,223,846
\$16.06	\$15.95	5,772,732	\$81,988.71	24,705,289
\$6.79	\$6.75	5,773,207	\$81,995.46	41,990,842
\$25.14	\$24.97	5,774,965	\$82,020.43	37,416,970
\$51.07	\$50.72	5,778,536	\$82,071.15	33,501,915
\$74.46	\$73.95	5,783,743	\$82,145.10	42,132,352
\$45.85	\$45.53	5,786,949	\$82,190.63	28,495,725
\$43.82	\$43.52	5,790,013	\$82,234.15	32,454,063
\$31.87	\$31.66	5,792,242	\$82,265.81	29,837,373
\$192.05	\$190.74	5,805,672	\$82,456.55	39,169,103
\$28.97	\$28.77	5,807,698	\$82,485.32	14,452,921

\$60.12	\$59.71	5,811,902	\$82,545.03	13,143,559	
\$71.44	\$70.96	5,816,898	\$82,615.99	20,265,798	
\$22.88	\$22.72	5,818,498	\$82,638.71	24,201,968	
\$18.42	\$18.29	5,819,786	\$82,657.00	904,014	
-\$198.61	-\$197.26	5,805,897	\$82,459.74	20,312,018	
\$58.03	\$57.63	5,809,955	\$82,517.37	16,824,985	
\$46.05	\$45.73	5,813,175	\$82,563.10	23,940,477	
\$34.36	\$34.13	5,815,578	\$82,597.23	27,337,935	
\$13,783.30	\$13,689.57	6,779,445	\$96,286.80	3,995,653	
\$138.81	\$137.87	9,707	\$137.87	101,610,366	
\$22.75	\$22.60	11,298	\$160.47	51,285,377	
\$10.17	\$10.10	12,009	\$170.57	19,994,240	
\$11.07	\$10.99	12,783	\$181.56	43,973,415	
\$28.21	\$28.02	14,756	\$209.58	33,715,536	
\$56.14	\$55.76	18,682	\$265.34	44,741,573	
\$82.54	\$81.98	24,454	\$347.32	56,613,705	
\$49.38	\$49.04	27,907	\$396.36	36,911,294	
\$49.81	\$49.47	31,390	\$445.83	38,204,385	
\$39.01	\$38.75	34,118	\$484.58	37,597,887	
\$198.26	\$196.91	47,982	\$681.49	34,836,670	

				1
\$42.17	\$41.88	50,931	\$723.37	26,058,764
\$63.55	\$63.12	55,375	\$786.49	12,320,565
\$45.80	\$45.49	58,578	\$831.98	23,126,576
\$25.34	\$25.17	60,350	\$857.15	29,119,964
\$20.43	\$20.30	61,779	\$877.45	549,868
\$26.87	\$26.69	63,658	\$904.14	21,376,109
\$64.25	\$63.81	68,151	\$967.95	20,480,706
\$56.99	\$56.60	72,136	\$1,024.55	27,397,321
\$18,049.52	\$17,926.78	1,334,340	\$18,951.33	32,583,225
\$152.55	\$151.52	1,345,008	\$19,102.85	68,235,608
\$0.00	\$0.00	1,345,008	\$19,102.85	40,481,080
\$19.08	\$18.95	1,346,342	\$19,121.80	31,481,587
\$18.18	\$18.05	1,347,613	\$19,139.85	31,539,548
\$7.51	\$7.46	1,348,138	\$19,147.31	44,287,916
\$25.87	\$25.69	1,349,947	\$19,173.00	31,726,440
\$58.56	\$58.16	1,354,042	\$19,231.16	48,831,362
\$82.54	\$81.98	1,359,814	\$19,313.14	52,342,436
\$50.74	\$50.39	1,363,362	\$19,363.53	36,163,846
\$48.52	\$48.19	1,366,755	\$19,411.72	41,987,380
\$39.40	\$39.13	1,369,510	\$19,450.85	37,524,171

				Ī
\$203.93	\$202.55	1,383,771	\$19,653.40	36,543,208
\$46.73	\$46.41	1,387,039	\$19,699.81	26,334,710
\$0.00	\$0.00	1,387,039	\$19,699.81	87,100
\$128.49	\$127.61	1,396,024	\$19,827.42	30,830,517
\$27.37	\$27.18	1,397,938	\$19,854.60	33,604,737
\$37.31	\$37.06	1,400,547	\$19,891.66	32,122,300
\$28.53	\$28.33	1,402,542	\$19,919.99	19,163,512
\$59.07	\$58.67	1,406,673	\$19,978.66	20,616,415
\$46.03	\$45.72	1,409,892	\$20,024.38	29,899,865
\$29.33	\$29.13	1,411,943	\$20,053.51	1,004,884
\$18,408.43	\$18,283.26	2,699,246	\$38,336.77	3,514,033
\$92.27	\$91.72	2,707,782	\$38,428.49	99,467,089
\$8.32	\$8.27	2,708,552	\$38,436.76	35,418,612
\$11.36	\$11.29	2,709,603	\$38,448.05	29,462,540
\$4.82	\$4.79	2,710,049	\$38,452.84	42,803,637
\$17.83	\$17.72	2,711,698	\$38,470.56	32,186,779
\$37.86	\$37.63	2,715,200	\$38,508.19	48,118,010
\$59.27	\$58.92	2,720,683	\$38,567.11	53,441,726
\$35.09	\$34.88	2,723,929	\$38,601.99	35,902,136
\$28.30	\$28.13	2,726,547	\$38,630.12	35,503,500

			1	Ī
\$38.58	\$38.35	2,730,116	\$38,668.47	45,513,271
\$111.70	\$111.03	2,740,449	\$38,779.50	17,026,211
\$26.95	\$26.79	2,742,942	\$38,806.29	29,271,847
\$41.23	\$40.98	2,746,756	\$38,847.27	15,414,394
\$50.52	\$50.21	2,751,429	\$38,897.48	21,894,666
\$16.16	\$16.06	2,752,924	\$38,913.54	27,956,840
\$19.16	\$19.04	2,754,696	\$38,932.58	23,197,635
\$20.32	\$20.20	2,756,576	\$38,952.78	19,791,206
\$39.55	\$39.32	2,760,235	\$38,992.10	31,029,724
\$9,910.38	\$9,850.92	3,677,014	\$48,843.02	32,421,605
\$115.46	\$114.77	3,687,695	\$48,957.79	54,931,397
\$1,796.98	\$1,786.20	3,853,928	\$50,743.99	45,828,704
\$11.22	\$11.15	3,854,966	\$50,755.14	29,169,793
\$10.75	\$10.68	3,855,960	\$50,765.82	26,218,132
\$4.58	\$4.56	3,856,384	\$50,770.38	39,246,141
\$16.89	\$16.78	3,857,946	\$50,787.16	33,028,537
\$35.87	\$35.65	3,861,264	\$50,822.81	50,167,280
\$49.86	\$49.56	3,865,876	\$50,872.37	47,917,527
\$30.74	\$30.56	3,868,720	\$50,902.93	32,896,555
\$29.37	\$29.19	3,871,437	\$50,932.12	34,592,784

			,	
\$23.13	\$22.99	3,873,577	\$50,955.11	33,080,334
\$119.02	\$118.30	3,884,587	\$51,073.41	31,882,240
\$7.57	\$7.52	3,885,287	\$51,080.93	25,450,040
\$37.19	\$36.96	3,888,727	\$51,117.89	12,350,323
\$49.68	\$49.38	3,893,323	\$51,167.27	18,726,360
\$32.30	\$32.11	3,896,311	\$51,199.38	23,674,496
\$18.18	\$18.07	3,897,993	\$51,217.45	20,926,958
\$21.01	\$20.89	3,899,937	\$51,238.34	22,686,342
\$35.74	\$35.52	3,903,243	\$51,273.86	16,661,446
\$27.79	\$27.63	3,905,814	\$51,301.49	27,441,969
\$2.40	\$2.39	3,906,036	\$51,303.88	2,571,525
\$9,299.64	\$9,243.84	4,766,317	\$60,547.72	60,992,889
\$0.45	\$0.45	4,766,359	\$60,548.17	39,011,281
\$11.08	\$11.01	4,767,384	\$60,559.18	29,438,997
\$6.35	\$6.31	4,767,971	\$60,565.49	16,841,886
\$1,742.89	\$1,732.43	4,929,200	\$62,297.92	45,606,648
\$14.98	\$14.89	4,930,586	\$62,312.81	31,602,747
\$31.90	\$31.71	4,933,537	\$62,344.52	39,348,510
\$44.33	\$44.07	4,937,638	\$62,388.59	42,183,086
\$27.36	\$27.20	4,940,169	\$62,415.79	29,845,970

				Ī
\$26.10	\$25.94	4,942,583	\$62,441.73	33,242,670
\$11.22	\$11.15	4,943,621	\$62,452.88	1,158,494
\$101.35	\$100.75	4,952,997	\$62,553.63	32,172,610
\$30.52	\$30.33	4,955,820	\$62,583.96	27,273,499
\$30.37	\$30.18	4,958,629	\$62,614.14	24,405,335
\$29.58	\$29.40	4,961,365	\$62,643.54	1,232,310
\$9.82	\$9.76	4,962,273	\$62,653.30	12,875,935
\$26.64	\$26.48	4,964,737	\$62,679.78	18,103,451
\$8.98	\$8.93	4,965,568	\$62,688.71	26,721,543
\$14.34	\$14.26	4,966,895	\$62,702.97	20,185,759
\$10.17	\$10.11	4,967,836	\$62,713.08	22,755,874
\$31.72	\$31.53	4,970,770	\$62,744.61	17,451,862
\$9,770.46	\$9,711.83	5,874,605	\$72,456.44	30,712,427
\$93.64	\$93.07	5,883,267	\$72,549.51	6,069,283
\$3.21	\$3.19	5,883,564	\$72,552.70	48,524,199
\$0.38	\$0.38	5,883,599	\$72,553.08	37,178,439
\$9.34	\$9.28	5,884,463	\$72,562.36	29,159,764
\$4.33	\$4.31	5,884,864	\$72,566.67	26,065,837
\$7.17	\$7.12	5,885,527	\$72,573.79	41,822,189
\$12.55	\$12.48	5,886,688	\$72,586.27	29,571,930

			1	1
\$26.91	\$26.74	5,889,177	\$72,613.01	38,432,956
\$37.41	\$37.19	5,892,638	\$72,650.20	48,638,002
\$23.08	\$22.94	5,894,773	\$72,673.14	30,798,629
\$21.68	\$21.55	5,896,779	\$72,694.69	35,215,366
\$17.48	\$17.37	5,898,396	\$72,712.06	29,858,626
\$89.29	\$88.75	5,906,656	\$72,800.81	25,458,824
\$18.41	\$18.30	5,908,359	\$72,819.11	22,635,432
\$27.57	\$27.40	5,910,909	\$72,846.51	14,615,199
\$32.34	\$32.15	5,913,901	\$72,878.66	17,901,517
\$17.22	\$17.12	5,915,494	\$72,895.78	21,062,330
\$12.49	\$12.41	5,916,649	\$72,908.19	17,757,271
\$15.76	\$15.67	5,918,107	\$72,923.86	21,543,528
\$26.78	\$26.62	5,920,584	\$72,950.48	15,170,115
\$20.87	\$20.75	5,922,515	\$72,971.23	27,791,376
\$8,051.21	\$8,002.91	744,793	\$8,002.91	2,737,408
\$68.71	\$68.30	751,149	\$8,071.21	54,676,793
\$0.37	\$0.37	751,183	\$8,071.58	36,640,808
\$9.04	\$8.98	752,019	\$8,080.56	25,857,753
\$7.80	\$7.76	752,741	\$8,088.32	26,692,024
\$3.33	\$3.31	753,049	\$8,091.63	34,957,391

				1
\$12.28	\$12.21	754,185	\$8,103.84	29,928,605
\$25.75	\$25.59	756,567	\$8,129.43	39,657,729
\$36.20	\$35.99	759,916	\$8,165.42	44,284,253
\$22.34	\$22.21	761,983	\$8,187.63	28,646,384
\$21.30	\$21.17	763,953	\$8,208.80	31,907,983
\$16.78	\$16.68	765,505	\$8,225.48	33,167,645
\$86.38	\$85.86	773,496	\$8,311.34	28,020,753
\$17.83	\$17.72	775,145	\$8,329.06	23,055,086
\$26.98	\$26.82	777,641	\$8,355.88	17,716,058
\$36.09	\$35.88	780,980	\$8,391.76	12,237,153
\$11.12	\$11.06	782,009	\$8,402.82	25,776,912
\$12.11	\$12.03	783,129	\$8,414.85	21,645,400
\$15.23	\$15.14	784,538	\$8,429.99	20,811,094
\$25.09	\$24.94	786,859	\$8,454.93	16,130,676
\$21.07	\$20.94	788,808	\$8,475.87	30,872,517
\$8,061.35	\$8,012.98	1,534,539	\$16,488.85	6,929,387
\$3.21	\$3.19	1,534,836	\$16,492.04	48,921,017
\$0.38	\$0.38	1,534,871	\$16,492.42	37,587,481
\$9.17	\$9.11	1,535,719	\$16,501.53	26,244,113
\$8.24	\$8.19	1,536,481	\$16,509.72	32,378,647

				1
\$3.44	\$3.42	1,536,799	\$16,513.14	44,949,858
\$11.55	\$11.48	1,537,867	\$16,524.62	34,695,765
\$27.65	\$27.49	1,540,425	\$16,552.11	46,710,445
\$37.41	\$37.19	1,543,886	\$16,589.30	54,976,697
\$23.25	\$23.11	1,546,037	\$16,612.41	33,902,894
\$22.04	\$21.91	1,548,076	\$16,634.32	37,650,638
\$17.30	\$17.19	1,549,676	\$16,651.51	37,734,931
\$91.70	\$91.15	1,558,159	\$16,742.66	35,841,922
\$16.00	\$15.90	1,559,639	\$16,758.56	24,671,287
\$27.05	\$26.88	1,562,141	\$16,785.44	15,031,287
\$40.06	\$39.82	1,565,847	\$16,825.26	27,230,821
\$11.48	\$11.41	1,566,909	\$16,836.67	28,559,216
\$9.67	\$9.62	1,567,804	\$16,846.29	25,717,795
\$15.74	\$15.64	1,569,260	\$16,861.93	26,895,113
\$29.59	\$29.41	1,571,997	\$16,891.34	22,770,992
\$20.87	\$20.75	1,573,928	\$16,912.09	34,583,491
\$18,451.45	\$18,340.74	3,280,815	\$35,252.83	3,014,081
\$69.10	\$68.68	3,287,207	\$35,321.51	68,834,380
\$0.00	\$0.00	3,287,207	\$35,321.51	583,868
\$0.42	\$0.42	3,287,246	\$35,321.93	53,549,554

				1
\$10.38	\$10.32	3,288,206	\$35,332.25	34,105,634
\$11.16	\$11.09	3,289,238	\$35,343.34	42,010,307
\$7.37	\$7.33	3,289,920	\$35,350.67	39,778,571
\$8.51	\$8.46	3,290,707	\$35,359.13	39,822,145
\$29.40	\$29.23	3,293,427	\$35,388.36	57,559,433
\$41.60	\$41.35	3,297,275	\$35,429.71	60,568,104
\$25.20	\$25.05	3,299,606	\$35,454.76	35,912,750
\$24.45	\$24.31	3,301,868	\$35,479.07	34,502,959
\$19.20	\$19.08	3,303,644	\$35,498.15	44,556,266
\$99.34	\$98.75	3,312,834	\$35,596.90	36,267,107
\$17.75	\$17.64	3,314,476	\$35,614.54	25,964,341
\$27.45	\$27.28	3,317,015	\$35,641.82	18,109,340
\$41.79	\$41.54	3,320,881	\$35,683.36	26,017,717
\$20.08	\$19.96	3,322,739	\$35,703.32	25,194,051
\$13.87	\$13.79	3,324,022	\$35,717.11	32,229,218
\$17.46	\$17.35	3,325,637	\$35,734.46	29,237,513
\$29.72	\$29.54	3,328,386	\$35,764.00	19,879,987
\$23.18	\$23.04	3,330,530	\$35,787.04	35,197,488
\$14.77	\$14.68	3,331,896	\$35,801.72	2,436,023
\$9,262.94	\$9,207.36	4,188,782	\$45,009.08	69,103,484

\$0.50	\$0.49	4,188,828	\$45,009.57	43,848,129
\$12.05	\$11.98	4,189,943	\$45,021.55	30,280,161
\$10.43	\$10.37	4,190,908	\$45,031.92	30,603,926
\$4.41	\$4.38	4,191,316	\$45,036.30	43,916,732
\$16.34	\$16.25	4,192,828	\$45,052.55	35,230,141
\$34.26	\$34.05	4,195,997	\$45,086.60	43,642,205
\$48.67	\$48.37	4,200,499	\$45,134.97	53,229,829
\$29.31	\$29.13	4,203,210	\$45,164.10	32,147,594
\$28.44	\$28.27	4,205,841	\$45,192.37	37,007,038
\$22.42	\$22.29	4,207,915	\$45,214.66	35,185,022
\$115.41	\$114.72	4,218,591	\$45,329.38	29,501,141
\$20.19	\$20.07	4,220,459	\$45,349.45	23,627,965
\$43.78	\$43.52	4,224,509	\$45,392.97	12,933,733
\$46.96	\$46.68	4,228,853	\$45,439.65	17,831,309
\$14.86	\$14.77	4,230,228	\$45,454.42	26,434,141
\$16.11	\$16.01	4,231,718	\$45,470.43	20,695,580
\$18.54	\$18.43	4,233,433	\$45,488.86	21,903,534
\$34.59	\$34.38	4,236,633	\$45,523.24	14,846,514
\$10,692.01	\$10,627.86	5,225,718	\$56,151.10	34,254,078
\$108.42	\$107.77	5,235,748	\$56,258.87	52,872,909

	1			
32,971,110	\$56,259.42	5,235,799	\$0.55	\$0.55
27,657,500	\$56,271.25	5,236,900	\$11.83	\$11.90
25,688,353	\$56,282.84	5,237,979	\$11.59	\$11.66
33,494,306	\$56,287.85	5,238,445	\$5.01	\$5.04
28,159,612	\$56,305.99	5,240,133	\$18.14	\$18.25
35,524,713	\$56,344.07	5,243,677	\$38.08	\$38.31
43,090,121	\$56,398.31	5,248,725	\$54.24	\$54.57
21,298,195	\$56,426.26	5,251,326	\$27.95	\$28.12
36,188,857	\$56,462.77	5,254,724	\$36.51	\$36.73
30,879,115	\$56,487.89	5,257,062	\$25.12	\$25.27
10,492,025	\$56,599.07	5,267,409	\$111.18	\$111.85
32,827,060	\$56,637.58	5,270,993	\$38.51	\$38.74
17,465,253	\$56,684.46	5,275,356	\$46.88	\$47.16
17,834,106	\$56,737.18	5,280,262	\$52.72	\$53.03
25,130,913	\$56,755.03	5,281,923	\$17.85	\$17.96
18,967,911	\$56,772.17	5,283,518	\$17.14	\$17.24
17,988,647	\$56,792.06	5,285,369	\$19.89	\$20.01
15,904,297	\$56,830.54	5,288,950	\$38.48	\$38.71
25,578,502	\$56,860.54	5,291,742	\$30.00	\$30.18
780,042	\$56,879.66	5,293,521	\$19.12	\$19.23

				1
\$11,719.92	\$11,649.60	6,377,695	\$68,529.26	2,809,765
\$78.89	\$78.42	6,384,993	\$68,607.68	106,267,218
\$8.57	\$8.52	6,385,786	\$68,616.20	27,329,952
\$12.06	\$11.99	6,386,902	\$68,628.19	31,164,278
\$20.39	\$20.27	6,388,788	\$68,648.46	28,087,656
\$39.94	\$39.70	6,392,483	\$68,688.16	39,539,101
\$36.44	\$36.22	6,395,854	\$68,724.38	43,455,343
\$34.39	\$34.18	6,399,035	\$68,758.56	28,574,086
\$53.50	\$53.18	6,403,984	\$68,811.74	36,006,509
\$26.68	\$26.52	6,406,452	\$68,838.26	29,513,371
\$139.07	\$138.24	6,419,317	\$68,976.50	28,310,494
\$32.87	\$32.68	6,422,358	\$69,009.18	22,816,860
\$30.32	\$30.14	6,425,163	\$69,039.32	10,328,401
\$56.32	\$55.98	6,430,373	\$69,095.30	18,841,450
\$18.68	\$18.57	6,432,101	\$69,113.87	26,846,892
\$18.71	\$18.60	6,433,832	\$69,132.47	20,209,797
\$21.43	\$21.30	6,435,814	\$69,153.77	16,610,616
\$40.97	\$40.72	6,439,604	\$69,194.49	21,770,291
\$31.44	\$31.25	6,442,512	\$69,225.74	28,233,289
\$21.62	\$21.49	6,444,512	\$69,247.23	1,423,347

				1
\$12,515.14	\$12,440.05	7,602,249	\$81,687.28	47,463,495
\$2.39	\$2.37	221	\$2.37	54,013,686
\$13.72	\$13.64	1,490	\$16.01	30,745,348
\$13.45	\$13.37	2,734	\$29.38	28,153,821
\$5.97	\$5.93	3,286	\$35.31	40,171,696
\$27.51	\$27.35	5,831	\$62.66	48,682,658
\$37.76	\$37.53	9,324	\$100.19	36,597,620
\$62.98	\$62.60	15,150	\$162.79	54,459,224
\$38.06	\$37.83	18,671	\$200.62	34,958,198
\$36.68	\$36.46	22,064	\$237.08	35,343,341
\$29.55	\$29.38	24,798	\$266.46	34,619,494
\$148.92	\$148.03	38,574	\$414.49	31,183,042
\$25.66	\$25.51	40,948	\$440.00	24,594,723
\$54.62	\$54.30	46,001	\$494.30	22,201,546
\$54.08	\$53.76	51,004	\$548.06	16,961,634
\$19.16	\$19.04	52,776	\$567.10	30,890,719
\$12.66	\$12.58	53,947	\$579.68	675,717
\$20.38	\$20.25	55,832	\$599.93	24,100,871
\$45.51	\$45.24	60,042	\$645.17	28,626,059
\$43.08	\$42.82	64,027	\$687.99	21,379,972

				1
\$13,803.63	\$13,720.81	1,340,959	\$14,408.80	35,859,121
\$116.95	\$116.25	1,351,778	\$14,525.05	59,525,260
\$0.64	\$0.63	1,351,837	\$14,525.68	44,089,729
\$13.72	\$13.64	1,353,106	\$14,539.32	32,502,025
\$13.45	\$13.37	1,354,350	\$14,552.69	37,910,332
\$4.75	\$4.72	1,354,789	\$14,557.41	44,376,386
\$21.07	\$20.94	1,356,738	\$14,578.35	33,882,978
\$44.20	\$43.94	1,360,827	\$14,622.29	49,516,999
\$62.98	\$62.60	1,366,653	\$14,684.89	52,766,023
\$38.06	\$37.83	1,370,174	\$14,722.72	36,601,176
\$37.71	\$37.48	1,373,662	\$14,760.20	37,220,920
\$28.93	\$28.75	1,376,338	\$14,788.95	37,405,728
\$152.45	\$151.54	1,390,441	\$14,940.49	38,031,156
\$2.35	\$2.33	1,390,658	\$14,942.82	2,398,832
\$65.11	\$64.72	1,396,681	\$15,007.54	29,887,467
\$63.90	\$63.51	1,402,592	\$15,071.05	26,365,811
\$19.16	\$19.04	1,404,364	\$15,090.09	32,130,798
\$19.89	\$19.77	1,406,204	\$15,109.86	21,620,017
\$23.37	\$23.23	1,408,366	\$15,133.09	25,998,931
\$44.66	\$44.39	1,412,497	\$15,177.48	17,974,913

				1
\$34.80	\$34.59	1,415,716	\$15,212.07	29,948,514
\$23.05	\$22.91	1,417,848	\$15,234.98	1,873,164
\$13,675.57	\$13,593.52	2,682,933	\$28,828.50	1,512,458
\$89.50	\$88.83	2,690,416	\$28,917.33	96,878,051
\$13.32	\$13.22	2,691,530	\$28,930.55	29,526,610
\$13.04	\$12.94	2,692,620	\$28,943.49	28,280,259
\$4.64	\$4.61	2,693,008	\$28,948.10	42,360,553
\$19.93	\$19.78	2,694,674	\$28,967.88	31,839,458
\$43.51	\$43.19	2,698,312	\$29,011.07	46,411,383
\$60.08	\$59.63	2,703,335	\$29,070.70	46,143,736
\$37.55	\$37.28	2,706,475	\$29,107.98	31,926,137
\$35.53	\$35.27	2,709,446	\$29,143.25	35,990,464
\$28.36	\$28.15	2,711,817	\$29,171.40	34,610,186
\$143.99	\$142.92	2,723,856	\$29,314.32	34,126,512
\$24.86	\$24.68	2,725,935	\$29,339.00	24,357,273
\$49.41	\$49.04	2,730,066	\$29,388.04	20,552,836
\$57.03	\$56.60	2,734,834	\$29,444.64	20,534,427
\$18.56	\$18.42	2,736,386	\$29,463.06	26,227,910
\$19.33	\$19.18	2,738,002	\$29,482.24	23,680,100
\$22.70	\$22.53	2,739,900	\$29,504.77	26,087,118

				1
\$43.27	\$42.95	2,743,518	\$29,547.72	17,985,781
\$36.23	\$35.96	2,746,547	\$29,583.68	31,257,971
\$13,357.94	\$13,259.10	3,863,432	\$42,842.78	58,967,904
\$0.56	\$0.56	3,863,479	\$42,843.34	41,997,472
\$12.15	\$12.06	3,864,495	\$42,855.40	26,327,546
\$13.24	\$13.14	3,865,602	\$42,868.54	30,689,830
\$2.89	\$2.87	3,865,844	\$42,871.41	50,439,215
\$10.60	\$10.52	3,866,730	\$42,881.93	10,790,776
\$47.24	\$46.89	3,870,680	\$42,928.82	48,065,275
\$55.69	\$55.27	3,875,336	\$42,984.09	44,931,691
\$33.75	\$33.50	3,878,158	\$43,017.59	29,640,717
\$32.50	\$32.25	3,880,875	\$43,049.84	33,624,047
\$25.12	\$24.93	3,882,975	\$43,074.77	33,527,239
\$130.36	\$129.40	3,893,875	\$43,204.17	28,857,283
\$24.58	\$24.40	3,895,930	\$43,228.57	21,796,279
\$40.38	\$40.08	3,899,306	\$43,268.65	13,470,185
\$52.61	\$52.22	3,903,705	\$43,320.87	18,751,509
\$21.09	\$20.93	3,905,468	\$43,341.80	24,045,786
\$17.13	\$17.00	3,906,900	\$43,358.80	5,015,547
\$21.28	\$21.12	3,908,679	\$43,379.92	34,473,488

				1
\$39.54	\$39.25	3,911,985	\$43,419.17	16,388,144
\$30.75	\$30.52	3,914,556	\$43,449.69	26,973,792
\$20.45	\$20.30	3,916,266	\$43,469.99	499,861
\$11,984.35	\$11,895.67	4,918,302	\$55,365.66	1,273,837
\$73.22	\$72.68	4,924,424	\$55,438.34	88,817,949
\$10.82	\$10.74	4,925,329	\$55,449.08	24,646,106
\$10.60	\$10.52	4,926,215	\$55,459.60	23,164,276
\$3.77	\$3.74	4,926,530	\$55,463.34	38,010,108
\$16.58	\$16.45	4,927,916	\$55,479.79	28,878,227
\$34.83	\$34.57	4,930,828	\$55,514.36	39,703,325
\$49.51	\$49.15	4,934,968	\$55,563.51	44,040,670
\$19.06	\$18.92	4,936,562	\$55,582.43	1,342,364
\$34.77	\$34.51	4,939,469	\$55,616.94	29,089,777
\$14.90	\$14.79	4,940,715	\$55,631.73	35,391,742
\$114.72	\$113.87	4,950,307	\$55,745.60	30,081,446
\$30.74	\$30.51	4,952,877	\$55,776.11	25,683,036
\$5.09	\$5.06	4,953,303	\$55,781.17	24,133,604
\$25.61	\$25.42	4,955,444	\$55,806.59	1,918,445
\$47.27	\$46.92	4,959,396	\$55,853.51	14,436,199
\$28.66	\$28.44	4,961,792	\$55,881.95	17,735,345

				I
\$9.94	\$9.87	4,962,623	\$55,891.82	23,939,115
\$16.80	\$16.68	4,964,028	\$55,908.50	18,841,168
\$8.08	\$8.03	4,964,704	\$55,916.53	23,111,533
\$35.09	\$34.83	4,967,638	\$55,951.36	17,543,613
\$27.38	\$27.17	4,969,927	\$55,978.53	28,352,003
\$10,650.01	\$10,571.20	5,860,396	\$66,549.73	1,191,016
\$92.88	\$92.19	5,868,162	\$66,641.92	60,572,316
\$0.42	\$0.42	5,868,197	\$66,642.34	38,390,029
\$9.13	\$9.06	5,868,960	\$66,651.40	27,265,795
\$8.92	\$8.86	5,869,706	\$66,660.26	23,764,704
\$3.18	\$3.16	5,869,972	\$66,663.42	36,059,633
\$13.59	\$13.49	5,871,108	\$66,676.91	28,337,039
\$29.39	\$29.17	5,873,565	\$66,706.08	40,250,294
\$42.18	\$41.87	5,877,092	\$66,747.95	45,512,228
\$25.33	\$25.14	5,879,210	\$66,773.09	26,758,355
\$24.39	\$24.21	5,881,249	\$66,797.30	33,847,397
-\$44.12	-\$43.79	5,877,560	\$66,753.51	28,320,851
-\$52.18	-\$51.80	5,873,197	\$66,701.71	22,557,775
\$17.03	\$16.91	5,874,621	\$66,718.62	23,619,012
\$33.86	\$33.61	5,877,452	\$66,752.23	12,607,882

				1
\$39.03	\$38.74	5,880,715	\$66,790.97	15,326,565
\$12.70	\$12.61	5,881,777	\$66,803.58	21,329,514
\$13.81	\$13.71	5,882,932	\$66,817.29	18,584,701
\$15.57	\$15.46	5,884,234	\$66,832.75	20,129,360
\$29.62	\$29.41	5,886,711	\$66,862.16	14,693,119
\$23.09	\$22.92	5,888,642	\$66,885.08	26,854,245
\$9,150.81	\$9,083.10	6,653,760	\$75,968.18	4,247,727
\$3.44	\$3.42	288	\$3.42	47,861,018
\$0.41	\$0.40	322	\$3.82	35,337,797
\$8.83	\$8.76	1,060	\$12.58	25,276,934
\$8.64	\$8.57	1,782	\$21.15	22,403,889
\$3.09	\$3.06	2,040	\$24.21	39,448,209
\$13.59	\$13.49	3,176	\$37.70	36,077,836
\$29.41	\$29.19	5,635	\$66.89	41,487,169
\$40.44	\$40.14	9,016	\$107.03	45,151,751
\$23.55	\$23.37	10,985	\$130.40	30,929,696
\$23.72	\$23.54	12,968	\$153.94	34,012,413
\$18.56	\$18.42	14,520	\$172.36	32,729,973
\$89.10	\$88.44	21,970	\$260.80	26,109,903
\$16.95	\$16.82	23,387	\$277.62	24,386,909

				1
\$32.40	\$32.16	26,096	\$309.78	13,632,195
\$39.73	\$39.44	29,418	\$349.22	18,992,834
\$13.81	\$13.71	30,573	\$362.93	27,104,461
\$1.10	\$1.09	30,665	\$364.02	23,453,853
\$15.84	\$15.72	31,989	\$379.74	21,517,136
\$23.79	\$23.61	33,978	\$403.35	20,724,200
\$21.38	\$21.23	35,766	\$424.58	33,007,456
\$8,620.11	\$8,556.32	756,511	\$8,980.90	1,191,115
\$72.63	\$72.10	762,584	\$9,053.00	62,454,415
\$3.16	\$3.13	762,848	\$9,056.13	40,608,687
\$0.00	\$0.00	762,848	\$9,056.13	770,387
\$10.69	\$10.61	763,742	\$9,066.74	32,170,749
\$8.92	\$8.86	764,488	\$9,075.60	34,595,293
\$7.79	\$7.73	765,139	\$9,083.33	42,819,106
\$17.23	\$17.11	766,580	\$9,100.44	34,115,722
\$0.00	\$0.00	766,580	\$9,100.44	274,841
\$43.50	\$43.18	770,217	\$9,143.62	55,844,898
\$33.72	\$33.47	773,036	\$9,177.09	59,068,577
\$30.77	\$30.55	775,609	\$9,207.64	34,490,959
\$17.65	\$17.52	777,085	\$9,225.16	43,921,009

				1
\$9.09	\$9.02	777,845	\$9,234.18	40,298,102
\$99.46	\$98.72	786,161	\$9,332.90	34,863,368
\$15.52	\$15.41	787,459	\$9,348.31	29,941,470
\$29.51	\$29.29	789,926	\$9,377.60	19,748,030
\$41.67	\$41.36	793,410	\$9,418.96	24,644,321
\$12.87	\$12.77	794,486	\$9,431.73	32,699,595
\$13.81	\$13.71	795,641	\$9,445.44	28,376,890
\$20.03	\$19.88	797,316	\$9,465.32	30,708,398
\$23.14	\$22.97	799,251	\$9,488.29	24,654,280
\$22.08	\$21.91	801,097	\$9,510.20	37,875,088
\$8,906.84	\$8,840.93	1,545,816	\$18,351.13	1,582,988
\$67.52	\$67.02	1,551,734	\$18,418.15	70,940,369
\$8.59	\$8.53	1,552,487	\$18,426.68	60,390,031
\$0.00	\$0.00	1,552,487	\$18,426.68	4,219,204
\$4.02	\$3.99	1,552,839	\$18,430.67	22,116,975
\$5.41	\$5.37	1,553,313	\$18,436.04	41,162,681
\$24.82	\$24.63	1,555,488	\$18,460.67	72,403,194
\$10.12	\$10.04	1,556,375	\$18,470.71	45,165,603
\$48.94	\$48.57	1,560,664	\$18,519.28	59,110,967
\$45.62	\$45.28	1,564,662	\$18,564.56	50,969,166

			•	1
\$19.61	\$19.47	1,566,381	\$18,584.03	15,990,270
\$22.79	\$22.61	1,568,378	\$18,606.64	60,126,915
\$102.01	\$101.24	1,577,318	\$18,707.88	44,603,426
\$16.94	\$16.82	1,578,803	\$18,724.70	29,631,589
\$35.47	\$35.21	1,581,912	\$18,759.91	16,638,646
\$39.26	\$38.97	1,585,353	\$18,798.88	22,840,915
\$13.30	\$13.20	1,586,519	\$18,812.08	31,347,084
\$14.64	\$14.53	1,587,802	\$18,826.61	29,223,450
\$19.76	\$19.61	1,589,534	\$18,846.22	25,415,334
\$24.47	\$24.29	1,591,679	\$18,870.51	22,003,020
\$23.66	\$23.49	1,593,753	\$18,894.00	34,561,062
\$9,577.34	\$9,505.51	2,433,134	\$28,399.51	1,568,917
\$72.35	\$71.81	2,439,475	\$28,471.32	62,075,285
\$5.24	\$5.20	2,439,934	\$28,476.52	41,326,461
\$13.70	\$13.60	2,441,135	\$28,490.12	29,239,815
\$11.01	\$10.93	2,442,100	\$28,501.05	32,399,465
\$4.37	\$4.34	2,442,483	\$28,505.39	47,159,229
\$15.77	\$15.65	2,443,865	\$28,521.04	34,076,106
\$37.49	\$37.21	2,447,151	\$28,558.25	54,328,895
\$51.19	\$50.80	2,451,637	\$28,609.05	53,950,995
\$34.95	\$34.69	2,454,700	\$28,643.74	30,446,464

			1	1
\$24.67	\$24.48	2,456,862	\$28,668.22	40,753,977
\$23.89	\$23.71	2,458,956	\$28,691.93	33,670,153
\$104.84	\$104.05	2,468,144	\$28,795.98	20,675,733
\$32.26	\$32.01	2,470,971	\$28,827.99	33,618,696
\$41.26	\$40.95	2,474,587	\$28,868.94	17,168,581
\$45.54	\$45.20	2,478,578	\$28,914.14	19,977,773
\$14.98	\$14.87	2,479,891	\$28,929.01	24,634,856
\$17.00	\$16.87	2,481,381	\$28,945.88	19,186,149
\$25.49	\$25.30	2,483,615	\$28,971.18	22,164,203
\$28.50	\$28.29	2,486,113	\$28,999.47	17,808,308
\$27.56	\$27.35	2,488,528	\$29,026.82	31,773,035
\$10,850.93	\$10,769.55	3,439,530	\$39,796.37	1,394,357
\$87.09	\$86.44	3,447,163	\$39,882.81	57,162,477
\$5.76	\$5.72	3,447,668	\$39,888.53	37,379,257
\$11.58	\$11.49	3,448,683	\$39,900.02	24,650,816
\$14.40	\$14.29	3,449,945	\$39,914.31	27,244,196
\$4.88	\$4.85	3,450,373	\$39,919.16	35,233,682
\$17.06	\$16.93	3,451,868	\$39,936.09	29,214,038
\$44.67	\$44.34	3,455,783	\$39,980.43	31,938,380
\$37.15	\$36.87	3,459,039	\$40,017.30	51,730,648
\$59.91	\$59.46	3,464,290	\$40,076.76	29,430,285

\$29.30	\$29.08	3,466,858	\$40,105.84	39,123,773
\$25.73	\$25.54	3,469,113	\$40,131.38	28,229,802
\$129.80	\$128.83	3,480,489	\$40,260.21	27,423,843
\$18.14	\$18.01	3,482,079	\$40,278.22	25,044,650
\$43.52	\$43.19	3,485,893	\$40,321.41	15,703,765
\$53.55	\$53.15	3,490,586	\$40,374.56	17,345,147
\$16.74	\$16.61	3,492,053	\$40,391.17	23,099,762
\$18.45	\$18.31	3,493,670	\$40,409.48	14,785,602
\$29.73	\$29.51	3,496,276	\$40,438.99	23,656,619
\$31.89	\$31.65	3,499,071	\$40,470.64	16,909,313
\$29.95	\$29.73	3,501,696	\$40,500.37	29,395,234
\$15.94	\$15.82	3,503,093	\$40,516.19	1,929,678
\$12,396.35	\$12,303.38	4,589,539	\$52,819.57	91,197,032
\$15.92	\$15.80	4,590,934	\$52,835.37	25,458,170
\$12.81	\$12.72	4,592,057	\$52,848.09	23,674,837
\$5.09	\$5.05	4,592,503	\$52,853.14	34,927,263
\$20.97	\$20.81	4,594,341	\$52,873.95	28,895,457
\$43.47	\$43.15	4,598,151	\$52,917.10	38,917,228
\$59.63	\$59.18	4,603,377	\$52,976.28	41,560,936
\$41.45	\$41.14	4,607,010	\$53,017.42	30,205,203
\$28.17	\$27.96	4,609,479	\$53,045.38	31,612,865
\$26.35	\$26.15	4,611,788	\$53,071.53	27,979,867

			1	Ī
\$137.78	\$136.74	4,623,863	\$53,208.27	25,815,053
\$19.43	\$19.29	4,625,566	\$53,227.56	24,224,987
\$45.94	\$45.59	4,629,592	\$53,273.15	15,871,270
\$46.44	\$46.09	4,633,662	\$53,319.24	16,851,819
\$26.13	\$25.93	4,635,952	\$53,345.17	26,577,949
\$19.75	\$19.60	4,637,683	\$53,364.77	18,233,110
\$29.89	\$29.67	4,640,303	\$53,394.44	22,711,982
\$23.36	\$23.18	4,642,350	\$53,417.62	1,187,882
\$12,901.57	\$12,804.81	5,773,075	\$66,222.43	34,143,475
\$98.86	\$98.11	5,781,739	\$66,320.54	17,815,856
\$21.92	\$21.75	1,921	\$21.75	53,118,714
\$6.64	\$6.59	2,503	\$28.34	43,085,581
\$9.73	\$9.66	3,356	\$38.00	21,392,759
\$8.88	\$8.81	4,134	\$46.81	18,644,771
\$15.05	\$14.94	5,453	\$61.75 return of exce	43,494,938 ss interest earne
\$25.49	\$25.30	7,687	\$87.05	42,557,321
\$46.83	\$46.48	11,791	\$133.53	49,281,981
\$65.74	\$65.25	17,553	\$198.78	45,299,049
\$36.12	\$35.85	20,719	\$234.63	30,660,509
\$42.56	\$42.24	24,449	\$276.87	44,153,171
\$58.34	\$57.90	29,562	\$334.77	45,038,079

				1
\$121.71	\$120.80	40,229	\$455.57	9,908,029
\$24.99	\$24.80	42,419	\$480.37	30,136,839
\$49.85	\$49.48	46,788	\$529.85	16,889,093
\$58.01	\$57.57	51,872	\$587.42	23,857,828
\$23.86	\$23.68	53,963	\$611.10	27,791,860
\$9.34	\$9.27	54,782	\$620.37	1,545,044
\$21.82	\$21.65	56,694	\$642.02	25,143,746
\$45.66	\$45.32	60,696	\$687.34	28,476,504
\$42.76	\$42.44	64,444	\$729.78	20,496,698
\$14,182.50	\$14,076.14	1,307,433	\$14,805.92	31,677,901
\$109.55	\$108.73	1,317,034	\$14,914.65	33,688,537
\$7.11	\$7.06	1,317,657	\$14,921.71	32,908,680
\$15.77	\$15.65	1,319,039	\$14,937.36	48,456,843
\$14.19	\$14.09	1,320,283	\$14,951.45	53,397,684
\$8.25	\$8.19	1,321,006	\$14,959.64	46,938,406
\$22.40	\$22.23	1,322,969	\$14,981.87	45,696,737
\$46.60	\$46.25	1,327,053	\$15,028.12	43,428,476
\$68.56	\$68.05	1,333,062	\$15,096.17	51,689,293
\$45.25	\$44.91	1,337,028	\$15,141.08	38,313,750
\$41.06	\$40.76	1,340,627	\$15,181.84	54,035,765
\$0.62	\$0.61	1,340,681	\$15,182.45	108,947
\$168.31	\$167.05	1,355,432	\$15,349.50	49,034,263

\$32.70	\$32.46	1,358,298	\$15,381.96	29,992,429
\$50.77	\$50.39	1,362,748	\$15,432.35	17,542,806
\$57.47	\$57.04	1,367,785	\$15,489.39	22,518,269
\$23.31	\$23.14	1,369,828	\$15,512.53	32,984,144
\$17.29	\$17.16	1,371,343	\$15,529.69	22,007,158
\$33.03	\$32.78	1,374,238	\$15,562.47	25,506,513
\$36.79	\$36.51	1,377,462	\$15,598.98	19,338,259
\$35.55	\$35.29	1,380,578	\$15,634.27	29,307,874
\$12,541.66	\$12,480.21	2,522,806	\$28,114.48	75,905,533
\$0.00	\$0.00	2,522,806	\$28,114.48	14,112,780
\$12.81	\$12.75	2,523,973	\$28,127.23	37,165,901
\$11.54	\$11.48	2,525,024	\$28,138.71	26,720,067
\$5.61	\$5.58	2,525,535	\$28,144.29	39,502,115
\$19.18	\$19.09	2,527,282	\$28,163.38	32,529,926
\$39.37	\$39.18	2,530,868	\$28,202.56	45,259,493
\$55.72	\$55.45	2,535,943	\$28,258.01	47,375,715
\$36.80	\$36.62	2,539,295	\$28,294.63	31,254,768
\$25.34	\$25.22	2,541,603	\$28,319.85	38,123,706
\$21.28	\$21.17	2,543,541	\$28,341.02	26,750,609
\$126.16	\$125.54	2,555,031	\$28,466.56	36,677,370
\$21.02	\$20.91	2,556,945	\$28,487.47	30,920,811
\$36.98	\$36.80	2,560,313	\$28,524.27	15,641,180
\$46.72	\$46.49	2,564,568	\$28,570.76	22,288,753
\$18.92	\$18.83	2,566,291	\$28,589.59	27,819,346
\$14.08	\$14.01	2,567,573	\$28,603.60	22,382,615
\$27.12	\$26.99	2,570,043	\$28,630.59	26,176,076
\$29.91	\$29.76	2,572,767	\$28,660.35	33,527,127

			,	•
\$10,471.76	\$10,420.45	3,526,479	\$39,080.80	19,887,859
\$14.43	\$14.36	3,527,793	\$39,095.16	511,541
\$0.36	\$0.36	3,527,826	\$39,095.52	51,694,904
\$6.92	\$6.88	3,528,456	\$39,102.40	45,619,800
\$12.11	\$12.05	3,529,559	\$39,114.45	31,732,699
\$10.91	\$10.86	3,530,553	\$39,125.31	30,703,925
\$6.83	\$6.80	3,531,175	\$39,132.11	51,854,403
\$9.26	\$9.21	3,532,018	\$39,141.32	22,990,535
\$44.74	\$44.52	3,536,093	\$39,185.84	59,506,507
\$52.74	\$52.48	3,540,896	\$39,238.32	48,348,493
\$34.89	\$34.72	3,544,074	\$39,273.04	34,286,060
\$24.04	\$23.92	3,546,263	\$39,296.96	41,104,805
\$23.79	\$23.68	3,548,430	\$39,320.64	31,856,739
\$116.26	\$115.69	3,559,018	\$39,436.33	24,473,251
\$16.10	\$16.02	3,560,484	\$39,452.35	26,906,150
\$37.16	\$36.97	3,563,868	\$39,489.32	15,799,792
\$46.11	\$45.88	3,568,067	\$39,535.20	19,893,402
\$16.36	\$16.28	3,569,557	\$39,551.48	25,643,620
\$13.37	\$13.31	3,570,775	\$39,564.79	19,923,350
\$25.45	\$25.33	3,573,093	\$39,590.12	23,965,627
\$24.80	\$24.68	3,575,352	\$39,614.80	14,135,007
\$28.53	\$28.39	3,577,950	\$39,643.19	33,790,693
\$6,423.48	\$6,392.00	4,162,966	\$46,035.19	1,395,930
\$83.96	\$83.55	4,170,613	\$46,118.74	54,292,124
\$0.00	\$0.00	4,170,613	\$46,118.74	379,477
\$5.28	\$5.26	4,171,094	\$46,124.00	42,208,072
\$10.78	\$10.73	4,172,076	\$46,134.73	29,665,093
\$9.73	\$9.68	4,172,962	\$46,144.41	24,889,944

			•
\$8.96	4,173,782	\$46,153.37	34,439,410
\$11.82	4,174,864	\$46,165.19	29,873,488
\$31.35	4,177,733	\$46,196.54	41,951,887
\$48.35	4,182,158	\$46,244.89	45,941,810
\$30.89	4,184,985	\$46,275.78	31,109,481
\$21.25	4,186,930	\$46,297.03	34,516,641
\$20.90	4,188,843	\$46,317.93	30,462,675
\$81.64	4,196,315	\$46,399.57	1,516,748
\$29.59	4,199,023	\$46,429.16	26,248,005
\$27.11	4,201,504	\$46,456.27	26,865,914
\$40.70	4,205,229	\$46,496.97	13,132,192
\$18.44	4,206,917	\$46,515.41	17,028,955
\$7.80	4,207,631	\$46,523.21	26,061,638
\$11.79	4,208,710	\$46,535.00	20,904,574
\$22.61	4,210,779	\$46,557.61	81,773,846
\$22.96	4,212,880	\$46,580.57	16,139,008
\$7,850.69	4,931,400	\$54,431.26	29,410,180
\$86.86	4,939,350	\$54,518.12	56,675,185
\$4.44	4,939,756	\$54,522.56	34,392,214
\$9.04	4,940,583	\$54,531.60	24,528,626
\$7.65	4,941,283	\$54,539.25	23,320,708
\$3.99	4,941,648	\$54,543.24	32,760,653
\$13.54	4,942,887	\$54,556.78	29,733,771
\$27.87	4,945,438	\$54,584.65	35,810,610
\$39.38	4,949,042	\$54,624.03	39,626,485
\$25.45	4,951,371	\$54,649.48	26,828,994
\$17.95	4,953,014	\$54,667.43	32,289,387
	\$11.82 \$31.35 \$48.35 \$30.89 \$21.25 \$20.90 \$81.64 \$29.59 \$27.11 \$40.70 \$18.44 \$7.80 \$11.79 \$22.61 \$22.96 \$7,850.69 \$86.86 \$4.44 \$9.04 \$7.65 \$3.99 \$13.54 \$27.87 \$39.38 \$25.45	\$11.82	\$11.82

				_
\$18.18	\$18.09	4,954,670	\$54,685.52	31,751,306
\$87.17	\$86.74	4,962,609	\$54,772.26	22,677,115
\$12.08	\$12.02	4,963,709	\$54,784.28	22,585,404
\$29.01	\$28.87	4,966,351	\$54,813.15	12,362,076
\$33.76	\$33.60	4,969,426	\$54,846.75	14,578,793
\$15.76	\$15.68	4,970,861	\$54,862.43	25,750,393
\$9.17	\$9.12	4,971,696	\$54,871.55	22,467,816
\$16.78	\$16.70	4,973,224	\$54,888.25	11,047,449
\$18.59	\$18.50	4,974,917	\$54,906.75	13,009,999
\$20.52	\$20.42	4,976,786	\$54,927.17	27,217,521
\$7,882.89	\$7,844.27	717,932	\$7,844.27	3,396,495
\$1.58	\$1.57	718,076	\$7,845.84	48,932,204
\$6.07	\$6.04	718,629	\$7,851.88	38,020,393
\$9.14	\$9.09	719,461	\$7,860.97	25,353,976
\$7.93	\$7.89	720,183	\$7,868.86	28,586,400
\$3.89	\$3.87	720,537	\$7,872.73	45,476,447
\$10.91	\$10.86	721,531	\$7,883.59	30,968,025
\$25.77	\$25.64	723,878	\$7,909.23	43,680,690
\$39.68	\$39.49	727,492	\$7,948.72	46,146,836
\$25.37	\$25.25	729,803	\$7,973.97	33,705,998
\$19.80	\$19.70	731,606	\$7,993.67	39,767,234
\$16.84	\$16.76	733,140	\$8,010.43	32,692,777
\$84.32	\$83.90	740,819	\$8,094.33	29,124,589
\$11.68	\$11.63	741,883	\$8,105.96	25,741,468
\$28.36	\$28.22	744,466	\$8,134.18	17,873,698
\$32.15	\$31.99	747,394	\$8,166.17	22,418,499
\$11.88	\$11.82	748,476	\$8,177.99	26,574,831
\$9.18	\$9.13	749,312	\$8,187.12	21,510,995
\$17.97	\$17.89	750,949	\$8,205.01	24,328,039

				•
\$19.90	\$19.80	752,761	\$8,224.81	21,174,909
\$19.88	\$19.79	754,572	\$8,244.60	35,879,610
\$7,570.34	\$7,533.24	1,444,038	\$15,777.84	895,338
\$59.86	\$59.57	1,449,490	\$15,837.41	60,369,053
\$5.18	\$5.16	1,449,962	\$15,842.57	49,132,802
\$7.65	\$7.62	1,450,659	\$15,850.19	33,161,079
\$1.56	\$1.55	1,450,801	\$15,851.74	33,677,650
\$4.01	\$3.99	1,451,166	\$15,855.73	45,228,608
\$13.13	\$13.07	1,452,362	\$15,868.80	34,686,838
\$28.01	\$27.87	1,454,913	\$15,896.67	52,482,126
\$39.57	\$39.38	1,458,517	\$15,936.05	55,127,875
\$2.57	\$2.56	1,458,751	\$15,938.61	34,093,319
\$18.04	\$17.95	1,460,394	\$15,956.56	36,174,326
\$17.01	\$16.92	1,461,943	\$15,973.48	39,532,937
\$87.53	\$87.10	1,469,915	\$16,060.58	31,670,544
\$12.08	\$12.02	1,471,015	\$16,072.60	33,771,037
\$27.91	\$27.77	1,473,557	\$16,100.37	16,411,384
\$34.57	\$34.40	1,476,705	\$16,134.77	22,897,751
\$12.29	\$12.23	1,477,824	\$16,147.00	27,872,005
\$9.99	\$9.94	1,478,734	\$16,156.94	25,231,988
\$19.08	\$18.99	1,480,472	\$16,175.93	28,531,757
\$17.70	\$17.61	1,482,084	\$16,193.54	18,499,440
\$21.42	\$21.32	1,484,035	\$16,214.86	36,192,211
\$10.60	\$10.54	1,485,000	\$16,225.40	557,806
\$7,868.37	\$7,829.81	2,201,609	\$24,055.21	66,157,047
\$4.95	\$4.93	2,202,060	\$24,060.14	46,848,885
\$9.20	\$9.16	2,202,898	\$24,069.30	30,505,858
\$8.30	\$8.26	2,203,654	\$24,077.56	31,180,948
\$4.02	\$4.00	2,204,020	\$24,081.56	43,656,875

			_	_
\$14.15	\$14.08	2,205,309	\$24,095.64	36,475,717
\$29.15	\$29.01	2,207,964	\$24,124.65	47,294,846
\$41.32	\$41.12	2,211,727	\$24,165.77	50,038,100
\$31.36	\$31.21	2,214,583	\$24,196.98	42,887,004
\$18.20	\$18.12	2,216,241	\$24,215.10	36,585,244
\$9.01	\$8.97	2,217,062	\$24,224.07	2,132,742
\$78.75	\$78.36	2,224,234	\$24,302.43	36,833,430
\$25.54	\$25.41	2,226,560	\$24,327.84	38,307,686
\$23.22	\$23.11	2,228,675	\$24,350.95	28,956,985
\$36.32	\$36.14	2,231,983	\$24,387.09	12,426,451
\$8.67	\$8.63	2,232,773	\$24,395.72	23,964,868
\$12.43	\$12.37	2,233,905	\$24,408.09	32,308,291
\$10.09	\$10.04	2,234,824	\$24,418.13	25,641,699
\$19.29	\$19.20	2,236,581	\$24,437.33	21,001,029
\$18.46	\$18.37	2,238,262	\$24,455.70	22,230,957
\$21.67	\$21.57	2,240,236	\$24,477.27	38,496,187
\$7,877.83	\$7,839.23	2,957,707	\$32,316.50	1,099,065
\$64.33	\$64.02	2,963,566	\$32,380.52	70,930,681
\$5.46	\$5.43	2,964,063	\$32,385.95	48,939,433
\$10.29	\$10.24	2,965,000	\$32,396.19	34,817,022
\$8.86	\$8.82	2,965,807	\$32,405.01	37,414,939
\$4.50	\$4.48	2,966,217	\$32,409.49	51,444,932
\$15.37	\$15.30	2,967,617	\$32,424.79	38,735,592
\$17.10	\$17.01	2,969,174	\$32,441.80	49,374,903
\$59.28	\$58.99	2,974,573	\$32,500.79	62,616,449
\$30.01	\$29.86	2,977,306	\$32,530.65	39,678,174
\$18.12	\$18.03	2,978,956	\$32,548.68	44,198,017
\$19.82	\$19.72	2,980,761	\$32,568.40	34,872,779
\$100.94	\$100.44	2,989,954	\$32,668.84	32,599,540

				_
\$13.67	\$13.60	2,991,199	\$32,682.44	(7,073,751)
\$33.10	\$32.94	2,994,214	\$32,715.38	18,186,079
\$36.49	\$36.31	2,997,537	\$32,751.69	18,842,452
\$14.99	\$14.91	2,998,902	\$32,766.60	36,769,718
\$11.30	\$11.24	2,999,931	\$32,777.84	24,194,680
\$21.59	\$21.48	3,001,897	\$32,799.32	12,854,337
\$20.62	\$20.52	3,003,775	\$32,819.84	19,355,210
\$24.20	\$24.08	3,005,979	\$32,843.92	31,469,493
\$8,790.51	\$8,747.44	3,806,572	\$41,591.36	(21,158,013)
\$77.94	\$77.55	3,813,670	\$41,668.91	97,679,899
\$12.11	\$12.05	3,814,773	\$41,680.96	28,190,358
\$11.28	\$11.22	3,815,800	\$41,692.18	26,609,034
\$5.36	\$5.33	3,816,288	\$41,697.51	36,308,903
\$18.20	\$18.12	3,817,946	\$41,715.63	28,966,539
\$20.28	\$20.18	3,819,793	\$41,735.81	36,833,999
\$69.94	\$69.60	3,826,163	\$41,805.41	42,127,919
\$34.93	\$34.76	3,829,344	\$41,840.17	31,457,183
\$24.04	\$23.92	3,831,533	\$41,864.09	33,503,796
\$18.95	\$18.86	3,833,259	\$41,882.95	25,256,095
\$115.87	\$115.30	3,843,812	\$41,998.25	24,064,911
\$18.97	\$18.88	3,845,540	\$42,017.13	28,457,706
\$38.39	\$38.20	3,849,036	\$42,055.33	16,236,896
\$44.32	\$44.10	3,853,072	\$42,099.43	17,450,783
\$16.38	\$16.30	3,854,564	\$42,115.73	22,595,750
\$13.37	\$13.31	3,855,782	\$42,129.04	18,663,743
\$25.51	\$25.38	3,858,105	\$42,154.42	18,941,128
\$23.13	\$23.02	3,860,212	\$42,177.44	13,506,262
\$29.74	\$29.60	3,862,921	\$42,207.04	29,398,922
\$14.16	\$14.09	3,864,211	\$42,221.13	430,811

			·	•
\$9,867.33	\$9,818.98	4,762,875	\$52,040.11	93,541,156
\$13.56	\$13.49	4,764,110	\$52,053.60	25,237,347
\$11.75	\$11.69	4,765,180	\$52,065.29	24,755,734
\$5.72	\$5.69	4,765,701	\$52,070.98	34,001,943
\$19.50	\$19.40	4,767,477	\$52,090.38	27,883,287
\$42.93	\$42.72	4,771,387	\$52,133.10	48,473,190
\$56.69	\$56.41	4,776,550	\$52,189.51	41,480,469
\$37.47	\$37.29	4,779,963	\$52,226.80	27,273,556
\$22.94	\$22.82	4,782,052	\$52,249.62	33,110,117
\$25.57	\$25.45	4,784,381	\$52,275.07	30,159,695
\$125.96	\$125.35	4,795,853	\$52,400.42	26,501,101
\$19.11	\$19.01	4,797,593	\$52,419.43	21,775,687
\$41.98	\$41.77	4,801,416	\$52,461.20	15,900,223
\$50.68	\$50.44	4,806,032	\$52,511.64	16,360,635
\$17.59	\$17.50	4,807,634	\$52,529.14	24,811,179
\$14.32	\$14.25	4,808,938	\$52,543.39	18,269,294
\$27.46	\$27.33	4,811,439	\$52,570.72	21,608,247
\$17.17	\$17.09	4,813,003	\$52,587.81	675,181
\$36.61	\$36.43	4,816,337	\$52,624.24	18,567,340
\$10,909.57	\$10,856.12	5,809,923	\$63,480.36	32,582,212
\$91.32	\$90.87	8,317	\$90.87	59,062,775
\$6.96	\$6.93	8,951	\$97.80	44,128,883
\$14.12	\$14.05	10,237	\$111.85	28,104,868
\$12.74	\$12.67	11,397	\$124.52	29,618,120
\$6.20	\$6.17	11,962	\$130.69	41,845,064
\$21.15	\$21.04	13,888	\$151.73	34,562,146
\$43.49	\$43.28	17,849	\$195.01	45,349,869
\$61.54	\$61.24	23,454	\$256.25	46,757,551
\$40.68	\$40.48	27,159	\$296.73	34,880,196

				_
\$24.90	\$24.78	29,427	\$321.51	40,039,233
\$30.78	\$30.63	32,230	\$352.14	32,534,412
\$134.78	\$134.12	44,505	\$486.26	26,647,033
\$18.78	\$18.68	46,215	\$504.94	27,174,638
\$44.69	\$44.47	50,285	\$549.41	18,205,177
\$51.58	\$51.33	54,983	\$600.74	21,814,677
\$19.11	\$19.01	56,723	\$619.75	26,328,874
\$7.84	\$7.80	57,437	\$627.55	778,744
\$11.95	\$11.89	58,525	\$639.44	1,353
\$26.24	\$26.11	60,915	\$665.55	23,753,265
\$49.86	\$49.62	65,456	\$715.17	28,979,268
\$26.12	\$25.99	67,835	\$741.16	19,651,446
\$3.33	\$3.31	68,138	\$744.47	32,011,815
\$9,374.05	\$9,328.12	921,877	\$10,072.59	1,209,735
\$96.13	\$95.66	930,632	\$10,168.25	64,706,893
\$6.72	\$6.69	931,244	\$10,174.94	47,881,497
\$13.70	\$13.64	932,492	\$10,188.58	33,571,696
\$15.82	\$15.74	933,933	\$10,204.32	44,585,542
\$1.08	\$1.07	934,031	\$10,205.39	23,404,549
\$21.86	\$21.75	936,022	\$10,227.14	40,376,368
\$42.11	\$41.90	939,857	\$10,269.04	51,722,235
\$60.17	\$59.88	945,337	\$10,328.92	57,648,991
\$41.87	\$41.66	949,150	\$10,370.58	41,268,010
\$32.56	\$32.40	952,115	\$10,402.98	44,309,948
\$149.22	\$148.49	965,705	\$10,551.47	55,549,169
\$18.18	\$18.09	967,361	\$10,569.56	31,254,371
\$43.35	\$43.14	971,309	\$10,612.70	19,643,172
\$49.95	\$49.70	975,858	\$10,662.40	22,832,856
\$18.53	\$18.44	977,546	\$10,680.84	29,789,690

			i	-
\$15.02	\$14.95	978,914	\$10,695.79	25,419,297
\$30.84	\$30.69	981,723	\$10,726.48	35,441,976
\$27.46	\$27.33	984,224	\$10,753.81	16,043,162
-\$3.12	-\$3.10	983,940	\$10,750.71	15,927,891
\$11,323.47	\$11,267.98	2,015,221	\$22,018.69	1,992,579
\$110.09	\$109.28	2,023,958	\$22,127.97	62,039,774
\$13.37	\$13.27	2,025,019	\$22,141.24	63,040,205
\$17.45	\$17.32	2,026,404	\$22,158.56	38,408,819
\$13.95	\$13.85	2,027,511	\$22,172.41	15,774,401
\$12.56	\$12.47	2,028,508	\$22,184.88	48,403,217
\$24.63	\$24.45	2,030,463	\$22,209.33	40,226,211
\$46.92	\$46.58	2,034,187	\$22,255.91	44,425,669
\$63.47	\$63.00	2,039,224	\$22,318.91	50,381,349
\$36.63	\$36.36	2,042,131	\$22,355.27	35,878,092
\$26.99	\$26.79	2,044,273	\$22,382.06	40,931,725
\$25.97	\$25.78	2,046,334	\$22,407.84	33,943,981
\$125.08	\$124.17	2,056,261	\$22,532.01	28,975,364
\$17.40	\$17.27	2,057,642	\$22,549.28	28,061,650
\$37.33	\$37.06	2,060,605	\$22,586.34	19,899,223
\$48.62	\$48.27	2,064,464	\$22,634.61	25,319,541
\$21.48	\$21.33	2,066,169	\$22,655.94	36,127,100
\$32.32	\$32.08	2,068,734	\$22,688.02	35,202,309
\$11.06	\$10.98	2,069,612	\$22,699.00	4,570,560

				1
\$10,799.80	\$10,720.96	2,926,739	\$33,419.96	37,787,351
\$117.38	\$116.52	2,936,055	\$33,536.48	26,195,862
\$17.84	\$17.71	2,937,471	\$33,554.19	46,208,091
\$6.26	\$6.22	2,937,968	\$33,560.41	43,662,723
\$12.80	\$12.71	2,938,984	\$33,573.12	30,800,069
\$11.50	\$11.42	2,939,897	\$33,584.54	31,440,568
\$8.22	\$8.16	2,940,549	\$33,592.70	43,350,594
\$16.49	\$16.37	2,941,858	\$33,609.07	29,926,827
\$39.29	\$39.00	2,944,976	\$33,648.07	46,789,475
\$55.60	\$55.20	2,949,389	\$33,703.27	46,071,969
\$36.75	\$36.49	2,952,306	\$33,739.76	33,120,786
\$25.33	\$25.14	2,954,316	\$33,764.90	34,028,294
\$24.67	\$24.49	2,956,274	\$33,789.39	36,359,146
\$121.99	\$121.10	2,965,956	\$33,910.49	28,727,306
\$16.96	\$16.84	2,967,302	\$33,927.33	27,158,618
\$40.40	\$40.10	2,970,508	\$33,967.43	16,979,128
\$46.66	\$46.32	2,974,211	\$34,013.75	15,490,606
\$17.30	\$17.17	2,975,584	\$34,030.92	25,119,047
\$14.06	\$13.96	2,976,700	\$34,044.88	19,375,248
\$28.78	\$28.57	2,978,984	\$34,073.45	23,463,589
\$22.35	\$22.19	2,980,758	\$34,095.64	16,348,445
\$31.32	\$31.09	2,983,244	\$34,126.73	28,770,401
\$14.43	\$14.32	2,984,389	\$34,141.05	585,215

			i	1
\$10,496.14	\$10,419.52	3,817,416	\$44,560.57	1,102,837
\$62.26	\$61.80	3,822,357	\$44,622.37	94,698,985
\$10.71	\$10.63	3,823,207	\$44,633.00	28,510,459
\$9.65	\$9.58	3,823,973	\$44,642.58	25,404,666
\$4.74	\$4.70	3,824,349	\$44,647.28	37,191,092
\$23.20	\$23.03	3,826,190	\$44,670.31	31,686,793
\$143.39	\$142.34	3,837,570	\$44,812.65	37,936,694
\$53.95	\$53.56	3,841,852	\$44,866.21	43,142,711
\$38.67	\$38.39	3,844,921	\$44,904.60	30,298,085
\$28.98	\$28.77	3,847,221	\$44,933.37	32,473,273
\$31.21	\$30.98	3,849,698	\$44,964.35	27,479,334
\$90.18	\$89.52	3,856,855	\$45,053.87	1,601,624
\$11.93	\$11.85	3,857,802	\$45,065.72	5,171,057
\$43.31	\$42.99	3,861,239	\$45,108.71	23,136,181
\$36.87	\$36.60	3,864,165	\$45,145.31	27,863,315
\$22.82	\$22.65	3,865,976	\$45,167.96	14,577,665
\$14.69	\$14.58	3,867,142	\$45,182.54	18,021,068
\$11.26	\$11.18	3,868,036	\$45,193.72	27,624,101
\$11.84	\$11.76	3,868,976	\$45,205.48	28,181,258
\$20.92	\$20.76	3,870,636	\$45,226.24	16,742,443
\$19.83	\$19.69	3,872,210	\$45,245.93	16,899,845
\$24.77	\$24.59	3,874,176	\$45,270.52	28,750,207
\$8,816.71	\$8,752.35	4,573,915	\$54,022.87	4,446,013
\$3.97	\$3.94	4,574,230	\$54,026.81	55,418,576
\$4.73	\$4.69	4,574,605	\$54,031.50	36,149,153
\$9.64	\$9.57	4,575,370	\$54,041.07	26,203,292

\$8.67	\$8.61	4,576,058	\$54,049.68	26,072,519
\$4.20	\$4.17	4,576,391	\$54,053.85	39,353,151
\$11.00	\$10.92	4,577,264	\$54,064.77	31,765,645
\$28.07	\$27.87	4,579,492	\$54,092.64	43,022,423
\$43.31	\$42.99	4,582,929	\$54,135.63	43,414,027
\$27.68	\$27.48	4,585,126	\$54,163.11	31,948,077
\$19.09	\$18.95	4,586,641	\$54,182.06	34,338,667
\$21.86	\$21.70	4,588,376	\$54,203.76	32,516,037
\$92.43	\$91.76	4,595,712	\$54,295.52	22,552,659
\$12.11	\$12.02	4,596,673	\$54,307.54	24,422,955
\$30.40	\$30.18	4,599,086	\$54,337.72	13,698,582
\$35.14	\$34.88	4,601,875	\$54,372.60	17,244,152
\$13.05	\$12.96	4,602,911	\$54,385.56	23,277,827
\$10.58	\$10.51	4,603,751	\$54,396.07	18,062,164
\$18.70	\$18.56	4,605,235	\$54,414.63	20,486,547
\$17.75	\$17.62	4,606,644	\$54,432.25	15,112,907
\$7,822.40	\$7,765.29	5,227,469	\$62,197.54	31,670,875

591,176,248

Gross <u>Amount</u>	Estimated Chargeoff	<u>Factor</u>	Remittance (net of chargeoff)	Remittance <u>Date</u>
\$419,594.74	0.68%	99.32%	\$416,741.50	6/6/18
\$167,321.56	0.68%	99.32%	\$166,183.77	6/7/18
\$489,319.57	0.68%	99.32%	\$485,992.20	6/8/18
\$416,807.17	0.68%	99.32%	\$413,972.88	6/11/18
\$345,234.22	0.68%	99.32%	\$342,886.63	6/12/18
\$214,066.80	0.68%	99.32%	\$212,611.15	6/13/18
\$327,128.22	0.68%	99.32%	\$324,903.74	6/14/18
\$277,943.10	0.68%	99.32%	\$276,053.09	6/15/18
\$195,484.29	0.68%	99.32%	\$194,155.00	6/18/18
\$138,223.36	0.68%	99.32%	\$137,283.44	6/19/18
\$183,316.63	0.68%	99.32%	\$182,070.08	6/20/18
\$239,389.65	0.68%	99.32%	\$237,761.80	6/21/18
\$214,393.68	0.68%	99.32%	\$212,935.80	6/22/18
\$260,664.35	0.68%	99.32%	\$258,891.83	6/25/18

\$191,546.71	0.68%	99.32%	\$190,244.20	6/27/18
\$180,880.71	0.68%	99.32%	\$179,650.72	6/28/18
\$32,572.47	0.68%	99.32%	\$32,350.98	6/29/18
\$503,592.43	0.68%	99.32%	\$500,168.01	7/2/18
\$527,289.71	0.68%	99.32%	\$523,704.14	7/3/18
\$353,305.40	0.68%	99.32%	\$350,902.92	7/5/18
\$247,296.02	0.68%	99.32%	\$245,614.40	7/5/18
\$418,115.16	0.68%	99.32%	\$415,271.98	7/6/18
\$249,225.51	0.68%	99.32%	\$247,530.78	7/9/18
\$529,636.05	0.68%	99.32%	\$526,034.52	7/10/18
\$527,718.21	0.68%	99.32%	\$524,129.73	7/11/18
\$315,476.98	0.68%	99.32%	\$313,331.74	7/12/18
\$260,345.33	0.68%	99.32%	\$258,574.99	7/13/18
\$350,210.22	0.68%	99.32%	\$347,828.79	7/16/18
\$292,792.42	0.68%	99.32%	\$290,801.43	7/17/18
\$129,029.97	0.68%	99.32%	\$128,152.57	7/18/18
\$274,189.12	0.68%	99.32%	\$272,324.64	7/19/18
\$229,197.50	0.68%	99.32%	\$227,638.96	7/20/18
\$296,602.70	0.68%	99.32%	\$294,585.80	7/23/18
\$266,499.84	0.68%	99.32%	\$264,687.64	7/24/18

\$362,362.13	0.68%	99.32%	\$359,898.07	7/25/18
\$160,971.93	0.68%	99.32%	\$159,877.32	7/26/18
\$224,208.91	0.68%	99.32%	\$222,684.29	7/27/18
\$16,537.45	0.68%	99.32%	\$16,425.00	7/30/18
\$573,108.80	0.68%	99.32%	\$569,211.66	7/31/18
\$524,821.07	0.68%	99.32%	\$521,252.28	8/1/18
\$397,788.30	0.68%	99.32%	\$395,083.34	8/3/18
\$301,039.68	0.68%	99.32%	\$298,992.61	8/6/18
\$545,422.76	0.68%	99.32%	\$541,713.89	8/7/18
\$290,528.90	0.68%	99.32%	\$288,553.31	8/8/18
\$602,481.41	0.68%	99.32%	\$598,384.53	8/9/18
\$534,425.54	0.68%	99.32%	\$530,791.45	8/10/18
\$457,197.57	0.68%	99.32%	\$454,088.62	8/13/18
\$331,416.01	0.68%	99.32%	\$329,162.38	8/14/18
\$434,311.67	0.68%	99.32%	\$431,358.35	8/15/18
\$367,938.07	0.68%	99.32%	\$365,436.10	8/16/18
\$334,637.83	0.68%	99.32%	\$332,362.30	8/17/18
\$150,185.78	0.68%	99.32%	\$149,164.52	8/20/18
\$264,157.04	0.68%	99.32%	\$262,360.78	8/21/18
\$375,496.02	0.68%	99.32%	\$372,942.64	8/22/18

\$330,041.08	0.68%	99.32%	\$327,796.80	8/23/18
\$355,037.26	0.68%	99.32%	\$352,623.00	8/24/18
\$263,632.04	0.68%	99.32%	\$261,839.34	8/27/18
\$305,158.80	0.68%	99.32%	\$303,083.72	8/28/18
\$43,544.55	0.68%	99.32%	\$43,248.45	8/29/18
\$55,546.58	0.68%	99.32%	\$55,168.87	8/30/18
\$600,832.49	0.68%	99.32%	\$596,746.83	8/31/18
\$451,188.90	0.68%	99.32%	\$448,120.82	9/4/18
\$622,890.84	0.68%	99.32%	\$618,655.18	9/4/18
\$409,191.66	0.68%	99.32%	\$406,409.16	9/5/18
\$574,042.65	0.68%	99.32%	\$570,139.16	9/6/18
\$384,819.44	0.68%	99.32%	\$382,202.67	9/7/18
\$629,939.77	0.68%	99.32%	\$625,656.18	9/10/18
\$619,807.19	0.68%	99.32%	\$615,592.50	9/11/18
\$472,708.06	0.68%	99.32%	\$469,493.64	9/12/18
\$325,681.93	0.68%	99.32%	\$323,467.29	9/13/18
\$441,597.60	0.68%	99.32%	\$438,594.74	9/14/18
\$405,166.00	0.68%	99.32%	\$402,410.87	9/17/18
\$312,816.31	0.68%	99.32%	\$310,689.16	9/18/18
\$202,538.36	0.68%	99.32%	\$201,161.10	9/19/18

\$282,293.39	0.68%	99.32%	\$280,373.79	9/20/18
\$409,248.15	0.68%	99.32%	\$406,465.26	9/21/18
\$255,306.72	0.68%	99.32%	\$253,570.63	9/24/18
\$315,333.88	0.68%	99.32%	\$313,189.61	9/25/18
\$335,181.72	0.68%	99.32%	\$332,902.48	9/26/18
\$285,677.44	0.68%	99.32%	\$283,734.83	9/27/18
\$16,887.26	0.68%	99.32%	\$16,772.43	9/28/18
\$43,401.01	0.68%	99.32%	\$43,105.88	10/1/18
\$1,292,563.72	0.68%	99.32%	\$1,283,774.29	10/3/18
\$574,623.51	0.68%	99.32%	\$570,716.07	10/4/18
\$253,933.97	0.68%	99.32%	\$252,207.22	10/5/18
\$540,089.66	0.68%	99.32%	\$536,417.05	10/9/18
\$393,676.73	0.68%	99.32%	\$390,999.73	10/9/18
\$610,738.35	0.68%	99.32%	\$606,585.33	10/10/18
\$593,494.27	0.68%	99.32%	\$589,458.51	10/11/18
\$335,765.04	0.68%	99.32%	\$333,481.84	10/12/18
\$353,904.10	0.68%	99.32%	\$351,497.55	10/15/18
\$425,090.77	0.68%	99.32%	\$422,200.15	10/16/18
\$376,193.70	0.68%	99.32%	\$373,635.58	10/17/18
\$340,587.36	0.68%	99.32%	\$338,271.37	10/18/18

\$159,830.95	0.68%	99.32%	\$158,744.10	10/19/18
\$265,196.57	0.68%	99.32%	\$263,393.23	10/22/18
\$320,326.01	0.68%	99.32%	\$318,147.79	10/23/18
\$305,251.34	0.68%	99.32%	\$303,175.63	10/24/18
\$318,183.64	0.68%	99.32%	\$316,019.99	10/25/18
\$204,775.15	0.68%	99.32%	\$203,382.68	10/26/18
\$347,498.08	0.68%	99.32%	\$345,135.09	10/29/18
\$546,359.07	0.68%	99.32%	\$542,643.83	10/30/18
\$461,618.89	0.68%	99.32%	\$458,479.88	10/31/18
\$324,707.24	0.68%	99.32%	\$322,499.23	11/1/18
\$314,643.38	0.68%	99.32%	\$312,503.81	11/2/18
\$381,527.23	0.68%	99.32%	\$378,932.84	11/5/18
\$301,031.74	0.68%	99.32%	\$298,984.72	11/7/18
\$415,881.93	0.68%	99.32%	\$413,053.93	11/8/18
\$481,297.50	0.68%	99.32%	\$478,024.68	11/9/18
\$282,280.84	0.68%	99.32%	\$280,361.33	11/13/18
\$282,074.77	0.68%	99.32%	\$280,156.66	11/13/18
\$275,071.48	0.68%	99.32%	\$273,200.99	11/14/18
\$316,618.14	0.68%	99.32%	\$314,465.14	11/15/18
\$240,743.58	0.68%	99.32%	\$239,106.52	11/16/18

\$151,831.36	0.68%	99.32%	\$150,798.91	11/19/18
\$213,297.89	0.68%	99.32%	\$211,847.46	11/20/18
\$247,860.76	0.68%	99.32%	\$246,175.31	11/21/18
\$208,175.87	0.68%	99.32%	\$206,760.27	11/23/18
\$255,405.81	0.68%	99.32%	\$253,669.05	11/23/18
\$204,359.81	0.68%	99.32%	\$202,970.16	11/26/18
\$210,656.54	0.68%	99.32%	\$209,224.08	11/27/18
\$6,959.16	0.68%	99.32%	\$6,911.84	11/28/18
\$25,021.13	0.68%	99.32%	\$24,850.99	11/29/18
\$1,298,985.35	0.68%	99.32%	\$1,290,152.25	11/30/18
\$246,736.04	0.68%	99.32%	\$245,058.23	12/3/18
\$438,433.29	0.68%	99.32%	\$435,451.94	12/4/18
\$339,138.47	0.68%	99.32%	\$336,832.33	12/5/18
\$418,358.42	0.68%	99.32%	\$415,513.58	12/6/18
\$427,557.68	0.68%	99.32%	\$424,650.29	12/7/18
\$282,716.25	0.68%	99.32%	\$280,793.78	12/10/18
\$291,997.48	0.68%	99.32%	\$290,011.90	12/12/18
\$320,859.82	0.68%	99.32%	\$318,677.97	12/13/18
\$433,856.31	0.68%	99.32%	\$430,906.09	12/14/18
\$138,478.39	0.68%	99.32%	\$137,536.74	12/17/18

\$145,682.97	0.68%	99.32%	\$144,692.33	12/18/18
\$231,009.69	0.68%	99.32%	\$229,438.82	12/19/18
\$261,220.32	0.68%	99.32%	\$259,444.02	12/20/18
\$9,178.26	0.68%	99.32%	\$9,115.85	12/24/18
\$255,760.07	0.68%	99.32%	\$254,020.90	12/26/18
\$200,999.72	0.68%	99.32%	\$199,632.92	12/26/18
\$296,545.52	0.68%	99.32%	\$294,529.01	12/27/18
\$333,735.03	0.68%	99.32%	\$331,465.63	12/28/18
\$38,270.01	0.68%	99.32%	\$38,009.77	12/31/18
\$1,082,571.48	0.68%	99.32%	\$1,075,209.99	1/2/19
\$558,933.93	0.68%	99.32%	\$555,133.18	1/2/19
\$173,053.25	0.68%	99.32%	\$171,876.49	1/3/19
\$503,331.13	0.68%	99.32%	\$499,908.48	1/4/19
\$370,790.86	0.68%	99.32%	\$368,269.48	1/7/19
\$564,689.60	0.68%	99.32%	\$560,849.71	1/8/19
\$564,595.39	0.68%	99.32%	\$560,756.14	1/9/19
\$380,883.22	0.68%	99.32%	\$378,293.21	1/10/19
\$385,544.42	0.68%	99.32%	\$382,922.72	1/11/19
\$373,996.42	0.68%	99.32%	\$371,453.24	1/14/19
\$382,409.16	0.68%	99.32%	\$379,808.78	1/15/19

\$290,624.31	0.68%	99.32%	\$288,648.06	1/16/19
\$140,895.62	0.68%	99.32%	\$139,937.53	1/17/19
\$277,509.26	0.68%	99.32%	\$275,622.20	1/18/19
\$301,288.41	0.68%	99.32%	\$299,239.65	1/22/19
\$6,117.40	0.68%	99.32%	\$6,075.80	1/22/19
\$267,126.43	0.68%	99.32%	\$265,309.97	1/24/19
\$242,308.64	0.68%	99.32%	\$240,660.94	1/25/19
\$343,856.83	0.68%	99.32%	\$341,518.60	1/28/19
\$334,768.75	0.68%	99.32%	\$332,492.32	1/29/19
\$731,236.42	0.68%	99.32%	\$726,264.01	1/31/19
\$436,510.35	0.68%	99.32%	\$433,542.08	2/1/19
\$391,278.60	0.68%	99.32%	\$388,617.91	2/4/19
\$320,796.35	0.68%	99.32%	\$318,614.93	2/5/19
\$515,844.00	0.68%	99.32%	\$512,336.26	2/6/19
\$341,219.72	0.68%	99.32%	\$338,899.43	2/7/19
\$620,675.21	0.68%	99.32%	\$616,454.62	2/8/19
\$537,529.78	0.68%	99.32%	\$533,874.58	2/11/19
\$391,916.34	0.68%	99.32%	\$389,251.31	2/12/19
\$412,646.67	0.68%	99.32%	\$409,840.67	2/13/19
\$398,765.65	0.68%	99.32%	\$396,054.04	2/14/19

\$418,535.40	0.68%	99.32%	\$415,689.36	2/15/19
\$297,433.64	0.68%	99.32%	\$295,411.09	2/19/19
\$1,094.54	0.68%	99.32%	\$1,087.10	2/19/19
\$360,857.87	0.68%	99.32%	\$358,404.04	2/20/19
\$370,226.41	0.68%	99.32%	\$367,708.87	2/21/19
\$403,447.65	0.68%	99.32%	\$400,704.21	2/22/19
\$193,652.27	0.68%	99.32%	\$192,335.43	2/25/19
\$263,272.99	0.68%	99.32%	\$261,482.73	2/26/19
\$302,373.11	0.68%	99.32%	\$300,316.97	2/27/19
\$12,100.57	0.68%	99.32%	\$12,018.29	2/28/19
\$32,748.91	0.68%	99.32%	\$32,526.22	3/1/19
\$763,769.17	0.60%	99.40%	\$759,186.55	3/4/19
\$302,322.28	0.60%	99.40%	\$300,508.35	3/4/19
\$213,500.69	0.60%	99.40%	\$212,219.69	3/6/19
\$357,162.05	0.60%	99.40%	\$355,019.08	3/7/19
\$255,536.00	0.60%	99.40%	\$254,002.78	3/8/19
\$435,895.64	0.60%	99.40%	\$433,280.27	3/11/19
\$400,474.80	0.60%	99.40%	\$398,071.95	3/12/19
\$264,565.92	0.60%	99.40%	\$262,978.52	3/13/19
\$250,305.78	0.60%	99.40%	\$248,803.95	3/14/19

\$368,579.67	0.60%	99.40%	\$366,368.19	3/15/19
\$126,880.79	0.60%	99.40%	\$126,119.51	3/18/19
\$232,686.99	0.60%	99.40%	\$231,290.87	3/20/19
\$128,764.03	0.60%	99.40%	\$127,991.45	3/21/19
\$182,918.84	0.60%	99.40%	\$181,821.33	3/22/19
\$219,587.70	0.60%	99.40%	\$218,270.17	3/25/19
\$207,572.00	0.60%	99.40%	\$206,326.57	3/26/19
\$155,397.55	0.60%	99.40%	\$154,465.16	3/27/19
\$283,241.74	0.60%	99.40%	\$281,542.29	3/28/19
\$237,382.00	0.60%	99.40%	\$235,957.71	3/29/19
\$397,400.86	0.60%	99.40%	\$395,016.45	4/1/19
\$362,424.90	0.60%	99.40%	\$360,250.35	4/2/19
\$259,019.10	0.60%	99.40%	\$257,464.99	4/3/19
\$193,276.89	0.60%	99.40%	\$192,117.23	4/4/19
\$325,942.84	0.60%	99.40%	\$323,987.18	4/5/19
\$262,941.55	0.60%	99.40%	\$261,363.90	4/8/19
\$440,271.90	0.60%	99.40%	\$437,630.27	4/9/19
\$356,997.14	0.60%	99.40%	\$354,855.16	4/10/19
\$249,498.33	0.60%	99.40%	\$248,001.34	4/11/19
\$242,464.17	0.60%	99.40%	\$241,009.38	4/12/19

\$252,413.01	0.60%	99.40%	\$250,898.53	4/15/19
\$255,396.41	0.60%	99.40%	\$253,864.03	4/16/19
\$193,020.13	0.60%	99.40%	\$191,862.01	4/17/19
\$92,684.93	0.60%	99.40%	\$92,128.82	4/18/19
\$166,009.15	0.60%	99.40%	\$165,013.10	4/19/19
\$185,258.09	0.60%	99.40%	\$184,146.54	4/22/19
\$181,873.34	0.60%	99.40%	\$180,782.10	4/23/19
\$199,525.64	0.60%	99.40%	\$198,328.49	4/24/19
\$151,726.53	0.60%	99.40%	\$150,816.17	4/25/19
\$200,134.01	0.60%	99.40%	\$198,933.21	4/26/19
\$11,798.22	0.60%	99.40%	\$11,727.43	4/29/19
\$419,874.06	0.60%	99.40%	\$417,354.82	4/30/19
\$308,518.21	0.60%	99.40%	\$306,667.10	5/1/19
\$252,657.48	0.60%	99.40%	\$251,141.54	5/2/19
\$103,624.20	0.60%	99.40%	\$103,002.45	5/3/19
\$382,406.94	0.60%	99.40%	\$380,112.50	5/6/19
\$248,181.01	0.60%	99.40%	\$246,691.92	5/7/19
\$354,833.51	0.60%	99.40%	\$352,704.51	5/8/19
\$315,551.24	0.60%	99.40%	\$313,657.93	5/9/19
\$214,591.67	0.60%	99.40%	\$213,304.12	5/10/19

\$228,632.50	0.60%	99.40%	\$227,260.71	5/13/19
\$6,724.91	0.60%	99.40%	\$6,684.56	5/14/19
\$243,448.74	0.60%	99.40%	\$241,988.05	5/15/19
\$213,639.07	0.60%	99.40%	\$212,357.24	5/16/19
\$184,910.86	0.60%	99.40%	\$183,801.39	5/17/19
\$6,391.23	0.60%	99.40%	\$6,352.88	5/20/19
\$105,940.89	0.60%	99.40%	\$105,305.24	5/21/19
\$158,433.93	0.60%	99.40%	\$157,483.33	5/22/19
\$200,971.02	0.60%	99.40%	\$199,765.19	5/23/19
\$177,936.87	0.60%	99.40%	\$176,869.25	5/24/19
\$195,320.64	0.60%	99.40%	\$194,148.72	5/28/19
\$158,163.00	0.60%	99.40%	\$157,214.02	5/28/19
\$220,261.74	0.60%	99.40%	\$218,940.17	5/29/19
\$35,567.09	0.60%	99.40%	\$35,353.69	5/30/19
\$342,149.14	0.60%	99.40%	\$340,096.25	5/31/19
\$296,974.81	0.60%	99.40%	\$295,192.96	6/3/19
\$246,717.04	0.60%	99.40%	\$245,236.74	6/4/19
\$173,620.36	0.60%	99.40%	\$172,578.64	6/5/19
\$332,507.65	0.60%	99.40%	\$330,512.60	6/6/19
\$228,995.81	0.60%	99.40%	\$227,621.84	6/7/19

\$345,884.13	0.60%	99.40%	\$343,808.83	6/10/19
\$343,345.41	0.60%	99.40%	\$341,285.34	6/11/19
\$225,701.29	0.60%	99.40%	\$224,347.08	6/12/19
\$235,840.93	0.60%	99.40%	\$234,425.88	6/13/19
\$218,558.48	0.60%	99.40%	\$217,247.13	6/14/19
\$200,066.76	0.60%	99.40%	\$198,866.36	6/17/19
\$167,799.18	0.60%	99.40%	\$166,792.38	6/18/19
\$109,524.11	0.60%	99.40%	\$108,866.97	6/19/19
\$144,612.06	0.60%	99.40%	\$143,744.39	6/20/19
\$159,539.62	0.60%	99.40%	\$158,582.38	6/21/19
\$157,470.13	0.60%	99.40%	\$156,525.31	6/24/19
\$189,373.29	0.60%	99.40%	\$188,237.05	6/26/19
\$136,262.79	0.60%	99.40%	\$135,445.21	6/27/19
\$191,686.63	0.60%	99.40%	\$190,536.51	6/28/19
\$16,752.68	0.60%	99.40%	\$16,652.16	7/1/19
\$374,649.99	0.60%	99.40%	\$372,402.09	7/2/19
\$292,754.00	0.60%	99.40%	\$290,997.48	7/3/19
\$219,406.67	0.60%	99.40%	\$218,090.23	7/5/19
\$181,081.61	0.60%	99.40%	\$179,995.12	7/5/19
\$280,915.68	0.60%	99.40%	\$279,230.19	7/8/19

\$231,098.73	0.60%	99.40%	\$229,712.14	7/9/19
\$357,461.08	0.60%	99.40%	\$355,316.31	7/10/19
\$317,012.21	0.60%	99.40%	\$315,110.14	7/11/19
\$206,897.87	0.60%	99.40%	\$205,656.48	7/12/19
\$202,698.77	0.60%	99.40%	\$201,482.58	7/15/19
\$250,909.96	0.60%	99.40%	\$249,404.50	7/16/19
\$220,041.74	0.60%	99.40%	\$218,721.49	7/17/19
\$179,583.39	0.60%	99.40%	\$178,505.89	7/18/19
\$145,123.48	0.60%	99.40%	\$144,252.74	7/19/19
\$105,276.82	0.60%	99.40%	\$104,645.16	7/22/19
\$194,271.01	0.60%	99.40%	\$193,105.38	7/23/19
\$185,633.55	0.60%	99.40%	\$184,519.75	7/24/19
\$182,464.69	0.60%	99.40%	\$181,369.90	7/25/19
\$130,228.30	0.60%	99.40%	\$129,446.93	7/26/19
\$218,182.50	0.60%	99.40%	\$216,873.41	7/29/19
\$43,792.60	0.60%	99.40%	\$43,529.84	7/30/19
\$344,719.34	0.60%	99.40%	\$342,651.02	7/31/19
\$299,956.61	0.60%	99.40%	\$298,156.87	8/1/19
\$230,774.12	0.60%	99.40%	\$229,389.48	8/5/19
\$236,688.70	0.60%	99.40%	\$235,268.57	8/6/19

\$355,459.51	0.60%	99.40%	\$353,326.75	8/7/19
\$264,503.79	0.60%	99.40%	\$262,916.77	8/8/19
\$413,355.76	0.60%	99.40%	\$410,875.63	8/9/19
\$398,920.19	0.60%	99.40%	\$396,526.67	8/12/19
\$257,131.32	0.60%	99.40%	\$255,588.53	8/13/19
\$255,829.56	0.60%	99.40%	\$254,294.58	8/14/19
\$293,945.46	0.60%	99.40%	\$292,181.79	8/15/19
\$286,343.80	0.60%	99.40%	\$284,625.74	8/16/19
\$193,647.61	0.60%	99.40%	\$192,485.72	8/19/19
\$119,630.10	0.60%	99.40%	\$118,912.32	8/20/19
\$226,620.13	0.60%	99.40%	\$225,260.41	8/21/19
\$231,666.78	0.60%	99.40%	\$230,276.78	8/22/19
\$227,641.21	0.60%	99.40%	\$226,275.36	8/23/19
\$238,759.50	0.60%	99.40%	\$237,326.94	8/26/19
\$208,126.71	0.60%	99.40%	\$206,877.95	8/27/19
\$256,826.23	0.60%	99.40%	\$255,285.27	8/28/19
\$25,002.65	0.60%	99.40%	\$24,852.63	8/29/19
\$490,192.91	0.60%	99.40%	\$487,251.75	8/30/19
-\$4,749.03	0.60%	99.40%	-\$4,720.54	9/3/19
\$438,527.53	0.60%	99.40%	\$435,896.36	9/3/19

\$306,943.49	0.60%	99.40%	\$305,101.83	9/4/19
\$308,157.54	0.60%	99.40%	\$306,308.59	9/5/19
\$320,109.45	0.60%	99.40%	\$318,188.79	9/6/19
\$315,661.31	0.60%	99.40%	\$313,767.34	9/9/19
\$514,847.32	0.60%	99.40%	\$511,758.24	9/10/19
\$451,905.77	0.60%	99.40%	\$449,194.34	9/11/19
\$268,397.06	0.60%	99.40%	\$266,786.68	9/12/19
\$222,851.57	0.60%	99.40%	\$221,514.46	9/13/19
\$352,207.26	0.60%	99.40%	\$350,094.02	9/16/19
\$289,829.65	0.60%	99.40%	\$288,090.67	9/17/19
\$204,276.07	0.60%	99.40%	\$203,050.41	9/18/19
\$133,902.19	0.60%	99.40%	\$133,098.78	9/19/19
\$208,141.45	0.60%	99.40%	\$206,892.60	9/20/19
\$194,299.63	0.60%	99.40%	\$193,133.83	9/23/19
\$290,481.63	0.60%	99.40%	\$288,738.74	9/24/19
\$249,283.17	0.60%	99.40%	\$247,787.47	9/25/19
\$181,097.49	0.60%	99.40%	\$180,010.91	9/26/19
\$248,124.69	0.60%	99.40%	\$246,635.94	9/27/19
\$11,227.57	0.60%	99.40%	\$11,160.20	9/30/19
\$474,044.26	0.60%	99.40%	\$471,199.99	10/2/19

\$347,975.32	0.60%	99.40%	\$345,887.47	10/3/19
\$269,881.22	0.60%	99.40%	\$268,261.93	10/4/19
\$211,175.11	0.60%	99.40%	\$209,908.06	10/7/19
\$357,453.35	0.60%	99.40%	\$355,308.63	10/8/19
\$273,932.03	0.60%	99.40%	\$272,288.44	10/9/19
\$393,676.94	0.60%	99.40%	\$391,314.88	10/10/19
\$371,307.64	0.60%	99.40%	\$369,079.79	10/11/19
\$233,668.82	0.60%	99.40%	\$232,266.81	10/15/19
\$251,103.42	0.60%	99.40%	\$249,596.80	10/15/19
\$264,717.24	0.60%	99.40%	\$263,128.94	10/16/19
\$236,271.51	0.60%	99.40%	\$234,853.88	10/17/19
\$176,207.41	0.60%	99.40%	\$175,150.17	10/18/19
\$103,626.43	0.60%	99.40%	\$103,004.67	10/21/19
\$160,976.46	0.60%	99.40%	\$160,010.60	10/22/19
\$197,964.51	0.60%	99.40%	\$196,776.72	10/23/19
\$174,594.49	0.60%	99.40%	\$173,546.92	10/24/19
\$192,322.26	0.60%	99.40%	\$191,168.33	10/25/19
\$142,632.66	0.60%	99.40%	\$141,776.86	10/28/19
\$236,183.18	0.60%	99.40%	\$234,766.08	10/29/19
\$350,154.28	0.60%	99.40%	\$348,053.35	10/30/19

\$248,621.69	0.60%	99.40%	\$247,129.96	10/31/19
\$243,622.47	0.60%	99.40%	\$242,160.74	11/1/19
\$172,540.06	0.60%	99.40%	\$171,504.82	11/4/19
\$269,420.72	0.60%	99.40%	\$267,804.20	11/5/19
\$215,177.40	0.60%	99.40%	\$213,886.34	11/6/19
\$318,771.14	0.60%	99.40%	\$316,858.51	11/7/19
\$298,429.64	0.60%	99.40%	\$296,639.06	11/8/19
\$142,432.55	0.60%	99.40%	\$141,577.95	11/12/19
\$253,933.49	0.60%	99.40%	\$252,409.89	11/13/19
\$232,758.12	0.60%	99.40%	\$231,361.57	11/14/19
\$69,569.68	0.60%	99.40%	\$69,152.26	11/15/19
\$258,697.36	0.60%	99.40%	\$257,145.18	11/18/19
\$149,011.15	0.60%	99.40%	\$148,117.08	11/19/19
\$147,704.11	0.60%	99.40%	\$146,817.89	11/20/19
\$180,178.14	0.60%	99.40%	\$179,097.07	11/21/19
\$168,112.53	0.60%	99.40%	\$167,103.85	11/22/19
\$157,289.21	0.60%	99.40%	\$156,345.47	11/25/19
\$144,442.53	0.60%	99.40%	\$143,575.87	11/26/19
\$181,514.14	0.60%	99.40%	\$180,425.06	11/27/19
\$6,430.11	0.60%	99.40%	\$6,391.53	11/29/19

\$18,334.51	0.60%	99.40%	\$18,224.50	11/29/19
\$797,590.38	0.60%	99.40%	\$792,804.84	12/2/19
\$190,782.70	0.60%	99.40%	\$189,638.00	12/3/19
\$248,070.25	0.60%	99.40%	\$246,581.83	12/4/19
\$226,673.67	0.60%	99.40%	\$225,313.63	12/5/19
\$357,044.27	0.60%	99.40%	\$354,902.00	12/6/19
\$292,436.07	0.60%	99.40%	\$290,681.45	12/9/19
\$212,658.77	0.60%	99.40%	\$211,382.82	12/11/19
\$242,929.39	0.60%	99.40%	\$241,471.81	12/12/19
\$221,342.68	0.60%	99.40%	\$220,014.62	12/13/19
\$230,740.31	0.60%	99.40%	\$229,355.87	12/16/19
\$181,185.18	0.60%	99.40%	\$180,098.07	12/17/19
\$58,499.79	0.60%	99.40%	\$58,148.79	12/18/19
\$166,507.71	0.60%	99.40%	\$165,508.66	12/19/19
\$197,544.26	0.60%	99.40%	\$196,358.99	12/20/19
\$171,938.50	0.60%	99.40%	\$170,906.87	12/23/19
\$143,523.96	0.60%	99.40%	\$142,662.82	12/24/19
\$199,747.65	0.60%	99.40%	\$198,549.16	12/26/19
\$206,583.20	0.60%	99.40%	\$205,343.70	12/26/19
\$12,051.68	0.60%	99.40%	\$11,979.37	12/30/19

\$329,210.35	0.60%	99.40%	\$327,235.09	12/31/19
\$437,787.13	0.60%	99.40%	\$435,160.41	1/2/20
\$277,333.62	0.60%	99.40%	\$275,669.62	1/2/20
\$199,762.80	0.60%	99.40%	\$198,564.22	1/3/20
\$332,056.89	0.60%	99.40%	\$330,064.55	1/6/20
\$392,577.63	0.60%	99.40%	\$390,222.16	1/7/20
\$328,643.92	0.60%	99.40%	\$326,672.06	1/8/20
\$393,417.68	0.60%	99.40%	\$391,057.17	1/9/20
\$269,315.00	0.60%	99.40%	\$267,699.11	1/10/20
\$240,374.20	0.60%	99.40%	\$238,931.95	1/13/20
\$269,843.85	0.60%	99.40%	\$268,224.79	1/14/20
\$251,508.38	0.60%	99.40%	\$249,999.33	1/15/20
\$198,594.27	0.60%	99.40%	\$197,402.70	1/16/20
\$159,440.60	0.60%	99.40%	\$158,483.96	1/17/20
\$149,350.92	0.60%	99.40%	\$148,454.81	1/21/20
\$238,699.78	0.60%	99.40%	\$237,267.58	1/21/20
\$5,388.26	0.60%	99.40%	\$5,355.93	1/22/20
\$214,894.28	0.60%	99.40%	\$213,604.91	1/24/20
\$248,992.35	0.60%	99.40%	\$247,498.40	1/27/20
\$195,128.32	0.60%	99.40%	\$193,957.55	1/28/20

\$265,449.42	0.60%	99.40%	\$263,856.72	1/29/20
\$428,572.12	0.60%	99.40%	\$426,000.69	1/31/20
\$358,415.98	0.60%	99.40%	\$356,265.48	2/3/20
\$294,805.69	0.60%	99.40%	\$293,036.86	2/4/20
\$247,742.34	0.60%	99.40%	\$246,255.89	2/5/20
\$372,426.27	0.60%	99.40%	\$370,191.71	2/6/20
\$275,070.33	0.60%	99.40%	\$273,419.91	2/7/20
\$436,602.65	0.60%	99.40%	\$433,983.03	2/10/20
\$396,844.15	0.60%	99.40%	\$394,463.09	2/11/20
\$284,016.26	0.60%	99.40%	\$282,312.16	2/12/20
\$260,609.71	0.60%	99.40%	\$259,046.05	2/13/20
\$302,694.54	0.60%	99.40%	\$300,878.37	2/14/20
\$323,364.80	0.60%	99.40%	\$321,424.61	2/18/20
\$22,477.99	0.60%	99.40%	\$22,343.12	2/18/20
\$208,782.36	0.60%	99.40%	\$207,529.67	2/19/20
\$223,171.90	0.60%	99.40%	\$221,832.87	2/20/20
\$250,210.36	0.60%	99.40%	\$248,709.10	2/21/20
\$192,358.25	0.60%	99.40%	\$191,204.10	2/24/20
\$229,828.19	0.60%	99.40%	\$228,449.22	2/25/20
\$162,527.06	0.60%	99.40%	\$161,551.90	2/26/20

\$217,389.44	0.60%	99.40%	\$216,085.10	2/27/20
\$6,547.01	0.60%	99.40%	\$6,507.73	2/28/20
\$15,798.23	0.60%	99.40%	\$15,703.44	3/2/20
\$778,183.47	0.74%	99.26%	\$772,424.91	3/3/20
\$277,239.81	0.74%	99.26%	\$275,188.24	3/4/20
\$224,977.57	0.74%	99.26%	\$223,312.74	3/5/20
\$343,278.92	0.74%	99.26%	\$340,738.66	3/6/20
\$268,808.62	0.74%	99.26%	\$266,819.44	3/9/20
\$447,602.38	0.74%	99.26%	\$444,290.12	3/10/20
\$364,959.35	0.74%	99.26%	\$362,258.65	3/11/20
\$260,548.23	0.74%	99.26%	\$258,620.17	3/12/20
\$270,911.52	0.74%	99.26%	\$268,906.77	3/13/20
\$275,095.16	0.74%	99.26%	\$273,059.46	3/16/20
\$292,227.79	0.74%	99.26%	\$290,065.30	3/18/20
\$208,768.64	0.74%	99.26%	\$207,223.75	3/19/20
\$144,234.95	0.74%	99.26%	\$143,167.61	3/20/20
\$185,312.27	0.74%	99.26%	\$183,940.96	3/23/20
\$217,515.25	0.74%	99.26%	\$215,905.64	3/24/20
\$223,463.01	0.74%	99.26%	\$221,809.38	3/25/20
\$244,695.73	0.74%	99.26%	\$242,884.98	3/26/20

\$174,112.61	0.74%	99.26%	\$172,824.18	3/27/20
\$241,007.97	0.74%	99.26%	\$239,224.51	3/30/20
\$452,756.98	0.74%	99.26%	\$449,406.58	3/31/20
\$363,363.09	0.74%	99.26%	\$360,674.20	4/1/20
\$251,796.05	0.74%	99.26%	\$249,932.76	4/2/20
\$251,276.59	0.74%	99.26%	\$249,417.14	4/3/20
\$447,195.18	0.74%	99.26%	\$443,885.94	4/6/20
\$67,560.04	0.74%	99.26%	\$67,060.10	4/7/20
\$454,953.03	0.74%	99.26%	\$451,586.38	4/8/20
\$353,547.99	0.74%	99.26%	\$350,931.73	4/9/20
\$239,517.43	0.74%	99.26%	\$237,745.00	4/10/20
\$250,709.73	0.74%	99.26%	\$248,854.48	4/13/20
\$273,799.07	0.74%	99.26%	\$271,772.96	4/14/20
\$236,013.06	0.74%	99.26%	\$234,266.56	4/15/20
\$184,326.51	0.74%	99.26%	\$182,962.49	4/16/20
\$108,755.49	0.74%	99.26%	\$107,950.70	4/17/20
\$163,698.05	0.74%	99.26%	\$162,486.68	4/20/20
\$194,135.72	0.74%	99.26%	\$192,699.12	4/21/20
\$43,987.37	0.74%	99.26%	\$43,661.86	4/22/20
\$328,525.22	0.74%	99.26%	\$326,094.13	4/23/20

\$158,082.00	0.74%	99.26%	\$156,912.19	4/24/20
\$203,365.30	0.74%	99.26%	\$201,860.40	4/27/20
\$4,329.40	0.74%	99.26%	\$4,297.36	4/28/20
\$14,530.34	0.74%	99.26%	\$14,422.82	4/29/20
\$695,572.11	0.74%	99.26%	\$690,424.88	4/30/20
\$242,788.29	0.74%	99.26%	\$240,991.66	5/1/20
\$185,219.32	0.74%	99.26%	\$183,848.70	5/4/20
\$329,797.60	0.74%	99.26%	\$327,357.10	5/5/20
\$242,398.92	0.74%	99.26%	\$240,605.17	5/6/20
\$374,733.70	0.74%	99.26%	\$371,960.67	5/7/20
\$334,955.02	0.74%	99.26%	\$332,476.35	5/8/20
\$7,948.28	0.74%	99.26%	\$7,889.46	5/11/20
\$238,916.96	0.74%	99.26%	\$237,148.97	5/12/20
\$261,631.68	0.74%	99.26%	\$259,695.61	5/13/20
\$243,360.64	0.74%	99.26%	\$241,559.77	5/14/20
\$219,863.18	0.74%	99.26%	\$218,236.19	5/15/20
\$193,551.43	0.74%	99.26%	\$192,119.15	5/18/20
\$9,255.27	0.74%	99.26%	\$9,186.78	5/19/20
\$119,024.69	0.74%	99.26%	\$118,143.91	5/20/20
\$167,433.57	0.74%	99.26%	\$166,194.56	5/21/20

\$198,201.18	0.74%	99.26%	\$196,734.49	5/22/20
\$173,810.19	0.74%	99.26%	\$172,523.99	5/26/20
\$217,781.79	0.74%	99.26%	\$216,170.20	5/26/20
\$170,592.37	0.74%	99.26%	\$169,329.99	5/27/20
\$216,901.69	0.74%	99.26%	\$215,296.62	5/28/20
\$13,250.51	0.74%	99.26%	\$13,152.46	5/29/20
\$413,442.14	0.74%	99.26%	\$410,382.67	6/1/20
\$322,003.55	0.74%	99.26%	\$319,620.72	6/2/20
\$262,374.27	0.74%	99.26%	\$260,432.70	6/3/20
\$193,451.43	0.74%	99.26%	\$192,019.89	6/4/20
\$313,829.85	0.74%	99.26%	\$311,507.51	6/5/20
\$238,224.70	0.74%	99.26%	\$236,461.84	6/8/20
\$389,234.37	0.74%	99.26%	\$386,354.04	6/9/20
\$358,450.77	0.74%	99.26%	\$355,798.23	6/10/20
\$215,047.13	0.74%	99.26%	\$213,455.78	6/11/20
\$245,777.27	0.74%	99.26%	\$243,958.52	6/12/20
\$224,268.80	0.74%	99.26%	\$222,609.21	6/15/20
\$198,287.44	0.74%	99.26%	\$196,820.11	6/16/20
\$193,510.81	0.74%	99.26%	\$192,078.83	6/17/20
\$101,887.37	0.74%	99.26%	\$101,133.40	6/18/20

\$140,845.25	0.74%	99.26%	\$139,803.00	6/19/20
\$175,292.56	0.74%	99.26%	\$173,995.40	6/22/20
\$172,134.85	0.74%	99.26%	\$170,861.05	6/24/20
\$188,991.08	0.74%	99.26%	\$187,592.55	6/25/20
\$142,728.99	0.74%	99.26%	\$141,672.80	6/26/20
\$200,111.38	0.74%	99.26%	\$198,630.56	6/29/20
\$23,586.84	0.74%	99.26%	\$23,412.30	6/30/20
\$365,837.08	0.74%	99.26%	\$363,129.89	7/1/20
\$299,455.34	0.74%	99.26%	\$297,239.37	7/2/20
\$237,368.69	0.74%	99.26%	\$235,612.16	7/6/20
\$184,020.20	0.74%	99.26%	\$182,658.45	7/6/20
\$337,832.40	0.74%	99.26%	\$335,332.44	7/7/20
\$288,928.42	0.74%	99.26%	\$286,790.35	7/8/20
\$399,997.36	0.74%	99.26%	\$397,037.38	7/9/20
\$333,324.42	0.74%	99.26%	\$330,857.82	7/10/20
\$247,345.52	0.74%	99.26%	\$245,515.16	7/13/20
\$246,651.71	0.74%	99.26%	\$244,826.49	7/14/20
\$263,870.38	0.74%	99.26%	\$261,917.74	7/15/20
\$224,601.20	0.74%	99.26%	\$222,939.15	7/16/20
\$201,283.44	0.74%	99.26%	\$199,793.94	7/17/20

\$112,634.21	0.74%	99.26%	\$111,800.72	7/20/20
\$183,023.06	0.74%	99.26%	\$181,668.69	7/21/20
\$229,298.83	0.74%	99.26%	\$227,602.02	7/22/20
\$207,391.11	0.74%	99.26%	\$205,856.42	7/23/20
\$201,665.50	0.74%	99.26%	\$200,173.18	7/24/20
\$201,460.20	0.74%	99.26%	\$199,969.39	7/27/20
\$252,304.54	0.74%	99.26%	\$250,437.49	7/28/20
\$12,882.98	0.74%	99.26%	\$12,787.65	7/29/20
\$473,901.18	0.74%	99.26%	\$470,394.31	7/30/20
\$319,990.58	0.74%	99.26%	\$317,622.65	7/31/20
\$6,175.89	0.74%	99.26%	\$6,130.19	8/3/20
\$309,832.98	0.74%	99.26%	\$307,540.22	8/4/20
\$259,898.83	0.74%	99.26%	\$257,975.58	8/5/20
\$375,425.77	0.74%	99.26%	\$372,647.62	8/6/20
\$289,390.81	0.74%	99.26%	\$287,249.32	8/7/20
\$2,550.90	0.74%	99.26%	\$2,532.02	8/10/20
\$542,007.52	0.74%	99.26%	\$537,996.66	8/11/20
\$471,046.34	0.74%	99.26%	\$467,560.60	8/12/20
\$267,161.08	0.74%	99.26%	\$265,184.09	8/13/20
\$339,497.06	0.74%	99.26%	\$336,984.78	8/14/20

\$342,071.06	0.74%	99.26%	\$339,539.73	8/17/20
\$311,624.32	0.74%	99.26%	\$309,318.30	8/18/20
\$254,762.16	0.74%	99.26%	\$252,876.92	8/19/20
\$154,992.62	0.74%	99.26%	\$153,845.67	8/20/20
\$225,994.50	0.74%	99.26%	\$224,322.14	8/21/20
\$283,374.16	0.74%	99.26%	\$281,277.19	8/24/20
\$262,990.25	0.74%	99.26%	\$261,044.12	8/25/20
\$291,159.77	0.74%	99.26%	\$289,005.19	8/26/20
\$240,408.42	0.74%	99.26%	\$238,629.40	8/27/20
\$291,377.97	0.74%	99.26%	\$289,221.77	8/28/20
\$15,438.68	0.74%	99.26%	\$15,324.43	8/31/20
\$643,070.06	0.75%	99.25%	\$638,247.03	9/2/20
\$652,796.17	0.75%	99.25%	\$647,900.20	9/3/20
\$41,500.42	0.75%	99.25%	\$41,189.17	9/4/20
\$197,977.63	0.75%	99.25%	\$196,492.80	9/8/20
\$416,626.92	0.75%	99.25%	\$413,502.22	9/8/20
\$800,227.05	0.75%	99.25%	\$794,225.35	9/9/20
\$520,586.95	0.75%	99.25%	\$516,682.55	9/10/20
\$599,787.36	0.75%	99.25%	\$595,288.95	9/11/20
\$537,681.37	0.75%	99.25%	\$533,648.76	9/14/20

\$132,868.06	0.75%	99.25%	\$131,871.55	9/14/20
\$502,418.44	0.75%	99.25%	\$498,650.30	9/16/20
\$402,688.83	0.75%	99.25%	\$399,668.66	9/17/20
\$282,084.89	0.75%	99.25%	\$279,969.25	9/18/20
\$152,584.35	0.75%	99.25%	\$151,439.97	9/21/20
\$255,979.97	0.75%	99.25%	\$254,060.12	9/21/20
\$302,745.66	0.75%	99.25%	\$300,475.07	9/23/20
\$326,137.32	0.75%	99.25%	\$323,691.29	9/24/20
\$287,369.93	0.75%	99.25%	\$285,214.66	9/25/20
\$246,279.58	0.75%	99.25%	\$244,432.48	9/28/20
\$312,678.59	0.75%	99.25%	\$310,333.50	9/28/20
\$18,411.81	0.75%	99.25%	\$18,273.72	9/30/20
\$539,143.01	0.75%	99.25%	\$535,099.44	10/1/20
\$443,162.04	0.75%	99.25%	\$439,838.32	10/2/20
\$324,964.84	0.75%	99.25%	\$322,527.60	10/5/20
\$283,863.59	0.75%	99.25%	\$281,734.61	10/5/20
\$474,364.07	0.75%	99.25%	\$470,806.34	10/8/20
\$328,806.97	0.75%	99.25%	\$326,340.92	10/9/20
\$571,737.76	0.75%	99.25%	\$567,449.73	10/13/20
\$472,946.33	0.75%	99.25%	\$469,399.23	10/13/20
\$297,739.65	0.75%	99.25%	\$295,506.60	10/14/20

\$339,981.05	0.75%	99.25%	\$337,431.19	10/15/20
\$302,076.99	0.75%	99.25%	\$299,811.41	10/16/20
\$190,657.34	0.75%	99.25%	\$189,227.41	10/19/20
\$333,168.96	0.75%	99.25%	\$330,670.19	10/19/20
\$146,990.54	0.75%	99.25%	\$145,888.11	10/21/20
\$223,269.63	0.75%	99.25%	\$221,595.11	10/22/20
\$229,573.14	0.75%	99.25%	\$227,851.34	10/23/20
\$227,574.00	0.75%	99.25%	\$225,867.20	10/26/20
\$253,705.53	0.75%	99.25%	\$251,802.74	10/26/20
\$202,482.69	0.75%	99.25%	\$200,964.07	10/28/20
\$281,269.86	0.75%	99.25%	\$279,160.34	10/29/20
\$15,373.56	0.75%	99.25%	\$15,258.26	10/30/20
\$481,633.49	0.75%	99.25%	\$478,021.24	11/2/20
\$394,852.55	0.75%	99.25%	\$391,891.16	11/2/20
\$284,943.17	0.75%	99.25%	\$282,806.10	11/4/20
\$241,345.31	0.75%	99.25%	\$239,535.22	11/5/20
\$352,451.00	0.75%	99.25%	\$349,807.62	11/6/20
\$287,620.93	0.75%	99.25%	\$285,463.77	11/9/20
\$359,632.95	0.75%	99.25%	\$356,935.70	11/9/20
\$492,301.77	0.75%	99.25%	\$488,609.51	11/12/20
\$279,807.47	0.75%	99.25%	\$277,708.91	11/13/20

\$320,022.93	0.75%	99.25%	\$317,622.76	11/16/20
\$246,516.95	0.75%	99.25%	\$244,668.07	11/16/20
\$256,885.55	0.75%	99.25%	\$254,958.91	11/18/20
\$239,847.66	0.75%	99.25%	\$238,048.80	11/19/20
\$129,280.95	0.75%	99.25%	\$128,311.34	11/20/20
\$193,437.99	0.75%	99.25%	\$191,987.21	11/23/20
\$216,147.34	0.75%	99.25%	\$214,526.23	11/23/20
\$212,995.13	0.75%	99.25%	\$211,397.67	11/25/20
\$264,526.31	0.75%	99.25%	\$262,542.36	11/27/20
\$185,191.63	0.75%	99.25%	\$183,802.69	11/27/20
\$251,898.10	0.75%	99.25%	\$250,008.86	11/30/20
\$12,910.28	0.75%	99.25%	\$12,813.45	11/30/20
\$840,074.41	0.75%	99.25%	\$833,773.85	12/2/20
\$286,402.49	0.75%	99.25%	\$284,254.47	12/3/20
\$210,439.90	0.75%	99.25%	\$208,861.60	12/4/20
\$356,938.43	0.75%	99.25%	\$354,261.39	12/7/20
\$279,827.18	0.75%	99.25%	\$277,728.48	12/7/20
\$450,447.92	0.75%	99.25%	\$447,069.56	12/9/20
\$367,672.04	0.75%	99.25%	\$364,914.50	12/10/20
\$277,463.65	0.75%	99.25%	\$275,382.67	12/14/20
\$249,897.14	0.75%	99.25%	\$248,022.91	12/14/20
\$245,161.83	0.75%	99.25%	\$243,323.12	12/16/20

\$266,943.58	0.75%	99.25%	\$264,941.50	12/17/20
\$237,826.73	0.75%	99.25%	\$236,043.03	12/18/20
\$150,697.41	0.75%	99.25%	\$149,567.18	12/21/20
\$160,413.59	0.75%	99.25%	\$159,210.49	12/21/20
\$257,639.10	0.75%	99.25%	\$255,706.81	12/23/20
\$214,534.39	0.75%	99.25%	\$212,925.38	12/24/20
\$256,928.82	0.75%	99.25%	\$255,001.85	12/28/20
\$9,230.42	0.75%	99.25%	\$9,161.19	12/28/20
\$308,651.30	0.75%	99.25%	\$306,336.42	12/30/20
\$198,287.90	0.75%	99.25%	\$196,800.74	12/31/20
\$501,589.14	0.75%	99.25%	\$497,827.22	1/4/21
\$436,328.82	0.75%	99.25%	\$433,056.35	1/4/21
\$242,622.87	0.75%	99.25%	\$240,803.20	1/4/21
\$151,519.53	0.75%	99.25%	\$150,383.13	1/6/21
\$423,205.08 ed on capital suba	0.75% account ret	99.25% urned to PSNF	\$420,031.04 \$0.28	1/7/21 1/8/21
\$438,473.75	0.75%	99.25%	\$435,185.20	1/8/21
\$563,835.01	0.75%	99.25%	\$559,606.25	1/11/21
\$416,970.67	0.75%	99.25%	\$413,843.39	1/11/21
\$286,586.51	0.75%	99.25%	\$284,437.11	1/13/21
\$377,021.79	0.75%	99.25%	\$374,194.13	1/14/21
\$447,579.21	0.75%	99.25%	\$444,222.37	1/15/21

\$61,007.14	0.75%	99.25%	\$60,549.59	1/18/21
\$306,534.95	0.75%	99.25%	\$304,235.94	1/18/21
\$153,915.47	0.75%	99.25%	\$152,761.10	1/20/21
\$261,796.26	0.75%	99.25%	\$259,832.79	1/21/21
\$269,615.84	0.75%	99.25%	\$267,593.72	1/22/21
\$9,282.51	0.75%	99.25%	\$9,212.89	1/25/21
\$291,421.91	0.75%	99.25%	\$289,236.25	1/27/21
\$322,252.94	0.75%	99.25%	\$319,836.04	1/28/21
\$226,166.86	0.75%	99.25%	\$224,470.61	1/29/21
\$292,749.22	0.75%	99.25%	\$290,553.60	2/1/21
\$403,010.42	0.75%	99.25%	\$399,987.84	2/3/21
\$401,785.36	0.75%	99.25%	\$398,771.97	2/4/21
\$475,114.16	0.75%	99.25%	\$471,550.80	2/5/21
\$417,292.83	0.75%	99.25%	\$414,163.13	2/8/21
\$469,418.45	0.75%	99.25%	\$465,897.81	2/8/21
\$465,837.25	0.75%	99.25%	\$462,343.47	2/10/21
\$481,355.22	0.75%	99.25%	\$477,745.06	2/11/21
\$490,576.67	0.75%	99.25%	\$486,897.34	2/12/21
\$370,084.68	0.75%	99.25%	\$367,309.04	2/16/21
\$490,571.97	0.75%	99.25%	\$486,892.68	2/16/21
\$1,337.63	0.75%	99.25%	\$1,327.60	2/17/21
\$460,559.71	0.75%	99.25%	\$457,105.51	2/18/21

\$296,956.36	0.75%	99.25%	\$294,729.19	2/19/21
\$159,718.36	0.75%	99.25%	\$158,520.47	2/22/21
\$243,183.14	0.75%	99.25%	\$241,359.27	2/22/21
\$296,641.09	0.75%	99.25%	\$294,416.28	2/24/21
\$257,847.50	0.75%	99.25%	\$255,913.64	2/25/21
\$288,253.52	0.75%	99.25%	\$286,091.62	2/26/21
\$218,813.23	0.75%	99.25%	\$217,172.13	3/1/21
\$271,511.31	0.75%	99.25%	\$269,474.98	3/1/21
\$526,884.55	0.49%	99.51%	\$524,302.82	3/3/21
\$77,720.85	0.49%	99.51%	\$77,340.02	3/4/21
\$296,274.91	0.49%	99.51%	\$294,823.16	3/5/21
\$179,570.27	0.49%	99.51%	\$178,690.38	3/8/21
\$294,035.81	0.49%	99.51%	\$292,595.03	3/8/21
\$234,106.99	0.49%	99.51%	\$232,959.87	3/10/21
\$362,921.79	0.49%	99.51%	\$361,143.47	3/11/21
\$319,088.62	0.49%	99.51%	\$317,525.09	3/12/21
\$218,101.42	0.49%	99.51%	\$217,032.72	3/15/21
\$245,548.34	0.49%	99.51%	\$244,345.15	3/15/21
\$177,545.74	0.49%	99.51%	\$176,675.77	3/18/21
\$281,465.54	0.49%	99.51%	\$280,086.36	3/19/21
\$213,428.47	0.49%	99.51%	\$212,382.67	3/22/21
\$102,400.60	0.49%	99.51%	\$101,898.84	3/22/21
\$175,664.09	0.49%	99.51%	\$174,803.34	3/24/21
\$194,024.89	0.49%	99.51%	\$193,074.17	3/25/21
\$177,337.29	0.49%	99.51%	\$176,468.34	3/26/21
\$206,613.77	0.49%	99.51%	\$205,601.36	3/29/21
\$225,012.57	0.49%	99.51%	\$223,910.01	3/29/21

\$154,181.82	0.49%	99.51%	\$153,426.33	3/31/21
\$4,166.76	0.49%	99.51%	\$4,146.34	4/1/21
\$344,249.53	0.49%	99.51%	\$342,562.71	4/2/21
\$333,240.45	0.49%	99.51%	\$331,607.57	4/5/21
\$252,796.97	0.49%	99.51%	\$251,558.26	4/5/21
\$207,525.36	0.49%	99.51%	\$206,508.49	4/7/21
\$374,459.07	0.49%	99.51%	\$372,624.22	4/8/21
\$148,452.91	0.49%	99.51%	\$147,725.49	4/9/21
\$469,814.60	0.49%	99.51%	\$467,512.51	4/12/21
\$330,110.23	0.49%	99.51%	\$328,492.69	4/12/21
\$241,471.61	0.49%	99.51%	\$240,288.40	4/14/21
\$258,358.19	0.49%	99.51%	\$257,092.23	4/15/21
\$220,424.82	0.49%	99.51%	\$219,344.74	4/16/21
\$183,458.84	0.49%	99.51%	\$182,559.89	4/19/21
\$182,916.76	0.49%	99.51%	\$182,020.47	4/19/21
\$103,263.63	0.49%	99.51%	\$102,757.64	4/21/21
\$157,017.53	0.49%	99.51%	\$156,248.14	4/22/21
\$176,610.63	0.49%	99.51%	\$175,745.24	4/23/21
\$158,189.92	0.49%	99.51%	\$157,414.79	4/26/21
\$185,936.55	0.49%	99.51%	\$185,025.46	4/26/21
\$113,048.90	0.49%	99.51%	\$112,494.96	4/28/21
\$222,499.89	0.49%	99.51%	\$221,409.64	4/29/21
\$12,553.62	0.49%	99.51%	\$12,492.11	4/30/21
\$342,090.53	0.49%	99.51%	\$340,414.29	5/3/21
\$2,977.93	0.49%	99.51%	\$2,963.34	5/3/21
\$302,641.23	0.49%	99.51%	\$301,158.29	5/5/21
\$236,637.31	0.49%	99.51%	\$235,477.79	5/6/21
\$162,607.99	0.49%	99.51%	\$161,811.21	5/7/21

\$249,770.48	0.49%	99.51%	\$248,546.60	5/10/21
\$210,840.77	0.49%	99.51%	\$209,807.65	5/10/21
\$336,229.90	0.49%	99.51%	\$334,582.37	5/12/21
\$306,772.34	0.49%	99.51%	\$305,269.16	5/13/21
\$212,775.51	0.49%	99.51%	\$211,732.91	5/14/21
\$212,192.32	0.49%	99.51%	\$211,152.58	5/17/21
\$205,053.16	0.49%	99.51%	\$204,048.40	5/17/21
\$5,118.58	0.49%	99.51%	\$5,093.50	5/19/21
\$192,979.17	0.49%	99.51%	\$192,033.57	5/20/21
\$180,200.09	0.49%	99.51%	\$179,317.11	5/21/21
\$88,440.24	0.49%	99.51%	\$88,006.88	5/24/21
\$133,278.49	0.49%	99.51%	\$132,625.43	5/24/21
\$185,138.49	0.49%	99.51%	\$184,231.31	5/26/21
\$158,746.65	0.49%	99.51%	\$157,968.79	5/27/21
\$583,514.94	0.49%	99.51%	\$580,655.72	5/28/21
\$128,528.52	0.49%	99.51%	\$127,898.73	6/1/21
\$191,250.80	0.49%	99.51%	\$190,313.67	6/1/21
\$352,332.61	0.49%	99.51%	\$350,606.18	6/2/21
\$247,456.98	0.49%	99.51%	\$246,244.44	6/3/21
\$190,598.31	0.49%	99.51%	\$189,664.38	6/4/21
\$149,130.31	0.49%	99.51%	\$148,399.57	6/7/21
\$235,875.10	0.49%	99.51%	\$234,719.31	6/7/21
\$210,666.36	0.49%	99.51%	\$209,634.09	6/9/21
\$286,234.69	0.49%	99.51%	\$284,832.14	6/10/21
\$263,234.72	0.49%	99.51%	\$261,944.87	6/11/21
\$174,886.92	0.49%	99.51%	\$174,029.97	6/14/21
\$198,699.54	0.49%	99.51%	\$197,725.91	6/14/21

\$206,062.22	0.49%	99.51%	\$205,052.52	6/16/21	
\$161,892.34	0.49%	99.51%	\$161,099.07	6/17/21	
\$148,413.69	0.49%	99.51%	\$147,686.46	6/18/21	
\$83,516.79	0.49%	99.51%	\$83,107.56	6/21/21	
\$118,373.83	0.49%	99.51%	\$117,793.80	6/21/21	
\$175,135.50	0.49%	99.51%	\$174,277.34	6/23/21	
\$179,909.20	0.49%	99.51%	\$179,027.64	6/24/21	
\$84,385.24	0.49%	99.51%	\$83,971.75	6/25/21	
\$104,052.03	0.49%	99.51%	\$103,542.18	6/28/21	
\$171,905.68	0.49%	99.51%	\$171,063.34	6/28/21	
\$18,314.55	0.49%	99.51%	\$18,224.81	7/1/21	
\$309,943.88	0.49%	99.51%	\$308,425.15	7/2/21	
\$272,688.88	0.49%	99.51%	\$271,352.70	7/6/21	
\$202,115.48	0.49%	99.51%	\$201,125.11	7/6/21	
\$185,340.68	0.49%	99.51%	\$184,432.51	7/7/21	
\$321,297.58	0.49%	99.51%	\$319,723.22	7/8/21	
\$217,568.61	0.49%	99.51%	\$216,502.52	7/9/21	
\$349,677.19	0.49%	99.51%	\$347,963.77	7/12/21	
\$312,082.37	0.49%	99.51%	\$310,553.17	7/12/21	
\$224,142.34	0.49%	99.51%	\$223,044.04	7/14/21	
\$243,528.36	0.49%	99.51%	\$242,335.07	7/15/21	
\$221,782.59	0.49%	99.51%	\$220,695.86	7/16/21	
\$210,522.17	0.49%	99.51%	\$209,490.61	7/19/21	
\$181,546.55	0.49%	99.51%	\$180,656.97	7/19/21	
\$116,362.15	0.49%	99.51%	\$115,791.98	7/21/21	
\$171,468.28	0.49%	99.51%	\$170,628.09	7/22/21	
\$188,415.74	0.49%	99.51%	\$187,492.50	7/23/21	
\$171,554.69	0.49%	99.51%	\$170,714.07	7/26/21	
\$191,762.02	0.49%	99.51%	\$190,822.39	7/26/21	

\$169,983.68	0.49%	99.51%	\$169,150.76	7/28/21	
\$231,937.23	0.49%	99.51%	\$230,800.74	7/29/21	
\$9,228.56	0.49%	99.51%	\$9,183.34	7/30/21	
\$377,995.35	0.49%	99.51%	\$376,143.17	8/2/21	
\$356,260.74	0.49%	99.51%	\$354,515.06	8/2/21	
\$265,338.36	0.49%	99.51%	\$264,038.20	8/5/21	
\$223,916.07	0.49%	99.51%	\$222,818.88	8/6/21	
\$331,907.54	0.49%	99.51%	\$330,281.19	8/9/21	
\$245,597.28	0.49%	99.51%	\$244,393.85	8/9/21	
\$419,827.83	0.49%	99.51%	\$417,770.67	8/11/21	
\$367,898.71	0.49%	99.51%	\$366,096.01	8/12/21	
\$228,712.19	0.49%	99.51%	\$227,591.50	8/13/21	
\$226,144.48	0.49%	99.51%	\$225,036.37	8/16/21	
\$269,624.56	0.49%	99.51%	\$268,303.40	8/16/21	
\$237,836.59	0.49%	99.51%	\$236,671.19	8/18/21	
\$228,961.88	0.49%	99.51%	\$227,839.97	8/19/21	
\$107,404.47	0.49%	99.51%	\$106,878.19	8/20/21	
\$179,801.37	0.49%	99.51%	\$178,920.34	8/23/21	
\$198,905.54	0.49%	99.51%	\$197,930.90	8/23/21	
\$201,368.14	0.49%	99.51%	\$200,381.44	8/25/21	
\$224,595.69	0.49%	99.51%	\$223,495.17	8/26/21	
\$148,155.97	0.49%	99.51%	\$147,430.01	8/27/21	
\$235,716.14	0.49%	99.51%	\$234,561.13	8/30/21	
\$3,380.54	0.49%	99.51%	\$3,363.98	8/30/21	
\$418,732.59	0.49%	99.51%	\$416,680.80	9/1/21	
\$339,105.49	0.49%	99.51%	\$337,443.87	9/2/21	
\$240,320.99	0.49%	99.51%	\$239,143.42	9/3/21	
\$203,733.83	0.49%	99.51%	\$202,735.53	9/7/21	
\$320,476.21	0.49%	99.51%	\$318,905.88	9/7/21	

\$256,448.18	0.49%	99.51%	\$255,191.58	9/8/21
\$379,159.71	0.49%	99.51%	\$377,301.83	9/9/21
\$337,975.13	0.49%	99.51%	\$336,319.05	9/10/21
\$285,672.37	0.49%	99.51%	\$284,272.58	9/13/21
\$227,371.72	0.49%	99.51%	\$226,257.60	9/13/21
\$16,526.41	0.49%	99.51%	\$16,445.43	9/15/21
\$250,209.30	0.49%	99.51%	\$248,983.27	9/16/21
\$275,066.08	0.49%	99.51%	\$273,718.26	9/17/21
\$205,083.27	0.49%	99.51%	\$204,078.36	9/20/21
\$87,146.14	0.49%	99.51%	\$86,719.12	9/20/21
\$184,607.09	0.49%	99.51%	\$183,702.52	9/22/21
\$225,688.91	0.49%	99.51%	\$224,583.03	9/23/21
\$199,444.76	0.49%	99.51%	\$198,467.48	9/24/21
\$171,905.60	0.49%	99.51%	\$171,063.26	9/27/21
\$178,504.22	0.49%	99.51%	\$177,629.55	9/27/21
\$249,748.06	0.49%	99.51%	\$248,524.29	9/29/21
\$10,732.98	0.49%	99.51%	\$10,680.39	9/30/21
\$445,879.44	0.49%	99.51%	\$443,694.63	10/1/21
\$354,845.53	0.49%	99.51%	\$353,106.79	10/4/21
\$278,232.27	0.49%	99.51%	\$276,868.93	10/4/21
\$246,278.40	0.49%	99.51%	\$245,071.64	10/7/21
\$379,778.01	0.49%	99.51%	\$377,917.10	10/8/21
\$272,764.26	0.49%	99.51%	\$271,427.72	10/12/21
\$400,787.62	0.49%	99.51%	\$398,823.76	10/12/21
\$430,810.94	0.49%	99.51%	\$428,699.97	10/13/21
\$264,361.83	0.49%	99.51%	\$263,066.46	10/14/21
\$281,036.71	0.49%	99.51%	\$279,659.63	10/15/21
\$237,560.92	0.49%	99.51%	\$236,396.87	10/18/21
\$227,975.40	0.49%	99.51%	\$226,858.32	10/18/21

-\$43,106.86	0.49%	99.51%	-\$42,895.64	10/20/21
\$117,992.58	0.49%	99.51%	\$117,414.42	10/21/21
\$147,136.37	0.49%	99.51%	\$146,415.40	10/22/21
\$267,609.27	0.49%	99.51%	\$266,297.98	10/25/21
\$189,062.69	0.49%	99.51%	\$188,136.28	10/25/21
\$102,193.85	0.49%	99.51%	\$101,693.10	10/27/21
\$154,706.82	0.49%	99.51%	\$153,948.76	10/28/21
\$199,097.65	0.49%	99.51%	\$198,122.07	10/29/21
-\$141,111.61	0.49%	99.51%	-\$140,420.16	11/1/21
\$636,996.92	0.49%	99.51%	\$633,875.64	11/1/21
\$221,563.81	0.49%	99.51%	\$220,478.15	11/3/21
\$172,025.21	0.49%	99.51%	\$171,182.29	11/4/21
\$259,957.81	0.49%	99.51%	\$258,684.02	11/5/21
\$200,536.43	0.49%	99.51%	\$199,553.80	11/8/21
\$289,159.46	0.49%	99.51%	\$287,742.58	11/8/21
\$279,782.88	0.49%	99.51%	\$278,411.94	11/12/21
\$211,997.75	0.49%	99.51%	\$210,958.96	11/12/21
\$206,791.36	0.49%	99.51%	\$205,778.08	11/15/21
\$162,666.96	0.49%	99.51%	\$161,869.89	11/15/21
\$175,080.92	0.49%	99.51%	\$174,223.02	11/17/21
\$203,693.70	0.49%	99.51%	\$202,695.60	11/18/21
\$103,615.69	0.49%	99.51%	\$103,107.97	11/19/21
\$130,227.15	0.49%	99.51%	\$129,589.04	11/22/21
\$155,460.65	0.49%	99.51%	\$154,698.89	11/22/21
\$148,963.05	0.49%	99.51%	\$148,233.13	11/24/21
\$146,865.34	0.49%	99.51%	\$146,145.70	11/26/21
\$107,745.22	0.49%	99.51%	\$107,217.27	11/26/21
\$187,216.10	0.49%	99.51%	\$186,298.74	11/29/21
\$3,123.96	0.49%	99.51%	\$3,108.65	11/29/21

				i
\$615,032.33	0.49%	99.51%	\$612,018.67	12/1/21
\$195,519.27	0.49%	99.51%	\$194,561.23	12/2/21
\$160,004.57	0.49%	99.51%	\$159,220.55	12/3/21
\$246,808.90	0.49%	99.51%	\$245,599.54	12/6/21
\$193,658.33	0.49%	99.51%	\$192,709.40	12/6/21
\$337,301.66	0.49%	99.51%	\$335,648.88	12/8/21
\$270,045.57	0.49%	99.51%	\$268,722.35	12/9/21
\$183,552.11	0.49%	99.51%	\$182,652.70	12/10/21
\$204,438.30	0.49%	99.51%	\$203,436.55	12/13/21
\$201,341.02	0.49%	99.51%	\$200,354.45	12/15/21
\$191,042.36	0.49%	99.51%	\$190,106.25	12/16/21
\$149,461.57	0.49%	99.51%	\$148,729.21	12/17/21
\$102,178.80	0.49%	99.51%	\$101,678.12	12/20/21
\$128,054.84	0.49%	99.51%	\$127,427.37	12/20/21
\$172,159.19	0.49%	99.51%	\$171,315.61	12/22/21
\$144,692.46	0.49%	99.51%	\$143,983.47	12/23/21
\$169,149.85	0.49%	99.51%	\$168,321.02	12/27/21
\$4,861.07	0.49%	99.51%	\$4,837.25	12/27/21
\$149,013.71	0.49%	99.51%	\$148,283.54	12/29/21
\$214,256.55	0.49%	99.51%	\$213,206.69	12/30/21
\$374,809.34	0.49%	99.51%	\$372,972.77	1/3/22
\$302,710.01	0.49%	99.51%	\$301,226.73	1/3/22
\$225,094.90	0.49%	99.51%	\$223,991.93	1/3/22
\$198,328.66	0.49%	99.51%	\$197,356.85	1/5/22
\$309,607.27	0.49%	99.51%	\$308,090.19	1/6/22
\$244,360.70	0.49%	99.51%	\$243,163.33	1/7/22
\$356,006.22	0.49%	99.51%	\$354,261.79	1/10/22
\$317,783.12	0.49%	99.51%	\$316,225.98	1/10/22
\$244,347.84	0.49%	99.51%	\$243,150.54	1/12/22

\$256,137.47	0.49%	99.51%	\$254,882.40	1/13/22
\$223,995.17	0.49%	99.51%	\$222,897.59	1/14/22
\$199,587.53	0.49%	99.51%	\$198,609.55	1/18/22
\$184,395.72	0.49%	99.51%	\$183,492.18	1/18/22
\$124,378.85	0.49%	99.51%	\$123,769.39	1/19/22
\$165,759.82	0.49%	99.51%	\$164,947.60	1/20/22
\$185,829.86	0.49%	99.51%	\$184,919.29	1/21/22
\$4,718.76	0.49%	99.51%	\$4,695.64	1/24/22
\$1.08	0.49%	99.51%	\$1.07	1/24/22
\$189,757.18	0.49%	99.51%	\$188,827.37	1/26/22
\$227,263.75	0.49%	99.51%	\$226,150.16	1/27/22
\$157,708.75	0.49%	99.51%	\$156,935.98	1/28/22
\$209,749.43	0.49%	99.51%	\$208,721.66	1/31/22
\$12,155.65	0.49%	99.51%	\$12,096.09	1/31/22
\$415,098.85	0.49%	99.51%	\$413,064.87	2/2/22
\$345,183.01	0.49%	99.51%	\$343,491.61	2/3/22
\$268,866.14	0.49%	99.51%	\$267,548.70	2/4/22
\$323,859.90	0.49%	99.51%	\$322,272.99	2/7/22
\$161,760.21	0.49%	99.51%	\$160,967.58	2/7/22
\$295,534.99	0.49%	99.51%	\$294,086.87	2/9/22
\$415,003.96	0.49%	99.51%	\$412,970.44	2/10/22
\$393,926.30	0.49%	99.51%	\$391,996.06	2/11/22
\$295,152.82	0.49%	99.51%	\$293,706.57	2/14/22
\$295,923.54	0.49%	99.51%	\$294,473.51	2/14/22
\$392,046.53	0.49%	99.51%	\$390,125.50	2/17/22
\$214,638.23	0.49%	99.51%	\$213,586.50	2/18/22
\$133,656.25	0.49%	99.51%	\$133,001.33	2/22/22
\$176,944.48	0.49%	99.51%	\$176,077.45	2/22/22
\$213,182.70	0.49%	99.51%	\$212,138.10	2/23/22

¢106 046 00	0.400/	00 540/	¢10E 004 67	2/24/22
\$196,846.22	0.49%	99.51%	\$195,881.67	2/24/22
\$281,368.73	0.49%	99.51%	\$279,990.02	2/25/22
\$127,308.05	0.49%	99.51%	\$126,684.24	2/28/22
\$120,170.00	0.49%	99.51%	\$119,581.17	2/28/22
\$18,290.84	0.49%	99.51%	\$18,201.21	3/2/22
\$466,818.88	0.73%	99.27%	\$463,411.10	3/2/22
\$513,096.21	0.73%	99.27%	\$509,350.61	3/3/22
\$362,482.46	0.73%	99.27%	\$359,836.34	3/4/22
\$101,163.12	0.73%	99.27%	\$100,424.63	3/7/22
\$424,943.79	0.73%	99.27%	\$421,841.70	3/8/22
\$344,763.60	0.73%	99.27%	\$342,246.83	3/9/22
\$410,901.73	0.73%	99.27%	\$407,902.15	3/10/22
\$406,227.99	0.73%	99.27%	\$403,262.53	3/11/22
\$296,223.57	0.73%	99.27%	\$294,061.14	3/14/22
\$303,847.92	0.73%	99.27%	\$301,629.83	3/15/22
\$281,635.84	0.73%	99.27%	\$279,579.90	3/16/22
\$255,033.23	0.73%	99.27%	\$253,171.49	3/17/22
\$225,516.01	0.73%	99.27%	\$223,869.74	3/18/22
\$150,297.91	0.73%	99.27%	\$149,200.74	3/21/22
\$238,141.11	0.73%	99.27%	\$236,402.68	3/23/22
\$300,901.30	0.73%	99.27%	\$298,704.72	3/24/22
\$329,179.37	0.73%	99.27%	\$326,776.36	3/25/22
\$33,176.32	0.73%	99.27%	\$32,934.13	3/28/22

\$303,664.14	0.73%	99.27%	\$301,447.39	3/29/22
\$237,375.61	0.73%	99.27%	\$235,642.77	3/30/22
\$351,998.52	0.73%	99.27%	\$349,428.93	3/31/22
\$354,188.49	0.73%	99.27%	\$351,602.91	4/1/22
\$283,755.37	0.73%	99.27%	\$281,683.96	4/4/22
\$250,319.16	0.73%	99.27%	\$248,491.83	4/5/22
\$373,333.78	0.73%	99.27%	\$370,608.44	4/6/22
\$247,723.36	0.73%	99.27%	\$245,914.98	4/7/22
\$431,119.57	0.73%	99.27%	\$427,972.40	4/8/22
\$367,080.20	0.73%	99.27%	\$364,400.51	4/11/22
\$271,181.98	0.73%	99.27%	\$269,202.35	4/12/22
\$245,630.14	0.73%	99.27%	\$243,837.04	4/13/22
\$296,012.83	0.73%	99.27%	\$293,851.94	4/14/22
\$253,401.01	0.73%	99.27%	\$251,551.18	4/15/22
\$210,469.45	0.73%	99.27%	\$208,933.02	4/18/22
\$133,852.93	0.73%	99.27%	\$132,875.80	4/19/22
\$142,374.94	0.73%	99.27%	\$141,335.60	4/20/22
\$201,876.30	0.73%	99.27%	\$200,402.60	4/21/22
\$180,760.80	0.73%	99.27%	\$179,441.25	4/22/22
\$214,880.47	0.73%	99.27%	\$213,311.84	4/25/22
\$154,091.81	0.73%	99.27%	\$152,966.94	4/26/22
\$215,629.47	0.73%	99.27%	\$214,055.37	4/27/22
\$4,714.04	0.73%	99.27%	\$4,679.63	4/28/22

\$12,861.04	0.73%	99.27%	\$12,767.15	4/29/22
\$731,983.46	0.73%	99.27%	\$726,639.98	5/2/22
\$264,411.26	0.73%	99.27%	\$262,481.06	5/3/22
\$195,910.57	0.73%	99.27%	\$194,480.42	5/4/22
\$319,668.71	0.73%	99.27%	\$317,335.13	5/5/22
\$265,528.97	0.73%	99.27%	\$263,590.61	5/6/22
\$348,249.67	0.73%	99.27%	\$345,707.45	5/9/22
\$346,507.69	0.73%	99.27%	\$343,978.18	5/10/22
\$232,005.38	0.73%	99.27%	\$230,311.74	5/11/22
\$240,847.59	0.73%	99.27%	\$239,089.40	5/12/22
\$216,480.19	0.73%	99.27%	\$214,899.88	5/13/22
\$7,490.39	0.73%	99.27%	\$7,435.71	5/16/22
\$40,971.06	0.73%	99.27%	\$40,671.97	5/17/22
\$190,823.89	0.73%	99.27%	\$189,430.88	5/18/22
\$218,677.48	0.73%	99.27%	\$217,081.13	5/19/22
\$114,606.11	0.73%	99.27%	\$113,769.49	5/20/22
\$165,862.81	0.73%	99.27%	\$164,652.01	5/23/22
\$221,936.58	0.73%	99.27%	\$220,316.44	5/24/22
\$253,678.21	0.73%	99.27%	\$251,826.36	5/25/22
\$154,551.90	0.73%	99.27%	\$153,423.67	5/26/22
\$158,611.91	0.73%	99.27%	\$157,454.04	5/27/22
\$213,883.41	0.73%	99.27%	\$212,322.06	5/31/22
\$24,944.51	0.73%	99.27%	\$24,762.42	5/31/22
\$406,744.23	0.73%	99.27%	\$403,775.00	6/1/22
\$322,846.43	0.73%	99.27%	\$320,489.65	6/2/22
\$240,674.50	0.73%	99.27%	\$238,917.58	6/3/22

\$191,204.05	0.73%	99.27%	\$189,808.26	6/6/22
\$327,418.21	0.73%	99.27%	\$325,028.06	6/7/22
\$263,463.54	0.73%	99.27%	\$261,540.26	6/8/22
\$387,045.73	0.73%	99.27%	\$384,220.30	6/9/22
\$329,827.04	0.73%	99.27%	\$327,419.30	6/10/22
\$252,416.14	0.73%	99.27%	\$250,573.50	6/13/22
\$237,125.67	0.73%	99.27%	\$235,394.65	6/14/22
\$254,674.14	0.73%	99.27%	\$252,815.02	6/15/22
\$194,840.69	0.73%	99.27%	\$193,418.35	6/16/22
\$184,416.52	0.73%	99.27%	\$183,070.28	6/17/22
\$105,165.96	0.73%	99.27%	\$104,398.25	6/20/22
\$161,092.23	0.73%	99.27%	\$159,916.26	6/21/22
\$184,037.94	0.73%	99.27%	\$182,694.46	6/22/22
\$167,840.38	0.73%	99.27%	\$166,615.15	6/23/22
\$187,010.33	0.73%	99.27%	\$185,645.15	6/24/22
\$142,264.22	0.73%	99.27%	\$141,225.69	6/27/22
\$236,507.02	0.73%	99.27%	\$234,780.52	6/29/22

\$4,766,508.11

remittances for the period	\$4,891,660.03
Remittance shortfall	<u>\$0.00</u>
Total remittances per monthly servicer cer	\$4,891,660.03
Cumulative remittances this period	\$25,743,904.95

Cumulative this Remittance Perioc		Cumulativ	e to Date
Kwh Billed	Remittance (net of chargeoff)	Kwh Billed	Remittance (net of chargeoff)
39,792,946	\$416,741.50	39,792,946	\$416,741.50
58,293,492	\$582,925.27	58,293,492	\$582,925.27
97,290,005	\$1,068,917.47	97,290,005	\$1,068,917.47
139,880,139	\$1,482,890.35	139,880,139	\$1,482,890.35
167,548,834	\$1,825,776.98	167,548,834	\$1,825,776.98
193,941,628	\$2,038,388.13	193,941,628	\$2,038,388.13
225,513,693	\$2,363,291.87	225,513,693	\$2,363,291.87
251,379,014	\$2,639,344.96	251,379,014	\$2,639,344.96
270,089,081	\$2,833,499.96	270,089,081	\$2,833,499.96
283,575,904	\$2,970,783.40	283,575,904	\$2,970,783.40
298,675,184	\$3,152,853.48	298,675,184	\$3,152,853.48
322,426,506	\$3,390,615.28	322,426,506	\$3,390,615.28
340,474,236	\$3,603,551.08	340,474,236	\$3,603,551.08
362,314,055	\$3,862,442.91	362,314,055	\$3,862,442.91

1	I		ı
377,051,371	\$4,052,687.11	377,051,371	\$4,052,687.11
393,114,602	\$4,232,337.83	393,114,602	\$4,232,337.83
397,047,202	\$4,264,688.81	397,047,202	\$4,264,688.81
450,273,785	\$4,764,856.82	450,273,785	\$4,764,856.82
501,738,985	\$5,288,560.96	501,738,985	\$5,288,560.96
531,918,501	\$5,639,463.88	531,918,501	\$5,639,463.88
556,848,636	\$5,885,078.28	556,848,636	\$5,885,078.28
595,967,639	\$6,300,350.26	595,967,639	\$6,300,350.26
622,295,557	\$6,547,881.04	622,295,557	\$6,547,881.04
665,927,980	\$7,073,915.56	665,927,980	\$7,073,915.56
719,329,723	\$7,598,045.29	719,329,723	\$7,598,045.29
747,833,991	\$7,911,377.03	747,833,991	\$7,911,377.03
779,087,511	\$8,169,952.02	779,087,511	\$8,169,952.02
812,870,949	\$8,517,780.81	812,870,949	\$8,517,780.81
840,817,180	\$8,808,582.24	840,817,180	\$8,808,582.24
855,334,200	\$8,936,734.81	855,334,200	\$8,936,734.81
880,826,458	\$9,209,059.45	880,826,458	\$9,209,059.45
900,310,607	\$9,436,698.41	900,310,607	\$9,436,698.41
927,355,878	\$9,731,284.21	927,355,878	\$9,731,284.21
949,467,126	\$9,995,971.85	949,467,126	\$9,995,971.85

	Ī		I
981,597,446	\$10,355,869.92	981,597,446	\$10,355,869.92
993,176,503	\$10,515,747.24	993,176,503	\$10,515,747.24
1,012,333,883	\$10,738,431.53	1,012,333,883	\$10,738,431.53
1,014,864,541	\$10,754,856.53	1,014,864,541	\$10,754,856.53
1,073,310,365	\$11,324,068.19	1,073,310,365	\$11,324,068.19
1,122,531,683	\$11,845,320.47	1,122,531,683	\$11,845,320.47
1,156,839,865	\$12,240,403.81	1,156,839,865	\$12,240,403.81
1,187,441,491	\$12,539,396.42	1,187,441,491	\$12,539,396.42
1,238,904,452	\$13,081,110.31	1,238,904,452	\$13,081,110.31
1,266,304,447	\$13,369,663.62	1,266,304,447	\$13,369,663.62
1,314,315,721	\$13,968,048.15	1,314,315,721	\$13,968,048.15
1,366,971,924	\$14,498,839.60	1,366,971,924	\$14,498,839.60
1,408,785,869	\$14,952,928.22	1,408,785,869	\$14,952,928.22
1,446,411,560	\$15,282,090.60	1,446,411,560	\$15,282,090.60
1,487,719,802	\$15,713,448.95	1,487,719,802	\$15,713,448.95
1,519,227,280	\$16,078,885.05	1,519,227,280	\$16,078,885.05
1,553,056,123	\$16,411,247.35	1,553,056,123	\$16,411,247.35
1,566,988,389	\$16,560,411.87	1,566,988,389	\$16,560,411.87
1,588,081,716	\$16,822,772.65	1,588,081,716	\$16,822,772.65
1,621,365,947	\$17,195,715.29	1,621,365,947	\$17,195,715.29

	ı		I
1,648,319,366	\$17,523,512.09	1,648,319,366	\$17,523,512.09
1,676,942,413	\$17,876,135.09	1,676,942,413	\$17,876,135.09
1,697,599,492	\$18,137,974.43	1,697,599,492	\$18,137,974.43
1,723,428,699	\$18,441,058.15	1,723,428,699	\$18,441,058.15
1,729,298,415	\$18,484,306.60	1,729,298,415	\$18,484,306.60
1,736,637,994	\$18,539,475.47	1,736,637,994	\$18,539,475.47
1,795,049,164	\$19,136,222.30	1,795,049,164	\$19,136,222.30
1,836,379,327	\$19,584,343.12	1,836,379,327	\$19,584,343.12
1,887,185,746	\$20,202,998.30	1,887,185,746	\$20,202,998.30
1,930,002,376	\$20,609,407.46	1,930,002,376	\$20,609,407.46
1,983,188,669	\$21,179,546.62	1,983,188,669	\$21,179,546.62
2,018,937,703	\$21,561,749.29	2,018,937,703	\$21,561,749.29
2,069,743,330	\$22,187,405.47	2,069,743,330	\$22,187,405.47
2,130,512,735	\$22,802,997.97	2,130,512,735	\$22,802,997.97
2,174,782,782	\$23,272,491.61	2,174,782,782	\$23,272,491.61
2,209,885,308	\$23,595,958.90	2,209,885,308	\$23,595,958.90
2,253,407,204	\$24,034,553.64	2,253,407,204	\$24,034,553.64
2,289,175,439	\$24,436,964.51	2,289,175,439	\$24,436,964.51
2,317,842,281	\$24,747,653.67	2,317,842,281	\$24,747,653.67
2,335,553,161	\$24,948,814.77	2,335,553,161	\$24,948,814.77

1	ı		I
2,361,139,898	\$25,229,188.56	2,361,139,898	\$25,229,188.56
2,394,005,884	\$25,635,653.82	2,394,005,884	\$25,635,653.82
2,417,587,627	\$25,889,224.45	2,417,587,627	\$25,889,224.45
2,442,746,583	\$26,202,414.06	2,442,746,583	\$26,202,414.06
2,470,454,763	\$26,535,316.54	2,470,454,763	\$26,535,316.54
2,495,253,819	\$26,819,051.37	2,495,253,819	\$26,819,051.37
2,497,962,022	\$26,835,823.80	2,497,962,022	\$26,835,823.80
2,505,528,445	\$26,878,929.68	2,505,528,445	\$26,878,929.68
2,635,644,970	\$28,162,703.97	2,635,644,970	\$28,162,703.97
2,687,211,626	\$28,733,420.04	2,687,211,626	\$28,733,420.04
2,713,043,291	\$28,985,627.26	2,713,043,291	\$28,985,627.26
2,762,617,282	\$29,522,044.31	2,762,617,282	\$29,522,044.31
2,800,673,170	\$29,913,044.04	2,800,673,170	\$29,913,044.04
2,849,981,337	\$30,519,629.37	2,849,981,337	\$30,519,629.37
2,908,211,882	\$31,109,087.88	2,908,211,882	\$31,109,087.88
2,941,396,145	\$31,442,569.72	2,941,396,145	\$31,442,569.72
2,979,021,016	\$31,794,067.27	2,979,021,016	\$31,794,067.27
3,021,401,982	\$32,216,267.42	3,021,401,982	\$32,216,267.42
3,057,759,155	\$32,589,903.00	3,057,759,155	\$32,589,903.00
3,088,921,349	\$32,928,174.37	3,088,921,349	\$32,928,174.37

	ı		I
3,104,673,184	\$33,086,918.47	3,104,673,184	\$33,086,918.47
3,126,504,243	\$33,350,311.70	3,126,504,243	\$33,350,311.70
3,156,163,310	\$33,668,459.49	3,156,163,310	\$33,668,459.49
3,181,876,063	\$33,971,635.12	3,181,876,063	\$33,971,635.12
3,207,711,304	\$34,287,655.11	3,207,711,304	\$34,287,655.11
3,223,900,296	\$34,491,037.79	3,223,900,296	\$34,491,037.79
3,259,978,813	\$34,836,172.88	3,259,978,813	\$34,836,172.88
3,316,280,837	\$35,378,816.71	3,316,280,837	\$35,378,816.71
3,357,895,686	\$35,837,296.59	3,357,895,686	\$35,837,296.59
3,384,493,063	\$36,159,795.82	3,384,493,063	\$36,159,795.82
3,414,787,911	\$36,472,299.63	3,414,787,911	\$36,472,299.63
3,449,710,463	\$36,851,232.47	3,449,710,463	\$36,851,232.47
3,479,509,533	\$37,150,217.19	3,479,509,533	\$37,150,217.19
3,513,813,570	\$37,563,271.12	3,513,813,570	\$37,563,271.12
3,562,631,441	\$38,041,295.80	3,562,631,441	\$38,041,295.80
3,590,232,220	\$38,321,657.13	3,590,232,220	\$38,321,657.13
3,621,304,765	\$38,601,813.79	3,621,304,765	\$38,601,813.79
3,649,912,970	\$38,875,014.78	3,649,912,970	\$38,875,014.78
3,678,728,851	\$39,189,479.92	3,678,728,851	\$39,189,479.92
3,700,914,266	\$39,428,586.44	3,700,914,266	\$39,428,586.44

1			ı
3,715,064,932	\$39,579,385.35	3,715,064,932	\$39,579,385.35
3,733,347,703	\$39,791,232.81	3,733,347,703	\$39,791,232.81
3,757,048,076	\$40,037,408.12	3,757,048,076	\$40,037,408.12
3,773,613,600	\$40,244,168.39	3,773,613,600	\$40,244,168.39
3,794,527,844	\$40,497,837.44	3,794,527,844	\$40,497,837.44
3,811,031,208	\$40,700,807.60	3,811,031,208	\$40,700,807.60
3,829,121,170	\$40,910,031.68	3,829,121,170	\$40,910,031.68
3,829,731,153	\$40,916,943.52	3,829,731,153	\$40,916,943.52
3,832,323,218	\$40,941,794.51	3,832,323,218	\$40,941,794.51
3,956,547,064	\$42,231,946.76	3,956,547,064	\$42,231,946.76
3,981,252,353	\$42,477,004.99	3,981,252,353	\$42,477,004.99
4,023,243,195	\$42,912,456.93	4,023,243,195	\$42,912,456.93
4,060,660,165	\$43,249,289.26	4,060,660,165	\$43,249,289.26
4,094,162,080	\$43,664,802.84	4,094,162,080	\$43,664,802.84
4,136,294,432	\$44,089,453.13	4,136,294,432	\$44,089,453.13
4,164,790,157	\$44,370,246.91	4,164,790,157	\$44,370,246.91
4,197,244,220	\$44,660,258.81	4,197,244,220	\$44,660,258.81
4,227,081,593	\$44,978,936.78	4,227,081,593	\$44,978,936.78
4,266,250,696	\$45,409,842.87	4,266,250,696	\$45,409,842.87
4,280,703,617	\$45,547,379.61	4,280,703,617	\$45,547,379.61

	Ī		I
4,293,847,176	\$45,692,071.94	4,293,847,176	\$45,692,071.94
4,314,112,974	\$45,921,510.76	4,314,112,974	\$45,921,510.76
4,338,314,942	\$46,180,954.78	4,338,314,942	\$46,180,954.78
4,339,218,956	\$46,190,070.63	4,339,218,956	\$46,190,070.63
4,359,530,974	\$46,444,091.53	4,359,530,974	\$46,444,091.53
4,376,355,959	\$46,643,724.45	4,376,355,959	\$46,643,724.45
4,400,296,436	\$46,938,253.46	4,400,296,436	\$46,938,253.46
4,427,634,371	\$47,269,719.09	4,427,634,371	\$47,269,719.09
4,431,630,024	\$47,307,728.86	4,431,630,024	\$47,307,728.86
101,610,366	\$1,075,209.99	4,533,240,390	\$48,382,938.85
152,895,743	\$1,630,343.17	4,584,525,767	\$48,938,072.03
172,889,983	\$1,802,219.66	4,604,520,007	\$49,109,948.52
216,863,398	\$2,302,128.14	4,648,493,422	\$49,609,857.00
250,578,934	\$2,670,397.62	4,682,208,958	\$49,978,126.48
295,320,507	\$3,231,247.33	4,726,950,531	\$50,538,976.19
351,934,212	\$3,792,003.47	4,783,564,236	\$51,099,732.33
388,845,506	\$4,170,296.68	4,820,475,530	\$51,478,025.54
427,049,891	\$4,553,219.40	4,858,679,915	\$51,860,948.26
464,647,778	\$4,924,672.64	4,896,277,802	\$52,232,401.50
499,484,448	\$5,304,481.42	4,931,114,472	\$52,612,210.28

1	I		I
525,543,212	\$5,593,129.48	4,957,173,236	\$52,900,858.34
537,863,777	\$5,733,067.01	4,969,493,801	\$53,040,795.87
560,990,353	\$6,008,689.21	4,992,620,377	\$53,316,418.07
590,110,317	\$6,307,928.86	5,021,740,341	\$53,615,657.72
590,660,185	\$6,314,004.66	5,022,290,209	\$53,621,733.52
612,036,294	\$6,579,314.63	5,043,666,318	\$53,887,043.49
632,517,000	\$6,819,975.57	5,064,147,024	\$54,127,704.43
659,914,321	\$7,161,494.17	5,091,544,345	\$54,469,223.03
692,497,546	\$7,493,986.49	5,124,127,570	\$54,801,715.35
760,733,154	\$8,220,250.50	5,192,363,178	\$55,527,979.36
801,214,234	\$8,653,792.58	5,232,844,258	\$55,961,521.44
832,695,821	\$9,042,410.49	5,264,325,845	\$56,350,139.35
864,235,369	\$9,361,025.42	5,295,865,393	\$56,668,754.28
908,523,285	\$9,873,361.68	5,340,153,309	\$57,181,090.54
940,249,725	\$10,212,261.11	5,371,879,749	\$57,519,989.97
989,081,087	\$10,828,715.73	5,420,711,111	\$58,136,444.59
1,041,423,523	\$11,362,590.31	5,473,053,547	\$58,670,319.17
1,077,587,369	\$11,751,841.62	5,509,217,393	\$59,059,570.48
1,119,574,749	\$12,161,682.29	5,551,204,773	\$59,469,411.15
1,157,098,920	\$12,557,736.33	5,588,728,944	\$59,865,465.19

	ı		I
1,193,642,128	\$12,973,425.69	5,625,272,152	\$60,281,154.55
1,219,976,838	\$13,268,836.78	5,651,606,862	\$60,576,565.64
1,220,063,938	\$13,269,923.88	5,651,693,962	\$60,577,652.74
1,250,894,455	\$13,628,327.92	5,682,524,479	\$60,936,056.78
1,284,499,192	\$13,996,036.79	5,716,129,216	\$61,303,765.65
1,316,621,492	\$14,396,741.00	5,748,251,516	\$61,704,469.86
1,335,785,004	\$14,589,076.43	5,767,415,028	\$61,896,805.29
1,356,401,419	\$14,850,559.16	5,788,031,443	\$62,158,288.02
1,386,301,284	\$15,150,876.13	5,817,931,308	\$62,458,604.99
1,387,306,168	\$15,162,894.42	5,818,936,192	\$62,470,623.28
1,390,820,201	\$15,195,420.64	5,822,450,225	\$62,503,149.50
1,490,287,290	\$15,954,607.19	5,921,917,314	\$63,262,336.05
1,525,705,902	\$16,255,115.54	5,957,335,926	\$63,562,844.40
1,555,168,442	\$16,467,335.23	5,986,798,466	\$63,775,064.09
1,597,972,079	\$16,822,354.31	6,029,602,103	\$64,130,083.17
1,630,158,858	\$17,076,357.09	6,061,788,882	\$64,384,085.95
1,678,276,868	\$17,509,637.36	6,109,906,892	\$64,817,366.22
1,731,718,594	\$17,907,709.31	6,163,348,618	\$65,215,438.17
1,767,620,730	\$18,170,687.83	6,199,250,754	\$65,478,416.69
1,803,124,230	\$18,419,491.78	6,234,754,254	\$65,727,220.64

İ	Ī		i
1,848,637,501	\$18,785,859.97	6,280,267,525	\$66,093,588.83
1,865,663,712	\$18,911,979.48	6,297,293,736	\$66,219,708.34
1,894,935,559	\$19,143,270.35	6,326,565,583	\$66,450,999.21
1,910,349,953	\$19,271,261.80	6,341,979,977	\$66,578,990.66
1,932,244,619	\$19,453,083.13	6,363,874,643	\$66,760,811.99
1,960,201,459	\$19,671,353.30	6,391,831,483	\$66,979,082.16
1,983,399,094	\$19,877,679.87	6,415,029,118	\$67,185,408.73
2,003,190,300	\$20,032,145.03	6,434,820,324	\$67,339,873.89
2,034,220,024	\$20,313,687.32	6,465,850,048	\$67,621,416.18
2,066,641,629	\$20,549,645.03	6,498,271,653	\$67,857,373.89
2,121,573,026	\$20,944,661.48	6,553,203,050	\$68,252,390.34
2,167,401,730	\$21,304,911.83	6,599,031,754	\$68,612,640.69
2,196,571,523	\$21,562,376.82	6,628,201,547	\$68,870,105.68
2,222,789,655	\$21,754,494.05	6,654,419,679	\$69,062,222.91
2,262,035,796	\$22,078,481.23	6,693,665,820	\$69,386,210.09
2,295,064,333	\$22,339,845.13	6,726,694,357	\$69,647,573.99
2,345,231,613	\$22,777,475.40	6,776,861,637	\$70,085,204.26
2,393,149,140	\$23,132,330.56	6,824,779,164	\$70,440,059.42
2,426,045,695	\$23,380,331.90	6,857,675,719	\$70,688,060.76
2,460,638,479	\$23,621,341.28	6,892,268,503	\$70,929,070.14

1	ı		ı
2,493,718,813	\$23,872,239.81	6,925,348,837	\$71,179,968.67
2,525,601,053	\$24,126,103.84	6,957,231,077	\$71,433,832.70
2,551,051,093	\$24,317,965.85	6,982,681,117	\$71,625,694.71
2,563,401,416	\$24,410,094.67	6,995,031,440	\$71,717,823.53
2,582,127,776	\$24,575,107.77	7,013,757,800	\$71,882,836.63
2,605,802,272	\$24,759,254.31	7,037,432,296	\$72,066,983.17
2,626,729,230	\$24,940,036.41	7,058,359,254	\$72,247,765.27
2,649,415,572	\$25,138,364.90	7,081,045,596	\$72,446,093.76
2,666,077,018	\$25,289,181.07	7,097,707,042	\$72,596,909.93
2,693,518,987	\$25,488,114.28	7,125,149,011	\$72,795,843.14
2,696,090,512	\$25,499,841.71	7,127,720,536	\$72,807,570.57
2,757,083,401	\$25,917,196.53	7,188,713,425	\$73,224,925.39
2,796,094,682	\$26,223,863.63	7,227,724,706	\$73,531,592.49
2,825,533,679	\$26,475,005.17	7,257,163,703	\$73,782,734.03
2,842,375,565	\$26,578,007.62	7,274,005,589	\$73,885,736.48
2,887,982,213	\$26,958,120.12	7,319,612,237	\$74,265,848.98
2,919,584,960	\$27,204,812.04	7,351,214,984	\$74,512,540.90
2,958,933,470	\$27,557,516.55	7,390,563,494	\$74,865,245.41
3,001,116,556	\$27,871,174.48	7,432,746,580	\$75,178,903.34
3,030,962,526	\$28,084,478.60	7,462,592,550	\$75,392,207.46

	ı		I
3,064,205,196	\$28,311,739.31	7,495,835,220	\$75,619,468.17
3,065,363,690	\$28,318,423.87	7,496,993,714	\$75,626,152.73
3,097,536,300	\$28,560,411.92	7,529,166,324	\$75,868,140.78
3,124,809,799	\$28,772,769.16	7,556,439,823	\$76,080,498.02
3,149,215,134	\$28,956,570.55	7,580,845,158	\$76,264,299.41
3,150,447,444	\$28,962,923.43	7,582,077,468	\$76,270,652.29
3,163,323,379	\$29,068,228.67	7,594,953,403	\$76,375,957.53
3,181,426,830	\$29,225,712.00	7,613,056,854	\$76,533,440.86
3,208,148,373	\$29,425,477.19	7,639,778,397	\$76,733,206.05
3,228,334,132	\$29,602,346.44	7,659,964,156	\$76,910,075.30
3,251,090,006	\$29,796,495.16	7,682,720,030	\$77,104,224.02
3,268,541,868	\$29,953,709.18	7,700,171,892	\$77,261,438.04
3,299,254,295	\$30,172,649.35	7,730,884,319	\$77,480,378.21
3,305,323,578	\$30,208,003.04	7,736,953,602	\$77,515,731.90
3,353,847,777	\$30,548,099.29	7,785,477,801	\$77,855,828.15
3,391,026,216	\$30,843,292.25	7,822,656,240	\$78,151,021.11
3,420,185,980	\$31,088,528.99	7,851,816,004	\$78,396,257.85
3,446,251,817	\$31,261,107.63	7,877,881,841	\$78,568,836.49
3,488,074,006	\$31,591,620.23	7,919,704,030	\$78,899,349.09
3,517,645,936	\$31,819,242.07	7,949,275,960	\$79,126,970.93

	ı		I
3,556,078,892	\$32,163,050.90	7,987,708,916	\$79,470,779.76
3,604,716,894	\$32,504,336.24	8,036,346,918	\$79,812,065.10
3,635,515,523	\$32,728,683.32	8,067,145,547	\$80,036,412.18
3,670,730,889	\$32,963,109.20	8,102,360,913	\$80,270,838.06
3,700,589,515	\$33,180,356.33	8,132,219,539	\$80,488,085.19
3,726,048,339	\$33,379,222.69	8,157,678,363	\$80,686,951.55
3,748,683,771	\$33,546,015.07	8,180,313,795	\$80,853,743.93
3,763,298,970	\$33,654,882.04	8,194,928,994	\$80,962,610.90
3,781,200,487	\$33,798,626.43	8,212,830,511	\$81,106,355.29
3,802,262,817	\$33,957,208.81	8,233,892,841	\$81,264,937.67
3,820,020,088	\$34,113,734.12	8,251,650,112	\$81,421,462.98
3,841,563,616	\$34,301,971.17	8,273,193,640	\$81,609,700.03
3,856,733,731	\$34,437,416.38	8,288,363,755	\$81,745,145.24
3,884,525,107	\$34,627,952.89	8,316,155,131	\$81,935,681.75
2,737,408	\$16,652.16	8,318,892,539	\$81,952,333.91
57,414,201	\$389,054.25	8,373,569,332	\$82,324,736.00
94,055,009	\$680,051.73	8,410,210,140	\$82,615,733.48
119,912,762	\$898,141.96	8,436,067,893	\$82,833,823.71
146,604,786	\$1,078,137.08	8,462,759,917	\$83,013,818.83
181,562,177	\$1,357,367.27	8,497,717,308	\$83,293,049.02

1		ı		•
	211,490,782	\$1,587,079.41	8,527,645,913	\$83,522,761.16
	251,148,511	\$1,942,395.72	8,567,303,642	\$83,878,077.47
	295,432,764	\$2,257,505.86	8,611,587,895	\$84,193,187.61
	324,079,148	\$2,463,162.34	8,640,234,279	\$84,398,844.09
	355,987,131	\$2,664,644.92	8,672,142,262	\$84,600,326.67
	389,154,776	\$2,914,049.42	8,705,309,907	\$84,849,731.17
	417,175,529	\$3,132,770.91	8,733,330,660	\$85,068,452.66
	440,230,615	\$3,311,276.80	8,756,385,746	\$85,246,958.55
	457,946,673	\$3,455,529.54	8,774,101,804	\$85,391,211.29
	470,183,826	\$3,560,174.70	8,786,338,957	\$85,495,856.45
	495,960,738	\$3,753,280.08	8,812,115,869	\$85,688,961.83
	517,606,138	\$3,937,799.83	8,833,761,269	\$85,873,481.58
	538,417,232	\$4,119,169.73	8,854,572,363	\$86,054,851.48
	554,547,908	\$4,248,616.66	8,870,703,039	\$86,184,298.41
	585,420,425	\$4,465,490.07	8,901,575,556	\$86,401,171.82
	592,349,812	\$4,509,019.91	8,908,504,943	\$86,444,701.66
	641,270,829	\$4,851,670.93	8,957,425,960	\$86,787,352.68
	678,858,310	\$5,149,827.80	8,995,013,441	\$87,085,509.55
	705,102,423	\$5,379,217.28	9,021,257,554	\$87,314,899.03
	737,481,070	\$5,614,485.85	9,053,636,201	\$87,550,167.60

Ī			I
782,430,928	\$5,967,812.60	9,098,586,059	\$87,903,494.35
817,126,693	\$6,230,729.37	9,133,281,824	\$88,166,411.12
863,837,138	\$6,641,605.00	9,179,992,269	\$88,577,286.75
918,813,835	\$7,038,131.67	9,234,968,966	\$88,973,813.42
952,716,729	\$7,293,720.20	9,268,871,860	\$89,229,401.95
990,367,367	\$7,548,014.78	9,306,522,498	\$89,483,696.53
1,028,102,298	\$7,840,196.57	9,344,257,429	\$89,775,878.32
1,063,944,220	\$8,124,822.31	9,380,099,351	\$90,060,504.06
1,088,615,507	\$8,317,308.03	9,404,770,638	\$90,252,989.78
1,103,646,794	\$8,436,220.35	9,419,801,925	\$90,371,902.10
1,130,877,615	\$8,661,480.76	9,447,032,746	\$90,597,162.51
1,159,436,831	\$8,891,757.54	9,475,591,962	\$90,827,439.29
1,185,154,626	\$9,118,032.90	9,501,309,757	\$91,053,714.65
1,212,049,739	\$9,355,359.84	9,528,204,870	\$91,291,041.59
1,234,820,731	\$9,562,237.79	9,550,975,862	\$91,497,919.54
1,269,404,222	\$9,817,523.06	9,585,559,353	\$91,753,204.81
1,272,418,303	\$9,842,375.69	9,588,573,434	\$91,778,057.44
1,341,252,683	\$10,329,627.44	9,657,407,814	\$92,265,309.19
1,341,836,551	\$10,324,906.90	9,657,991,682	\$92,260,588.65
1,395,386,105	\$10,760,803.26	9,711,541,236	\$92,696,485.01

	ı		I
1,429,491,739	\$11,065,905.09	9,745,646,870	\$93,001,586.84
1,471,502,046	\$11,372,213.68	9,787,657,177	\$93,307,895.43
1,511,280,617	\$11,690,402.47	9,827,435,748	\$93,626,084.22
1,551,102,762	\$12,004,169.81	9,867,257,893	\$93,939,851.56
1,608,662,195	\$12,515,928.05	9,924,817,326	\$94,451,609.80
1,669,230,299	\$12,965,122.39	9,985,385,430	\$94,900,804.14
1,705,143,049	\$13,231,909.07	10,021,298,180	\$95,167,590.82
1,739,646,008	\$13,453,423.53	10,055,801,139	\$95,389,105.28
1,784,202,274	\$13,803,517.55	10,100,357,405	\$95,739,199.30
1,820,469,381	\$14,091,608.22	10,136,624,512	\$96,027,289.97
1,846,433,722	\$14,294,658.63	10,162,588,853	\$96,230,340.38
1,864,543,062	\$14,427,757.41	10,180,698,193	\$96,363,439.16
1,890,560,779	\$14,634,650.01	10,206,715,910	\$96,570,331.76
1,915,754,830	\$14,827,783.84	10,231,909,961	\$96,763,465.59
1,947,984,048	\$15,116,522.58	10,264,139,179	\$97,052,204.33
1,977,221,561	\$15,364,310.05	10,293,376,692	\$97,299,991.80
1,997,101,548	\$15,544,320.96	10,313,256,679	\$97,480,002.71
2,032,299,036	\$15,790,956.90	10,348,454,167	\$97,726,638.65
2,034,735,059	\$15,802,117.10	10,350,890,190	\$97,737,798.85
2,103,838,543	\$16,273,317.09	10,419,993,674	\$98,208,998.84

	Ī		i
2,147,686,672	\$16,619,204.56	10,463,841,803	\$98,554,886.31
2,177,966,833	\$16,887,466.49	10,494,121,964	\$98,823,148.24
2,208,570,759	\$17,097,374.55	10,524,725,890	\$99,033,056.30
2,252,487,491	\$17,452,683.18	10,568,642,622	\$99,388,364.93
2,287,717,632	\$17,724,971.62	10,603,872,763	\$99,660,653.37
2,331,359,837	\$18,116,286.50	10,647,514,968	\$100,051,968.25
2,384,589,666	\$18,485,366.29	10,700,744,797	\$100,421,048.04
2,416,737,260	\$18,717,633.10	10,732,892,391	\$100,653,314.85
2,453,744,298	\$18,967,229.90	10,769,899,429	\$100,902,911.65
2,488,929,320	\$19,230,358.84	10,805,084,451	\$101,166,040.59
2,518,430,461	\$19,465,212.72	10,834,585,592	\$101,400,894.47
2,542,058,426	\$19,640,362.89	10,858,213,557	\$101,576,044.64
2,554,992,159	\$19,743,367.56	10,871,147,290	\$101,679,049.31
2,572,823,468	\$19,903,378.16	10,888,978,599	\$101,839,059.91
2,599,257,609	\$20,100,154.88	10,915,412,740	\$102,035,836.63
2,619,953,189	\$20,273,701.80	10,936,108,320	\$102,209,383.55
2,641,856,723	\$20,464,870.13	10,958,011,854	\$102,400,551.88
2,656,703,237	\$20,606,646.99	10,972,858,368	\$102,542,328.74
2,690,957,315	\$20,841,413.07	11,007,112,446	\$102,777,094.82
2,743,830,224	\$21,189,466.42	11,059,985,355	\$103,125,148.17

	Ī	
2,776,801,334	\$21,436,596.38	11,092,956,465 \$103,372,278.13
2,804,458,834	\$21,678,757.12	11,120,613,965 \$103,614,438.87
2,830,147,187	\$21,850,261.94	11,146,302,318 \$103,785,943.69
2,863,641,493	\$22,118,066.14	11,179,796,624 \$104,053,747.89
2,891,801,105	\$22,331,952.48	11,207,956,236 \$104,267,634.23
2,927,325,818	\$22,648,810.99	11,243,480,949 \$104,584,492.74
2,970,415,939	\$22,945,450.05	11,286,571,070 \$104,881,131.80
2,991,714,134	\$23,087,028.00	11,307,869,265 \$105,022,709.75
3,027,902,991	\$23,339,437.89	11,344,058,122 \$105,275,119.64
3,058,782,106	\$23,570,799.46	11,374,937,237 \$105,506,481.21
3,069,274,131	\$23,639,951.72	11,385,429,262 \$105,575,633.47
3,102,101,191	\$23,897,096.90	11,418,256,322 \$105,832,778.65
3,119,566,444	\$24,045,213.98	11,435,721,575 \$105,980,895.73
3,137,400,550	\$24,192,031.87	11,453,555,681 \$106,127,713.62
3,162,531,463	\$24,371,128.94	11,478,686,594 \$106,306,810.69
3,181,499,374	\$24,538,232.79	11,497,654,505 \$106,473,914.54
3,199,488,021	\$24,694,578.26	11,515,643,152 \$106,630,260.01
3,215,392,318	\$24,838,154.13	11,531,547,449 \$106,773,835.88
3,240,970,820	\$25,018,579.19	11,557,125,951 \$106,954,260.94
3,241,750,862	\$25,024,970.72	11,557,905,993 \$106,960,652.47

			I
3,244,560,627	\$25,043,195.22	11,560,715,758	\$106,978,876.97
3,350,827,845	\$25,836,000.06	11,666,982,976	\$107,771,681.81
3,378,157,797	\$26,025,638.06	11,694,312,928	\$107,961,319.81
3,409,322,075	\$26,272,219.89	11,725,477,206	\$108,207,901.64
3,437,409,731	\$26,497,533.52	11,753,564,862	\$108,433,215.27
3,476,948,832	\$26,852,435.52	11,793,103,963	\$108,788,117.27
3,520,404,175	\$27,143,116.97	11,836,559,306	\$109,078,798.72
3,548,978,261	\$27,354,499.79	11,865,133,392	\$109,290,181.54
3,584,984,770	\$27,595,971.60	11,901,139,901	\$109,531,653.35
3,614,498,141	\$27,815,986.22	11,930,653,272	\$109,751,667.97
3,642,808,635	\$28,045,342.09	11,958,963,766	\$109,981,023.84
3,665,625,495	\$28,225,440.16	11,981,780,626	\$110,161,121.91
3,675,953,896	\$28,283,588.95	11,992,109,027	\$110,219,270.70
3,694,795,346	\$28,449,097.61	12,010,950,477	\$110,384,779.36
3,721,642,238	\$28,645,456.60	12,037,797,369	\$110,581,138.35
3,741,852,035	\$28,816,363.47	12,058,007,166	\$110,752,045.22
3,758,462,651	\$28,959,026.29	12,074,617,782	\$110,894,708.04
3,780,232,942	\$29,157,575.45	12,096,388,073	\$111,093,257.20
3,808,466,231	\$29,362,919.15	12,124,621,362	\$111,298,600.90
3,809,889,578	\$29,374,898.52	12,126,044,709	\$111,310,580.27

3,857,353,073	\$29,702,133.61	12,173,508,204 \$111,637,815.36
54,013,686	\$435,160.41	12,227,521,890 \$112,072,975.77
84,759,034	\$710,830.03	12,258,267,238 \$112,348,645.39
112,912,855	\$909,394.25	12,286,421,059 \$112,547,209.61
153,084,551	\$1,239,458.80	12,326,592,755 \$112,877,274.16
201,767,209	\$1,629,680.96	12,375,275,413 \$113,267,496.32
238,364,829	\$1,956,353.02	12,411,873,033 \$113,594,168.38
292,824,053	\$2,347,410.19	12,466,332,257 \$113,985,225.55
327,782,251	\$2,615,109.30	12,501,290,455 \$114,252,924.66
363,125,592	\$2,854,041.25	12,536,633,796 \$114,491,856.61
397,745,086	\$3,122,266.04	12,571,253,290 \$114,760,081.40
428,928,128	\$3,372,265.37	12,602,436,332 \$115,010,080.73
453,522,851	\$3,569,668.07	12,627,031,055 \$115,207,483.43
475,724,397	\$3,728,152.03	12,649,232,601 \$115,365,967.39
492,686,031	\$3,876,606.84	12,666,194,235 \$115,514,422.20
523,576,750	\$4,113,874.42	12,697,084,954 \$115,751,689.78
524,252,467	\$4,119,230.35	12,697,760,671 \$115,757,045.71
548,353,338	\$4,332,835.26	12,721,861,542 \$115,970,650.62
576,979,397	\$4,580,333.66	12,750,487,601 \$116,218,149.02
598,359,369	\$4,774,291.21	12,771,867,573 \$116,412,106.57

634,218,490	\$5,038,147.93	12,807,726,694 \$116,675,963.29
693,743,750	\$5,464,148.62	12,867,251,954 \$117,101,963.98
737,833,479	\$5,820,414.10	12,911,341,683 \$117,458,229.46
770,335,504	\$6,113,450.96	12,943,843,708 \$117,751,266.32
808,245,836	\$6,359,706.85	12,981,754,040 \$117,997,522.21
852,622,222	\$6,729,898.56	13,026,130,426 \$118,367,713.92
886,505,200	\$7,003,318.47	13,060,013,404 \$118,641,133.83
936,022,199	\$7,437,301.50	13,109,530,403 \$119,075,116.86
988,788,222	\$7,831,764.59	13,162,296,426 \$119,469,579.95
1,025,389,398	\$8,114,076.75	13,198,897,602 \$119,751,892.11
1,062,610,318	\$8,373,122.80	13,236,118,522 \$120,010,938.16
1,100,016,046	\$8,674,001.17	13,273,524,250 \$120,311,816.53
1,138,047,202	\$8,995,425.78	13,311,555,406 \$120,633,241.14
1,140,446,034	\$9,017,768.90	13,313,954,238 \$120,655,584.26
1,170,333,501	\$9,225,298.57	13,343,841,705 \$120,863,113.93
1,196,699,312	\$9,447,131.44	13,370,207,516 \$121,084,946.80
1,228,830,110	\$9,695,840.54	13,402,338,314 \$121,333,655.90
1,250,450,127	\$9,887,044.64	13,423,958,331 \$121,524,860.00
1,276,449,058	\$10,115,493.86	13,449,957,262 \$121,753,309.22
1,294,423,971	\$10,277,045.76	13,467,932,175 \$121,914,861.12

	Ī	
1,324,372,485	\$10,493,130.86	13,497,880,689 \$122,130,946.22
1,326,245,649	\$10,499,638.59	13,499,753,853 \$122,137,453.95
1,327,758,107	\$10,515,342.03	13,501,266,311 \$122,153,157.39
1,424,636,158	\$11,287,766.94	13,598,144,362 \$122,925,582.30
1,454,162,768	\$11,562,955.18	13,627,670,972 \$123,200,770.54
1,482,443,027	\$11,786,267.92	13,655,951,231 \$123,424,083.28
1,524,803,580	\$12,127,006.58	13,698,311,784 \$123,764,821.94
1,556,643,038	\$12,393,826.02	13,730,151,242 \$124,031,641.38
1,603,054,421	\$12,838,116.14	13,776,562,625 \$124,475,931.50
1,649,198,157	\$13,200,374.79	13,822,706,361 \$124,838,190.15
1,681,124,294	\$13,458,994.96	13,854,632,498 \$125,096,810.32
1,717,114,758	\$13,727,901.73	13,890,622,962 \$125,365,717.09
1,751,724,944	\$14,000,961.19	13,925,233,148 \$125,638,776.55
1,785,851,456	\$14,291,026.49	13,959,359,660 \$125,928,841.85
1,810,208,729	\$14,498,250.24	13,983,716,933 \$126,136,065.60
1,830,761,565	\$14,641,417.85	14,004,269,769 \$126,279,233.21
1,851,295,992	\$14,825,358.81	14,024,804,196 \$126,463,174.17
1,877,523,902	\$15,041,264.45	14,051,032,106 \$126,679,079.81
1,901,204,002	\$15,263,073.83	14,074,712,206 \$126,900,889.19
1,927,291,120	\$15,505,958.81	14,100,799,324 \$127,143,774.17

	ı	ı
1,945,276,901	\$15,678,782.99	14,118,785,105 \$127,316,598.35
1,976,534,872	\$15,918,007.50	14,150,043,076 \$127,555,822.86
2,035,502,776	\$16,367,414.08	14,209,010,980 \$128,005,229.44
2,077,500,248	\$16,728,088.28	14,251,008,452 \$128,365,903.64
2,103,827,794	\$16,978,021.04	14,277,335,998 \$128,615,836.40
2,134,517,624	\$17,227,438.18	14,308,025,828 \$128,865,253.54
2,184,956,839	\$17,671,324.12	14,358,465,043 \$129,309,139.48
2,195,747,615	\$17,738,384.22	14,369,255,819 \$129,376,199.58
2,243,812,890	\$18,189,970.60	14,417,321,094 \$129,827,785.96
2,288,744,581	\$18,540,902.33	14,462,252,785 \$130,178,717.69
2,318,385,298	\$18,778,647.33	14,491,893,502 \$130,416,462.69
2,352,009,345	\$19,027,501.81	14,525,517,549 \$130,665,317.17
2,385,536,584	\$19,299,274.77	14,559,044,788 \$130,937,090.13
2,414,393,867	\$19,533,541.33	14,587,902,071 \$131,171,356.69
2,436,190,146	\$19,716,503.82	14,609,698,350 \$131,354,319.18
2,449,660,331	\$19,824,454.52	14,623,168,535 \$131,462,269.88
2,468,411,840	\$19,986,941.20	14,641,920,044 \$131,624,756.56
2,492,457,626	\$20,179,640.32	14,665,965,830 \$131,817,455.68
2,497,473,173	\$20,223,302.18	14,670,981,377 \$131,861,117.54
2,531,946,661	\$20,549,396.31	14,705,454,865 \$132,187,211.67

	İ	Ī
2,548,334,805	\$20,706,308.50	14,721,843,009 \$132,344,123.86
2,575,308,597	\$20,908,168.90	14,748,816,801 \$132,545,984.26
2,575,808,458	\$20,912,466.26	14,749,316,662 \$132,550,281.62
2,577,082,295	\$20,926,889.08	14,750,590,499 \$132,564,704.44
2,665,900,244	\$21,617,313.96	14,839,408,448 \$133,255,129.32
2,690,546,350	\$21,858,305.62	14,864,054,554 \$133,496,120.98
2,713,710,626	\$22,042,154.32	14,887,218,830 \$133,679,969.68
2,751,720,734	\$22,369,511.42	14,925,228,938 \$134,007,326.78
2,780,598,961	\$22,610,116.59	14,954,107,165 \$134,247,931.95
2,820,302,286	\$22,982,077.26	14,993,810,490 \$134,619,892.62
2,864,342,956	\$23,314,553.61	15,037,851,160 \$134,952,368.97
2,865,685,320	\$23,322,443.07	15,039,193,524 \$134,960,258.43
2,894,775,097	\$23,559,592.04	15,068,283,301 \$135,197,407.40
2,930,166,839	\$23,819,287.65	15,103,675,043 \$135,457,103.01
2,960,248,285	\$24,060,847.42	15,133,756,489 \$135,698,662.78
2,985,931,321	\$24,279,083.61	15,159,439,525 \$135,916,898.97
3,010,064,925	\$24,471,202.76	15,183,573,129 \$136,109,018.12
3,011,983,370	\$24,480,389.54	15,185,491,574 \$136,118,204.90
3,026,419,569	\$24,598,533.45	15,199,927,773 \$136,236,348.81
3,044,154,914	\$24,764,728.01	15,217,663,118 \$136,402,543.37

	ı		I
3,068,094,029	\$24,961,462.50	15,241,602,233	\$136,599,277.86
3,086,935,197	\$25,133,986.49	15,260,443,401	\$136,771,801.85
3,110,046,730	\$25,350,156.69	15,283,554,934	\$136,987,972.05
3,127,590,343	\$25,519,486.68	15,301,098,547	\$137,157,302.04
3,155,942,346	\$25,734,783.30	15,329,450,550	\$137,372,598.66
3,157,133,362	\$25,747,935.76	15,330,641,566	\$137,385,751.12
3,217,705,678	\$26,158,318.43	15,391,213,882	\$137,796,133.79
3,256,095,707	\$26,477,939.15	15,429,603,911	\$138,115,754.51
3,283,361,502	\$26,738,371.85	15,456,869,706	\$138,376,187.21
3,307,126,206	\$26,930,391.74	15,480,634,410	\$138,568,207.10
3,343,185,839	\$27,241,899.25	15,516,694,043	\$138,879,714.61
3,371,522,878	\$27,478,361.09	15,545,031,082	\$139,116,176.45
3,411,773,172	\$27,864,715.13	15,585,281,376	\$139,502,530.49
3,457,285,400	\$28,220,513.36	15,630,793,604	\$139,858,328.72
3,484,043,755	\$28,433,969.14	15,657,551,959	\$140,071,784.50
3,517,891,152	\$28,677,927.66	15,691,399,356	\$140,315,743.02
3,546,212,003	\$28,900,536.87	15,719,720,207	\$140,538,352.23
3,568,769,778	\$29,097,356.98	15,742,277,982	\$140,735,172.34
3,592,388,790	\$29,289,435.81	15,765,896,994	\$140,927,251.17
3,604,996,672	\$29,390,569.21	15,778,504,876	\$141,028,384.57

	1	1
3,620,323,237	\$29,530,372.21	15,793,831,441 \$141,168,187.57
3,641,652,751	\$29,704,367.61	15,815,160,955 \$141,342,182.97
3,660,237,452	\$29,875,228.66	15,833,745,656 \$141,513,044.02
3,680,366,812	\$30,062,821.21	15,853,875,016 \$141,700,636.57
3,695,059,931	\$30,204,494.01	15,868,568,135 \$141,842,309.37
3,721,914,176	\$30,403,124.57	15,895,422,380 \$142,040,939.93
3,726,161,903	\$30,426,536.87	15,899,670,107 \$142,064,352.23
47,861,018	\$363,129.89	15,947,531,125 \$142,427,482.12
83,198,815	\$660,369.26	15,982,868,922 \$142,724,721.49
108,475,749	\$895,981.42	16,008,145,856 \$142,960,333.65
130,879,638	\$1,078,639.87	16,030,549,745 \$143,142,992.10
170,327,847	\$1,413,972.31	16,069,997,954 \$143,478,324.54
206,405,683	\$1,700,762.66	16,106,075,790 \$143,765,114.89
247,892,852	\$2,097,800.04	16,147,562,959 \$144,162,152.27
293,044,603	\$2,428,657.86	16,192,714,710 \$144,493,010.09
323,974,299	\$2,674,173.02	16,223,644,406 \$144,738,525.25
357,986,712	\$2,918,999.51	16,257,656,819 \$144,983,351.74
390,716,685	\$3,180,917.25	16,290,386,792 \$145,245,269.48
416,826,588	\$3,403,856.40	16,316,496,695 \$145,468,208.63
441,213,497	\$3,603,650.34	16,340,883,604 \$145,668,002.57

	Ī	ı
454,845,692	\$3,715,451.06	16,354,515,799 \$145,779,803.29
473,838,526	\$3,897,119.75	16,373,508,633 \$145,961,471.98
500,942,987	\$4,124,721.77	16,400,613,094 \$146,189,074.00
524,396,840	\$4,330,578.19	16,424,066,947 \$146,394,930.42
545,913,976	\$4,530,751.37	16,445,584,083 \$146,595,103.60
566,638,176	\$4,730,720.76	16,466,308,283 \$146,795,072.99
599,645,632	\$4,981,158.25	16,499,315,739 \$147,045,510.48
600,836,747	\$4,993,945.90	16,500,506,854 \$147,058,298.13
663,291,162	\$5,464,340.21	16,562,961,269 \$147,528,692.44
703,899,849	\$5,781,962.86	16,603,569,956 \$147,846,315.09
704,670,236	\$5,788,093.05	16,604,340,343 \$147,852,445.28
736,840,985	\$6,095,633.27	16,636,511,092 \$148,159,985.50
771,436,278	\$6,353,608.85	16,671,106,385 \$148,417,961.08
814,255,384	\$6,726,256.47	16,713,925,491 \$148,790,608.70
848,371,106	\$7,013,505.79	16,748,041,213 \$149,077,858.02
848,645,947	\$7,016,037.81	16,748,316,054 \$149,080,390.04
904,490,845	\$7,554,034.47	16,804,160,952 \$149,618,386.70
963,559,422	\$8,021,595.07	16,863,229,529 \$150,085,947.30
998,050,381	\$8,286,779.16	16,897,720,488 \$150,351,131.39
1,041,971,390	\$8,623,763.94	16,941,641,497 \$150,688,116.17

		.
1,082,269,492	\$8,963,303.67	16,981,939,599 \$151,027,655.90
1,117,132,860	\$9,272,621.97	17,016,802,967 \$151,336,974.20
1,147,074,330	\$9,525,498.89	17,046,744,437 \$151,589,851.12
1,166,822,360	\$9,679,344.56	17,066,492,467 \$151,743,696.79
1,191,466,681	\$9,903,666.70	17,091,136,788 \$151,968,018.93
1,224,166,276	\$10,184,943.89	17,123,836,383 \$152,249,296.12
1,252,543,166	\$10,445,988.01	17,152,213,273 \$152,510,340.24
1,283,251,564	\$10,734,993.20	17,182,921,671 \$152,799,345.43
1,307,905,844	\$10,973,622.60	17,207,575,951 \$153,037,974.83
1,345,780,932	\$11,262,844.37	17,245,451,039 \$153,327,196.60
1,347,363,920	\$11,278,168.80	17,247,034,027 \$153,342,521.03
1,418,304,289	\$11,916,415.83	17,317,974,396 \$153,980,768.06
1,478,694,320	\$12,564,316.03	17,378,364,427 \$154,628,668.26
1,482,913,524	\$12,605,505.20	17,382,583,631 \$154,669,857.43
1,505,030,499	\$12,801,998.00	17,404,700,606 \$154,866,350.23
1,546,193,180	\$13,215,500.22	17,445,863,287 \$155,279,852.45
1,618,596,374	\$14,009,725.57	17,518,266,481 \$156,074,077.80
1,663,761,977	\$14,526,408.12	17,563,432,084 \$156,590,760.35
1,722,872,944	\$15,121,697.07	17,622,543,051 \$157,186,049.30
1,773,842,110	\$15,655,345.83	17,673,512,217 \$157,719,698.06

	Ī		I
1,789,832,380	\$15,787,217.38	17,689,502,487	\$157,851,569.61
1,849,959,295	\$16,285,867.68	17,749,629,402	\$158,350,219.91
1,894,562,721	\$16,685,536.34	17,794,232,828	\$158,749,888.57
1,924,194,310	\$16,965,505.59	17,823,864,417	\$159,029,857.82
1,940,832,956	\$17,116,945.56	17,840,503,063	\$159,181,297.79
1,963,673,871	\$17,371,005.68	17,863,343,978	\$159,435,357.91
1,995,020,955	\$17,671,480.75	17,894,691,062	\$159,735,832.98
2,024,244,405	\$17,995,172.04	17,923,914,512	\$160,059,524.27
2,049,659,739	\$18,280,386.70	17,949,329,846	\$160,344,738.93
2,071,662,759	\$18,524,819.18	17,971,332,866	\$160,589,171.41
2,106,223,821	\$18,835,152.68	18,005,893,928	\$160,899,504.91
2,107,792,738	\$18,853,426.40	18,007,462,845	\$160,917,778.63
2,169,868,023	\$19,388,525.84	18,069,538,130	\$161,452,878.07
2,211,194,484	\$19,828,364.16	18,110,864,591	\$161,892,716.39
2,240,434,299	\$20,150,891.76	18,140,104,406	\$162,215,243.99
2,272,833,764	\$20,432,626.37	18,172,503,871	\$162,496,978.60
2,319,992,993	\$20,903,432.71	18,219,663,100	\$162,967,784.94
2,354,069,099	\$21,229,773.63	18,253,739,206	\$163,294,125.86
2,408,397,994	\$21,797,223.36	18,308,068,101	\$163,861,575.59
2,462,348,989	\$22,266,622.59	18,362,019,096	\$164,330,974.82
2,492,795,453	\$22,562,129.19	18,392,465,560	\$164,626,481.42

	ı		ı
2,533,549,430	\$22,899,560.38	18,433,219,537	\$164,963,912.61
2,567,219,583	\$23,199,371.79	18,466,889,690	\$165,263,724.02
2,587,895,316	\$23,388,599.20	18,487,565,423	\$165,452,951.43
2,621,514,012	\$23,719,269.39	18,521,184,119	\$165,783,621.62
2,638,682,593	\$23,865,157.50	18,538,352,700	\$165,929,509.73
2,658,660,366	\$24,086,752.61	18,558,330,473	\$166,151,104.84
2,683,295,222	\$24,314,603.95	18,582,965,329	\$166,378,956.18
2,702,481,371	\$24,540,471.15	18,602,151,478	\$166,604,823.38
2,724,645,574	\$24,792,273.89	18,624,315,681	\$166,856,626.12
2,742,453,882	\$24,993,237.96	18,642,123,989	\$167,057,590.19
2,774,226,917	\$25,272,398.30	18,673,897,024	\$167,336,750.53
2,775,621,274	\$25,287,656.56	18,675,291,381	\$167,352,008.79
2,832,783,751	\$25,765,677.80	18,732,453,858	\$167,830,030.03
2,870,163,008	\$26,157,568.96	18,769,833,115	\$168,221,921.19
2,894,813,824	\$26,440,375.06	18,794,483,931	\$168,504,727.29
2,922,058,020	\$26,679,910.28	18,821,728,127	\$168,744,262.51
2,957,291,702	\$27,029,717.90	18,856,961,809	\$169,094,070.13
2,986,505,740	\$27,315,181.67	18,886,175,847	\$169,379,533.90
3,018,444,120	\$27,672,117.37	18,918,114,227	\$169,736,469.60
3,070,174,768	\$28,160,726.88	18,969,844,875	\$170,225,079.11
3,099,605,053	\$28,438,435.79	18,999,275,160	\$170,502,788.02

1	I	
3,138,728,826	\$28,756,058.55	19,038,398,933 \$170,820,410.78
3,166,958,628	\$29,000,726.62	19,066,628,735 \$171,065,078.85
3,194,382,471	\$29,255,685.53	19,094,052,578 \$171,320,037.76
3,219,427,121	\$29,493,734.33	19,119,097,228 \$171,558,086.56
3,235,130,886	\$29,622,045.67	19,134,800,993 \$171,686,397.90
3,252,476,033	\$29,814,032.88	19,152,146,140 \$171,878,385.11
3,275,575,795	\$30,028,559.11	19,175,245,902 \$172,092,911.34
3,290,361,397	\$30,239,956.78	19,190,031,504 \$172,304,309.01
3,314,018,016	\$30,502,499.14	19,213,688,123 \$172,566,851.37
3,330,927,329	\$30,686,301.83	19,230,597,436 \$172,750,654.06
3,360,322,563	\$30,936,310.69	19,259,992,670 \$173,000,662.92
3,362,252,241	\$30,949,124.14	19,261,922,348 \$173,013,476.37
3,453,449,273	\$31,782,897.99	19,353,119,380 \$173,847,250.22
3,478,907,443	\$32,067,152.46	19,378,577,550 \$174,131,504.69
3,502,582,280	\$32,276,014.06	19,402,252,387 \$174,340,366.29
3,537,509,543	\$32,630,275.45	19,437,179,650 \$174,694,627.68
3,566,405,000	\$32,908,003.93	19,466,075,107 \$174,972,356.16
3,605,322,228	\$33,355,073.49	19,504,992,335 \$175,419,425.72
3,646,883,164	\$33,719,987.99	19,546,553,271 \$175,784,340.22
3,677,088,367	\$33,995,370.66	19,576,758,474 \$176,059,722.89
3,708,701,232	\$34,243,393.57	19,608,371,339 \$176,307,745.80
3,736,681,099	\$34,486,716.69	19,636,351,206 \$176,551,068.92

1	İ	
3,762,496,152	\$34,751,658.19	19,662,166,259 \$176,816,010.42
3,786,721,139	\$34,987,701.22	19,686,391,246 \$177,052,053.45
3,802,592,409	\$35,137,268.40	19,702,262,516 \$177,201,620.63
3,819,444,228	\$35,296,478.89	19,719,114,335 \$177,360,831.12
3,846,022,177	\$35,552,185.70	19,745,692,284 \$177,616,537.93
3,864,255,287	\$35,765,111.08	19,763,925,394 \$177,829,463.31
3,886,967,269	\$36,020,112.93	19,786,637,376 \$178,084,465.16
3,888,155,151	\$36,029,274.12	19,787,825,258 \$178,093,626.35
3,922,298,626	\$36,335,610.54	19,821,968,733 \$178,399,962.77
3,940,114,482	\$36,532,411.28	19,839,784,589 \$178,596,763.51
53,118,714	\$497,827.22	19,892,903,303 \$179,094,590.73
96,204,295	\$930,883.57	19,935,988,884 \$179,527,647.08
117,597,054	\$1,171,686.77	19,957,381,643 \$179,768,450.28
136,241,825	\$1,322,069.90	19,976,026,414 \$179,918,833.41
179,736,763 179,736,763	\$1,742,100.94 \$1,742,101.22	20,019,521,352 \$180,338,864.45 20,019,521,352 \$180,338,864.73
222,294,084	\$2,177,286.14	20,062,078,673 \$180,774,049.65
271,576,065	\$2,736,892.39	20,111,360,654 \$181,333,655.90
316,875,114	\$3,150,735.78	20,156,659,703 \$181,747,499.29
347,535,623	\$3,435,172.89	20,187,320,212 \$182,031,936.40
391,688,794	\$3,809,367.02	20,231,473,383 \$182,406,130.53
436,726,873	\$4,253,589.39	20,276,511,462 \$182,850,352.90

			•
446,634,902	\$4,314,138.98	20,286,419,491	\$182,910,902.49
476,771,741	\$4,618,374.92	20,316,556,330	\$183,215,138.43
493,660,834	\$4,771,136.02	20,333,445,423	\$183,367,899.53
517,518,662	\$5,030,968.81	20,357,303,251	\$183,627,732.32
545,310,522	\$5,298,562.53	20,385,095,111	\$183,895,326.04
546,855,566	\$5,307,775.42	20,386,640,155	\$183,904,538.93
571,999,312	\$5,597,011.67	20,411,783,901	\$184,193,775.18
600,475,816	\$5,916,847.71	20,440,260,405	\$184,513,611.22
620,972,514	\$6,141,318.32	20,460,757,103	\$184,738,081.83
652,650,415	\$6,431,871.92	20,492,435,004	\$185,028,635.43
686,338,952	\$6,831,859.76	20,526,123,541	\$185,428,623.27
719,247,632	\$7,230,631.73	20,559,032,221	\$185,827,395.24
767,704,475	\$7,702,182.53	20,607,489,064	\$186,298,946.04
821,102,159	\$8,116,345.66	20,660,886,748	\$186,713,109.17
868,040,565	\$8,582,243.47	20,707,825,154	\$187,179,006.98
913,737,302	\$9,044,586.94	20,753,521,891	\$187,641,350.45
957,165,778	\$9,522,332.00	20,796,950,367	\$188,119,095.51
1,008,855,071	\$10,009,229.34	20,848,639,660	\$188,605,992.85
1,047,168,821	\$10,376,538.38	20,886,953,410	\$188,973,301.89
1,101,204,586	\$10,863,431.06	20,940,989,175	\$189,460,194.57
1,101,313,533	\$10,864,758.66	20,941,098,122	\$189,461,522.17
1,150,347,796	\$11,321,864.17	20,990,132,385	\$189,918,627.68

	•		ı
1,180,340,225	\$11,616,593.36	21,020,124,814	\$190,213,356.87
1,197,883,031	\$11,775,113.83	21,037,667,620	\$190,371,877.34
1,220,401,300	\$12,016,473.10	21,060,185,889	\$190,613,236.61
1,253,385,444	\$12,310,889.38	21,093,170,033	\$190,907,652.89
1,275,392,602	\$12,566,803.02	21,115,177,191	\$191,163,566.53
1,300,899,115	\$12,852,894.64	21,140,683,704	\$191,449,658.15
1,320,237,374	\$13,070,066.77	21,160,021,963	\$191,666,830.28
1,349,545,248	\$13,339,541.75	21,189,329,837	\$191,936,305.26
1,425,450,781	\$13,863,844.57	21,265,235,370	\$192,460,608.08
1,439,563,561	\$13,941,184.59	21,279,348,150	\$192,537,948.10
1,476,729,462	\$14,236,007.75	21,316,514,051	\$192,832,771.26
1,503,449,529	\$14,414,698.13	21,343,234,118	\$193,011,461.64
1,542,951,644	\$14,707,293.16	21,382,736,233	\$193,304,056.67
1,575,481,570	\$14,940,253.03	21,415,266,159	\$193,537,016.54
1,620,741,063	\$15,301,396.50	21,460,525,652	\$193,898,160.01
1,668,116,778	\$15,618,921.59	21,507,901,367	\$194,215,685.10
1,699,371,546	\$15,835,954.31	21,539,156,135	\$194,432,717.82
1,737,495,252	\$16,080,299.46	21,577,279,841	\$194,677,062.97
1,764,245,861	\$16,256,975.23	21,604,030,450	\$194,853,738.74
1,800,923,231	\$16,537,061.59	21,640,707,820	\$195,133,825.10
1,831,844,042	\$16,749,444.26	21,671,628,631	\$195,346,207.77
1,847,485,222	\$16,851,343.10	21,687,269,811	\$195,448,106.61
1,869,773,975	\$17,026,146.44	21,709,558,564	\$195,622,909.95
1,897,593,321	\$17,219,220.61	21,737,377,910	\$195,815,984.12
1,919,975,936	\$17,395,688.95	21,759,760,525	\$195,992,452.46
1,946,152,012	\$17,601,290.31	21,785,936,601	\$196,198,053.82
1,979,679,139	\$17,825,200.32	21,819,463,728	\$196,421,963.83

1			•
1,999,566,998	\$17,978,626.65	21,839,351,587	\$196,575,390.16
2,000,078,539	\$17,982,772.99	21,839,863,128	\$196,579,536.50
2,051,773,443	\$18,325,335.70	21,891,558,032	\$196,922,099.21
2,097,393,243	\$18,656,943.27	21,937,177,832	\$197,253,706.78
2,129,125,942	\$18,908,501.53	21,968,910,531	\$197,505,265.04
2,159,829,867	\$19,115,010.02	21,999,614,456	\$197,711,773.53
2,211,684,270	\$19,487,634.24	22,051,468,859	\$198,084,397.75
2,234,674,805	\$19,635,359.73	22,074,459,394	\$198,232,123.24
2,294,181,312	\$20,102,872.24	22,133,965,901	\$198,699,635.75
2,342,529,805	\$20,431,364.93	22,182,314,394	\$199,028,128.44
2,376,815,865	\$20,671,653.33	22,216,600,454	\$199,268,416.84
2,417,920,670	\$20,928,745.56	22,257,705,259	\$199,525,509.07
2,449,777,409	\$21,148,090.30	22,289,561,998	\$199,744,853.81
2,474,250,660	\$21,330,650.19	22,314,035,249	\$199,927,413.70
2,501,156,810	\$21,512,670.66	22,340,941,399	\$200,109,434.17
2,516,956,602	\$21,615,428.30	22,356,741,191	\$200,212,191.81
2,536,850,004	\$21,771,676.44	22,376,634,593	\$200,368,439.95
2,562,493,624	\$21,947,421.68	22,402,278,213	\$200,544,185.19
2,582,416,974	\$22,104,836.47	22,422,201,563	\$200,701,599.98
2,606,382,601	\$22,289,861.93	22,446,167,190	\$200,886,625.44
2,620,517,608	\$22,402,356.89	22,460,302,197	\$200,999,120.40
2,654,308,301	\$22,623,766.53	22,494,092,890	\$201,220,530.04
2,655,704,231	\$22,636,258.64	22,495,488,820	\$201,233,022.15
2,709,996,355	\$22,976,672.93	22,549,780,944	\$201,573,436.44
2,710,375,832	\$22,979,636.27	22,550,160,421	\$201,576,399.78
2,752,583,904	\$23,280,794.56	22,592,368,493	\$201,877,558.07
2,782,248,997	\$23,516,272.35	22,622,033,586	\$202,113,035.86
2,807,138,941	\$23,678,083.56	22,646,923,530	\$202,274,847.07

ı			
2,841,578,351	\$23,926,630.16	22,681,362,940	\$202,523,393.67
2,871,451,839	\$24,136,437.81	22,711,236,428	\$202,733,201.32
2,913,403,726	\$24,471,020.18	22,753,188,315	\$203,067,783.69
2,959,345,536	\$24,776,289.34	22,799,130,125	\$203,373,052.85
2,990,455,017	\$24,988,022.25	22,830,239,606	\$203,584,785.76
3,024,971,658	\$25,199,174.83	22,864,756,247	\$203,795,938.34
3,055,434,333	\$25,403,223.23		\$203,999,986.74
3,056,951,081	\$25,408,316.73		\$204,005,080.24
3,083,199,086	\$25,600,350.30		\$204,197,113.81
3,110,065,000	\$25,779,667.41		\$204,376,430.92
3,123,197,192	\$25,867,674.29		\$204,464,437.80
3,140,226,147	\$26,000,299.72		\$204,597,063.23
3,166,287,785	\$26,184,531.03		\$204,781,294.54
3,187,192,359	\$26,342,499.82		\$204,939,263.33
3,268,966,205	\$26,923,155.54		\$205,519,919.05
3,285,105,213	\$27,051,054.27		\$205,647,817.78
3,314,515,393	\$27,241,367.94		\$205,838,131.45
3,371,190,578	\$27,591,974.12		\$206,188,737.63
3,405,582,792	\$27,838,218.56	23,245,367,381	\$206,434,982.07
3,430,111,418	\$28,027,882.94	23,269,896,007	\$206,624,646.45
3,453,432,126	\$28,176,282.51	23,293,216,715	\$206,773,046.02
3,486,192,779	\$28,411,001.82	23,325,977,368	\$207,007,765.33
3,515,926,550	\$28,620,635.91	23,355,711,139	\$207,217,399.42
3,551,737,160	\$28,905,468.05		\$207,502,231.56
3,591,363,645	\$29,167,412.92		\$207,764,176.43
3,618,192,639	\$29,341,442.89	23,457,977,228	\$207,938,206.40
3,650,482,026	\$29,539,168.80	23,490,266,615	\$208,135,932.31

•	-		
3,682,233,332	\$29,744,221.32	23,522,017,921	\$208,340,984.83
3,704,910,447	\$29,905,320.39	23,544,695,036	\$208,502,083.90
3,727,495,851	\$30,053,006.85	23,567,280,440	\$208,649,770.36
3,739,857,927	\$30,136,114.41	23,579,642,516	\$208,732,877.92
3,754,436,720	\$30,253,908.21	23,594,221,309	\$208,850,671.72
3,780,187,113	\$30,428,185.55	23,619,971,702	\$209,024,949.06
3,802,654,929	\$30,607,213.19	23,642,439,518	\$209,203,976.70
3,813,702,378	\$30,691,184.94	23,653,486,967	\$209,287,948.45
3,826,712,377	\$30,794,727.12	23,666,496,966	\$209,391,490.63
3,853,929,898	\$30,965,790.46	23,693,714,487	\$209,562,553.97
3,396,495	\$18,224.81	23,697,110,982	\$209,580,778.78
52,328,699	\$326,649.96	23,746,043,186	\$209,889,203.93
90,349,092	\$598,002.66	23,784,063,579	\$210,160,556.63
115,703,068	\$799,127.77	23,809,417,555	\$210,361,681.74
144,289,468	\$983,560.28	23,838,003,955	\$210,546,114.25
189,765,915	\$1,303,283.50	23,883,480,402	\$210,865,837.47
220,733,940	\$1,519,786.02	23,914,448,427	\$211,082,339.99
264,414,630	\$1,867,749.79	23,958,129,117	\$211,430,303.76
310,561,466	\$2,178,302.96	24,004,275,953	\$211,740,856.93
344,267,464	\$2,401,347.00	24,037,981,951	\$211,963,900.97
384,034,698	\$2,643,682.07	24,077,749,185	\$212,206,236.04
416,727,475	\$2,864,377.93	24,110,441,962	\$212,426,931.90
445,852,064	\$3,073,868.54	24,139,566,551	\$212,636,422.51
471,593,532	\$3,254,525.51	24,165,308,019	\$212,817,079.48
489,467,230	\$3,370,317.49	24,183,181,717	\$212,932,871.46
511,885,729	\$3,540,945.58	24,205,600,216	\$213,103,499.55
538,460,560	\$3,728,438.08	24,232,175,047	\$213,290,992.05
559,971,555	\$3,899,152.15	24,253,686,042	\$213,461,706.12
584,299,594	\$4,089,974.54	24,278,014,081	\$213,652,528.51

1			•
605,474,503	\$4,259,125.30		\$213,821,679.27
641,354,113	\$4,489,926.04	24,335,068,600	\$214,052,480.01
642,249,451	\$4,499,109.38	24,335,963,938	\$214,061,663.35
702,618,504	\$4,875,252.55	24,396,332,991	\$214,437,806.52
751,751,306	\$5,229,767.61	24,445,465,793	\$214,792,321.58
784,912,385	\$5,493,805.81	24,478,626,872	\$215,056,359.78
818,590,035	\$5,716,624.69	24,512,304,522	\$215,279,178.66
863,818,643	\$6,046,905.88	24,557,533,130	\$215,609,459.85
898,505,481	\$6,291,299.73	24,592,219,968	\$215,853,853.70
950,987,607	\$6,709,070.40	24,644,702,094	\$216,271,624.37
1,006,115,482	\$7,075,166.41	24,699,829,969	\$216,637,720.38
1,040,208,801	\$7,302,757.91	24,733,923,288	\$216,865,311.88
1,076,383,127	\$7,527,794.28	24,770,097,614	\$217,090,348.25
1,115,916,064	\$7,796,097.68	24,809,630,551	\$217,358,651.65
1,147,586,608	\$8,032,768.87	24,841,301,095	\$217,595,322.84
1,181,357,645	\$8,260,608.84	24,875,072,132	\$217,823,162.81
1,197,769,029	\$8,367,487.03	24,891,483,516	\$217,930,041.00
1,220,666,780	\$8,546,407.37	24,914,381,267	\$218,108,961.34
1,248,538,785	\$8,744,338.27	24,942,253,272	\$218,306,892.24
1,273,770,773	\$8,944,719.71	24,967,485,260	\$218,507,273.68
1,302,302,530	\$9,168,214.88	24,996,017,017	\$218,730,768.85
1,320,801,970	\$9,315,644.89	25,014,516,457	\$218,878,198.86
1,356,994,181	\$9,550,206.02	25,050,708,668	\$219,112,759.99
1,357,551,987	\$9,553,570.00	25,051,266,474	\$219,116,123.97
1,423,709,034	\$9,970,250.80	25,117,423,521	\$219,532,804.77
1,470,557,919	\$10,307,694.67	25,164,272,406	\$219,870,248.64
1,501,063,777	\$10,546,838.09	25,194,778,264	\$220,109,392.06
1,532,244,725	\$10,749,573.62	25,225,959,212	\$220,312,127.59
1,575,901,600	\$11,068,479.50	25,269,616,087	\$220,631,033.47

•		1	
1,612,377,317	\$11,323,671.08	25,306,091,804	\$220,886,225.05
1,659,672,163	\$11,700,972.91	25,353,386,650	\$221,263,526.88
1,709,710,263	\$12,037,291.96	25,403,424,750	\$221,599,845.93
1,752,597,267	\$12,321,564.54	25,446,311,754	\$221,884,118.51
1,789,182,511	\$12,547,822.14	25,482,896,998	\$222,110,376.11
1,791,315,253	\$12,564,267.57	25,485,029,740	\$222,126,821.54
1,828,148,683	\$12,813,250.84	25,521,863,170	\$222,375,804.81
1,866,456,369	\$13,086,969.10	25,560,170,856	\$222,649,523.07
1,895,413,354	\$13,291,047.46	25,589,127,841	\$222,853,601.43
1,907,839,805	\$13,377,766.58	25,601,554,292	\$222,940,320.55
1,931,804,673	\$13,561,469.10	25,625,519,160	\$223,124,023.07
1,964,112,964	\$13,786,052.13	25,657,827,451	\$223,348,606.10
1,989,754,663	\$13,984,519.61	25,683,469,150	\$223,547,073.58
2,010,755,692	\$14,155,582.87	25,704,470,179	\$223,718,136.84
2,032,986,649	\$14,333,212.42	25,726,701,136	\$223,895,766.39
2,071,482,836	\$14,581,736.71	25,765,197,323	\$224,144,290.68
2,072,581,901	\$14,592,417.10	25,766,296,388	\$224,154,971.07
2,143,512,582	\$15,036,111.73	25,837,227,069	\$224,598,665.70
2,192,452,015	\$15,389,218.52	25,886,166,502	\$224,951,772.49
2,227,269,037	\$15,666,087.45	25,920,983,524	\$225,228,641.42
2,264,683,976	\$15,911,159.09	25,958,398,463	\$225,473,713.06
2,316,128,908	\$16,289,076.19	26,009,843,395	\$225,851,630.16
2,354,864,500	\$16,560,503.91	26,048,578,987	\$226,123,057.88
2,404,239,403	\$16,959,327.67	26,097,953,890	\$226,521,881.64
2,466,855,852	\$17,388,027.64	26,160,570,339	\$226,950,581.61
2,506,534,026	\$17,651,094.10	26,200,248,513	\$227,213,648.07
2,550,732,043	\$17,930,753.73	26,244,446,530	\$227,493,307.70
2,585,604,822	\$18,167,150.60	26,279,319,309	\$227,729,704.57
2,618,204,362	\$18,394,008.92	26,311,918,849	\$227,956,562.89

•		1	
2,611,130,611	\$18,351,113.28	26,304,845,098	\$227,913,667.25
2,629,316,690	\$18,468,527.70	26,323,031,177	\$228,031,081.67
2,648,159,142	\$18,614,943.10	26,341,873,629	\$228,177,497.07
2,684,928,860	\$18,881,241.08	26,378,643,347	\$228,443,795.05
2,709,123,540	\$19,069,377.36	26,402,838,027	\$228,631,931.33
2,721,977,877	\$19,171,070.46	26,415,692,364	\$228,733,624.43
2,741,333,087	\$19,325,019.22	26,435,047,574	\$228,887,573.19
2,772,802,580	\$19,523,141.29	26,466,517,067	\$229,085,695.26
2,751,644,567	\$19,382,721.13	26,445,359,054	\$228,945,275.10
2,849,324,466	\$20,016,596.77	26,543,038,953	\$229,579,150.74
2,877,514,824	\$20,237,074.92	26,571,229,311	\$229,799,628.89
2,904,123,858	\$20,408,257.21	26,597,838,345	\$229,970,811.18
2,940,432,761	\$20,666,941.23	26,634,147,248	\$230,229,495.20
2,969,399,300	\$20,866,495.03	26,663,113,787	\$230,429,049.00
3,006,233,299	\$21,154,237.61	26,699,947,786	\$230,716,791.58
3,048,361,218	\$21,432,649.55	26,742,075,705	\$230,995,203.52
3,079,818,401	\$21,643,608.51	26,773,532,888	\$231,206,162.48
3,113,322,197	\$21,849,386.59	26,807,036,684	\$231,411,940.56
3,138,578,292	\$22,011,256.48	26,832,292,779	\$231,573,810.45
3,162,643,203	\$22,185,479.50	26,856,357,690	\$231,748,033.47
3,191,100,909	\$22,388,175.10	26,884,815,396	\$231,950,729.07
3,207,337,805	\$22,491,283.07	26,901,052,292	\$232,053,837.04
3,224,788,588	\$22,620,872.11	26,918,503,075	\$232,183,426.08
3,247,384,338	\$22,775,571.00	26,941,098,825	\$232,338,124.97
3,266,048,081	\$22,923,804.13	26,959,762,568	\$232,486,358.10
3,284,989,209	\$23,069,949.83	26,978,703,696	\$232,632,503.80
3,298,495,471	\$23,177,167.10	26,992,209,958	\$232,739,721.07
3,327,894,393	\$23,363,465.84	27,021,608,880	\$232,926,019.81
3,328,325,204	\$23,366,574.49	27,022,039,691	\$232,929,128.46

•	-		-
3,421,866,360	\$23,978,593.16	27,115,580,847	\$233,541,147.13
3,447,103,707	\$24,173,154.39	27,140,818,194	\$233,735,708.36
3,471,859,441	\$24,332,374.94	27,165,573,928	\$233,894,928.91
3,505,861,384	\$24,577,974.48	27,199,575,871	\$234,140,528.45
3,533,744,671	\$24,770,683.88	27,227,459,158	\$234,333,237.85
3,582,217,861	\$25,106,332.76	27,275,932,348	\$234,668,886.73
3,623,698,330	\$25,375,055.11	27,317,412,817	\$234,937,609.08
3,650,971,886	\$25,557,707.81	27,344,686,373	\$235,120,261.78
3,684,082,003	\$25,761,144.36	27,377,796,490	\$235,323,698.33
3,714,241,698	\$25,961,498.81	27,407,956,185	\$235,524,052.78
3,740,742,799	\$26,151,605.06	27,434,457,286	\$235,714,159.03
3,762,518,486	\$26,300,334.27	27,456,232,973	\$235,862,888.24
3,778,418,709	\$26,402,012.39	27,472,133,196	\$235,964,566.36
3,794,779,344	\$26,529,439.76	27,488,493,831	\$236,091,993.73
3,819,590,523	\$26,700,755.37	27,513,305,010	\$236,263,309.34
3,837,859,817	\$26,844,738.84	27,531,574,304	\$236,407,292.81
3,859,468,064	\$27,013,059.86	27,553,182,551	\$236,575,613.83
3,860,143,245	\$27,017,897.11	27,553,857,732	\$236,580,451.08
3,878,710,585	\$27,166,180.65	27,572,425,072	\$236,728,734.62
3,911,292,797	\$27,379,387.34	27,605,007,284	\$236,941,941.31
59,062,775	\$372,972.77	27,664,070,059	\$237,314,914.08
103,191,658	\$674,199.50	27,708,198,942	\$237,616,140.81
131,296,526	\$898,191.43	27,736,303,810	\$237,840,132.74
160,914,646	\$1,095,548.28	27,765,921,930	\$238,037,489.59
202,759,710	\$1,403,638.47	27,807,766,994	\$238,345,579.78
237,321,856	\$1,646,801.80	27,842,329,140	\$238,588,743.11
282,671,725	\$2,001,063.59	27,887,679,009	\$238,943,004.90
329,429,276	\$2,317,289.57	27,934,436,560	\$239,259,230.88
364,309,472	\$2,560,440.11	27,969,316,756	\$239,502,381.42

	-		_
404,348,705	\$2,815,322.51	28,009,355,989	\$239,757,263.82
436,883,117	\$3,038,220.10	28,041,890,401	\$239,980,161.41
463,530,150	\$3,236,829.65	28,068,537,434	\$240,178,770.96
490,704,788	\$3,420,321.83	28,095,712,072	\$240,362,263.14
508,909,965	\$3,544,091.22	28,113,917,249	\$240,486,032.53
530,724,642	\$3,709,038.82	28,135,731,926	\$240,650,980.13
557,053,516	\$3,893,958.11	28,162,060,800	\$240,835,899.42
557,832,260	\$3,898,653.75	28,162,839,544	\$240,840,595.06
557,833,613	\$3,898,654.82	28,162,840,897	\$240,840,596.13
581,586,878	\$4,087,482.19	28,186,594,162	\$241,029,423.50
610,566,146	\$4,313,632.35	28,215,573,430	\$241,255,573.66
630,217,592	\$4,470,568.33	28,235,224,876	\$241,412,509.64
662,229,407	\$4,679,289.99	28,267,236,691	\$241,621,231.30
663,439,142	\$4,691,386.08	28,268,446,426	\$241,633,327.39
728,146,035	\$5,104,450.95	28,333,153,319	\$242,046,392.26
776,027,532	\$5,447,942.56	28,381,034,816	\$242,389,883.87
809,599,228	\$5,715,491.26	28,414,606,512	\$242,657,432.57
854,184,770	\$6,037,764.25	28,459,192,054	\$242,979,705.56
877,589,319	\$6,198,731.83	28,482,596,603	\$243,140,673.14
917,965,687	\$6,492,818.70	28,522,972,971	\$243,434,760.01
969,687,922	\$6,905,789.14	28,574,695,206	\$243,847,730.45
1,027,336,913	\$7,297,785.20	28,632,344,197	\$244,239,726.51
1,068,604,923	\$7,591,491.77	28,673,612,207	\$244,533,433.08
1,112,914,871	\$7,885,965.28	28,717,922,155	\$244,827,906.59
1,168,464,040	\$8,276,090.78	28,773,471,324	\$245,218,032.09
1,199,718,411	\$8,489,677.28	28,804,725,695	\$245,431,618.59
1,219,361,583	\$8,622,678.61	28,824,368,867	\$245,564,619.92
1,242,194,439	\$8,798,756.06	28,847,201,723	\$245,740,697.37
1,271,984,129	\$9,010,894.16	28,876,991,413	\$245,952,835.47

1,297,403,426	\$9,206,775.83	28,902,410,710 \$246,148,717.14	
1,332,845,402	\$9,486,765.85	28,937,852,686 \$246,428,707.16	
1,348,888,564	\$9,613,450.09	28,953,895,848 \$246,555,391.40	
1,364,816,455	\$9,733,031.26	28,969,823,739 \$246,674,972.57	
1,366,809,034	\$9,751,232.47	28,971,816,318 \$246,693,173.78	
1,428,848,808	\$10,214,643.57	29,033,856,092 \$247,156,584.88	
1,491,889,013	\$10,723,994.18	29,096,896,297 \$247,665,935.49	
1,530,297,832	\$11,083,830.52	29,135,305,116 \$248,025,771.83	
1,546,072,233	\$11,184,255.15	29,151,079,517 \$248,126,196.46	
1,594,475,450	\$11,606,096.85	29,199,482,734 \$248,548,038.16	
1,634,701,661	\$11,948,343.68	29,239,708,945 \$248,890,284.99	
1,679,127,330	\$12,356,245.83	29,284,134,614 \$249,298,187.14	
1,729,508,679	\$12,759,508.36	29,334,515,963 \$249,701,449.67	
1,765,386,771	\$13,053,569.50	29,370,394,055 \$249,995,510.81	
1,806,318,496	\$13,355,199.33	29,411,325,780 \$250,297,140.64	
1,840,262,477	\$13,634,779.23	29,445,269,761 \$250,576,720.54	
1,869,237,841	\$13,887,950.72	29,474,245,125 \$250,829,892.03	
1,897,299,491	\$14,111,820.46	29,502,306,775 \$251,053,761.77	
1,917,198,714	\$14,261,021.20	29,522,205,998 \$251,202,962.51	
1,942,518,255	\$14,497,423.88	29,547,525,539 \$251,439,365.19	
1,978,645,355	\$14,796,128.60	29,583,652,639 \$251,738,069.91	
2,013,847,664	\$15,122,904.96	29,618,854,948 \$252,064,846.27	
2,018,418,224	\$15,155,839.09	29,623,425,508 \$252,097,780.40	

	ı		I
2,056,205,575	\$15,457,286.48	29,661,212,859	\$252,399,227.79
2,082,401,437	\$15,692,929.25	29,687,408,721	\$252,634,870.56
2,128,609,528	\$16,042,358.18	29,733,616,812	\$252,984,299.49
2,172,272,251	\$16,393,961.09	29,777,279,535	\$253,335,902.40
2,203,072,320	\$16,675,645.05	29,808,079,604	\$253,617,586.36
2,234,512,888	\$16,924,136.88	29,839,520,172	\$253,866,078.19
2,277,863,482	\$17,294,745.32	29,882,870,766	\$254,236,686.63
2,307,790,309	\$17,540,660.30	29,912,797,593	\$254,482,601.61
2,354,579,784	\$17,968,632.70	29,959,587,068	\$254,910,574.01
2,400,651,753	\$18,333,033.21	30,005,659,037	\$255,274,974.52
2,433,772,539	\$18,602,235.56	30,038,779,823	\$255,544,176.87
2,467,800,833	\$18,846,072.60	30,072,808,117	\$255,788,013.91
2,504,159,979	\$19,139,924.54	30,109,167,263	\$256,081,865.85
2,532,887,285	\$19,391,475.72	30,137,894,569	\$256,333,417.03
2,560,045,903	\$19,600,408.74	30,165,053,187	\$256,542,350.05
2,577,025,031	\$19,733,284.54	30,182,032,315	\$256,675,225.85
2,592,515,637	\$19,874,620.14	30,197,522,921	\$256,816,561.45
2,617,634,684	\$20,075,022.74	30,222,641,968	\$257,016,964.05
2,637,009,932	\$20,254,463.99	30,242,017,216	\$257,196,405.30
2,660,473,521	\$20,467,775.83	30,265,480,805	\$257,409,717.14
2,676,821,966	\$20,620,742.77	30,281,829,250	\$257,562,684.08
2,705,592,367	\$20,834,798.14	30,310,599,651	\$257,776,739.45
2,706,177,582	\$20,839,477.77	30,311,184,866	\$257,781,419.08

2,707,280,419	\$20,852,244.92	30,312,287,703	\$257,794,186.23
2,801,979,404	\$21,578,884.90	30,406,986,688	\$258,520,826.21
2,830,489,863	\$21,841,365.96	30,435,497,147	\$258,783,307.27
2,855,894,529	\$22,035,846.38	30,460,901,813	\$258,977,787.69
2,893,085,621	\$22,353,181.51	30,498,092,905	\$259,295,122.82
2,924,772,414	\$22,616,772.12	30,529,779,698	\$259,558,713.43
2,962,709,108	\$22,962,479.57	30,567,716,392	\$259,904,420.88
3,005,851,819	\$23,306,457.75	30,610,859,103	\$260,248,399.06
3,036,149,904	\$23,536,769.49	30,641,157,188	\$260,478,710.80
3,068,623,177	\$23,775,858.89	30,673,630,461	\$260,717,800.20
3,096,102,511	\$23,990,758.77	30,701,109,795	\$260,932,700.08
3,097,704,135	\$23,998,194.48	30,702,711,419	\$260,940,135.79
3,102,875,192	\$24,038,866.45	30,707,882,476	\$260,980,807.76
3,126,011,373	\$24,228,297.33	30,731,018,657	\$261,170,238.64
3,153,874,688	\$24,445,378.46	30,758,881,972	\$261,387,319.77
3,168,452,353	\$24,559,147.95	30,773,459,637	\$261,501,089.26
3,186,473,421	\$24,723,799.96	30,791,480,705	\$261,665,741.27
3,214,097,522	\$24,944,116.40	30,819,104,806	\$261,886,057.71
3,242,278,780	\$25,195,942.76	30,847,286,064	\$262,137,884.07
3,259,021,223	\$25,349,366.43	30,864,028,507	\$262,291,307.74
3,275,921,068	\$25,506,820.47	30,880,928,352	\$262,448,761.78
3,304,671,275	\$25,719,142.53	30,909,678,559	\$262,661,083.84
3,309,117,288	\$25,743,904.95	30,914,124,572	\$262,685,846.26
3,364,535,864	\$26,147,679.95	30,969,543,148	\$263,089,621.26
3,400,685,017	\$26,468,169.60	31,005,692,301	\$263,410,110.91
3,426,888,309	\$26,707,087.18	31,031,895,593	\$263,649,028.49

3,452,960,828	\$26,896,895.44	31,057,968,112	\$263,838,836.75
3,492,313,979	\$27,221,923.50	31,097,321,263	\$264,163,864.81
3,524,079,624	\$27,483,463.76	31,129,086,908	\$264,425,405.07
3,567,102,047	\$27,867,684.06	31,172,109,331	\$264,809,625.37
3,610,516,074	\$28,195,103.36	31,215,523,358	\$265,137,044.67
3,642,464,151	\$28,445,676.86	31,247,471,435	\$265,387,618.17
3,676,802,818	\$28,681,071.51	31,281,810,102	\$265,623,012.82
3,709,318,855	\$28,933,886.53	31,314,326,139	\$265,875,827.84
3,731,871,514	\$29,127,304.88	31,336,878,798	\$266,069,246.19
3,756,294,469	\$29,310,375.16	31,361,301,753	\$266,252,316.47
3,769,993,051	\$29,414,773.41	31,375,000,335	\$266,356,714.72
3,787,237,203	\$29,574,689.67	31,392,244,487	\$266,516,630.98
3,810,515,030	\$29,757,384.13	31,415,522,314	\$266,699,325.44
3,828,577,194	\$29,923,999.28	31,433,584,478	\$266,865,940.59
3,849,063,741	\$30,109,644.43	31,454,071,025	\$267,051,585.74
3,864,176,648	\$30,250,870.12	31,469,183,932	\$267,192,811.43
3,895,847,523	\$30,485,650.64	31,500,854,807	\$267,427,591.95

Daily Check

<u>C2</u>	<u>LPB</u>
24,601,578	15,191,368
6,305,351	12,195,195
35,169,651	3,826,862
21,467,287	21,122,847
21,931,835	5,736,860
6,632,080	19,760,714
16,820,743	14,751,322
15,656,748	10,208,573
9,036,661	9,673,406
5,740,094	7,746,729
12,954,433	2,144,847
12,204,752	11,546,570
14,536,749	3,510,981
16,123,333	5,716,486

13,791,245	946,071
12,453,570	3,609,661
620,680	3,311,920
23,632,298	29,594,285
26,992,908	24,472,292
23,928,546	6,250,970
12,998,811	11,931,324
24,365,293	14,753,710
11,697,806	14,630,112
35,070,131	8,562,292
25,469,872	27,931,871
20,558,109	7,946,159
9,824,708	21,428,812
16,519,755	17,263,683
19,079,818	8,866,413
1,881,590	12,635,430
15,408,913	10,083,345
15,817,809	3,666,340
16,761,126	10,284,145
18,786,613	3,324,635

20,241,189	11,889,131
15,134,380	(3,555,323)
14,111,790	5,045,590
331,157	2,199,501
27,710,018	30,735,806
28,077,324	21,143,994
26,611,343	7,696,839
16,205,025	14,396,601
32,199,913	19,263,048
15,828,579	11,571,416
42,241,061	5,770,213
28,640,913	24,015,290
28,008,688	13,805,257
13,172,399	24,453,292
22,944,352	18,363,890
22,763,539	8,743,939
14,951,558	18,877,285
7,495,499	6,436,767
18,661,290	2,432,037
22,424,228	10,860,003

	1
22,589,051	4,364,368
24,707,089	3,915,958
18,939,113	1,717,966
19,753,154	6,076,053
546,115	5,323,601
504,404	6,835,175
32,963,232	25,447,938
22,032,907	19,297,256
46,207,222	4,599,197
19,706,037	23,110,593
34,177,237	19,009,056
21,957,027	13,792,007
44,567,196	6,238,431
34,015,033	26,754,372
28,548,517	15,721,530
13,788,741	21,313,785
22,058,158	21,463,738
24,594,536	11,173,699
15,517,211	13,149,631
9,646,021	8,064,859

1		1
18,993,521	6,593,216	\$280,373.79
26,400,370	6,465,616	\$406,465.25
16,336,587	7,245,156	\$253,570.64
24,252,458	906,498	\$313,189.60
21,285,484	6,422,696	\$332,902.47
18,000,768	6,798,288	\$283,734.84
497,370	2,210,833	\$16,772.43
277,535	7,288,888	\$43,105.91
66,827,285	63,289,240	\$1,283,774.28
31,763,276	19,803,380	\$570,716.08
18,649,441	7,182,224	\$252,207.22
32,429,252	17,144,739	\$536,417.05
21,995,103	16,060,785	\$390,999.72
42,640,931	6,667,236	\$606,585.35
32,649,756	25,580,789	\$589,458.50
17,505,491	15,678,772	\$333,481.84
16,972,874	20,651,997	\$351,497.55
20,991,989	21,388,977	\$422,200.16
21,501,029	14,856,144	\$373,635.57
17,059,950	14,102,244	\$338,271.36

ĺ		
6,550,648	9,201,187	\$158,744.09
17,955,290	3,875,769	\$263,393.24
17,821,974	11,837,093	\$318,147.81
20,908,833	4,803,920	\$303,175.62
21,890,670	3,944,571	\$316,020.00
14,405,191	1,783,801	\$203,382.67
17,402,284	18,676,233	\$345,135.10
26,213,367	30,088,657	\$542,643.82
27,633,685	13,981,164	\$458,479.89
22,565,968	4,031,409	\$322,499.24
15,432,583	14,862,265	\$312,503.80
20,541,232	14,381,320	\$378,932.85
15,784,003	14,015,067	\$298,984.72
30,557,168	3,746,869	\$413,053.92
25,155,002	23,662,869	\$478,024.68
17,606,240	9,994,539	\$280,361.32
12,177,594	18,894,951	\$280,156.66
11,823,784	16,784,421	\$273,201.00
18,676,778	10,139,103	\$314,465.14
11,597,936	10,587,479	\$239,106.52

1		
5,994,281	8,156,385	\$150,798.91
14,353,325	3,929,446	\$211,847.45
12,883,637	10,816,736	\$246,175.31
15,340,017	1,225,507	\$206,760.25
17,234,238	3,680,006	\$253,669.04
14,325,467	2,177,897	\$202,970.17
13,392,522	4,697,440	\$209,224.08
304,440	305,543	\$6,911.84
141,575	2,450,490	\$24,850.98
70,920,681	53,303,165	\$1,290,152.25
12,739,175	11,966,114	\$245,058.24
25,678,613	16,312,229	\$435,451.95
17,124,114	20,292,856	\$336,832.33
29,375,712	4,126,203	\$415,513.57
23,279,363	18,852,989	\$424,650.30
15,233,116	13,262,609	\$280,793.77
12,440,712	20,013,351	\$290,011.91
16,754,561	13,082,812	\$318,677.97
27,471,831	11,697,272	\$430,906.09
3,370,212	11,082,709	\$137,536.73

	ı	
\$144,692.3	6,290,745	6,852,814
\$229,438.8	5,248,693	15,017,105
\$259,444.0	9,981,866	14,220,102
\$9,115.8	813,324	90,690
\$254,020.8	1,366,452	18,945,566
\$199,632.9	4,014,444	12,810,541
\$294,529.0	4,656,719	19,283,758
\$331,465.6	4,065,066	23,272,869
\$38,009.7	3,519,367	476,286
\$1,075,210.0	40,655,980	60,954,386
\$555,133.1	15,402,622	35,882,755
\$171,876.4	13,330,143	6,664,097
\$499,908.4	12,888,581	31,084,834
\$368,269.4	11,983,224	21,732,312
\$560,849.7	4,679,695	40,061,878
\$560,756.1	25,852,837	30,760,868
\$378,293.2	16,829,011	20,082,283
\$382,922.7	19,121,923	19,082,462
\$371,453.2	19,147,465	18,450,422
\$379,808.7	13,078,588	21,758,082

		•
16,164,218	9,894,546	\$288,648.06
6,720,317	5,600,248	\$139,937.53
18,545,652	4,580,924	\$275,622.21
16,416,661	12,703,303	\$299,239.66
258,695	291,173	\$6,075.80
18,826,784	2,549,325	\$265,309.98
15,707,468	4,773,238	\$240,660.94
23,475,072	3,922,249	\$341,518.61
17,014,582	15,568,643	\$332,492.31
42,619,180	25,616,428	\$726,264.01
23,307,488	17,173,592	\$433,542.08
28,913,785	2,567,802	\$388,617.91
17,861,198	13,678,350	\$318,614.93
32,330,735	11,957,181	\$512,336.27
19,509,527	12,216,913	\$338,899.42
44,538,169	4,293,193	\$616,454.63
29,789,654	22,552,782	\$533,874.59
22,122,873	14,040,973	\$389,251.30
20,354,767	21,632,613	\$409,840.67
20,473,287	17,050,884	\$396,054.03

		1
26,114,277	10,428,931	\$415,689.36
15,774,701	10,560,009	\$295,411.09
87,100	-	\$1,087.09
22,043,167	8,787,350	\$358,404.03
19,363,870	14,240,867	\$367,708.86
29,304,945	2,817,355	\$400,704.21
11,140,904	8,022,608	\$192,335.43
18,924,328	1,692,087	\$261,482.73
16,053,332	13,846,533	\$300,316.98
280,563	724,321	\$12,018.28
273,336	3,240,697	\$32,526.23
60,325,416	39,141,673	\$759,186.56
29,522,676	5,895,936	\$300,508.33
16,203,214	13,259,326	\$212,219.68
29,709,463	13,094,174	\$355,019.07
22,622,702	9,564,077	\$254,002.77
43,427,573	4,690,437	\$433,280.27
31,350,654	22,091,072	\$398,071.97
20,495,998	15,406,138	\$262,978.52
17,454,057	18,049,443	\$248,803.95

30,613,676	14,899,595	\$366,368.19
8,125,256	8,900,955	\$126,119.50
16,824,233	12,447,614	\$231,290.86
8,868,495	6,545,899	\$127,991.45
17,489,108	4,405,558	\$181,821.31
16,491,965	11,464,875	\$218,270.17
20,399,671	2,797,964	\$206,326.56
13,287,694	6,503,512	\$154,465.17
29,030,884	1,998,840	\$281,542.30
16,503,977	15,917,628	\$235,957.70
29,196,287	25,735,110	\$395,016.46
29,988,665	15,840,039	\$360,250.35
25,830,852	3,338,941	\$257,464.98
15,017,329	11,200,803	\$192,117.21
28,255,357	10,990,784	\$323,987.21
21,855,078	11,173,459	\$261,363.90
43,280,920	6,886,360	\$437,630.26
27,705,002	20,212,525	\$354,855.16
19,192,753	13,703,802	\$248,001.34
17,022,405	17,570,379	\$241,009.37

1		1
17,761,238	15,319,096	\$250,898.54
21,019,193	10,863,047	\$253,864.04
13,475,412	11,974,628	\$191,862.00
5,625,489	6,724,834	\$92,128.81
16,650,177	2,076,183	\$165,013.10
14,291,115	9,383,381	\$184,146.54
17,010,004	3,916,954	\$180,782.11
18,861,853	3,824,489	\$198,328.49
15,299,838	1,361,608	\$150,816.16
14,200,302	13,241,667	\$198,933.21
406,466	2,165,059	\$11,727.43
28,399,559	32,593,330	\$417,354.80
25,432,096	13,579,185	\$306,667.10
24,384,400	5,054,597	\$251,141.53
5,100,115	11,741,771	\$103,002.44
34,148,353	11,458,295	\$380,112.48
20,041,223	11,561,524	\$246,691.93
35,011,782	4,336,728	\$352,704.51
24,035,585	18,147,501	\$313,657.95
16,283,520	13,562,450	\$213,304.12

ĺ		
15,358,450	17,884,220	\$227,260.71
251,061	907,433	\$6,684.55
16,877,647	15,294,963	\$241,988.06
17,167,873	10,105,626	\$212,357.24
12,677,187	11,728,148	\$183,801.38
172,571	1,059,739	\$6,352.87
7,026,244	5,849,691	\$105,305.24
15,662,904	2,440,547	\$157,483.32
14,603,011	12,118,532	\$199,765.20
16,469,673	3,716,086	\$176,869.26
18,372,950	4,382,924	\$194,148.72
15,641,113	1,810,749	\$157,214.02
14,423,683	16,288,744	\$218,940.17
485,878	5,583,405	\$35,353.67
24,462,639	24,061,560	\$340,096.24
24,274,900	12,903,539	\$295,192.97
24,018,386	5,141,378	\$245,236.74
11,609,989	14,455,848	\$172,578.63
27,610,659	14,211,530	\$330,512.60
17,964,818	11,607,112	\$227,621.84

		1
34,029,522	4,403,434	\$343,808.82
24,808,591	23,829,411	\$341,285.35
17,235,449	13,563,180	\$224,347.08
14,863,671	20,351,695	\$234,425.88
13,766,692	16,091,934	\$217,247.12
16,082,197	9,376,627	\$198,866.35
10,687,339	11,948,093	\$166,792.40
6,911,601	7,703,598	\$108,866.96
13,352,740	4,548,777	\$143,744.39
11,433,763	9,628,567	\$158,582.39
15,047,629	2,709,642	\$156,525.29
18,157,893	3,385,635	\$188,237.05
13,394,106	1,776,009	\$135,445.22
12,523,888	15,267,488	\$190,536.52
180,574	2,556,834	\$16,652.18
24,608,562	30,068,231	\$372,402.09
23,903,663	12,737,145	\$290,997.47
21,037,216	4,820,537	\$218,090.23
12,594,888	14,097,136	\$179,995.13
22,954,404	12,002,987	\$279,230.18

		1
18,283,023	11,645,582	\$229,712.15
35,598,958	4,058,771	\$355,316.30
22,930,188	21,354,065	\$315,110.14
15,650,411	12,995,973	\$205,656.48
11,661,841	20,246,142	\$201,482.57
17,565,075	15,602,570	\$249,404.49
17,542,871	10,477,882	\$218,721.49
12,052,998	11,002,088	\$178,505.88
10,802,727	6,913,331	\$144,252.75
9,867,846	2,369,307	\$104,645.16
14,325,393	11,451,519	\$193,105.39
17,129,418	4,515,982	\$184,519.74
17,329,044	3,482,050	\$181,369.91
12,126,293	4,004,383	\$129,446.92
14,930,850	15,941,667	\$216,873.41
630,909	6,298,478	\$43,529.83
24,672,613	24,248,404	\$342,651.02
24,540,739	13,046,742	\$298,156.88
22,306,850	3,937,263	\$229,389.47
18,354,872	14,023,775	\$235,268.57

1		
29,718,997	15,230,861	\$353,326.75
19,621,727	15,074,038	\$262,916.77
41,046,204	5,664,241	\$410,875.64
30,728,683	24,248,014	\$396,526.67
20,356,065	13,546,829	\$255,588.53
16,363,035	21,287,603	\$254,294.59
21,238,161	16,496,770	\$292,181.77
23,897,383	11,944,539	\$284,625.74
13,014,173	11,657,114	\$192,485.73
7,411,537	7,619,750	\$118,912.31
21,402,416	5,828,405	\$225,260.41
18,680,549	9,878,667	\$230,276.79
22,238,436	3,479,359	\$226,275.38
23,073,507	3,821,606	\$237,326.94
21,223,271	1,547,721	\$206,877.95
19,631,825	14,951,666	\$255,285.28
323,813	2,690,268	\$24,852.62
33,258,399	35,575,981	\$487,251.75
225,614	358,254	-\$4,720.55
35,685,456	17,864,098	\$435,896.36

31,936,610	2,169,024	\$305,101.82
25,099,657	16,910,650	\$306,308.59
26,177,417	13,601,154	\$318,188.79
26,263,049	13,559,096	\$313,767.35
51,271,958	6,287,475	\$511,758.26
35,138,538	25,429,566	\$449,194.34
21,027,664	14,885,086	\$266,786.68
12,584,583	21,918,376	\$221,514.47
26,625,668	17,930,598	\$350,094.01
24,425,705	11,841,402	\$288,090.68
13,270,360	12,693,981	\$203,050.41
8,807,867	9,301,473	\$133,098.78
19,384,979	6,632,738	\$206,892.59
14,463,466	10,730,585	\$193,133.83
28,781,769	3,447,449	\$288,738.75
23,719,882	5,517,631	\$247,787.46
18,297,332	1,582,655	\$180,010.89
17,072,772	18,124,716	\$246,635.94
305,496	2,130,527	\$11,160.19
31,135,825	37,967,659	\$471,199.99

28,194,700 15,653,429 \$345,887.4 26,231,210 4,048,951 \$268,261.5 15,675,033 14,928,893 \$209,908.0 29,886,511 14,030,221 \$355,308.6 22,167,029 13,063,112 \$272,288.4 39,115,691 4,526,514 \$391,314.8 27,021,873 26,207,956 \$369,079.7 17,643,258 14,504,336 \$232,266.8 16,835,011 20,172,027 \$249,596.8 16,993,603 18,191,419 \$263,128.9 17,991,842 11,509,299 \$234,853.8 10,660,312 12,967,653 \$175,150.1 8,389,936 4,543,797 \$103,004.6 15,727,099 2,104,210 \$160,010.6
15,675,033 14,928,893 \$209,908.0 29,886,511 14,030,221 \$355,308.6 22,167,029 13,063,112 \$272,288.4 39,115,691 4,526,514 \$391,314.8 27,021,873 26,207,956 \$369,079.7 17,643,258 14,504,336 \$232,266.8 16,835,011 20,172,027 \$249,596.8 16,993,603 18,191,419 \$263,128.9 17,991,842 11,509,299 \$234,853.8 10,660,312 12,967,653 \$175,150.1 8,389,936 4,543,797 \$103,004.6
29,886,511 14,030,221 \$355,308.6 22,167,029 13,063,112 \$272,288.4 39,115,691 4,526,514 \$391,314.8 27,021,873 26,207,956 \$369,079.7 17,643,258 14,504,336 \$232,266.8 16,835,011 20,172,027 \$249,596.8 16,993,603 18,191,419 \$263,128.9 17,991,842 11,509,299 \$234,853.8 10,660,312 12,967,653 \$175,150.1 8,389,936 4,543,797 \$103,004.6
22,167,029 13,063,112 \$272,288.4 39,115,691 4,526,514 \$391,314.8 27,021,873 26,207,956 \$369,079.7 17,643,258 14,504,336 \$232,266.8 16,835,011 20,172,027 \$249,596.8 16,993,603 18,191,419 \$263,128.9 17,991,842 11,509,299 \$234,853.8 10,660,312 12,967,653 \$175,150.1 8,389,936 4,543,797 \$103,004.6
39,115,691 4,526,514 \$391,314.8 27,021,873 26,207,956 \$369,079.7 17,643,258 14,504,336 \$232,266.8 16,835,011 20,172,027 \$249,596.8 16,993,603 18,191,419 \$263,128.9 17,991,842 11,509,299 \$234,853.8 10,660,312 12,967,653 \$175,150.1 8,389,936 4,543,797 \$103,004.6
27,021,873 26,207,956 \$369,079.7 17,643,258 14,504,336 \$232,266.8 16,835,011 20,172,027 \$249,596.8 16,993,603 18,191,419 \$263,128.9 17,991,842 11,509,299 \$234,853.8 10,660,312 12,967,653 \$175,150.1 8,389,936 4,543,797 \$103,004.6
17,643,258 14,504,336 \$232,266.8 16,835,011 20,172,027 \$249,596.8 16,993,603 18,191,419 \$263,128.9 17,991,842 11,509,299 \$234,853.8 10,660,312 12,967,653 \$175,150.1 8,389,936 4,543,797 \$103,004.6
16,835,011 20,172,027 \$249,596.8 16,993,603 18,191,419 \$263,128.9 17,991,842 11,509,299 \$234,853.8 10,660,312 12,967,653 \$175,150.1 8,389,936 4,543,797 \$103,004.6
16,993,603 18,191,419 \$263,128.9 17,991,842 11,509,299 \$234,853.8 10,660,312 12,967,653 \$175,150.1 8,389,936 4,543,797 \$103,004.6
17,991,842 11,509,299 \$234,853.8 10,660,312 12,967,653 \$175,150.1 8,389,936 4,543,797 \$103,004.6
10,660,312 12,967,653 \$175,150.1 8,389,936 4,543,797 \$103,004.6
8,389,936 4,543,797 \$103,004.6
15,727,099 2,104,210 \$160,010.6
14,565,138 11,869,003 \$196,776.7
16,236,425 4,459,155 \$173,546.9
18,369,229 3,534,305 \$191,168.3
14,391,317 455,197 \$141,776.8
14,562,363 19,691,715 \$234,766.0
22,293,797 30,579,112 \$348,053.3

1		
18,568,875	14,402,235	\$247,129.96
23,869,886	3,787,614	\$242,160.73
12,305,144	13,383,209	\$171,504.83
22,259,988	11,234,318	\$267,804.19
16,715,369	11,444,243	\$213,886.34
31,279,526	4,245,187	\$316,858.52
21,088,845	22,001,276	\$296,639.07
8,815,979	12,482,216	\$141,577.96
18,359,120	17,829,737	\$252,409.90
15,633,028	15,246,087	\$231,361.57
288,012	10,204,013	\$69,152.26
20,454,796	12,372,264	\$257,145.18
13,436,429	4,028,824	\$148,117.07
13,682,563	4,151,543	\$146,817.89
12,697,216	12,433,697	\$179,097.07
16,154,935	2,812,976	\$167,103.86
14,938,915	3,049,732	\$156,345.48
14,436,246	1,468,051	\$143,575.87
12,034,981	13,543,521	\$180,425.06
347,904	432,138	\$6,391.53

		1
131,190	2,678,575	\$18,224.50
61,285,944	44,981,274	\$792,804.84
14,050,021	13,279,931	\$189,638.00
19,524,914	11,639,364	\$246,581.83
18,785,912	9,301,744	\$225,313.62
35,569,022	3,970,079	\$354,902.00
20,337,490	23,117,853	\$290,681.46
16,200,910	12,373,176	\$211,382.82
16,496,390	19,510,119	\$241,471.80
14,474,877	15,038,494	\$220,014.63
19,527,981	8,782,513	\$229,355.87
12,368,145	10,448,715	\$180,098.07
280,433	10,047,968	\$58,148.79
16,595,128	2,246,322	\$165,508.67
14,107,405	12,739,487	\$196,358.99
16,163,857	4,045,940	\$170,906.88
12,911,939	3,698,677	\$142,662.82
20,284,725	1,485,566	\$198,549.16
14,780,422	13,452,867	\$205,343.70
1,073,027	350,320	\$11,979.37

1		•
19,720,774	27,742,721	\$327,235.10
38,394,728	15,618,958	\$435,160.40
27,553,655	3,191,693	\$275,669.63
15,529,346	12,624,475	\$198,564.22
28,466,982	11,704,714	\$330,064.55
35,159,537	13,523,121	\$390,222.18
31,441,069	5,156,551	\$326,672.05
29,871,670	24,587,554	\$391,057.16
21,127,009	13,831,189	\$267,699.11
15,198,429	20,144,912	\$238,931.96
19,076,579	15,542,915	\$268,224.80
21,054,820	10,128,222	\$249,999.34
14,764,064	9,830,659	\$197,402.71
10,295,574	11,905,972	\$158,483.97
14,772,582	2,189,052	\$148,454.81
17,346,910	13,543,809	\$237,267.57
216,350	459,367	\$5,355.92
21,261,020	2,839,851	\$213,604.90
23,365,696	5,260,363	\$247,498.39
19,677,873	1,702,099	\$193,957.55

		1	
18,304,886	17,554,235	\$2	263,856.72
31,166,728	28,358,532	20.09	
30,389,872	13,699,857		
29,632,625	2,869,400		
17,996,085	19,914,247		
32,582,469	11,793,917		
23,430,387	10,452,591		
43,283,904	6,233,095		
31,308,556	21,457,467		
22,131,838	14,469,338		
16,858,093	20,362,827		
23,466,479	13,939,249		
29,155,611	8,875,545		
2,398,832	-		
9,139,557	20,747,910		
21,819,743	4,546,068		
16,709,789	15,421,009		
18,302,802	3,317,215		
21,986,439	4,012,492		
16,385,192	1,589,721		

15,652,466	14,296,048
66,724	1,806,440
179,308	1,333,150
57,955,167	38,922,884
25,481,679	4,044,931
16,265,107	12,015,152
26,352,759	16,007,794
21,015,331	10,824,127
41,931,151	4,480,232
26,476,019	19,667,717
19,241,263	12,684,874
17,253,941	18,736,523
17,879,429	16,730,757
21,551,083	12,575,429
15,890,187	8,467,086
7,761,384	12,791,452
16,891,973	3,642,454
15,519,068	10,708,842
20,227,629	3,452,471
21,818,078	4,269,040

16,301,992	1,683,789
16,224,494	15,033,477
30,112,845	28,855,059
29,078,644	12,918,828
23,244,638	3,082,908
19,721,931	10,967,899
21,583,196	28,856,019
16,823,740	(6,032,964)
42,664,463	5,400,812
25,450,361	19,481,330
17,704,345	11,936,372
16,145,182	17,478,865
17,671,211	15,856,028
15,888,204	12,969,079
14,206,377	7,589,902
6,514,228	6,955,957
14,531,089	4,220,420
13,927,053	10,118,733
2,383,603	2,631,944
31,159,007	3,314,481

14,567,859	1,820,285
12,971,709	14,002,083
243,065	256,796
223,263	1,050,574
49,082,215	39,735,734
22,774,729	1,871,377
13,441,023	9,723,253
26,721,318	11,288,790
18,572,947	10,305,280
34,631,357	5,071,968
23,699,586	20,341,084
233,566	1,108,798
17,930,920	11,158,857
16,726,447	18,665,295
15,942,379	14,139,067
16,926,139	8,756,897
12,861,581	11,272,023
107,165	1,811,280
7,530,257	6,905,942
15,827,585	1,907,760

14,502,010	9,437,105
15,458,704	3,382,464
19,710,523	3,401,010
16,149,368	1,394,245
13,917,303	14,434,700
172,667	1,018,349
25,240,386	35,331,930
25,053,025	13,337,004
24,502,389	2,763,406
14,427,392	9,337,312
24,987,656	11,071,977
18,363,945	9,973,094
36,645,834	3,604,460
26,242,115	19,270,113
15,780,230	10,978,125
15,537,301	18,310,096
14,137,919	14,182,932
17,045,556	5,512,219
12,909,520	10,709,492
6,113,632	6,494,250

13,094,000	2,232,565
12,619,012	8,710,502
15,559,219	3,025,482
16,969,727	3,159,633
13,458,444	1,234,675
12,350,428	14,503,817
382,659	3,865,068
25,081,486	22,779,532
21,615,146	13,722,651
23,218,248	2,058,686
13,846,320	8,557,569
26,658,355	12,789,854
20,237,966	15,839,870
37,787,122	3,700,047
22,552,008	22,599,743
18,735,097	12,194,599
14,588,661	19,423,752
17,198,509	15,531,464
17,444,562	8,665,341
13,386,174	11,000,735

6,889,507	6,742,688
17,240,194	1,752,640
17,299,831	9,804,630
18,514,018	4,939,835
18,119,468	3,397,668
19,079,820	1,644,380
16,428,520	16,578,936
312,397	878,718
33,987,237	28,467,178
20,726,713	19,881,974
86,717	683,670
28,754,783	3,415,966
18,542,861	16,052,432
30,462,004	12,357,102
22,955,447	11,160,275
194,133	80,708
51,712,074	4,132,824
35,062,078	24,006,499
18,653,691	15,837,268
22,926,154	20,994,855

	15,752,118	24,545,984
	9,298,906	25,564,462
	12,520,355	17,421,115
	10,545,530	9,202,500
	3,651,488	20,992,833
	10,531,481	22,168,114
	4,180,040	24,196,850
	4,115,412	26,592,986
	1,657,017	22,997,263
	18,343,495	19,531,593
	1,307,762	275,226
	33,125,251	37,815,118
	14,968,039	45,421,992
	2,376,667	1,842,537
609,995.02	10,169,632	11,947,343
	13,869,657	27,293,024
	7,673,842	64,729,352
	3,527,671	41,637,932
	16,418,823	42,692,144
665,520.31	9,928,907	41,040,259

4,601,743	11,388,527
28,574,208	31,552,707
24,270,910	20,332,516
17,291,152	12,340,437
8,521,653	8,116,993
19,601,106	3,239,809
20,721,482	10,625,602
23,992,368	5,231,082
21,165,636	4,249,698
19,475,766	2,527,254
17,337,669	17,223,393
668,492	900,425
29,498,052	32,577,233
28,610,628	12,715,833
24,040,586	5,199,229
18,674,040	13,725,425
31,748,819	15,410,410
22,431,283	11,644,823
41,893,048	12,435,847
27,893,766	26,057,229
19,530,672	10,915,792

18,974,777	21,779,200
17,067,289	16,602,864
10,940,921	9,734,812
19,973,124	13,645,572
7,700,833	9,467,748
16,632,405	3,345,368
14,481,072	10,153,784
16,908,750	2,277,399
18,613,010	3,551,193
15,872,656	1,935,652
14,530,873	17,242,162
191,013	1,203,344
24,947,288	32,215,189
24,442,915	12,936,342
21,567,095	3,083,721
15,121,096	12,123,100
22,997,912	12,235,770
19,054,486	10,159,552
27,067,805	4,870,575
31,226,923	20,503,725
18,220,614	11,209,671

17,169,356	21,954,417
13,116,063	15,113,739
15,827,843	11,596,000
13,327,092	11,717,558
6,272,660	9,431,105
14,412,665	2,932,482
13,298,348	9,801,414
16,569,913	(1,784,311)
19,045,424	4,611,195
14,424,262	2,485,051
12,776,214	16,619,020
270,400	1,659,278
46,682,075	44,514,957
21,591,546	3,866,624
13,146,144	10,528,693
23,837,855	11,089,408
18,412,393	10,483,064
35,001,650	3,915,578
22,013,369	19,547,567
17,939,361	12,265,842
12,461,386	19,151,479
12,996,102	14,983,765

17,778,449	8,036,604
13,936,158	10,288,829
8,833,229	7,038,041
11,247,488	5,604,331
16,699,455	9,878,494
15,815,552	2,417,558
18,777,540	3,934,442
576,406	611,476
17,170,636	16,972,839
15,279,101	2,536,755
31,136,253	21,982,461
27,871,303	15,214,278
18,145,044	3,247,715
7,182,025	11,462,746
27,545,769 -	15,949,169 -
31,271,957	11,285,364
44,553,400	4,728,581
26,186,722	19,112,327
18,138,967	12,521,542
22,031,414	22,121,757
29,622,263	15,415,816

1	
208,294	9,699,735
20,251,436	9,885,403
8,447,266	8,441,827
20,181,111	3,676,717
17,998,863	9,792,997
184,627	1,360,417
21,333,514	3,810,232
24,263,126	4,213,378
18,123,467	2,373,231
15,654,947	16,022,954
33,503,313	185,224
32,831,256	77,424
30,078,397	18,378,446
17,369,238	36,028,446
33,175,753	13,762,653
33,437,717	12,259,020
37,371,124	6,057,352
32,275,703	19,413,590
24,509,087	13,804,663
31,075,767	22,959,998
108,947	-
26,281,259	22,753,004

18,631,578	11,360,851
8,665,270	8,877,536
18,363,838	4,154,431
17,729,993	15,254,151
19,511,900	2,495,258
21,459,572	4,046,941
17,685,901	1,652,358
15,609,887	13,697,987
47,976,333	27,929,200
1,143,704	12,969,076
33,911,868	3,254,033
15,725,431	10,994,636
29,045,295	10,456,820
22,392,053	10,137,873
41,006,430	4,253,063
27,937,413	19,438,302
20,097,574	11,157,194
18,163,451	19,960,255
12,604,932	14,145,677
29,472,177	7,205,193
18,261,714	12,659,097
6,516,443	9,124,737
19,622,898	2,665,855
16,925,736	10,893,610
19,269,668	3,112,947
22,646,292	3,529,784
18,501,893	15,025,234

3,163,543
-
22,143,000
13,745,907
3,551,298
12,202,808
17,588,186
11,808,189
6,007,180
19,301,333
12,251,061
21,569,087
14,042,208
6,249,726
12,364,399
8,971,563
2,293,353
10,627,659
2,828,557
3,801,645
1,541,447
15,611,597
965,754
28,239,215
171,907
14,242,824
3,411,877
10,929,074

22,964,208	11,475,202
19,490,329	10,383,159
37,726,788	4,225,099
25,937,550	20,004,260
19,108,249	12,001,232
15,145,115	19,371,526
15,292,507	15,170,168
185,872	1,330,876
18,165,330	8,082,675
13,503,944	13,361,970
5,542,675	7,589,517
14,785,598	2,243,357
15,897,515	10,164,123
16,893,131	4,011,443
19,660,287	62,113,559
14,590,590	1,548,418
13,356,207	16,053,973
25,676,820	30,998,365
22,315,439	12,076,775
20,801,828	3,726,798
12,253,216	11,067,492
21,662,753	11,097,900
19,217,054	10,516,717
31,581,941	4,228,669
22,083,422	17,543,063
14,518,310	12,310,684
14,493,736	17,795,651

Ī	
15,252,005	16,499,301
14,729,149	7,947,966
10,888,279	11,697,125
5,563,893	6,798,183
14,271,569	307,224
14,539,513	11,210,880
19,893,913	2,573,903
8,124,849	2,922,600
11,586,342	1,423,657
12,370,969	14,846,552
317,097	3,079,398
24,150,443	24,781,761
23,776,557	14,243,836
22,328,741	3,025,235
15,218,369	13,368,031
28,097,915	17,378,532
19,929,734	11,038,291
38,970,223	4,710,467
26,677,798	19,469,038
19,164,347	14,541,651
17,114,276	22,652,958
17,943,422	14,749,355
19,539,797	9,584,792
14,179,659	11,561,809
7,919,868	9,953,830
18,546,548	3,871,951
16,888,656	9,686,175
18,630,060	2,880,935
20,824,499	3,503,540

1,754,645
18,369,926
708,646
33,053,438
15,593,191
3,616,797
14,258,629
13,665,154
11,547,790
5,388,390
23,503,840
14,195,061
19,958,182
17,192,018
8,347,936
16,411,082
9,407,078
2,968,493
9,915,948
3,233,643
4,586,831
1,797,416
17,357,534
323,775
35,330,581
16,209,672
4,066,645
14,584,824
12,752,396

23,600,882	12,874,835
42,965,662	4,329,184
28,941,208	21,096,892
22,583,525	20,303,479
15,921,171	20,664,073
1,501,935	630,807
19,673,469	17,159,961
21,976,512	16,331,174
16,173,996	12,782,989
8,199,724	4,226,727
20,237,962	3,726,906
19,837,209	12,471,082
21,601,511	4,040,188
22,950,792	(1,949,763)
20,441,086	1,789,871
19,080,774	19,415,413
183,669	915,396
33,478,158	37,452,523
32,752,607	16,186,826
30,765,579	4,051,443
21,246,309	16,168,630
36,802,813	14,642,119
25,484,273	13,251,319
48,596,972	777,931
34,939,782	27,676,667
22,772,937	16,905,237
21,255,062	22,942,955
18,812,812	16,059,967
20,820,953	11,778,587

1	
16,017,627	(23,091,378)
7,674,891	10,511,188
16,012,290	2,830,162
25,895,641	10,874,077
18,309,361	5,885,319
11,909,720	944,617
17,195,790	2,159,420
14,144,124	17,325,369
391,599	(21,549,612)
49,365,771	48,314,128
24,212,233	3,978,125
13,893,327	12,715,707
23,631,530	12,677,373
17,810,728	11,155,811
31,563,433	5,270,566
22,997,172	19,130,747
18,495,788	12,961,395
14,448,920	19,054,876
10,530,684	14,725,411
15,723,900	8,341,011
16,841,223	11,616,483
6,882,266	9,354,630
13,898,129	3,552,654
12,847,344	9,748,406
16,219,023	2,444,720
14,972,583	3,968,545
11,818,890	1,687,372
13,696,604	15,702,318
139,414	291,397

46,597,431	46,943,725
21,230,064	4,007,283
12,582,493	12,173,241
22,941,381	11,060,562
17,269,739	10,613,548
34,621,078	13,852,112
22,185,153	19,295,316
15,511,624	11,761,932
14,353,524	18,756,593
15,280,932	14,878,763
17,982,272	8,518,829
10,691,404	11,084,283
6,748,658	9,151,565
14,212,048	2,148,587
14,495,259	10,315,920
15,653,974	2,615,320
17,959,216	3,649,031
176,045	499,136
17,000,665	1,566,675
15,141,830	17,440,382
29,023,559	30,039,216
26,754,299	17,374,584
25,186,782	2,918,086
16,959,092	12,659,028
29,884,266	11,960,798
22,689,176	11,872,970
39,557,094	5,792,775
27,504,174	19,253,377
20,972,371	13,907,825

Ī			
18,548,644	21,490,589		
18,270,614	14,263,798		
19,407,060	7,239,973		
14,683,998	12,490,640		
8,575,348	9,629,829		
18,219,102	3,595,575		
16,436,435	9,892,439		
310,146	468,598		
(12,402)	13,755		
21,079,099	2,674,166		
24,304,774	4,674,494		
18,013,385	1,638,061		
15,290,436	16,721,379		
257,436	952,299		
32,585,206	32,121,687		
32,219,480	15,662,017		
30,359,387	3,212,309		
32,400,136	12,185,406		
11,956,800	11,447,749		
29,905,729	10,470,639		
47,033,135	4,689,100		
35,725,346	21,923,645		
27,203,712	14,064,298		
23,767,161	20,542,787		
32,232,247	23,316,922		
18,018,306	13,236,065		
9,456,413	10,186,759		
19,646,166	3,186,690		
19,793,262	9,996,428		

-	
19,699,121	5,720,176
22,610,083	12,831,893
23,128,536	(7,085,374)
12,466,464	3,461,427
292,990	1,699,589
32,517,655	29,522,119
39,305,120	23,735,085
35,430,781	2,978,038
3,327,181	12,447,220
36,045,470	12,357,747
29,679,214	10,546,997
38,775,006	5,650,663
31,202,198	19,179,151
24,111,415	11,766,677
18,505,372	22,426,353
21,499,120	12,444,861
21,626,711	7,348,653
16,228,586	11,833,064
8,770,072	11,129,151
22,916,428	2,403,113
24,423,148	11,703,952
31,415,494	3,786,815
347,451	4,223,109

20,546,087	17,241,264
24,098,000	2,097,862
24,333,182	21,874,909
27,313,213	16,349,510
27,108,862	3,691,207
19,280,239	12,160,329
29,275,198	14,075,396
19,763,944	10,162,883
40,951,029	5,838,446
27,782,950	18,289,019
20,970,870	12,149,916
14,269,495	19,758,799
21,874,946	14,484,200
19,209,517	9,517,789
14,462,145	12,696,473
8,295,642	8,683,486
15,922,358	(431,752)
14,486,536	10,632,511
16,842,079	2,533,169
19,645,848	3,817,741
14,979,685	1,368,760
14,161,638	14,608,763
60,069	525,146

•	
149,332	953,505
52,450,228	42,248,757
25,145,836	3,364,623
14,061,327	11,343,339
25,947,367	11,243,725
21,763,565	9,923,228
32,530,976	5,405,718
25,936,588	17,206,123
16,942,194	13,355,891
15,257,246	17,216,027
15,096,459	12,382,875
126,342	1,475,282
3,871,753	1,299,304
14,595,670	8,540,511
13,137,474	14,725,841
8,120,700	6,456,965
15,784,204	2,236,864
15,046,522	12,577,579
19,234,382	8,946,876
17,896,732	(1,154,289)
15,113,076	1,786,769
13,552,485	15,197,722
369,628	4,076,385
26,481,980	28,936,596
25,690,333	10,458,820
22,635,338	3,567,954

13,175,050	12,897,469
25,129,075	14,224,076
20,984,743	10,780,902
35,931,550	7,090,873
23,347,851	20,066,176
19,226,801	12,721,276
13,086,010	21,252,657
16,430,716	16,085,321
15,747,517	6,805,142
11,658,164	12,764,791
5,992,389	7,706,193
15,077,006	2,167,146
13,230,569	10,047,258
15,343,519	2,718,645
16,937,207	3,549,340
13,757,839	1,355,068
14,641,607	17,029,268

\$0.00

\$0.00

\$0.00

\$0.00

\$0.00

\$0.00

\$0.00

\$0.00

\$0.00

\$0.00

\$0.00

\$0.00

\$0.00

\$0.00

\$0.00

\$0.00

-\$0.01

\$0.01

-\$0.01

-\$0.01

\$0.01

\$0.00

\$0.03

-\$0.01

\$0.01

\$0.00

\$0.00

-\$0.01

\$0.02

-\$0.01

\$0.00

\$0.00

\$0.01

-\$0.01

-\$0.01

-\$0.01

\$0.01

\$0.02

-\$0.01

\$0.01

-\$0.01

\$0.01

-\$0.01

\$0.01

\$0.01

-\$0.01

\$0.01

\$0.00

-\$0.01

\$0.00

-\$0.01

\$0.00

\$0.01

\$0.00

-\$0.01

\$0.00

-\$0.02

-\$0.01

\$0.01

\$0.00

\$0.00

-\$0.01

\$0.00

\$0.01

\$0.01

\$0.00

-\$0.01

\$0.01

-\$0.01

\$0.01

\$0.00

\$0.00

-\$0.01

\$0.00

-\$0.01

\$0.00

-\$0.01

\$0.00

-\$0.01

\$0.01

-\$0.02

\$0.01

\$0.00

\$0.00

\$0.00

\$0.00

\$0.01

\$0.00

\$0.00

-\$0.01

\$0.00

\$0.00

\$0.01

\$0.01

\$0.00

\$0.01

\$0.00

\$0.01

-\$0.01

\$0.00

\$0.00

\$0.00

\$0.00

\$0.01

-\$0.01

\$0.01

\$0.01

-\$0.01

\$0.00

\$0.00

-\$0.01

-\$0.01

-\$0.01

\$0.00

\$0.00

\$0.00

\$0.01

-\$0.01

\$0.01

\$0.01

-\$0.02

-\$0.01

-\$0.01

-\$0.01

\$0.00

\$0.02

\$0.00

-\$0.01

-\$0.01

\$0.00

-\$0.02

\$0.00

-\$0.01

\$0.01

\$0.01

-\$0.01

\$0.01

\$0.00

-\$0.01

-\$0.02

\$0.03

\$0.00

-\$0.01

\$0.00

\$0.00

\$0.01

-\$0.01

-\$0.01

\$0.00

\$0.00

\$0.01

\$0.00

-\$0.01

\$0.00

\$0.00

-\$0.02

\$0.00

-\$0.01

-\$0.01

-\$0.02

\$0.01

\$0.00

\$0.02

-\$0.01

\$0.01

\$0.00

-\$0.01

-\$0.01

\$0.00

-\$0.01

\$0.01

\$0.01

\$0.00

\$0.00

\$0.00

-\$0.02

-\$0.01

\$0.01

\$0.00

-\$0.01

\$0.00

-\$0.01

\$0.01

\$0.00

\$0.00

-\$0.01

-\$0.01

\$0.02

-\$0.01

\$0.00

\$0.01

-\$0.02

\$0.00

\$0.01

\$0.01

\$0.02

\$0.00

-\$0.01

\$0.00

\$0.01

-\$0.01

\$0.00

\$0.00

-\$0.01

-\$0.01

\$0.00

-\$0.01

\$0.01

\$0.00

\$0.01

-\$0.01

\$0.01

-\$0.01

PSNH Funding LLC 3 Principal & Interest Payments

PSNH Funding LLC 3 Principal Payments

PSNH Funding LLC 3 Interest Payments

PSNH Funding LLC 3 Recurring Expenses payable in February and August

15.411 runding Elec of Finicipal & Interest Layments				,	erpair r ayanc.			1 D. 111 1 unu.	-5 LLC 0 III	er est i nymen				y and ragust	
			cheduled	A-2 Scheduled	A-3 Scheduled	Total Principal		A-1 Scheduled	A-2 Scheduled	A-3 Scheduled	Total Interest				
			yment	Payment	Payment	Payment	Date	Payment	Payment	Payment	Payment		dministration Fee		otal Recurring Expenses
5/8/2018 S - S - S - S - S - S - S - S - S - S		8/2018 S 1/2019 S 30.7	726,922.04		2 -	\$ 30,726,922.04	5/8/2018 2/1/2019	S 5.332.139.44	5 2 050 441 00	S 8.029.203.31	\$ 16,219,784,54	5/8/2018 \$ 2/1/2019 \$	37,500.00	S - S S 158,915.80 S	196,415.80
21/2019 \$ 5.352,159.44 \$ 30,726,922.04 \$ 2,858,441.80 \$ - \$ 8,029,205.31 \$ - \$ 46,9 \$ 1/2019 \$ 3,174,027.52 \$ 21,604,867.07 \$ 1,956,348.00 \$ - \$ 5,495,272.22 \$ - \$ 32,2				-		\$ 30,726,922.04 \$ 21,604,867.07									196,415.80
			604,867.07	-			8/1/2019			\$ 5,495,272.22		8/1/2019 \$	37,500.00	\$ 158,915.80 \$	
2/1/2020 \$ 2.839.800.22 \$ 21,604.867.07 \$ 1,956.348.00 \$ - \$ 5,495.272.22 \$ - \$ 31.8 8/1/2020 \$ 2.505.572.93 \$ 21.604.867.07 \$ 1,956.348.00 \$ - \$ 5,495.272.22 \$ - \$ 31.8			604,867.07	-		\$ 21,604,867.07	2/1/2020			\$ 5,495,272.22		2/1/2020 \$	37,500.00	\$ 158,915.80 \$	196,415.80
8/1/2020 \$ 2,505,572,93 \$ \$21,604,867.07 \$ 1,956,348.00 \$ - \$ 5,495,272.22 \$ - \$ 31,5 2/1/2021 \$ 2,171,345.64 \$ 21,604,867.07 \$ 1,956,348.00 \$ - \$ 5,495,272.22 \$ - \$ 31,2			604,867.07	-		\$ 21,604,867.07	8/1/2020	\$ 2,505,572.93		\$ 5,495,272.22		8/1/2020 \$	37,500.00	\$ 158,915.80 \$	196,415.80
			604,867.07			\$ 21,604,867.07	2/1/2021			\$ 5,495,272.22		2/1/2021 \$	37,500.00	\$ 158,915.80 \$	196,415.80
8/1/2021 \$ 1,837,118.34 \$ 21,604,867.07 \$ 1,956,348.00 \$ - \$ 5,495,272.22 \$ - \$ 30.8			604,867.07	s -		\$ 21,604,867.07	8/1/2021				\$ 9,288,738.57	8/1/2021 \$	37,500.00	\$ 158,915.80 \$	196,415.80
2/1/2022 \$ 1,502,891.05 \$21,604,867.07 \$ 1,956,348.00 \$ - \$ 5,495,272.22 \$ - \$30,5			604,867.07	s -		\$ 21,604,867.07	2/1/2022				\$ 8,954,511.27	2/1/2022 \$	37,500.00	\$ 158,915.80 \$	196,415.80
8/1/2022 \$ 1.168.663.75 \$ 21.604.867.07 \$ 1.956.348.00 \$ - \$ 5.495.272.22 \$ - \$ 30.2			604.867.07	S -		\$ 21.604.867.07	8/1/2022				\$ 8.620.283.98	8/1/2022 \$	37.500.00	S 158.915.80 S	196.415.80
2/1/2023 \$ 834.436.46 \$21.604.867.07 \$ 1.956.348.00 \$ - \$ 5.495.272.22 \$ - \$29.8			604.867.07	s -		\$ 21.604.867.07	2/1/2023				\$ 8.286.056.69	2/1/2023 \$	37.500.00	S 158.915.80 S	196.415.80
8/1/2023 \$ 500,209.17 \$21,604,867.07 \$ 1,956,348.00 \$ - \$ 5,495,272.22 \$ - \$29.5			604,867.07	s -		\$ 21,604,867.07	8/1/2023				\$ 7,951,829.39	8/1/2023 \$	37,500.00	\$ 158,915.80 \$	196,415.80
2/1/2024 \$ 165,981.87 \$10,729,274.33 \$ 1,956,348.00 \$10,875,592.74 \$ 5,495,272.22 \$ - \$29,2				\$ 10,875,592.74		\$ 21,604,867.07	2/1/2024	\$ 165,981.87			\$ 7,617,602.10	2/1/2024 \$	37,500.00	\$ 158,915.80 \$	196,415.80
8/1/2024 S - S - \$ 1,765,698.86 \$21,604,867.07 \$ 5,495,272.22 \$ - \$28.8		1/2024 S		\$ 21,604,867.07		\$ 21,604,867.07	8/1/2024	s -		\$ 5,495,272.22		8/1/2024 \$	37,500.00	\$ 158,915.80 \$	196,415.80
2/1/2025 \$ - \$ - \$ 1,386,965.54 \$21,604,867.07 \$ 5,495,272.22 \$ - \$28,4		1/2025 \$		\$ 21,604,867.07		\$ 21,604,867.07	2/1/2025	S -		\$ 5,495,272.22		2/1/2025 \$	37,500.00	\$ 158,915.80 \$	196,415.80
8/1/2025 \$ - \$ - \$ 1,008,232.22 \$ 21,604,867.07 \$ 5,495,272.22 \$ - \$28,1		1/2025 \$		\$ 21,604,867.07		\$ 21,604,867.07	8/1/2025	S -		\$ 5,495,272.22		8/1/2025 \$	37,500.00	\$ 158,915.80 \$	196,415.80
2/1/2026 \$ - \$ - \$ 629,498.90 \$21,604,867.07 \$ 5,495,272.22 \$ - \$27.7		1/2026 S	- :	\$ 21,604,867.07		\$ 21,604,867.07	2/1/2026	S -		\$ 5,495,272.22		2/1/2026 \$	37,500.00	\$ 158,915.80 \$	196,415.80
8/1/2026 \$ - \$ - \$ 250,765.58 \$14,304,938.98 \$ 5,495,272.22 \$ 7,299,928.09 \$27.3		1/2026 S	- :			\$ 21,604,867.07	8/1/2026	S -	\$ 250,765.58	\$ 5,495,272.22		8/1/2026 \$	37,500.00	\$ 158,915.80 \$	196,415.80
2/1/2027 S - S - S - S - S 5.356.062.60 \$21.604.867.07 \$26.9		1/2027 S	- :		\$ 21.604.867.07		2/1/2027	S -	S -	\$ 5.356.062.60		2/1/2027 \$	37.500.00	S 158.915.80 S	196.415.80
8/1/2027 \$ - \$ - \$ - \$ 4,944,057.78 \$21,604,867.07 \$26,5		1/2027 S	- :		\$ 21,604,867.07		8/1/2027	S -		\$ 4,944,057.78		8/1/2027 \$	37,500.00	\$ 158,915.80 \$	196,415.80
2/1/2028 \$ - \$ - \$ - \$ 4,532,052.97 \$21,604,867.07 \$26,1		1/2028 \$	- :		\$ 21,604,867.07		2/1/2028	S -	S -	\$ 4,532,052.97		2/1/2028 \$	37,500.00	\$ 158,915.80 \$	196,415.80
8/1/2028 \$ - \$ - \$ - \$ - \$ 4,120,048.15 \$21,604,867.07 \$25,7		1/2028 S	- :		\$ 21,604,867.07		8/1/2028	S -	S -		\$ 4,120,048.15	8/1/2028 \$	37,500.00	\$ 158,915.80 \$	196,415.80
2/1/2029 \$ - \$ - \$ - \$ - \$ 3,708,043.34 \$21,604,867.07 \$25,3		1/2029 \$			\$ 21,604,867.07		2/1/2029	S -	S -	\$ 3,708,043.34		2/1/2029 \$	37,500.00	\$ 158,915.80 \$	196,415.80
8/1/2029 \$ - \$ - \$ - \$ - \$ 3,296,038.52 \$21,604,867.07 \$24,9		1/2029 \$	- :		\$ 21,604,867.07		8/1/2029	S -	S -	\$ 3,296,038.52		8/1/2029 \$	37,500.00	\$ 158,915.80 \$	196,415.80
2/1/2030 \$ - \$ - \$ - \$ - \$ 2,884,033.71 \$21,604,867.07 \$24.4		1/2030 \$	- :		\$ 21,604,867.07		2/1/2030	S -	S -	\$ 2,884,033.71		2/1/2030 \$	37,500.00	\$ 158,915.80 \$	196,415.80
8/1/2030 \$ - \$ - \$ - \$ - \$ 2,472,028.89 \$21,604,867.07 \$24,0		1/2030 \$	- :		\$ 21,604,867.07		8/1/2030	S -	S -		\$ 2,472,028.89	8/1/2030 \$	37,500.00	\$ 158,915.80 \$	196,415.80
2/1/2031 S - S - S - S - S 2.060.024.08 \$21.604.867.07 \$23.6		1/2031 S	- :		\$ 21.604.867.07		2/1/2031	S -	S -		\$ 2.060.024.08	2/1/2031 \$	37.500.00	S 158.915.80 S	196.415.80
8/1/2031 \$ - \$ - \$ - \$ 1,648,019.26 \$21,604,867.07 \$23,2		1/2031 \$	- :		\$ 21,604,867.07		8/1/2031	S -	S -	\$ 1,648,019.26		8/1/2031 \$	37,500.00	\$ 158,915.80 \$	196,415.80
2/1/2032 \$ - \$ - \$ - \$ 1,236,014.45 \$21,604,867.07 \$22,8		1/2032 \$	- :		\$ 21,604,867.07		2/1/2032	S -	S -		\$ 1,236,014.45	2/1/2032 \$	37,500.00	\$ 158,915.80 \$	196,415.80
8/1/2032 \$ - \$ - \$ - \$ 824,009.63 \$21,604,867.07 \$22,4		1/2032 \$	- :		\$ 21,604,867.07		8/1/2032	S -	S -	\$ 824,009.63	\$ 824,009.63	8/1/2032 \$	37,500.00	\$ 158,915.80 \$	196,415.80
2/1/2033 \$ - \$ - \$ - \$ 412,004.82 \$21,604,867.07 \$22,0	5,871.89 \$ 0.00 2/	1/2033 \$	- :	s -	\$ 21,604,867.07	\$ 21,604,867.07	2/1/2033	S -	S -	\$ 412,004.82	\$ 412,004.82	2/1/2033 \$	37,500.00	\$ 158,915.80 \$	196,415.80
\$ 22.032.186.39 \$ 235.900.000.00 \$ 27.463.082.90 \$ 111.600.000.00 \$ 127.950.724.83 \$ 288.163.200.00 \$ 813	09.194.12	S 235	5.900.000.00	\$ 111.600.000.00	S 288.163.200.00	S 635.663.200.00		\$22,032,186.39	\$27.463.082.90	\$127.950.724.83	\$177.445.994.12	8/1/2033 \$	37,500.00 \$1.125.000.00	\$ 158,915.80 \$ \$4.767,474.00	196,415.80 \$5.892.474.00

PSNH Funding LLC 3 Expenses

<u>Date</u>	<u>Payee</u>	<u>Description</u>
6/12/18	Fitch	Surveillance - 5/15/18 through 5/14/19
6/20/18	PSNH Funding LLC - BofA	bank fees for Feb 18 - Feb 19
8/1/18	Ropes & Gray	June and July 2018 services
2/6/19	Finsight	17g5 services - 12 months starting 1/16/19
2/6/19	PSNH Funding LLC - BofA	bank fees for Mar 19 - Feb 20
4/11/19	CSC	Independent director fee - annual ending 4/30/20
4/11/19	Toppan Merrill	Printing of Feb 19 10-D
4/11/19	Ropes & Gray	Jan and Feb 2019 services
4/29/19	Fitch	Surveillance - 5/15/19 through 5/14/20
4/29/19	Deloitte	Auditors services for year end 2018
4/29/19	Ropes & Gray	Mar 2019 services
4/29/19	Toppan Merrill	Printing of 2018 10-K
5/21/19	Moody's	Rating Agency fees Apr 2018 - Mar 2019
5/21/19	S&P	Rating Agency fees May 2018 - Apr 2020
7/26/19	BNY Mellon	Trustee Fees May 8, 2019 - May 7, 2020
7/26/19	Emmet	Legal fees
8/15/19	Ropes & Gray	Jul 2019 services
9/9/19	Toppan Merrill	Printing of August 1, 2019 10-D
10/16/19	Ropes & Gray	Aug 2019 services
2/5/20	Finsight	17g5 services - 12 months starting 1/16/20
2/26/20	PSNH Funding LLC - BofA	bank fees for Mar 20 - Feb 21
2/28/20	Ropes & Gray	Jan 2020 services
3/17/20	Deloitte	Auditors services for year end 2019
3/19/20	Toppan Merrill	Printing of February 1, 2020 10-D
4/7/20	CSC	Independent director fee - annual ending 4/30/20
4/7/20	Ropes & Gray	Feb 2020 services
4/9/20	Ropes & Gray	Mar 2020 services
4/15/20	Fitch	Surveillance - 5/15/20 through 5/14/21
4/22/20	Moody's	Rating Agency fees Apr 2019 - Mar 2020
5/18/20	Toppan Merrill	Printing of December 31, 2019 10-K
6/12/20	BNY Mellon	Trustee Fees May 8, 2020 - May 7, 2020
7/10/20	S&P	Rating Agency fees May 2020 - Apr 2020
7/15/20	PSNH Funding LLC - BofA	bank fees

8/25/20	Ropes & Gray	Legal Fees Jul 1, 2020 - Jul 31, 2020
9/11/20	Ropes & Gray	Legal Fees Aug 1, 2020 - Aug 31, 2020
11/3/20	Toppan Merrill	Printing of August 1, 2020 10-D
2/4/21	Deloitte	Auditors services for year end 2020
2/24/21	Toppan Merrill	Printing of February 1, 2021 10-D
2/26/21	Finsight	17g5 services - 12 months starting 1/16/21
4/13/21	Fitch	Surveillance - 5/15/21 through 5/14/22
4/13/21	CSC	Independent director fee - annual ending 4/30/22
4/20/21	Moody's	Rating Agency fees Apr 2020 - Mar 2021
4/23/21	Ropes & Gray	Legal Fees Jan 1, 2021 - Mar 31, 2021
5/12/21	S&P	Rating Agency fees May 2021 - Apr 2022
6/11/21	Toppan Merrill	Printing of December 31, 2020 10-K
8/13/21	BNY Mellon	Trustee Fees May 8, 2021 - May 7, 2022
8/13/21	PSNH Funding LLC - BofA	bank fees
8/27/21	Emmet	Legal fees
8/30/21	Toppan Merrill	Printing of August 1, 2021 10-D
12/15/21	Ropes & Gray	Legal Fees Jul 1, 2021 - Aug 31, 2021
1/26/22	Finsight	17g5 services - 12 months starting 1/16/22
3/17/22	Toppan Merrill	Printing of February 1, 2022 10-D
3/29/22	CSC	Independent director fee
4/5/22	Toppan Merrill	Printing of December 31, 2021 10-K
4/7/22	Moody's	Rating Agency fees Apr 2021 - Mar 2022
4/8/22	Fitch	Surveillance - 5/15/22 through 5/14/23
5/4/22	Bank of America	Bank Fees
5/6/22	Ropes & Gray	Legal Fees Jan 1, 2022 - Mar 31, 2022
5/11/22	S&P	Rating Agency fees May 2022 - Apr 2023

Total Expenses to date

Amount

\$10,000.00
\$435.00
\$1,899.17
\$1,000.00
\$360.00
\$2,500.00
\$855.00
\$23,893.45
\$10,000.00
\$155,000.00
\$16,614.06
\$1,475.00
\$27,500.00
\$20,000.00
\$3,767.50
\$1,537.80
\$3,584.35
\$870.00
\$3,502.80
\$1,000.00
\$800.00
\$7,132.60
\$155,000.00
\$1,000.00
\$2,500.00
\$1,318.60
\$13,955.25
\$10,000.00
\$28,050.00
\$1,485.00
\$3,602.50

\$20,000.00 \$556.00 \$691.60

\$2,305.65

\$895.00

\$161,000.00

\$945.00

\$1,000.00

\$10,000.00

\$2,500.00

\$28,611.00

\$12,798.78

\$20,000.00

\$1,350.00

\$3,410.00

\$868.00

\$1,328.80

\$985.00

\$2,832.90

\$1,000.00

\$1,050.00

\$2,500.00

\$1,935.00

\$29,183.00

\$10,000.00

\$443.20

\$28,360.74

\$20,000.00

\$877,187.75

PSNH Funding LLC 3 General/Excess Funds Interest Earned Account #s 272512 and 272513

Month/Year	AC 272512 Interest <u>Earned</u>	AC 272513 Interest <u>Earned</u>	Total Interest <u>Earned</u>	Cumulative Interest <u>Earned</u>
Jul-18	\$3,110.03	\$0.00	\$3,110.03	\$3,110.03
Aug-18	\$12,227.52	\$0.00	\$12,227.52	\$15,337.55
Sep-18	\$24,045.30	\$0.00	\$24,045.30	\$39,382.85
Oct-18	\$36,778.43	\$0.00	\$36,778.43	\$76,161.28
Nov-18	\$54,436.10	\$0.00	\$54,436.10	\$130,597.38
Dec-18	\$67,156.99	\$0.00	\$67,156.99	\$197,754.37
Jan-19	\$83,777.56	\$0.00	\$83,777.56	\$281,531.93
Feb-19	\$99,584.10	\$0.00	\$99,584.10	\$381,116.03
Mar-19	\$21,480.51	\$450.19	\$21,930.70	\$403,046.73
Apr-19	\$35,832.79	\$503.74	\$36,336.53	\$439,383.26
May-19	\$45,019.80	\$488.48	\$45,508.28	\$484,891.54
Jun-19	\$55,061.08	\$502.82	\$55,563.90	\$540,455.44
Jul-19	\$59,871.90	\$473.71	\$60,345.61	\$600,801.05
Aug-19	\$64,462.33	\$463.92	\$64,926.25	\$665,727.30
Sep-19	\$13,091.87	\$4,344.57	\$17,436.44	\$683,163.74
Oct-19	\$21,115.66	\$4,027.97	\$25,143.63	\$708,307.37
Nov-19	\$28,101.65	\$3,840.73	\$31,942.38	\$740,249.75
Dec-19	\$30,277.33	\$3,321.64	\$33,598.97	\$773,848.72
Jan-20	\$35,551.80	\$3,290.72	\$38,842.52	\$812,691.24
Feb-20	\$39,537.50	\$3,145.63	\$42,683.13	\$855,374.37
Mar-20	\$9,181.65	\$481.45	\$9,663.10	\$865,037.47
Apr-20	\$10,672.15	\$341.94	\$11,014.09	\$876,051.56
May-20	\$5,182.01	\$116.93	\$5,298.94	\$881,350.50

Jun-20	\$1,760.93	\$31.58	\$1,792.51	\$883,143.01
Jul-20	\$1,501.56	\$22.31	\$1,523.87	\$884,666.88
Aug-20	\$1,420.96	\$18.13	\$1,439.09	\$886,105.97
Sep-20	\$220.05	\$0.00	\$220.05	\$886,326.02
Oct-20	\$362.58	\$0.00	\$362.58	\$886,688.60
Nov-20	\$96.23	\$0.00	\$96.23	\$886,784.83
Dec-20	\$117.40	\$0.00	\$117.40	\$886,902.23
Jan-21	\$370.92	\$0.00	\$370.92	\$887,273.15
Feb-21	\$267.22	\$0.00	\$267.22	\$887,540.37
Mar-21	\$194.89	\$76.98	\$271.87	\$887,812.24
Apr-21	\$339.59	\$85.01	\$424.60	\$888,236.84
May-21	\$405.32	\$78.62	\$483.94	\$888,720.78
Jun-21	\$289.52	\$46.54	\$336.06	\$889,056.84
Jul-21	\$123.30	\$16.72	\$140.02	\$889,196.86
Aug-21	\$136.02	\$17.21	\$153.23	\$889,350.09
Sep-21	\$32.22	\$16.39	\$48.61	\$889,398.70
Oct-21	\$52.61	\$15.85	\$68.46	\$889,467.16
Nov-21	\$75.80	\$16.33	\$92.13	\$889,559.29
Dec-21	\$227.13	\$38.60	\$265.73	\$889,825.02
Jan-22	\$168.22	\$24.76	\$192.98	\$890,018.00
Feb-22	\$126.71	\$15.90	\$142.61	\$890,160.61
Mar-22	\$29.11	\$1.44	\$30.55	\$890,191.16
Apr-22	\$1,291.74	\$34.83	\$1,326.57	\$891,517.73
May-22	\$4,407.92	\$87.50	\$4,495.42	\$896,013.15
Jun-22			\$0.00	\$896,013.15
Jul-22			\$0.00	\$896,013.15
Aug-22			\$0.00	\$896,013.15

PSNH Funding LL General Sub Acco Account # 2725

¹ On the 7/31/2020 Debt Service payment, BNY Mellon transferred too much mor subaccount. They transferred the interest posted to the excess funds account 7/2 back to the excess funds subaccount to correct.

<u>Date</u>	Amount Remitted	Interest <u>Earned</u>	Debt Service <u>Payment</u>	Transfers to/ from Subaccts
6/6/18	\$416,741.50			
6/7/18	\$166,183.77			
6/8/18	\$485,992.20			
6/11/18	\$413,972.88			
6/12/18	\$342,886.63			
6/13/18	\$212,611.15			
6/14/18	\$324,903.74			
6/15/18	\$276,053.09			
6/18/18	\$194,155.00			
6/19/18	\$137,283.44			
6/20/18	\$182,070.08			
6/21/18	\$237,761.80			
6/22/18	\$212,935.80			
6/25/18	\$258,891.83			
6/27/18	\$190,244.20			
6/28/18	\$179,650.72			
6/29/18	\$32,350.98			
7/2/18	\$500,168.01			
7/3/18	\$523,704.14	\$3,110.03		
7/5/18	\$350,902.92			
7/5/18	\$245,614.40			

v Agrees to the 9/30/2020 Trustee Statement

7/6/18	\$415,271.98	
7/9/18	\$247,530.78	
7/10/18	\$526,034.52	
7/11/18	\$524,129.73	
7/12/18	\$313,331.74	
7/13/18	\$258,574.99	
7/16/18	\$347,828.79	
7/17/18	\$290,801.43	
7/18/18	\$128,152.57	
7/19/18	\$272,324.64	
7/20/18	\$227,638.96	
7/23/18	\$294,585.80	
7/24/18	\$264,687.64	
7/25/18	\$359,898.07	
7/26/18	\$159,877.32	
7/27/18	\$222,684.29	
7/30/18	\$16,425.00	
7/31/18	\$569,211.66	
8/1/18	\$521,252.28	
8/2/18		\$12,227.52
8/3/18	\$395,083.34	
8/6/18	\$298,992.61	
8/7/18	\$541,713.89	
8/8/18	\$288,553.31	
8/9/18	\$598,384.53	
8/10/18	\$530,791.45	
8/13/18	\$454,088.62	
8/14/18	\$329,162.38	

8/15/18	\$431,358.35	
8/16/18	\$365,436.10	
8/17/18	\$332,362.30	
8/20/18	\$149,164.52	
8/21/18	\$262,360.78	
8/22/18	\$372,942.64	
8/23/18	\$327,796.80	
8/24/18	\$352,623.00	
8/27/18	\$261,839.34	
8/28/18	\$303,083.72	
8/29/18	\$43,248.45	
8/30/18	\$55,168.87	
8/31/18	\$596,746.83	
9/4/18	\$448,120.82	
9/4/18	\$618,655.18	
9/5/18	\$406,409.16	\$24,045.30
9/6/18	\$570,139.16	
9/7/18	\$382,202.67	
9/10/18	\$625,656.18	
9/11/18	\$615,592.50	
9/12/18	\$469,493.64	
9/13/18	\$323,467.29	
9/14/18	\$438,594.74	
9/17/18	\$402,410.87	
9/18/18	\$310,689.16	
9/19/18	\$201,161.10	
9/20/18	\$280,373.79	
9/21/18	\$406,465.26	

9/24/18	\$253,570.63	
9/25/18	\$313,189.61	
9/26/18	\$332,902.48	
9/27/18	\$283,734.83	
9/28/18	\$16,772.43	
10/1/18	\$43,105.88	
10/2/18		\$36,778.43
10/3/18	\$1,283,774.29	
10/4/18	\$570,716.07	
10/5/18	\$252,207.22	
10/9/18	\$536,417.05	
10/9/18	\$390,999.73	
10/10/18	\$606,585.33	
10/11/18	\$589,458.51	
10/12/18	\$333,481.84	
10/15/18	\$351,497.55	
10/16/18	\$422,200.15	
10/17/18	\$373,635.58	
10/18/18	\$338,271.37	
10/19/18	\$158,744.10	
10/22/18	\$263,393.23	
10/23/18	\$318,147.79	
10/24/18	\$303,175.63	
10/25/18	\$316,019.99	
10/26/18	\$203,382.68	
10/29/18	\$345,135.09	
10/30/18	\$542,643.83	
10/31/18	\$458,479.88	

11/1/18	\$322,499.23	
11/2/18	\$312,503.81	\$54,436.10
11/5/18	\$378,932.84	
11/7/18	\$298,984.72	
11/8/18	\$413,053.93	
11/9/18	\$478,024.88	
11/13/18	\$280,361.33	
11/13/18	\$280,156.66	
11/14/18	\$273,200.99	
11/15/18	\$314,465.14	
11/16/18	\$239,106.52	
11/19/18	\$150,798.91	
11/20/18	\$211,847.46	
11/21/18	\$246,175.31	
11/23/18	\$206,760.27	
11/23/18	\$253,669.05	
11/26/18	\$202,970.16	
11/27/18	\$209,224.08	
11/28/18	\$6,911.84	
11/29/18	\$24,850.99	
11/30/18	\$1,290,152.25	
12/3/18	\$245,058.23	
12/4/18	\$435,451.94	\$67,156.99
12/5/18	\$336,832.33	
12/6/18	\$415,513.58	
12/7/18	\$424,650.09	
12/10/18	\$280,793.78	
12/12/18	\$290,011.90	

12/13/18	\$318,677.97	
12/14/18	\$430,906.09	
12/17/18	\$137,536.74	
12/18/18	\$144,692.33	
12/19/18	\$229,438.82	
12/20/18	\$259,444.02	
12/24/18	\$9,115.85	
12/26/18	\$254,020.90	
12/26/18	\$199,632.92	
12/27/18	\$294,529.01	
12/28/18	\$331,465.63	
12/31/18	\$38,009.77	
1/2/19	\$1,075,209.99	
1/2/19	\$555,133.18	
1/3/19	\$171,876.49	\$83,777.56
1/3/19 1/4/19	\$171,876.49 \$499,908.48	\$83,777.56
		\$83,777.56
1/4/19	\$499,908.48	\$83,777.56
1/4/19 1/7/19	\$499,908.48 \$368,269.48	\$83,777.56
1/4/19 1/7/19 1/8/19	\$499,908.48 \$368,269.48 \$560,849.71	\$83,777.56
1/4/19 1/7/19 1/8/19 1/9/19	\$499,908.48 \$368,269.48 \$560,849.71 \$560,756.14	\$83,777.56
1/4/19 1/7/19 1/8/19 1/9/19 1/10/19	\$499,908.48 \$368,269.48 \$560,849.71 \$560,756.14 \$378,293.21	\$83,777.56
1/4/19 1/7/19 1/8/19 1/9/19 1/10/19 1/11/19	\$499,908.48 \$368,269.48 \$560,849.71 \$560,756.14 \$378,293.21 \$382,922.72	\$83,777.56
1/4/19 1/7/19 1/8/19 1/9/19 1/10/19 1/11/19 1/14/19	\$499,908.48 \$368,269.48 \$560,849.71 \$560,756.14 \$378,293.21 \$382,922.72 \$371,453.24	\$83,777.56
1/4/19 1/7/19 1/8/19 1/9/19 1/10/19 1/11/19 1/14/19 1/15/19	\$499,908.48 \$368,269.48 \$560,849.71 \$560,756.14 \$378,293.21 \$382,922.72 \$371,453.24 \$379,808.78	\$83,777.56
1/4/19 1/7/19 1/8/19 1/9/19 1/10/19 1/11/19 1/14/19 1/15/19 1/16/19	\$499,908.48 \$368,269.48 \$560,849.71 \$560,756.14 \$378,293.21 \$382,922.72 \$371,453.24 \$379,808.78 \$288,648.06	\$83,777.56
1/4/19 1/7/19 1/8/19 1/9/19 1/10/19 1/11/19 1/14/19 1/15/19 1/16/19 1/17/19	\$499,908.48 \$368,269.48 \$560,849.71 \$560,756.14 \$378,293.21 \$382,922.72 \$371,453.24 \$379,808.78 \$288,648.06 \$139,937.53	\$83,777.56

```
1/23/19
                $41,369.00
1/24/19
               $265,309.97
1/25/19
               $240,660.94
1/28/19
               $341,518.60
1/29/19
               $332,492.32
1/31/19
               $726,264.01
2/1/19
               $433,542.08
                                          ($46,946,706.59)
                                                             ($259,457.16)
2/4/19
               $388,617.91
                             $99,584.10
2/5/19
               $318,614.93
2/6/19
               $512,336.26
2/7/19
               $338,899.43
2/8/19
               $616,454.62
2/11/19
               $533,874.58
2/12/19
               $389,251.31
2/13/19
               $409,840.67
               $396,054.04
2/14/19
2/15/19
               $415,689.36
2/19/19
               $295,411.09
2/19/19
                 $1,087.10
2/20/19
               $358,404.04
2/21/19
               $367,708.87
2/22/19
               $400,704.21
2/25/19
               $192,335.43
2/26/19
               $261,482.73
2/27/19
               $300,316.97
2/28/19
                $12,018.29
3/1/19
                $32,526.22
3/4/19
               $759,186.55
3/4/19
               $300,508.35
                             $21,480.51
3/6/19
               $212,219.69
3/7/19
               $355,019.08
3/8/19
               $254,002.78
3/11/19
               $433,280.27
               $398,071.95
3/12/19
3/13/19
               $262,978.52
3/14/19
               $248,803.95
3/15/19
               $366,368.19
```

```
3/18/19
               $126,119.51
3/20/19
               $231,290.87
3/21/19
               $127,991.45
3/22/19
               $181,821.33
3/25/19
               $218,270.17
3/26/19
               $206,326.57
3/27/19
               $154,465.16
3/28/19
               $281,542.29
3/29/19
               $235,957.71
4/1/19
               $395,016.45
4/2/19
               $360,250.35
                            $35,832.79
4/3/19
               $257,464.99
4/4/19
               $192,117.23
4/5/19
               $323,987.18
4/8/19
               $261,363.90
4/9/19
               $437,630.27
4/10/19
               $354,855.16
4/11/19
               $248,001.34
4/12/19
               $241,009.38
4/15/19
               $250,898.53
4/16/19
               $253,864.03
4/17/19
               $191,862.01
4/18/19
                $92,128.82
4/19/19
               $165,013.10
4/22/19
               $184,146.54
4/23/19
               $180,782.10
4/24/19
               $198,328.49
4/25/19
               $150,816.17
4/26/19
               $198,933.21
4/29/19
                $11,727.43
               $417,354.82
4/30/19
5/1/19
               $306,667.10
5/2/19
               $251,141.54
                            $45,019.80
5/3/19
               $103,002.45
5/6/19
               $380,112.50
5/7/19
               $246,691.92
5/8/19
               $352,704.51
5/9/19
               $313,657.93
5/10/19
               $213,304.12
5/13/19
               $227,260.71
```

```
5/14/19
                 $6,684.56
5/15/19
               $241,988.05
5/16/19
               $212,357.24
5/17/19
               $183,801.39
5/20/19
                 $6,352.88
5/21/19
               $105,305.24
5/22/19
               $157,483.33
5/23/19
               $199,765.19
5/24/19
               $176,869.25
5/28/19
               $194,148.72
5/28/19
               $157,214.02
5/29/19
               $218,940.17
5/30/19
                $35,353.69
5/31/19
               $340,096.25
6/3/19
               $295,192.96
6/4/19
               $245,236.74
                            $55,061.08
               $172,578.64
6/5/19
6/6/19
               $330,512.60
6/7/19
               $227,621.84
6/10/19
               $343,808.83
6/11/19
               $341,285.34
6/12/19
               $224,347.08
6/13/19
               $234,425.88
6/14/19
               $217,247.13
6/17/19
               $198,866.36
               $166,792.38
6/18/19
6/19/19
               $108,866.97
6/20/19
               $143,744.39
               $158,582.38
6/21/19
               $156,525.31
6/24/19
6/26/19
               $188,237.05
6/27/19
               $135,445.21
6/28/19
               $190,536.51
            $34,669,321.89 ######### ($46,946,706.59)
                                                            ($259,457.16)
  7/1/19
                $16,652.16
  7/2/19
               $372,402.09
                            $59,871.90
  7/3/19
               $290,997.48
  7/5/19
               $218,090.23
  7/5/19
               $179,995.12
  7/8/19
               $279,230.19
  7/9/19
               $229,712.14
```

```
7/10/19
             $355,316.31
7/11/19
             $315,110.14
7/12/19
             $205,656.48
7/15/19
             $201,482.58
7/16/19
             $249,404.50
7/17/19
             $218,721.49
7/18/19
             $178,505.89
7/19/19
             $144,252.74
7/22/19
             $104,645.16
7/23/19
             $193,105.38
7/24/19
             $184,519.75
7/25/19
             $181,369.90
7/26/19
             $129,446.93
7/29/19
             $216,873.41
              $43,529.84
7/30/19
7/31/19
             $342,651.02
 8/1/19
             $298,156.87
                                        ($32,230,514.81) ($2,323,949.61)
 8/2/19
                           $64,462.33
 8/5/19
             $229,389.48
 8/6/19
             $235,268.57
 8/7/19
             $353,326.75
 8/8/19
             $262,916.77
 8/9/19
             $410,875.63
8/12/19
             $396,526.67
8/13/19
             $255,588.53
8/14/19
             $254,294.58
8/15/19
             $292,181.79
8/16/19
             $284,625.74
8/19/19
             $192,485.72
8/20/19
             $118,912.32
8/21/19
             $225,260.41
8/22/19
             $230,276.78
8/23/19
             $226,275.36
8/26/19
             $237,326.94
8/27/19
             $206,877.95
8/28/19
             $255,285.27
              $24,852.63
8/29/19
8/30/19
             $487,251.75
```

```
($4,720.54)
  9/3/19
  9/3/19
              $435,896.36
  9/4/19
              $305,101.83 $13,091.87
  9/5/19
              $306,308.59
  9/6/19
              $318,188.79
  9/9/19
              $313,767.34
 9/10/19
              $511,758.24
 9/11/19
              $449,194.34
 9/12/19
              $266,786.68
              $221,514.46
 9/13/19
 9/16/19
              $350,094.02
 9/17/19
              $288,090.67
 9/18/19
              $203,050.41
 9/19/19
              $133,098.78
 9/20/19
              $206,892.60
 9/23/19
              $193,133.83
 9/24/19
              $288,738.74
 9/25/19
              $247,787.47
 9/26/19
              $180,010.91
 9/27/19
              $246,635.94
 9/30/19
               $11,160.20
 10/2/19
              $471,199.99 $21,115.66
 10/3/19
              $345,887.47
              $268,261.93
 10/4/19
 10/7/19
              $209,908.06
 10/8/19
              $355,308.63
 10/9/19
              $272,288.44
10/10/19
              $391,314.88
10/11/19
              $369,079.79
10/15/19
              $232,266.81
10/15/19
              $249,596.80
10/16/19
              $263,128.94
10/17/19
              $234,853.88
10/18/19
              $175,150.17
10/21/19
              $103,004.67
10/22/19
              $160,010.60
10/23/19
              $196,776.72
10/24/19
              $173,546.92
```

10/25/19	\$191,168.33	
10/28/19	\$141,776.86	
10/29/19	\$234,766.08	
10/30/19	\$348,053.35	
10/31/19	\$247,129.96	
11/1/19	\$242,160.74	
11/4/19	\$171,504.82	\$28,101.65
11/5/19	\$267,804.20	,
11/6/19	\$213,886.34	
11/7/19	\$316,858.51	
11/8/19	\$296,639.06	
11/12/19	\$141,577.95	
11/13/19	\$252,409.89	
11/14/19	\$231,361.57	
11/15/19	\$69,152.26	
11/18/19	\$257,145.18	
11/19/19	\$148,117.08	
11/20/19	\$146,817.89	
11/21/19	\$179,097.07	
11/22/19	\$167,103.85	
11/25/19	\$156,345.47	
11/26/19	\$143,575.87	
11/27/19	\$180,425.06	
11/29/19	\$6,391.53	
11/29/19	\$18,224.50	
12/2/19	\$792,804.84	
12/3/19	\$189,638.00	\$30,276.31
12/4/19	\$246,581.83	
12/5/19	\$225,313.63	
12/6/19	\$354,902.00	
12/9/19	\$290,681.45	
12/11/19	\$211,382.82	
12/12/19	\$241,471.81	
12/13/19	\$220,014.62	
12/16/19	\$229,355.87	
12/17/19	\$180,098.07	
12/18/19	\$58,148.79	
12/18/19		\$1.02

```
12/19/19
               $165,508.66
12/20/19
               $196,358.99
12/23/19
               $170,906.87
12/24/19
               $142,662.82
12/26/19
               $198,549.16
12/26/19
               $205,343.70
12/30/19
                $11,979.37
12/31/19
               $327,235.09
           $29,702,133.61 ##########
  1/2/20
               $435,160.41
  1/2/20
               $275,669.62
  1/3/20
               $198,564.22
                            $35,551.80
  1/6/20
               $330,064.55
  1/7/20
               $390,222.16
  1/8/20
               $326,672.06
               $391,057.17
  1/9/20
 1/10/20
               $267,699.11
 1/13/20
               $238,931.95
 1/14/20
               $268,224.79
               $249,999.33
 1/15/20
 1/16/20
               $197,402.70
 1/17/20
               $158,483.96
 1/17/20
               ($85,484.98)
 1/21/20
               $148,454.81
               $237,267.58
 1/21/20
 1/22/20
                 $5,355.93
 1/24/20
               $213,604.91
 1/27/20
               $247,498.40
 1/28/20
               $193,957.55
 1/29/20
               $263,856.72
 1/31/20
               $426,000.69
               $356,265.48
                                          ($31,896,287.51)
                                                             2,186,911.41
  2/3/20
  2/4/20
               $293,036.86
                            $39,537.50
  2/5/20
               $246,255.89
  2/6/20
               $370,191.71
               $273,419.91
  2/7/20
 2/10/20
               $433,983.03
 2/11/20
               $394,463.09
 2/12/20
               $282,312.16
 2/13/20
               $259,046.05
               $300,878.37
 2/14/20
               $321,424.61
 2/18/20
 2/18/20
                $22,343.12
```

```
2/19/20
             $207,529.67
2/20/20
             $221,832.87
2/21/20
             $248,709.10
2/24/20
             $191,204.10
2/25/20
             $228,449.22
2/26/20
             $161,551.90
2/27/20
             $216,085.10
2/28/20
                $6,507.73
 3/2/20
               $15,703.44
 3/3/20
             $772,424.91
                             $9,181.65
 3/4/20
             $275,188.24
 3/5/20
             $223,312.74
 3/6/20
             $340,738.66
 3/9/20
             $266,819.44
3/10/20
             $444,290.12
3/11/20
             $362,258.65
3/12/20
             $258,620.17
3/13/20
             $268,906.77
3/16/20
             $273,059.46
3/17/20
3/18/20
             $290,065.30
3/19/20
             $207,223.75
3/20/20
             $143,167.61
3/23/20
             $183,940.96
3/24/20
             $215,905.64
3/25/20
             $221,809.38
3/26/20
             $242,884.98
3/27/20
             $172,824.18
3/30/20
             $239,224.51
3/31/20
             $449,406.58
 4/1/20
             $360,674.20
 4/2/20
                           $10,672.15
             $249,932.76
 4/3/20
             $249,417.14
 4/6/20
             $443,885.94
 4/7/20
               $67,060.10
             $451,586.38
 4/8/20
 4/9/20
             $350,931.73
4/10/20
             $237,745.00
4/13/20
             $248,854.48
4/14/20
             $271,772.96
4/15/20
             $234,266.56
4/16/20
             $182,962.49
4/17/20
             $107,950.70
4/20/20
             $162,486.68
4/21/20
             $192,699.12
4/22/20
               $43,661.86
4/23/20
             $326,094.13
```

```
4/24/20
              $156,912.19
4/27/20
              $201,860.40
4/28/20
                $4,297.36
4/29/20
               $14,422.82
4/30/20
              $690,424.88
 5/1/20
              $240,991.66
 5/4/20
              $183,848.70
                             $5,182.01
 5/5/20
              $327,357.10
 5/6/20
              $240,605.17
 5/7/20
              $371,960.67
 5/8/20
              $332,476.35
5/11/20
                $7,889.46
5/12/20
              $237,148.97
5/13/20
              $259,695.61
5/14/20
              $241,559.77
5/15/20
              $218,236.19
5/18/20
              $192,119.15
5/19/20
                $9,186.78
5/20/20
              $118,143.91
5/21/20
              $166,194.56
5/22/20
              $196,734.49
5/26/20
              $172,523.99
5/26/20
              $216,170.20
5/27/20
              $169,329.99
5/28/20
              $215,296.62
5/29/20
               $13,152.46
 6/1/20
              $410,382.67
 6/2/20
              $319,620.72
                             $1,760.93
 6/3/20
              $260,432.70
 6/4/20
              $192,019.89
 6/5/20
              $311,507.51
 6/8/20
              $236,461.84
 6/9/20
              $386,354.04
6/10/20
              $355,798.23
6/11/20
              $213,455.78
6/12/20
              $243,958.52
6/15/20
              $222,609.21
6/16/20
              $196,820.11
6/17/20
              $192,078.83
6/18/20
              $101,133.40
6/19/20
              $139,803.00
6/22/20
              $173,995.40
6/24/20
              $170,861.05
6/25/20
              $187,592.55
6/26/20
              $141,672.80
6/29/20
              $198,630.56
               $23,412.30
6/30/20
```

```
7/1/20
             $363,129.89
 7/2/20
             $297,239.37
                             $1,501.56
 7/6/20
             $235,612.16
 7/6/20
             $182,658.45
             $335,332.44
 7/7/20
 7/8/20
             $286,790.35
 7/9/20
             $397,037.38
7/10/20
             $330,857.82
7/13/20
             $245,515.16
7/14/20
             $244,826.49
7/15/20
             $261,917.74
7/16/20
             $222,939.15
7/17/20
             $199,793.94
7/20/20
             $111,800.72
7/21/20
             $181,668.69
7/22/20
             $227,602.02
7/23/20
             $205,856.42
7/24/20
             $200,173.18
7/27/20
             $199,969.39
7/28/20
             $250,437.49
7/29/20
               $12,787.65
7/30/20
             $470,394.31
7/31/20
             $317,622.65
                                                           $1,541,404.35
 8/3/20
                $6,130.19
                                         ($31,562,060.22)
 8/4/20
             $307,540.22
                             $1,420.96
 8/5/20
             $257,975.58
 8/6/20
             $372,647.62
 8/7/20
             $287,249.32
8/10/20
                $2,532.02
8/11/20
             $537,996.66
8/12/20
             $467,560.60
8/13/20
             $265,184.09
8/14/20
             $336,984.78
8/17/20
             $339,539.73
8/18/20
             $309,318.30
8/19/20
             $252,876.92
8/20/20
             $153,845.67
8/21/20
             $224,322.14
8/24/20
             $281,277.19
             $261,044.12
8/25/20
8/26/20
             $289,005.19
8/27/20
             $238,629.40
8/28/20
             $289,221.77
8/31/20
               $15,324.43
             $638,247.03
                               $220.05
 9/2/20
 9/3/20
             $647,900.20
 9/4/20
               $41,189.17
```

9/8/20	\$196,492.80			
9/8/20	\$413,502.22			
9/9/20	\$794,225.35			
9/10/20	\$516,682.55			
9/11/20	\$595,288.95			
9/14/20	\$533,648.76		(\$22.31)
9/14/20	\$131,871.55		(422.01	,
9/16/20	\$498,650.30			
9/17/20	\$399,668.66			
9/18/20	\$279,969.25			
9/21/20	\$151,439.97			
9/21/20	\$254,060.12			
9/23/20	\$300,475.07			
9/24/20	\$323,691.29			
9/25/20	\$285,214.66			
9/28/20	\$244,432.48			
9/28/20	\$310,333.50			
9/30/20	\$18,273.72			
10/1/20	\$535,099.44			
10/2/20	\$439,838.32	\$362.58		
10/5/20	\$322,527.60			
10/5/20	\$281,734.61			
10/8/20	\$470,806.34			
10/9/20	\$326,340.92			
10/13/20	\$567,449.73			
10/13/20	\$469,399.23			
10/14/20	\$295,506.60			
10/15/20	\$337,431.19			
10/16/20	\$299,811.41			
10/19/20	\$189,227.41			
10/19/20	\$330,670.19			
10/21/20	\$145,888.11			
10/22/20	\$221,595.11			
10/23/20	\$227,851.34			
10/26/20	\$225,867.20			
10/26/20	\$251,802.74			
10/28/20	\$200,964.07			
10/29/20	\$279,160.34			
10/30/20	\$15,258.26			
11/2/20	\$478,021.24			
11/2/20	\$391,891.16	# 00.00		
11/3/20	# 000 000 40	\$99.69		
11/4/20	\$282,806.10			
11/5/20	\$239,535.22			
11/6/20	\$349,807.62			
11/9/20	\$285,463.77			
11/9/20	\$356,935.70			

11/12/20 11/13/20 11/16/20 11/16/20 11/18/20 11/19/20 11/20/20 11/23/20 11/23/20 11/25/20 11/27/20 11/27/20 11/30/20	\$488,609.51 \$277,708.91 \$317,622.76 \$244,668.07 \$254,958.91 \$238,048.80 \$128,311.34 \$191,987.21 \$214,526.23 \$211,397.67 \$262,542.36 \$183,802.69 \$250,008.86	(\$3.46)
11/30/20 12/2/20 12/3/20 12/4/20 12/7/20 12/7/20 12/9/20 12/10/20 12/14/20 12/14/20 12/14/20 12/16/20 12/17/20 12/18/20 12/21/20 12/21/20 12/23/20 12/23/20 12/24/20 12/29/20 12/30/20 12/31/20	\$12,813.45 \$833,773.85 \$284,254.47 \$208,861.60 \$354,261.39 \$277,728.48 \$447,069.56 \$364,914.50 \$275,382.67 \$248,022.91 \$243,323.12 \$264,941.50 \$236,043.03 \$149,567.18 \$159,210.49 \$255,706.81 \$212,925.38 \$255,001.85 \$9,161.19 \$306,336.42 \$196,800.74	\$117.40
TOTALS 1/4/21	\$36,532,411.28 \$25,254,242.48 \$497,827.22	\$3,718.78
1/4/21 1/4/21 1/5/21 1/6/21 1/7/21 1/8/21 1/8/21 1/11/21	\$433,056.35 \$240,803.20 \$0.00 \$150,383.13 \$420,031.04 \$0.28 \$435,185.20 \$559,606.25 \$413,843.39	\$370.92

```
1/13/21
              $284,437.11
1/14/21
              $374,194.13
1/15/21
              $444,222.37
1/19/21
               $60,549.59
              $304,235.94
1/19/21
1/20/21
              $152,761.10
1/21/21
              $259,832.79
1/22/21
              $267,593.72
1/25/21
                $9,212.89
1/27/21
              $289,236.25
1/28/21
              $319,836.04
1/29/21
              $224,470.61
 2/1/21
              $290,553.60
                                         ($31,227,832.93) ($5,087,433.08)
 2/2/21
                               $267.22
 2/3/21
              $399,987.84
 2/4/21
              $398,771.97
 2/5/21
              $471,550.80
 2/5/21
              $155,659.03
 2/8/21
              $414,163.13
 2/8/21
              $465,897.81
              $462,343.47
2/10/21
              $477,745.06
2/11/21
2/12/21
              $486,897.34
2/16/21
              $367,309.04
              $486,892.68
2/16/21
2/17/21
                $1,327.60
              $457,105.51
2/18/21
2/19/21
              $294,729.19
2/22/21
              $158,520.47
2/22/21
              $241,359.27
2/24/21
              $294,416.28
2/25/21
              $255,913.64
2/26/21
              $286,091.62
 3/1/21
             $217,172.13
 3/1/21
              $269,474.98
 3/2/21
                               $194.89
 3/3/21
              $524,302.82
 3/4/21
               $77,340.02
 3/5/21
              $294,823.16
 3/8/21
              $178,690.38
 3/8/21
              $292,595.03
3/10/21
              $232,959.87
3/11/21
              $361,143.47
3/12/21
              $317,525.09
3/15/21
             $217,032.72
3/15/21
             $244,345.15
```

3/18/21 3/19/21 3/22/21 3/22/21 3/24/21 3/25/21 3/26/21 3/29/21 3/29/21 3/31/21 4/1/21 4/5/21 4/5/21 4/5/21 4/7/21 4/8/21 4/12/21 4/12/21 4/13/21 4/14/21 4/15/21 4/16/21 4/19/21 4/19/21 4/20/21	\$176,675.77 \$280,086.36 \$212,382.67 \$101,898.84 \$174,803.34 \$193,074.17 \$176,468.34 \$205,601.36 \$223,910.01 \$153,426.33 \$4,146.34 \$342,562.71 \$331,607.57 \$251,558.26 \$206,508.49 \$372,624.22 \$147,725.49 \$467,512.51 \$328,492.69 \$240,288.40 \$257,092.23 \$219,344.74 \$182,559.89 \$182,020.47	\$339.59
4/21/21 4/22/21 4/23/21 4/26/21 4/26/21 4/28/21 4/29/21 4/30/21 5/3/21 5/3/21 5/4/21 5/6/21 5/6/21 5/7/21 5/10/21 5/10/21 5/12/21 5/13/21 5/14/21	\$102,757.64 \$156,248.14 \$175,745.24 \$157,414.79 \$185,025.46 \$112,494.96 \$221,409.64 \$12,492.11 \$340,414.29 \$2,963.34 \$301,158.29 \$235,477.79 \$161,811.21 \$248,546.60 \$209,807.65 \$334,582.37 \$305,269.16 \$211,732.91	\$405.32

```
5/17/21
              $211,152.58
5/17/21
              $204,048.40
5/19/21
                $5,093.50
5/20/21
              $192,033.57
5/21/21
              $179,317.11
5/24/21
               $88,006.88
5/24/21
              $132,625.43
5/26/21
              $184,231.31
5/27/21
              $157,968.79
5/28/21
              $580,655.72
 6/1/21
              $127.898.73
 6/1/21
              $190,313.67
 6/2/21
              $350,606,18
                               $289.52
 6/3/21
              $246,244.44
 6/4/21
              $189,664.38
 6/7/21
              $148,399.57
 6/7/21
              $234,719.31
              $209,634.09
 6/9/21
6/10/21
              $284,832.14
6/11/21
              $261,944.87
              $174,029.97
6/14/21
6/14/21
              $197,725.91
6/16/21
              $205,052.52
6/17/21
              $161,099.07
6/18/21
              $147,686.46
6/21/21
               $83,107.56
6/21/21
              $117,793.80
6/23/21
              $174,277.34
6/24/21
              $179,027.64
6/25/21
               $83,971.75
6/28/21
              $103,542.18
6/28/21
              $171,063.34
 7/1/21
               $18,224.81
 7/2/21
              $308,425.15
                               $123.30
 7/6/21
              $271,352.70
 7/6/21
              $201,125.11
 7/7/21
              $184,432.51
 7/8/21
              $319,723.22
 7/9/21
              $216,502.52
7/12/21
              $347,963.77
7/12/21
              $310,553.17
7/14/21
              $223,044.04
7/15/21
              $242,335.07
7/16/21
              $220,695.86
7/19/21
              $209,490.61
7/19/21
              $180,656.97
7/21/21
              $115,791.98
7/22/21
              $170,628.09
7/23/21
              $187,492.50
7/26/21
              $170,714.07
```

```
7/26/21
              $190,822.39
7/28/21
              $169,150.76
7/29/21
              $230,800.74
7/30/21
                $9,183.34
 8/2/21
              $376,143.17
                                         ($30,893,605.63)
                                                              $204,908.99
 8/2/21
              $354,515.06
                               $136.02
 8/3/21
 8/5/21
              $264,038.20
 8/6/21
              $222,818.88
 8/9/21
              $330,281.19
              $244,393.85
 8/9/21
8/11/21
              $417,770.67
8/12/21
              $366,096.01
              $227,591.50
8/13/21
8/16/21
              $225,036.37
8/16/21
              $268,303.40
8/18/21
              $236,671.19
8/19/21
              $227,839.97
8/20/21
              $106,878.19
8/23/21
              $178,920.34
8/23/21
              $197,930.90
8/25/21
              $200,381.44
8/26/21
              $223,495.17
8/27/21
              $147,430.01
              $234,561.13
8/30/21
8/30/21
                $3,363.98
 9/1/21
              $416.680.80
 9/2/21
              $337,443.87
                                $32.22
 9/3/21
              $239,143.42
 9/7/21
              $202,735.53
 9/7/21
              $318,905.88
 9/8/21
              $255,191.58
              $377,301.83
 9/9/21
9/10/21
              $336,319.05
9/13/21
              $284,272.58
9/13/21
              $226,257.60
9/15/21
               $16,445.43
9/16/21
              $248,983.27
9/17/21
              $273,718.26
9/20/21
              $204,078.36
9/20/21
               $86,719.12
9/22/21
              $183,702.52
9/23/21
              $224,583.03
9/24/21
              $198,467.48
9/27/21
              $171,063.26
9/27/21
              $177,629.55
9/29/21
              $248,524.29
9/30/21
               $10,680.39
10/1/21
              $443,694.63
```

10/4/21 10/4/21 10/7/21 10/8/21 10/12/21 10/12/21 10/13/21 10/14/21 10/15/21 10/18/21 10/18/21 10/21/21 10/22/21 10/25/21 10/25/21 10/27/21 10/28/21 10/29/21	\$353,106.79 \$276,868.93 \$245,071.64 \$377,917.10 \$271,427.72 \$398,823.76 \$428,699.97 \$263,066.46 \$279,659.63 \$236,396.87 \$226,858.32 (\$42,895.64) \$117,414.42 \$146,415.40 \$266,297.98 \$188,136.28 \$101,693.10 \$153,948.76 \$198,122.07 (\$140,420.16)	\$52.61
11/1/21 11/2/21	\$633,875.64	\$75.80
11/3/21	\$220,478.15	
11/4/21 11/5/21	\$171,182.29 \$258,684.02	
11/8/21	\$199,553.80	
11/8/21	\$287,742.58	
11/12/21	\$278,411.94	
11/12/21	\$210,958.96	
11/15/21	\$205,778.08	
11/15/21	\$161,869.89	
11/17/21	\$174,223.02	
11/18/21	\$202,695.60	
11/19/21 11/22/21	\$103,107.97 \$129,589.04	
11/22/21	\$154,698.89	
11/24/21	\$148,233.13	
11/26/21	\$146,145.70	
11/26/21	\$107,217.27	
11/29/21	\$186,298.74	
11/29/21	\$3,108.65	
12/1/21	\$612,018.67	
12/2/21 12/3/21	\$194,561.23 \$159,220.55	\$227.13
12/6/21	\$245,599.54	
12/6/21	\$192,709.40	
12/8/21	\$335,648.88	
12/9/21	\$268,722.35	
12/10/21	\$182,652.70	

```
12/13/21
               $203,436.55
12/15/21
               $200,354.45
12/16/21
               $190,106.25
12/17/21
               $148,729.21
               $101,678.12
12/20/21
               $127,427.37
12/20/21
12/22/21
               $171,315.61
12/23/21
               $143,983.47
12/27/21
               $168,321.02
12/27/21
                 $4,837.25
12/29/21
               $148,283.54
12/30/21
               $213,206.69
  1/3/22
               $372.972.77
  1/3/22
               $301,226.73
  1/3/22
               $223,991.93
  1/4/22
                                $145.84
  1/5/22
               $197,356.85
                                 $22.38
  1/6/22
               $308,090.19
  1/7/22
               $243,163.33
 1/10/22
               $354,261.79
 1/10/22
               $316,225.98
 1/12/22
               $243,150.54
 1/13/22
               $254,882.40
 1/14/22
               $222,897.59
 1/18/22
               $198,609.55
 1/18/22
               $183,492.18
 1/19/22
               $123,769.39
               $164,947.60
 1/20/22
 1/21/22
               $184,919.29
 1/24/22
                 $4,695.64
 1/24/22
                     $1.07
 1/26/22
               $188,827.37
 1/27/22
               $226,150.16
 1/28/22
               $156,935.98
 1/28/22
              ($115,264.52)
 1/31/22
               $208,721.66
 1/31/22
                $12,096.09
  2/1/22
                                          ($30,559,378.34) $3,385,184.41
  2/2/22
                                $126.71
               $413,064.87
  2/3/22
               $343,491.61
  2/4/22
               $267,548.70
  2/7/22
               $322,272.99
  2/7/22
               $160,967.58
  2/9/22
               $294,086.87
 2/10/22
               $412,970.44
 2/11/22
               $391,996.06
 2/14/22
               $293,706.57
 2/14/22
               $294,473.51
```

```
2/17/22
             $390,125.50
2/18/22
             $213,586.50
2/22/22
             $133,001.33
2/22/22
             $176,077.45
2/23/22
             $212,138.10
2/24/22
             $195,881.67
2/25/22
             $279,990.02
2/28/22
             $126,684.24
2/28/22
             $119,581.17
 3/2/22
               $18,201.21
 3/2/22
             $463,411.10
                                $29.11
 3/3/22
             $509,350.61
 3/4/22
             $359,836.34
 3/7/22
             $100,424.63
 3/8/22
             $421,841.70
 3/9/22
             $342,246.83
3/10/22
             $407,902.15
3/11/22
             $403,262.53
3/14/22
             $294,061.14
3/15/22
             $301,629.83
3/16/22
             $279,579.90
3/17/22
             $253,171.49
3/18/22
             $223,869.74
             $149,200.74
3/21/22
3/23/22
             $236,402.68
3/24/22
             $298,704.72
3/25/22
             $326,776.36
3/28/22
               $32,934.13
3/29/22
             $301,447.39
3/30/22
             $235,642.77
3/31/22
             $349,428.93
 4/2/22
 4/1/22
             $351,602.91
 4/4/22
                             $1,291.74
             $281,683.96
 4/5/22
             $248,491.83
 4/6/22
             $370,608.44
 4/7/22
             $245,914.98
 4/8/22
             $427,972.40
4/11/22
             $364,400.51
4/12/22
             $269,202.35
4/13/22
             $243,837.04
4/14/22
             $293,851.94
4/15/22
             $251,551.18
4/18/22
             $208,933.02
4/19/22
             $132,875.80
4/20/22
             $141,335.60
4/21/22
             $200,402.60
4/22/22
             $179,441.25
```

_C 3 ount 12

ney from the excess funds subaccount to the general 2/20 in error. On 9/14/2020, BNY transferred the interest

<u>Expenses</u>	Account Balances		
	\$416,741.50		(416,741.50)
	\$582,925.27		(582,925.27)
	\$1,068,917.47		(1,068,917.47)
	\$1,482,890.35		(1,482,890.35)
(10,000.00)	\$1,815,776.98	Fitch invoice	#VALUE!
	\$2,028,388.13		(2,028,388.13)
	\$2,353,291.87		(2,353,291.87)
	\$2,629,344.96		(2,629,344.96)
	\$2,823,499.96		(2,823,499.96)
	\$2,960,783.40		(2,960,783.40)
(435.00)	\$3,142,418.48	BofA bank fee	#VALUE!
	\$3,380,180.28		(3,380,180.28)
	\$3,593,116.08		(3,593,116.08)
	\$3,852,007.91		(3,852,007.91)
	\$4,042,252.11		(4,042,252.11)
	\$4,221,902.83		(4,221,902.83)
	\$4,254,253.81		(4,254,253.81)
	\$4,754,421.82		(4,754,421.82)
	\$5,281,235.99	June interest	#VALUE!
	\$5,632,138.91		(5,632,138.91)
	\$5,877,753.31		(5,877,753.31)

	\$6,293,025.29		(6,293,025.29)
	\$6,540,556.07		(6,540,556.07)
	\$7,066,590.59		(7,066,590.59)
	\$7,590,720.32		(7,590,720.32)
	\$7,904,052.06		(7,904,052.06)
	\$8,162,627.05		(8,162,627.05)
	\$8,510,455.84		(8,510,455.84)
	\$8,801,257.27		(8,801,257.27)
	\$8,929,409.84		(8,929,409.84)
	\$9,201,734.48		(9,201,734.48)
	\$9,429,373.44		(9,429,373.44)
	\$9,723,959.24		(9,723,959.24)
	\$9,988,646.88		(9,988,646.88)
	\$10,348,544.95		(10,348,544.95)
	\$10,508,422.27		(10,508,422.27)
	\$10,731,106.56		(10,731,106.56)
	\$10,747,531.56		(10,747,531.56)
	\$11,316,743.22		(11,316,743.22)
(1,899.17)	\$11,836,096.33	Ropes & Gray	#VALUE!
	\$11,848,323.85	Jul 18 interest earned	#VALUE!
	\$12,243,407.19		(12,243,407.19)
	\$12,542,399.80		(12,542,399.80)
	\$13,084,113.69		(13,084,113.69)
	\$13,372,667.00		(13,372,667.00)
	\$13,971,051.53		(13,971,051.53)
	\$14,501,842.98		(14,501,842.98)
	\$14,955,931.60		(14,955,931.60)
	\$15,285,093.98		(15,285,093.98)

\$15,716,452.33		(15,716,452.33)
\$16,081,888.43		(16,081,888.43)
\$16,414,250.73		(16,414,250.73)
\$16,563,415.25		(16,563,415.25)
\$16,825,776.03		(16,825,776.03)
\$17,198,718.67		(17,198,718.67)
\$17,526,515.47		(17,526,515.47)
\$17,879,138.47		(17,879,138.47)
\$18,140,977.81		(18,140,977.81)
\$18,444,061.53		(18,444,061.53)
\$18,487,309.98		(18,487,309.98)
\$18,542,478.85		(18,542,478.85)
\$19,139,225.68		(19,139,225.68)
\$19,587,346.50		(19,587,346.50)
		, , , ,
\$20,206,001.68		(20,206,001.68)
	Aug 18 interest earned	,
	Aug 18 interest earned	(20,206,001.68)
\$20,636,456.14	Aug 18 interest earned	(20,206,001.68) #VALUE!
\$20,636,456.14 \$21,206,595.30	Aug 18 interest earned	(20,206,001.68) #VALUE! (21,206,595.30)
\$20,636,456.14 \$21,206,595.30 \$21,588,797.97	Aug 18 interest earned	(20,206,001.68) #VALUE! (21,206,595.30) (21,588,797.97)
\$20,636,456.14 \$21,206,595.30 \$21,588,797.97 \$22,214,454.15	Aug 18 interest earned	(20,206,001.68) #VALUE! (21,206,595.30) (21,588,797.97) (22,214,454.15)
\$20,636,456.14 \$21,206,595.30 \$21,588,797.97 \$22,214,454.15 \$22,830,046.65	Aug 18 interest earned	(20,206,001.68) #VALUE! (21,206,595.30) (21,588,797.97) (22,214,454.15) (22,830,046.65)
\$20,636,456.14 \$21,206,595.30 \$21,588,797.97 \$22,214,454.15 \$22,830,046.65 \$23,299,540.29	Aug 18 interest earned	(20,206,001.68) #VALUE! (21,206,595.30) (21,588,797.97) (22,214,454.15) (22,830,046.65) (23,299,540.29)
\$20,636,456.14 \$21,206,595.30 \$21,588,797.97 \$22,214,454.15 \$22,830,046.65 \$23,299,540.29 \$23,623,007.58	Aug 18 interest earned	(20,206,001.68) #VALUE! (21,206,595.30) (21,588,797.97) (22,214,454.15) (22,830,046.65) (23,299,540.29) (23,623,007.58)
\$20,636,456.14 \$21,206,595.30 \$21,588,797.97 \$22,214,454.15 \$22,830,046.65 \$23,299,540.29 \$23,623,007.58 \$24,061,602.32	Aug 18 interest earned	(20,206,001.68) #VALUE! (21,206,595.30) (21,588,797.97) (22,214,454.15) (22,830,046.65) (23,299,540.29) (23,623,007.58) (24,061,602.32)
\$20,636,456.14 \$21,206,595.30 \$21,588,797.97 \$22,214,454.15 \$22,830,046.65 \$23,299,540.29 \$23,623,007.58 \$24,061,602.32 \$24,464,013.19	Aug 18 interest earned	(20,206,001.68) #VALUE! (21,206,595.30) (21,588,797.97) (22,214,454.15) (22,830,046.65) (23,299,540.29) (23,623,007.58) (24,061,602.32) (24,464,013.19)
\$20,636,456.14 \$21,206,595.30 \$21,588,797.97 \$22,214,454.15 \$22,830,046.65 \$23,299,540.29 \$23,623,007.58 \$24,061,602.32 \$24,464,013.19 \$24,774,702.35	Aug 18 interest earned	(20,206,001.68) #VALUE! (21,206,595.30) (21,588,797.97) (22,214,454.15) (22,830,046.65) (23,299,540.29) (23,623,007.58) (24,061,602.32) (24,464,013.19) (24,774,702.35)
\$20,636,456.14 \$21,206,595.30 \$21,588,797.97 \$22,214,454.15 \$22,830,046.65 \$23,299,540.29 \$23,623,007.58 \$24,061,602.32 \$24,464,013.19 \$24,774,702.35 \$24,975,863.45	Aug 18 interest earned	(20,206,001.68) #VALUE! (21,206,595.30) (21,588,797.97) (22,214,454.15) (22,830,046.65) (23,299,540.29) (23,623,007.58) (24,061,602.32) (24,464,013.19) (24,774,702.35) (24,975,863.45)

\$25,916,273.13	(25,916	5,273.13)
\$26,229,462.74	(26,229	,462.74)
\$26,562,365.22	(26,562	2,365.22)
\$26,846,100.05	(26,846	5,100.05)
\$26,862,872.48	(26,862	2,872.48)
\$26,905,978.36	(26,905	5,978.36)
\$26,942,756.79 S	Sept interest #VAI	_UE!
\$28,226,531.08	(28,226	5,531.08)
\$28,797,247.15	(28,797	',247.15)
\$29,049,454.37	(29,049	,454.37)
\$29,585,871.42	(29,585	5,871.42)
\$29,976,871.15	(29,976	5,871.15)
\$30,583,456.48	(30,583	3,456.48)
\$31,172,914.99	(31,172	2,914.99)
\$31,506,396.83	(31,506	,396.83)
\$31,857,894.38	(31,857	7,894.38)
\$32,280,094.53	(32,280	,094.53)
\$32,653,730.11	(32,653	3,730.11)
\$32,992,001.48	(32,992	2,001.48)
\$33,150,745.58	(33,150	,745.58)
\$33,414,138.81	(33,414	,138.81)
\$33,732,286.60	(33,732	2,286.60)
\$34,035,462.23	(34,035	,462.23)
\$34,351,482.22	(34,351	,482.22)
\$34,554,864.90	(34,554	,864.90)
\$34,899,999.99	(34,899	,999.99)
\$35,442,643.82	(35,442	2,643.82)
\$35,901,123.70	(35,901	,123.70)

\$36,223,622.93		(36,223,622.93)
\$36,590,562.84	October interest	#VALUE!
\$36,969,495.68		(36,969,495.68)
\$37,268,480.40		(37,268,480.40)
\$37,681,534.33		(37,681,534.33)
\$38,159,559.21	PSNH sent \$.20 too much	#VALUE!
\$38,439,920.54	Corrected on 12/7/18	#VALUE!
\$38,720,077.20		(38,720,077.20)
\$38,993,278.19		(38,993,278.19)
\$39,307,743.33		(39,307,743.33)
\$39,546,849.85		(39,546,849.85)
\$39,697,648.76		(39,697,648.76)
\$39,909,496.22		(39,909,496.22)
\$40,155,671.53		(40,155,671.53)
\$40,362,431.80		(40,362,431.80)
\$40,616,100.85		(40,616,100.85)
\$40,819,071.01		(40,819,071.01)
\$41,028,295.09		(41,028,295.09)
\$41,035,206.93		(41,035,206.93)
\$41,060,057.92		(41,060,057.92)
\$42,350,210.17		(42,350,210.17)
\$42,595,268.40		(42,595,268.40)
\$43,097,877.33	November interest	#VALUE!
\$43,434,709.66		(43,434,709.66)
\$43,850,223.24		(43,850,223.24)
\$44,274,873.33	PSNH withheld \$.20 due to	#VALUE!
\$44,555,667.11	overpayment on 11/9/18	#VALUE!
\$44,845,679.01		(44,845,679.01)

\$45,164,356.98	(45,164,356.98)
\$45,595,263.07	(45,595,263.07)
\$45,732,799.81	(45,732,799.81)
\$45,877,492.14	(45,877,492.14)
\$46,106,930.96	(46,106,930.96)
\$46,366,374.98	(46,366,374.98)
\$46,375,490.83	(46,375,490.83)
\$46,629,511.73	(46,629,511.73)
\$46,829,144.65	(46,829,144.65)
\$47,123,673.66	(47,123,673.66)
\$47,455,139.29	(47,455,139.29)
\$47,493,149.06	(47,493,149.06)
\$48,568,359.05	(48,568,359.05)
\$49,123,492.23	(49,123,492.23)
\$49,379,146.28 December interest	#VALUE!
\$49,379,146.28 December interest \$49,879,054.76	#VALUE! (49,879,054.76)
\$49,879,054.76	(49,879,054.76)
\$49,879,054.76 \$50,247,324.24	(49,879,054.76) (50,247,324.24)
\$49,879,054.76 \$50,247,324.24 \$50,808,173.95	(49,879,054.76) (50,247,324.24) (50,808,173.95)
\$49,879,054.76 \$50,247,324.24 \$50,808,173.95 \$51,368,930.09	(49,879,054.76) (50,247,324.24) (50,808,173.95) (51,368,930.09)
\$49,879,054.76 \$50,247,324.24 \$50,808,173.95 \$51,368,930.09 \$51,747,223.30	(49,879,054.76) (50,247,324.24) (50,808,173.95) (51,368,930.09) (51,747,223.30)
\$49,879,054.76 \$50,247,324.24 \$50,808,173.95 \$51,368,930.09 \$51,747,223.30 \$52,130,146.02	(49,879,054.76) (50,247,324.24) (50,808,173.95) (51,368,930.09) (51,747,223.30) (52,130,146.02)
\$49,879,054.76 \$50,247,324.24 \$50,808,173.95 \$51,368,930.09 \$51,747,223.30 \$52,130,146.02 \$52,501,599.26	(49,879,054.76) (50,247,324.24) (50,808,173.95) (51,368,930.09) (51,747,223.30) (52,130,146.02) (52,501,599.26)
\$49,879,054.76 \$50,247,324.24 \$50,808,173.95 \$51,368,930.09 \$51,747,223.30 \$52,130,146.02 \$52,501,599.26 \$52,881,408.04	(49,879,054.76) (50,247,324.24) (50,808,173.95) (51,368,930.09) (51,747,223.30) (52,130,146.02) (52,501,599.26) (52,881,408.04)
\$49,879,054.76 \$50,247,324.24 \$50,808,173.95 \$51,368,930.09 \$51,747,223.30 \$52,130,146.02 \$52,501,599.26 \$52,881,408.04 \$53,170,056.10	(49,879,054.76) (50,247,324.24) (50,808,173.95) (51,368,930.09) (51,747,223.30) (52,130,146.02) (52,501,599.26) (52,881,408.04) (53,170,056.10)
\$49,879,054.76 \$50,247,324.24 \$50,808,173.95 \$51,368,930.09 \$51,747,223.30 \$52,130,146.02 \$52,501,599.26 \$52,881,408.04 \$53,170,056.10 \$53,309,993.63	(49,879,054.76) (50,247,324.24) (50,808,173.95) (51,368,930.09) (51,747,223.30) (52,130,146.02) (52,501,599.26) (52,881,408.04) (53,170,056.10) (53,309,993.63)
\$49,879,054.76 \$50,247,324.24 \$50,808,173.95 \$51,368,930.09 \$51,747,223.30 \$52,130,146.02 \$52,501,599.26 \$52,881,408.04 \$53,170,056.10 \$53,309,993.63 \$53,585,615.83	(49,879,054.76) (50,247,324.24) (50,808,173.95) (51,368,930.09) (51,747,223.30) (52,130,146.02) (52,501,599.26) (52,881,408.04) (53,170,056.10) (53,309,993.63) (53,585,615.83)

	\$53,932,300.28	2018 Remittance Shortfall	#VALUE!
	\$54,197,610.25		(54,197,610.25)
	\$54,438,271.19		(54,438,271.19)
	\$54,779,789.79		(54,779,789.79)
	\$55,112,282.11		(55,112,282.11)
	\$55,838,546.12		(55,838,546.12)
(286,985.31)	\$8,778,939.14	Debt Service Pmt Date	
(1,360.00)	\$9,265,781.15	interest for Jan 19, Finsight	
	\$9,584,396.08	and Bank of America fees	
	\$10,096,732.34		
	\$10,435,631.77		
	\$11,052,086.39		
	\$11,585,960.97		
	\$11,975,212.28		
	\$12,385,052.95		
	\$12,781,106.99		
	\$13,196,796.35		
	\$13,492,207.44		
	\$13,493,294.54		
	\$13,851,698.58		
	\$14,219,407.45		
	\$14,620,111.66		
	\$14,812,447.09		
	\$15,073,929.82		
	\$15,374,246.79		
	\$15,386,265.08		
	\$15,418,791.30		
	\$16,177,977.85		
		interest for Feb 19	
	\$16,712,186.40		
	\$17,067,205.48		
	\$17,321,208.26		
	\$17,754,488.53 \$18,152,560.48		
	\$18,415,539.00		
	\$18,413,339.00		
	\$19,030,711.14		
	7 20,000,7 22.27		

```
$19,156,830.65
              $19,388,121.52
              $19,516,112.97
              $19,697,934.30
              $19,916,204.47
              $20,122,531.04
              $20,276,996.20
              $20,558,538.49
              $20,794,496.20
              $21,189,512.65
              $21,585,595.79 interest for Mar 19
              $21,843,060.78
              $22,035,178.01
              $22,359,165.19
              $22,620,529.09
              $23,058,159.36
              $23,413,014.52
 (27,248.45) $23,633,767.41 CSC and Toppan Merrill and
              $23,874,776.79 Ropes & Gray fees
              $24,125,675.32
              $24,379,539.35
              $24,571,401.36
              $24,663,530.18
              $24,828,543.28
              $25,012,689.82
              $25,193,471.92
              $25,391,800.41
              $25,542,616.58
              $25,741,549.79
(183,089.06) $25,570,188.16 R&G,Toppan, Fitch and
              $25,987,542.98 Deloitte invoices
              $26,294,210.08
              $26,590,371.42 interest for Apr 19
              $26,693,373.87
              $27,073,486.37
              $27,320,178.29
              $27,672,882.80
              $27,986,540.73
              $28,199,844.85
              $28,427,105.56
```

```
$28,433,790.12
                $28,675,778.17
                $28,888,135.41
                $29,071,936.80
                $29,078,289.68
  (47,500.00)
                $29,136,094.92 S&P ($20k) Moodys ($27.5k)
                $29,293,578.25
                $29,493,343.44
                $29,670,212.69
                $29,864,361.41
                $30,021,575.43
                $30,240,515.60
                $30,275,869.29
                                                              $32,230,514.81 principal:
                $30,615,965.54
                $30,911,158.50
                $31,211,456.32 interest for May 19
                $31,384,034.96
                $31,714,547.56
                $31,942,169.40
                $32,285,978.23
                $32,627,263.57
                $32,851,610.65
                $33,086,036.53
                $33,303,283.66
                $33,502,150.02
                $33,668,942.40
                $33,777,809.37
                $33,921,553.76
                $34,080,136.14
                $34,236,661.45
                $34,424,898.50
                $34,560,343.71
                $34,750,880.22
 (259, 197.51)
(net of servicing and admin fee)
                $34,767,532.38
                $35,199,806.37 interest for Jun 19
                $35,490,803.85
                $35,708,894.08
                $35,888,889.20
                $36,168,119.39
                $36,397,831.53
```

```
$36,753,147.84
               $37,068,257.98
               $37,273,914.46
               $37,475,397.04
               $37,724,801.54
               $37,943,523.03
               $38,122,028.92
               $38,266,281.66
               $38,370,926.82
               $38,564,032.20
               $38,748,551.95
               $38,929,921.85
  (5,305.30) $39,054,063.48 Emmet($1,537.80) BNY ($3,767.50)
               $39,270,936.89
               $39,314,466.73
               $39,657,117.75
(196,415.80)
                $5,204,394.40 Aug 1 Debt Service Pmt
                $5,268,856.73 interest forJuly
                $5,498,246.21
                $5,733,514.78
                $6,086,841.53
                $6,349,758.30
                $6,760,633.93
                $7,157,160.60
                $7,412,749.13
                $7,667,043.71
                $7,955,641.15 R&G invoice
      (3,584.35)
                $8,240,266.89
                $8,432,752.61
                $8,551,664.93
                $8,776,925.34
                $9,007,202.12
                $9,233,477.48
                $9,470,804.42
                $9,677,682.37
                $9,932,967.64
                $9,957,820.27
               $10,445,072.02
```

```
$10,440,351.48
            $10,876,247.84
            $11,194,441.54 interest for August
            $11,500,750.13
            $11,818,938.92
            $12,132,706.26
            $12,644,464.50
            $13,093,658.84
            $13,360,445.52
 (870.00) $13,581,089.98 Toppan Merrill invoice
            $13,931,184.00
            $14,219,274.67
            $14,422,325.08
            $14,555,423.86
            $14,762,316.46
            $14,955,450.29
            $15,244,189.03
            $15,491,976.50
            $15,671,987.41
            $15,918,623.35
            $15,929,783.55
            $16,422,099.20 interest for September
            $16,767,986.67
            $17,036,248.60
            $17,246,156.66
            $17,601,465.29
            $17,873,753.73
            $18,265,068.61
            $18,634,148.40
            $18,866,415.21
            $19,116,012.01
(3,502.80) $19,375,638.15 R&G invoice
            $19,610,492.03
            $19,785,642.20
            $19,888,646.87
            $20,048,657.47
            $20,245,434.19
            $20,418,981.11
```

```
$20,610,149.44
$20,751,926.30
$20,986,692.38
$21,334,745.73
$21,581,875.69
$21,824,036.43
$22,023,642.90 Interest for October
$22,291,447.10
$22,505,333.44
$22,822,191.95
$23,118,831.01
$23,260,408.96
$23,512,818.85
$23,744,180.42
$23,813,332.68
$24,070,477.86
$24,218,594.94
$24,365,412.83
$24,544,509.90
$24,711,613.75
$24,867,959.22
$25,011,535.09
$25,191,960.15
$25,198,351.68
$25,216,576.18
$26,009,381.02
$26,229,295.33 Interest for November
$26,475,877.16
$26,701,190.79
$27,056,092.79
$27,346,774.24
$27,558,157.06
$27,799,628.87
$28,019,643.49
$28,248,999.36
$28,429,097.43
$28,487,246.22
                                             actual transfers
$28,487,247.24 capital gains
                                                   $58,147.79 transferre
```

```
$28,652,755.90
                                                                  $165,509.66 corrected
                $28,849,114.89
                $29,020,021.76
                $29,162,684.58
                $29,361,233.74
                $29,566,577.44
                $29,578,556.81
                                                  Total cash
                $29,905,791.90
 ($13,262.45)
                                            $35,685,932.44
(net of admin and servicing fee)
                $30,340,952.31
                $30,616,621.93
                $30,850,737.95 Interest for December
                $31,180,802.50
                $31,571,024.66
                $31,897,696.72
                $32,288,753.89
                $32,556,453.00
                $32,795,384.95
                $33,063,609.74
                $33,313,609.07
                $33,511,011.77
                $33,669,495.73
                $33,584,010.75 Remittance Excess
                $33,732,465.56
                $33,969,733.14
                $33,975,089.07
                $34,188,693.98
                $34,436,192.38
                $34,630,149.93
                $34,894,006.65
                $35,320,007.34
 (196,415.80)
                 $5,770,480.92 Feb 1 Debt Service Pmt
                 $6,103,055.28 Interest for January
    (1,000.00)
                 $6,348,311.17 Finsight invoice
                 $6,718,502.88
                 $6,991,922.79
                 $7,425,905.82
                 $7,820,368.91
                 $8,102,681.07
                 $8,361,727.12
                 $8,662,605.49
                 $8,984,030.10
                 $9,006,373.22
```

```
$9,213,902.89
                $9,435,735.76
                $9,684,444.86
                $9,875,648.96
              $10,104,098.18
    (800.00)
              $10,264,850.08 Bank of America bank fees
              $10,480,935.18
              $10,480,310.31 R&G invoice
  (7,132.60)
              $10,496,013.75
              $11,277,620.31
              $11,552,808.55
              $11,776,121.29
              $12,116,859.95
              $12,383,679.39
              $12,827,969.51
              $13,190,228.16
              $13,448,848.33
              $13,717,755.10
               $13,990,814.56
              $13,835,814.56 Deloitte invoice
(155,000.00)
              $14,125,879.86
  (1,000.00)
              $14,332,103.61 Toppan Merrill
              $14,475,271.22
              $14,659,212.18
              $14,875,117.82
              $15,096,927.20
              $15,339,812.18
              $15,512,636.36
              $15,751,860.87
              $16,201,267.45
              $16,561,941.65
              $16,822,546.56
              $17,071,963.70
              $17,515,849.64
  (3,818.60) $17,579,091.14 CSC & Ropes & Gray invoices
              $18,030,677.52
 (13,955.25)
              $18,367,654.00 Ropes & Gray invoice
              $18,605,399.00
              $18,854,253.48
              $19,126,026.44
 (10,000.00)
              $19,350,293.00 Fitch Invoice
              $19,533,255.49
              $19,641,206.19
              $19,803,692.87
              $19,996,391.99
 (28,050.00)
              $20,012,003.85 Moody's invoice
              $20,338,097.98
```

```
$20,495,010.17
            $20,696,870.57
            $20,701,167.93
            $20,715,590.75
            $21,406,015.63
            $21,647,007.29
            $21,836,038.00
            $22,163,395.10
            $22,404,000.27
            $22,775,960.94
            $23,108,437.29
            $23,116,326.75
            $23,353,475.72
            $23,613,171.33
            $23,854,731.10
            $24,072,967.29
(1,485.00)
            $24,263,601.44 Toppan Merrill invoice
            $24,272,788.22
            $24,390,932.13
            $24,557,126.69
            $24,753,861.18
            $24,926,385.17
            $25,142,555.37
            $25,311,885.36
            $25,527,181.98
            $25,540,334.44
                                                                         √ CGS 6/1
            $25,950,717.11
            $26,272,098.76
            $26,532,531.46
            $26,724,551.35
            $27,036,058.86
            $27,272,520.70
            $27,658,874.74
            $28,014,672.97
            $28,228,128.75
            $28,468,484.77 BNY Mellon
(3,602.50)
            $28,691,093.98
            $28,887,914.09
            $29,079,992.92
            $29,181,126.32
            $29,320,929.32
            $29,494,924.72
            $29,665,785.77
            $29,853,378.32
            $29,995,051.12
            $30,193,681.68
            $30,217,093.98
```

```
$30,580,223.87
               $30,878,964.80
               $31,114,576.96
               $31,297,235.41
               $31,632,567.85
               $31,919,358.20
               $32,316,395.58
 (20,000.00) $32,627,253.40 S&P invoice
               $32,872,768.56
               $33,117,595.05
    (556.00) $33,378,956.79 Bank of America
               $33,601,895.94
               $33,801,689.88
               $33,913,490.60
               $34,095,159.29
               $34,322,761.31
               $34,528,617.73
               $34,728,790.91
               $34,928,760.30
               $35,179,197.79
               $35,191,985.44
               $35,662,379.75
               $37,521,406.75 Transfers from subaccounts
(196,415.80)
                $5,769,060.92 Debt Service Pmt - Aug 3, 20
                $6,078,022.10 interest earned for July
                $6,335,997.68
                $6,708,645.30
                $6,995,894.62
                $6,998,426.64
                $7,536,423.30
                $8,003,983.90
                $8,269,167.99
                $8,606,152.77
                $8,945,692.50
                $9,255,010.80
                $9,507,887.72
                $9,661,733.39
                $9,886,055.53
               $10,167,332.72
    (691.60)
               $10,427,685.24 Ropes & Gray invoices
               $10,716,690.43
               $10,955,319.83
               $11,244,541.60
               $11,259,866.03 V
               $11,898,333.11 interest earned for Aug
               $12,546,233.31
               $12,587,422.48
```

```
$12,783,915.28
            $13,197,417.50
            $13,991,642.85
            $14,508,325.40
(2,305.65)
            $15,101,308.70 Ropes & Gray invoices
            $15,634,935.15 Transfers to excess subacct <sup>1</sup>
            $15,766,806.70
            $16,265,457.00
            $16,665,125.66
            $16,945,094.91
            $17,096,534.88
            $17,350,595.00
            $17,651,070.07
            $17,974,761.36
            $18,259,976.02
            $18,504,408.50
            $18,814,742.00
            $18,833,015.72 \(\delta\)
            $19,368,115.16
            $19,808,316.06 interest earned for Sep
            $20,130,843.66
            $20,412,578.27
            $20,883,384.61
            $21,209,725.53
            $21,777,175.26
            $22,246,574.49
            $22,542,081.09
            $22,879,512.28
            $23,179,323.69
            $23,368,551.10
            $23,699,221.29
            $23,845,109.40
            $24,066,704.51
            $24,294,555.85
            $24,520,423.05
            $24,772,225.79
            $24,973,189.86
            $25,252,350.20
            $25,267,608.46 \(\strue{1}\)
            $25,745,629.70
            $26,137,520.86
 (895.00)
            $26,136,725.55 interest earned for Oct
            $26,419,531.65 Toppan Merrill invoice
            $26,659,066.87
            $27,008,874.49
            $27,294,338.26
            $27,651,273.96
```

```
$28,139,883.47
               $28,417,592.38
               $28,735,215.14
               $28,979,883.21
               $29,234,842.12
               $29,472,887.46 interest corrected
               $29,601,198.80
               $29,793,186.01
               $30,007,712.24
               $30,219,109.91
               $30,481,652.27
               $30,665,454.96
               $30,915,463.82
               $30,928,277.27 √
               $31,762,168.52 interest for November
               $32,046,422.99
               $32,255,284.59
               $32,609,545.98
               $32,887,274.46
               $33,334,344.02
               $33,699,258.52
               $33,974,641.19
               $34,222,664.10
               $34,465,987.22
               $34,730,928.72
               $34,966,971.75
               $35,116,538.93
               $35,275,749.42
               $35,531,456.23
               $35,744,381.61
               $35,999,383.46
               $36,008,544.65
               $36,314,881.07
               $36,511,681.81 √
($24,448.25)
               $37,009,509.03
               $37,442,565.38
               $37,683,368.58
               $37,683,739.50 interest for December
               $37,834,122.63
               $38,254,153.67
               $38,254,153.95 reimbursement of interest <sup>1</sup>
               $38,689,339.15
               $39,248,945.40
```

\$39,662,788.79

```
$39,947,225.90
               $40,321,420.03
              $40,765,642.40
               $40,826,191.99
               $41,130,427.93
               $41,283,189.03
              $41,543,021.82
              $41,810,615.54
               $41,819,828.43
              $42,109,064.68
               $42,428,900.72
              $42,653,371.33 V
(196,415.80)
                $6,432,243.12 2-1-21 Debt Service Pmt
                $6,432,510.34 interest for January 2021
                $6,832,498.18
(161,000.00)
                $7,070,270.15 Deloitte invoice
                $7,541,820.95
                $7,697,479.98 Annual Reconciliation shortfall
                $8,111,643.11
                $8,577,540.92
                $9,039,884.39
                $9,517,629.45
              $10,004,526.79
              $10,371,835.83
              $10,858,728.51
              $10,860,056.11
              $11,317,161.62
              $11,611,890.81
              $11,770,411.28
              $12,011,770.55
    (945.00) $12,305,241.83 Toppan Merrill invoice
              $12,561,155.47
  (1,000.00)
              $12,846,247.09 √ Finsignt invoice
                                                          CGS 3/1/21
              $13,063,419.22
              $13,332,894.20
               $13,333,089.09 interest for February 2021
             $13,857,391.91
             $13,934,731.93
             $14,229,555.09
             $14,408,245.47
             $14,700,840.50
             $14,933,800.37
             $15,294,943.84
             $15,612,468.93
             $15,829,501.65
             $16,073,846.80
```

```
$16,250,522.57
           $16,530,608.93
           $16,742,991.60
           $16,844,890.44
           $17,019,693.78
           $17,212,767.95
           $17,389,236.29
           $17,594,837.65
           $17,818,747.66
           $17,972,173.99 v
                                                      CGS 4/1/21
           $17,976,320.33
           $18,318,883.04
           $18,650,830.20 interest for March 2021
           $18,902,388.46
           $19,108,896.95
           $19,481,521.17
           $19,629,246.66
           $20,096,759.17
           $20,425,251.86
(12,500.00) $20,412,751.86 Fitch & CSC invoice
           $20,653,040.26
           $20,910,132.49
           $21,129,477.23
           $21,312,037.12
           $21,494,057.59
(28,611.00) $21,465,446.59 Moody's invoice
           $21,568,204.23
           $21,724,452.37
(12,798.78) $21,887,398.83 R&G invoice
           $22,044,813.62
           $22,229,839.08
           $22,342,334.04
           $22,563,743.68
                                                      CGS 5/3/21
           $22,576,235.79 v
           $22,916,650.08
           $22,919,613.42
           $22,920,018.74 interest for April 2021
           $23,221,177.03
           $23,456,654.82
           $23,618,466.03
           $23,867,012.63
           $24,076,820.28
(20,000.00) $24,391,402.65 S&P Global invoice
           $24,696,671.81
           $24,908,404.72
```

```
$25,119,557.30
          $25,323,605.70
          $25,328,699.20
          $25,520,732.77
          $25,700,049.88
          $25,788,056.76
          $25,920,682.19
          $26,104,913.50
          $26,262,882.29
                                                     CGS 7/1/21
          $26,843,538.01 √
          $26,971,436.74
          $27,161,750.41
          $27,512,646.11
          $27,758,890.55
          $27,948,554.93
          $28,096,954.50
          $28,331,673.81
          $28,541,307.90
          $28,826,140.04
(1,350.00) $29,086,734.91
          $29,260,764.88
          $29,458,490.79
          $29,663,543.31
          $29,824,642.38
          $29,972,328.84
          $30,055,436.40
          $30,173,230.20
          $30,347,507.54
          $30,526,535.18
          $30,610,506.93
          $30,714,049.11
          $30,885,112.45
          $30,903,337.26
          $31,211,885.71
                          interest for June 2021
          $31,483,238.41
          $31,684,363.52
          $31,868,796.03
          $32,188,519.25
          $32,405,021.77
          $32,752,985.54
          $33,063,538.71
          $33,286,582.75
          $33,528,917.82
          $33,749,613.68
          $33,959,104.29
          $34,139,761.26
          $34,255,553.24
          $34,426,181.33
          $34,613,673.83
          $34,784,387.90
```

```
$34,975,210.29
            $35,144,361.05
            $35,375,161.79
            $35,384,345.13 √
                                                       CGS 8/3/21
(196,415.80) $4,875,375.86 8/1/2021 Debt Service Pmt
             $5,229,890.92
             $5,230,026.94 interest for July 2021
             $5,494,065.14
             $5,716,884.02
             $6,047,165.21
             $6,291,559.06
             $6,709,329.73
             $7,075,425.74
  (4,278.00) $7,298,739.24 BNY Mellon ($3,410) and Bof A fee ($868)
             $7,523,775.61
             $7,792,079.01
             $8,028,750.20
             $8,256,590.17
             $8,363,468.36
             $8,542,388.70
             $8,740,319.60
             $8,940,701.04
             $9,164,196.21
  (1,328.80)
             $9,310,297.42 Emmet
    (985.00) $9,543,873.55 Toppan Merrill
                                                       CGS 9/1/21
             $9,547,237.53 √
             $9,963,918.33
            $10,301,394.42
            $10,540,537.84
            $10,743,273.37
            $11,062,179.25
            $11,317,370.83
            $11,694,672.66
            $12,030,991.71
            $12,315,264.29
            $12,541,521.89
            $12,557,967.32
            $12,806,950.59
            $13,080,668.85
            $13,284,747.21
            $13,371,466.33
            $13,555,168.85
            $13,779,751.88
            $13,978,219.36
            $14,149,282.62
            $14,326,912.17
            $14,575,436.46
            $14,586,116.85 √
                                                       CGS 10/1/21
            $15,029,811.48
```

```
$15,382,970.88 interest for September 2021
$15,659,839.81
$15,904,911.45
$16,282,828.55
$16,554,256.27
$16,953,080.03
$17,381,780.00
$17,644,846.46
$17,924,506.09
$18,160,902.96
$18,387,761.28
$18,344,865.64
$18,462,280.06
$18,608,695.46
$18,874,993.44
$19,063,129.72
$19,164,822.82
$19,318,771.58
$19,516,893.65 √
                                           CGS 11/1/21
$19,376,473.49
$20,010,349.13
$20,010,424.93 interest for October 2021
$20,230,903.08
$20,402,085.37
$20,660,769.39
$20,860,323.19
$21,148,065.77
$21,426,477.71
$21,637,436.67
$21,843,214.75
$22,005,084.64
$22,179,307.66
$22,382,003.26
$22,485,111.23
$22,614,700.27
$22,769,399.16
$22,917,632.29
$23,063,777.99
$23,170,995.26
$23,357,294.00
$23,360,402.65 √
                                           CGS 12/1/21
$23,972,421.32
$24,167,209.68 interest for November 2021
$24,326,430.23
$24,572,029.77
$24,764,739.17
$25,100,388.05
$25,369,110.40
$25,551,763.10
```

```
$25,755,199.65
  (2,832.90) $25,952,721.20 R&G invoice
            $26,142,827.45
            $26,291,556.66
            $26,393,234.78
            $26,520,662.15
            $26,691,977.76
            $26,835,961.23
            $27,004,282.25
            $27,009,119.50
            $27,157,403.04
            $27,370,609.73 √
                                                        CGS 1/3/22
            $27,743,582.50
            $28,044,809.23
            $28,268,801.16
            $28,268,947.00 interest for December 2021
            $28,466,326.23 transfer agent capital gains
            $28,774,416.42
            $29,017,579.75
            $29,371,841.54
            $29,688,067.52
            $29,931,218.06
            $30,186,100.46
            $30,408,998.05
            $30,607,607.60
            $30,791,099.78
            $30,914,869.17
            $31,079,816.77
            $31,264,736.06
            $31,269,431.70
            $31,269,432.77
  (1,000.00) $31,457,260.14 Finsignt invoice
            $31,683,410.30
            $31,840,346.28
            $31,725,081.76 Remittance Excess received
            $31,933,803.42
            $31,945,899.51 √
(196,415.80) $4,575,289.78 2/1/22 Debt Service Pmt
             $4,988,481.36
             $5,331,972.97
             $5,599,521.67 interest for January 2022
             $5,921,794.66
             $6,082,762.24
             $6,376,849.11
             $6,789,819.55
             $7,181,815.61
             $7,475,522.18
             $7,769,995.69
```

```
$8,160,121.19
            $8,373,707.69
            $8,506,709.02
            $8,682,786.47
            $8,894,924.57
            $9,090,806.24
            $9,370,796.26
            $9,497,480.50
            $9,617,061.67 √
                                                           CGS 3/1/22
            $9,635,262.88
           $10,098,703.09
           $10,608,053.70
           $10,967,890.04
           $11,068,314.67
           $11,490,156.37
           $11,832,403.20
           $12,240,305.35
           $12,643,567.88
           $12,937,629.02
           $13,239,258.85
           $13,518,838.75
 (1,050.00) $13,770,960.24
           $13,994,829.98
           $14,144,030.72
           $14,380,433.40
           $14,679,138.12
           $15,005,914.48
           $15,038,848.61
 (2,500.00) $15,337,796.00
           $15,573,438.77
           $15,922,867.70 v
                                                           CGS 4/1/22
           $15,922,867.70
           $16,274,470.61
           $16,557,446.31
                           interest for March 2022
           $16,805,938.14
           $17,176,546.58
           $17,422,461.56
           $17,850,433.96
           $18,214,834.47
           $18,484,036.82
           $18,727,873.86
           $19,021,725.80
           $19,273,276.98
           $19,482,210.00
           $19,615,085.80
           $19,756,421.40
(41,118.00) $19,915,706.00 expenses-Toppan, Fitch
           $20,095,147.25 and Moody's
```

```
$20,308,459.09
           $20,461,426.03
           $20,675,481.40
           $20,680,161.03
           $20,692,928.18 v
           $21,419,568.16
           $21,423,976.08 interest for April 2022
           $21,686,457.14
           $21,880,937.56
           $22,198,272.69
           $22,461,863.30
           $22,807,570.75
           $23,151,548.93
           $23,381,860.67
(48,803.94) $23,572,146.13 BofA bank fees; R&G,S&P
           $23,787,046.01
           $23,794,481.72
           $23,835,153.69
           $24,024,584.57
           $24,241,665.70
           $24,355,435.19
           $24,520,087.20
           $24,740,403.64
           $24,992,230.00
           $25,145,653.67
           $25,303,107.71
           $25,515,429.77
           $25,540,192.19 V
                                                           CGS 6/1/22
```

\$21,054,403.55

\$26,247,954.07

and interest August 1 \$30,876,865.11

\$35,012,282.61

\$39,918,993.85

\$18,520,417.75

\$24,176,537.86

\$27,815,079.08

by transferring \$1 too much

\$32,507,616.44

\$37,925,122.60

\$10,901,659.79

\$16,623,098.38

\$21,828,188.50

\$25,962,624.24 /20 \$37,521,406.75

\$18,833,056.16

\$25,267,648.90

\$30,928,317.71

\$36,511,722.25

\$42,653,411.77

\$16,814,659.67

\$21,940,663.55

\$30,812,191.20

\$34,853,812.18

\$13,311,062.20

\$23,280,750.56

\$27,124,314.49

\$31,134,543.15

\$35,709,836.11

\$9,995,829.76

\$16,301,637.23

\$25,919,084.05

PSNH Funding LLC 3 Excess Funds Subaccount Account # 272513

	Deposits/			Account
<u>Date</u>	<u>Transfers</u>	<u>Interest</u>	Distribution	<u>Balances</u>
2/1/19	\$259,457.16			\$259,457.16
3/4/19		\$450.19		\$259,907.35
4/2/19		\$503.74		\$260,411.09
5/2/19		\$488.48		\$260,899.57
6/4/19		\$502.82		\$261,402.39
7/2/19		\$473.71		\$261,876.10
8/1/19	\$2,323,949.61			\$2,585,825.71
8/2/19		\$463.92		\$2,586,289.63
9/4/19		\$4,344.57		\$2,590,634.20
10/2/19		\$4,027.97		\$2,594,662.17
11/4/19		\$3,840.73		\$2,598,502.90
12/3/19		\$3,321.55		\$2,601,824.45
12/18/19		\$0.09		\$2,601,824.54
1/3/20		\$3,290.72		\$2,605,115.26
2/3/20	(\$2,186,911.41)			\$418,203.85
2/4/20		\$3,145.63		\$421,349.48
3/3/20		\$481.45		\$421,830.93
4/2/20		\$341.94		\$422,172.87
5/4/20		\$116.93		\$422,289.80
6/2/20		\$31.58		\$422,321.38
7/2/20		\$22.31		\$422,343.69
7/31/20	(\$422,343.69)			\$0.00
8/4/20		\$18.13		\$18.13
9/14/20	\$22.31			\$40.44
2/1/21	\$3,968,372.14			\$3,968,412.58
3/2/21		\$76.98		\$3,968,489.56

	\$85.01	\$3,968,574.57
	\$78.62	\$3,968,653.19
	\$46.54	\$3,968,699.73
	\$16.72	\$3,968,716.45
(\$204,908.99)		\$3,763,807.46
	\$17.21	\$3,763,824.67
	\$16.39	\$3,763,841.06
	\$15.85	\$3,763,856.91
	\$16.33	\$3,763,873.24
	\$38.60	\$3,763,911.84
	\$21.58	\$3,763,933.42
	\$3.18	\$3,763,936.60
(\$3,385,184.41)		\$378,752.19
	\$15.90	\$378,768.09
	\$1.44	\$378,769.53
	\$34.83	\$378,804.36
	\$87.50	\$378,891.86
		\$378,891.86
		\$78.62 \$46.54 \$16.72 (\$204,908.99) \$17.21 \$16.39 \$15.85 \$16.33 \$38.60 \$21.58 \$3.18 (\$3,385,184.41) \$15.90 \$1.44 \$34.83

 $[\]sqrt{\text{Agrees to the 5/31/2022 Trustee Statement}}$

¹ On the 7/31/2020 Debt Service payment, BNY Mellon transferred too much rr subaccount to the general subaccount. They transferred the interest posted to in error. On 9/14/2020, BNY transferred the interest back to the excess funds:

Balance at 12/31/2010

Description

2/1/19 deposit

Feb 19 Interest

Mar 19 Interest

Apr 19 Interest

May 19 Interest

Jun 19 Interest

Aug 1 Debt Service Pmt

Jul 19 Interest

Aug 19 Interest

Sep 19 Interest

Oct 19 Interest

Nov 19 Interest

capital gains

Dec 19 Interest

Feb 1 Debt Service Pmt

Jan 20 Interest

Feb 20 Interest

Mar 20 interest

Apr 20 interest

May 20 interest

Jun 20 interest

Aug 1 Debt Service Pmt

Jul 20 interest

Transfer from General Account 1

Feb 1, 21 Debt Service Pmt

Feb 21 Interest

Mar 21 Interest
Apr 21 Interest
May 21 Interest
Jun 21 Interest
Aug 1, 21 Debt Service Pmt
Jul 21 Interest \lor Aug 21 Interest \lor Sep 21 Interest \lor Oct 21 Interest \lor Nov 21 Interest \lor Dec 21 Interest \lor Transfer agebt capital gains \lor Feb 1, 22 Debt Service Pmt
Jan 22 Interest

CGS 6/1/22

noney from the excess funds the excess funds account 7/2/20 subaccount to correct.

Feb 22 Interest

Mar 22 Interest

Apr 22 Interest

May 22 Interest

PSNH Funding LLC 3 Capital Subaccount Account # 272514

* Interest earned each month is distributed as a dividend to PSNH

<u>Date</u>	<u>Deposits</u> /Withdrawals	Interest	Distribution of Interest*	Account Balances
5/7/18	\$3,178,316.00			\$3,178,316.00
6/4/18		\$3,495.95		\$3,181,811.95
6/4/18			(\$3,495.95)	\$3,178,316.00
7/3/18		\$4,366.22		\$3,182,682.22
7/3/18			(\$4,366.22)	\$3,178,316.00
8/2/18		\$4,692.67		\$3,183,008.67
9/5/18		\$4,909.77		\$3,187,918.44
9/6/18			(\$9,602.44)	\$3,178,316.00
10/2/18		\$4,925.46		\$3,183,241.46
10/2/18			(\$4,925.46)	\$3,178,316.00
11/2/18		\$5,423.81	(\$5,423.81)	\$3,178,316.00
12/4/18		\$5,466.32	(\$5,466.32)	\$3,178,316.00
1/3/19		\$5,870.10	(\$5,870.10)	\$3,178,316.00
2/4/19		\$6,032.27	(\$6,032.27)	\$3,178,316.00
3/4/19		\$5,514.82	(\$5,514.82)	\$3,178,316.00
4/2/19		\$6,161.40	(\$6,161.40)	\$3,178,316.00
5/2/19		\$5,962.52	(\$5,962.52)	\$3,178,316.00
6/4/19		\$6,125.64	(\$6,125.64)	\$3,178,316.00
7/2/19		\$5,760.53	(\$5,760.53)	\$3,178,316.00
8/2/19		\$5,630.41	(\$5,630.41)	\$3,178,316.00
9/4/19		\$5,339.14	(\$5,339.14)	\$3,178,316.00
10/2/19		\$4,942.53	(\$4,942.53)	\$3,178,316.00
11/4/19		\$4,704.92	(\$4,704.92)	\$3,178,316.00
12/3/19		\$4,063.34	(\$4,063.34)	\$3,178,316.00
12/18/19		\$0.11	(\$0.11)	\$3,178,316.00

1/3/20		\$4,020.16	(\$4,020.16)	\$3,178,316.00
2/4/20		\$3,943.33	(\$3,943.33)	\$3,178,316.00
3/3/20		\$3,634.45	(\$3,634.45)	\$3,178,316.00
4/2/20		\$2,576.63	(\$2,576.63)	\$3,178,316.00
5/2/20		\$880.45	(\$880.45)	\$3,178,316.00
6/2/20		\$237.85	(\$237.85)	\$3,178,316.00
	interest earned	\$15,292.87	###########	
7/2/20		\$167.74	(\$167.74)	\$3,178,316.00
7/31/20	(\$1,119,060.66)			\$2,059,255.34
8/4/20		\$137.90	(\$137.90)	\$2,059,255.34
9/14/20		\$52.43	(\$52.43)	\$2,059,255.34
10/2/20		\$48.22	(\$48.22)	\$2,059,255.34
11/3/20		\$9.00	(\$9.00)	\$2,059,255.34
11/19/20		(\$0.28)		\$2,059,255.06
12/2/20		\$8.44	(\$8.44)	\$2,059,255.06
	interest earned	\$423.45	(\$423.73)	
1/5/21		\$22.32	(\$22.32)	\$2,059,255.06
2/1/21	\$1,119,060.94		\$0.00	\$3,178,316.00
2/2/21		\$13.45	(\$13.45)	\$3,178,316.00
3/2/21		\$61.72	(\$61.72)	\$3,178,316.00
4/5/21		\$68.16	(\$68.16)	\$3,178,316.00
5/4/21		\$63.03	(\$63.03)	\$3,178,316.00
6/2/21		\$37.35	(\$37.35)	\$3,178,316.00
7/2/21		\$13.24	(\$13.24)	\$3,178,316.00
8/3/21		\$13.70	(\$13.70)	\$3,178,316.00
9/2/21		\$13.68	(\$13.68)	\$3,178,316.00
10/4/21		\$13.25	(\$13.25)	\$3,178,316.00
11/2/21		\$13.67	(\$13.67)	\$3,178,316.00
12/2/21		\$32.54	(\$32.54)	\$3,178,316.00
1/4/22		\$18.09	(\$18.09)	\$3,178,316.00
1/5/22		\$2.68		\$3,178,318.68
1/31/22			(\$2.68)	\$3,178,316.00
2/2/22		\$13.70	(\$13.70)	\$3,178,316.00

3/2/22		\$12.37	(\$12.37)	\$3,178,316.00
4/4/22		\$292.47	(\$292.47)	\$3,178,316.00
	interest earned	\$318.54		

^{*} Interest earned each month is distributed as a dividend to PSNH

 $[\]sqrt{\text{Agrees to the 4/30/2022 Trustee Statement}}$

¹ Interest earned on the Capital Subaccount gets sent monthly to PSNH. Trus on the Capital Subaccount on 11/19/20. PSNH needs to sent the amount of th \$0.28 was sent from PSNH back to PSNH Funding to the General Subaccount subaccount will be correct after the 2-1-21 replenishment.

Description

Initial capital contribution interest earned interest paid as dividend interest earned interest paid as dividend interest earned interest earned interest paid as dividend interest earned interest paid as dividend interest earned and paid as dividend interest earned and paid as dividend interest earned and paid as dividend interest earned and paid as dividend interest earned and paid as dividend interest earned and paid as dividend interest earned and paid as dividend interest earned and paid as dividend interest earned and paid as dividend interest earned and paid as dividend interest earned and paid as dividend interest earned and paid as dividend interest earned and paid as dividend interest earned and paid as dividend

capital gain

interest earned and paid as dividend interest earned and paid as dividend interest earned and paid as dividend interest earned and paid as dividend interest earned and paid as dividend interest earned and paid as dividend interest earned and paid as dividend

interest earned and paid as dividend Aug 1 Debt Service Pmt interest earned and paid as dividend interest earned and paid as dividend interest earned and paid as dividend interest earned and paid as dividend correction to interest posted 11/3/20 1 interest earned and paid as dividend interest earned and paid as dividend interest earned and paid as dividend Feb 1, 21 Debt Service Pmt interest earned and paid as dividend interest earned and paid as dividend interest earned and paid as dividend interest earned and paid as dividend interest earned and paid as dividend interest earned and paid as dividend interest earned and paid as dividend $\sqrt{}$ interest earned and paid as dividend interest earned and paid as dividend $\sqrt{}$ interest earned and paid as dividend interest earned and paid as dividend $\sqrt{}$ interest earned and paid as dividend $\sqrt{}$ Transfer agent capital gains Transfer agent capital gains transferred $\sqrt{}$ interest earned and paid as dividend $\sqrt{}$

interest earned and paid as dividend $\sqrt{}$ interest earned and paid as dividend $\sqrt{}$

CGS 5/2/22

stee corrected the November interest ne correction back to trust account. t on 1-8-21. Balance in the Capital

PSNH Funding LLC 3

Annual Reconciliation with the Trust Calculation of Remittance Shortfall or E Reconciliation Period January 1, 2018 to Decem

Line	Description	Reference		<u>Total</u>
a	Billed Revenues		\$	953,681,000
b	Charge-Offs		\$	5,770,000
c	Actual Charge-Off %	b / a		0.61%
d	Estimated Charge-Off %			
e	RRB Charges Billed (gross)			
f	Actual RRB Charge Payments	(100% - c) * e		
g	Estimated RRB Charge Payment	` '		
h	Remittance Shortfall	(f - g), if positive	\$	41,369.38
i	Remittance Excess	(g - f), if positive	\$	-
	Rate G allocation @	Rate GV allocation @	Rate	LG allocation @
	<u>25.00%</u>	<u>20.00%</u>		<u>5.75%</u>
	\$ 10,342.35	\$ 8,273.88	\$	2,378.74

tee Excess Other 31, 2018

Jan 1 to Jan 31 May 8 to Dec 31

	0.68%
	\$ 55,176,918.00
\$ -	\$ 54,843,084.34
\$ -	\$ 54,801,714.96
\$ -	\$ 41,369.38
\$ -	\$ -

Rate R allocation @Rate OL allocation @					check
	<u>48.75%</u>		<u>0.50%</u>		0.00%
\$	20,167.57	\$	206.85	\$	_

PSNH Funding LLC 3

Annual Reconciliation with the Trust Calculation of Remittance Shortfall or E Reconciliation Period January 1, 2019 to Decem

Line	<u>Description</u>	Reference		<u>Total</u>
a	Billed Revenues		\$	956,802,000
b	Charge-Offs		\$	7,150,000
c	Actual Charge-Off %	b / a		0.75%
d	Estimated Charge-Off %			
e	RRB Charges Billed (gross)			
f	Actual RRB Charge Payments	(100% - c) * e		
g	Estimated RRB Charge Payment	(100% - d) * e		
h	Remittance Shortfall	(f - g), if positive	\$	-
i	Remittance Excess	(g - f), if positive	\$	85,484.98
	Rate G allocation @	Rate GV allocation @	Rate	LG allocation @
	<u>25.00%</u>	<u>20.00%</u>		<u>5.75%</u>
	\$ 21,371.24	\$ 17,097.00	\$	4,915.39

tee Excess Other 31, 2019

Jan 1 to Jan 31 Feb 1 to Dec 31

	0.68%		0.60%	
\$	7,754,162.43	\$	54,499,812.63	
\$	7,696,217.04	\$	54,092,545.86	
\$	7,701,434.13	\$	54,172,813.75	
\$	-	\$	-	
\$	5,217.08	\$	80,267.89	
Rate	R allocation @	Rat	te OL allocation @	check
	<u>48.75%</u>		<u>0.50%</u>	0.00%
\$	41,673.93	\$	427.42	\$ -

PSNH Funding LLC: Annual Reconciliation with th Calculation of Remittance Shortf Reconciliation Period January 1, 2020 to

Line	<u>Description</u>	Reference		<u>Total</u>
a	Billed Revenues		\$	957,676,000
b	Charge-Offs		\$	4,859,000
c	Actual Charge-Off %	b / a		0.51%
d	Estimated Charge-Off %			
e	RRB Charges Billed (gross)			
f	Actual RRB Charge Payments	(100% - c) * e		
g	Estimated RRB Charge Payment			
υ	2 ,	,		
h	Remittance Shortfall	(f - g), if positive	\$	155,659.03
i	Remittance Excess	(g - f), if positive	\$	-
	Rate G allocation @	Rate GV allocation @	Rate	LG allocation @
	<u>25.00%</u>	<u>20.00%</u>		<u>5.75%</u>
	\$ 38,914.76	\$ 31,131.81	\$	8,950.39

3
le Trustee
fall or Excess
) December 31, 2020

<u>Jan 1 to Jan 31</u> <u>Feb 1 to Jul 31</u> <u>Aug 1 to Dec 31</u>

	0.60%		0.74%		0.75%
\$	5,510,255.63	\$	31,421,885.56	\$31	1,925,556.11
\$	5,482,298.02	\$	31,262,459.05	\$31	1,763,574.11
\$	5,477,194.10	\$	31,189,363.61	\$31	1,686,114.44
\$	5,103.92	\$	73,095.44	\$	77,459.67
\$	-	\$	-	\$	-
Rate	R allocation @	Rat	e OL allocation @		check
	48.75%		0.50%		0.00%
\$	75,883.78	\$	778.30	\$	-

PSNH Funding LLC 3 Annual Reconciliation with the Trusto Calculation of Remittance Shortfall or E: Reconciliation Period January 1, 2021 to Decem

<u>Line</u>	<u>Description</u>	Reference		<u>Total</u>
a	Billed Revenues		\$	1,046,841,000
b	Charge-Offs		\$	7,583,000
c	Actual Charge-Off %	b / a		0.72%
d	Estimated Charge-Off %			
e	RRB Charges Billed (gross)			
f	Actual RRB Charge Payments	(100% - c) * e		
g	Estimated RRB Charge Payments	(100% - d) * e		
			_	
h	Remittance Shortfall	(f - g), if positive	\$	1,783.83
i	Remittance Excess	(g - f), if positive	\$	117,048.35
į	Net Excess	(i - h)	\$	115,264.52
J	Net Excess	(1 - 11)	Ψ	113,204.32
	Rate G allocation @	Rate GV allocation @	Rate	LG allocation @
	<u>25.00%</u>	<u>20.00%</u>		<u>5.75%</u>
	\$ 28,816.13	\$ 23,052.90	\$	6,627.71

ee xcess ber 31, 2021

<u>Jan 1 to Jan 31</u> <u>Feb 1 to Dec 31</u>

0.75%	0.49%
\$ 6,959,868.86	\$ 49,941,736.79
\$ 6,909,453.67	\$ 49,579,973.93
\$ 6,907,669.84	\$ 49,697,022.28
\$ 1,783.83	\$ -
\$ -	\$ 117,048.35

Rate	R allocation @	Rate C	L allocation @	check
	<u>48.75%</u>		0.50%	0.00%
\$	56,191.45	\$	576.32	\$ _

Month/ Year	Beginning General & Excess Funds Account Balances	Plus: Securitization Remittances	Less: RRB Principal Payments	Less: RRB Interest Payments	Less: Ongoing Costs	Less: Capital Replenishment	Plus: Interest Earned	Ending General & Excess Funds Account Balances
	Col. A	Col. B	Col. C	Col. D	Col. E	Col. F	Col. G	Col. H
Jan-18	\$ -	\$ -	\$ -	\$ -	\$ -	\$ -	\$ -	\$ -
Feb-18	-	-	-	-	-	-	-	-
Mar-18	-	-	-	-	-	-	-	-
Apr-18	-	-	-	-	-	-	-	-
May-18	-	-	-	-	-	-	-	-
Jun-18	-	4,265	-	-	(10)	-	-	4,254
Jul-18	4,254	7,059	-	-	-	_	3	11,317
Aug-18	11,317	7,812	-	-	(2)	_	12	19,139
Sep-18	19,139	7,700	-	-	-	-	24	26,863
Oct-18	26,863	9,001	-	-	-	-	37	35,901
Nov-18	35,901	6,395	-	-	-	-	54	42,350
Dec-18	42,350	5,076	-	-	-	-	67	47,493
Total	\$ -	\$ 47,308	\$ -	\$ -	\$ (12)	\$ -	\$ 198	\$ 47,493
Note:								
Col. A	Col. H prior month							
Col. B	RRB Charge Remitt	ances per "General	l 272512" worl	csheet				
Col. C	RRB principal payr	nents made on Feb	ruary 1 and Au	igust 1 per "R	RB P&I" wo	rksheet		
Col. D	RRB interest payme	ents made on Febru	uary 1 and Aug	gust 1 per "RR	B P&I" work	sheet		
Col. E	Ongoing costs: Tru	stee, Admin, etc pe	er "Expenses" a	and "General 2	272512" worl	ksheets		
Col. F	Replenishment of C	Capital Account Dr	awdown per "C	General 27251	2" workshee	t		
Col. G	Interest earned on C	General and Excess	s Funds accoun	its per "Interes	st 272512 + 2	272513" worksheet		
Col. H	Sum of Cols. A to G							

Month/ Year	Beginning General & Excess Funds Account Balance	Plus: Securitization		Less: RRB Principal Payments	Less: RRB Interest Payments	Less: Ongoing Costs	Less: Capital Replenishment	Plus: Interest Earned	E	Ending General & xcess Funds count Balances
	Col. A	Col. B		Col. C	Col. D	Col. E	Col. F	Col. G		Col. H
Jan-19	\$ 47,493	\$ 8,262	\$	-	\$ -	\$ -	\$ -	\$ 84	\$	55,839
Feb-19	55,839	6,943	Ψ	(30,727)	(16,220)	(288)	Ψ -	100		15,646
Mar-19	15,646	*		(30,727)	-	-	_	22		21,054
Apr-19	21,054	*		_	_	(210)	_	36		26,248
May-19	26,248	4,631		_	_	(48)	_	46		30,877
Jun-19	30,877	4,080		_	_	-	_	56		35,012
Jul-19	35,012	4,852		-	_	(5)	_	60		39,919
Aug-19	39,919	5,478		(21,605)	(10,626)	(200)	_	65		13,031
Sep-19	13,031	5,472		-	-	(1)	_	17		18,520
Oct-19	18,520	*		-	-	(4)	_	25		24,177
Nov-19	24,177	3,607		-	-	-	-	32		27,815
Dec-19	27,815	4,659		-	-	-	-	34		32,508
Total	\$ 47,493	\$ 64,371	\$	(52,332)	\$(26,845)	\$ (756)	\$ -	\$ 576	\$	32,508
Note:										

Note:

Col. A Col. H prior month

Col. B RRB Charge Remittances per "General 272512" worksheet

RRB principal payments made on February 1 and August 1 per "RRB P&I" worksheet Col. C

RRB interest payments made on February 1 and August 1 per "RRB P&I" worksheet Col. D

Col. E Ongoing costs: Trustee, Admin, etc per "Expenses" and "General 272512" worksheets

Col. F Replenishment of Capital Account Drawdown per "General 272512" worksheet

Interest earned on General and Excess Funds accounts per "Interest 272512 + 272513" worksheet Col. G

Col. H Sum of Cols. A to G.

	Beginning		Less:	Less:				Ending
	General &	Plus:	RRB	RRB	Less:	Less:	Plus:	General &
Month/	Excess Funds	Securitization	Principal	Interest	Ongoing	Capital	Interest	Excess Funds
Year	Account Balance	s <u>Remittances</u>	Payments	Payments	Costs	Replenishment	Earned	Account Balances
	Col. A	Col. B	Col. C	Col. D	Col. E	Col. F	Col. G	Col. H
Jan-20	\$ 32,508	\$ 5,379	\$ -	\$ -	\$ -	\$ -	\$ 39	\$ 37,925
Feb-20	37,925	5,035	(21,605)	(10,291)	(205)	-	43	10,902
Mar-20	10,902	5,868	-	-	(156)	-	10	16,623
Apr-20	16,623	5,250	-	-	(56)	-	11	21,828
May-20	21,828	4,131	-	-	(1)	-	5	25,963
Jun-20	25,963	4,679	-	-	(4)	-	2	30,639
Jul-20	30,639	5,782	-	-	(21)	1,119	2	37,521
Aug-20	37,521	5,496	(21,605)	(9,957)	(197)	-	1	11,260
Sep-20	11,260	7,575	-	-	(2)	-	0	18,833
Oct-20	18,833	6,434	-	-	-	-	0	25,268
Nov-20	25,268	5,661	-	-	(1)	-	0	30,928
Dec-20	30,928	5,583	-	-	-	-	0	36,512
Total	\$ 32,508	\$ 66,873	\$ (43,210)	\$(20,249)	\$ (643)	\$ 1,119	\$ 113	\$ 36,512
Note:								
Col. A	Col. H prior month							
Col. B	RRB Charge Remit	tances per "Gener	al 272512" wo	rksheet				
Col. C	RRB principal pay	ments made on Fe	ebruary 1 and A	August 1 per ".	RRB P&I" v	vorksheet		
Col. D	RRB interest paym	ents made on Feb	ruary 1 and Au	igust 1 per "R	RB P&I" wo	orksheet		
Col. E	Ongoing costs: Trustee, Admin, etc per "Expenses" and "General 272512" worksheets							
Col. F	Replenishment of Capital Account Drawdown per "General 272512" worksheet							
Col. G	Interest earned on General and Excess Funds accounts per "Interest 272512 + 272513" worksheet							
Col. H	Sum of Cols. A to G.							

	Beginning		Less:	Less:	_	_		Ending
	General &	Plus:	RRB	RRB	Less:	Less:	Plus:	General &
Month/	Excess Funds	Securitization	Principal	Interest	Ongoing	Capital	Interest	Excess Funds
Year	Account Balance	Remittances	Payments	<u>Payments</u>	Costs	Replenishment	Earned	Account Balances
	Col. A	Col. B	Col. C	Col. D	Col. E	Col. F	Col. G	Col. H
Jan-21	\$ 36,512	\$ 6,141	\$ -	\$ -	\$ -	\$ -	\$ 0	\$ 42,653
Feb-21	42,653	6,867	(21,605)	(9,623)	(359)	(1,119)	0	16,815
Mar-21	16,815	5,126	-	-	-	-	0	21,941
Apr-21	21,941	4,658	-	-	(54)	-	0	26,545
May-21	26,545	4,287	-	-	(20)	-	0	30,812
Jun-21	30,812	4,043	-	-	(1)	-	0	34,854
Jul-21	34,854	4,499	-	-	-	-	0	39,353
Aug-21	39,353	5,054	(21,605)	(9,289)	(203)	-	0	13,311
Sep-21	13,311	5,039	-	-	-	-	0	18,350
Oct-21	18,350	4,931	-	-	-	-	0	23,281
Nov-21	23,281	3,843	-	-	-	-	0	27,124
Dec-21	27,124	4,013	-	-	(3)	-	0	31,135
Total	\$ 36,512	\$ 58,501	\$ (43,210)	\$(18,912)	\$ (640)	\$ (1,119)	\$ 3	\$ 31,135
Note:								
Col. A	Col. H prior month							
Col. B	RRB Charge Remit	tances per "Gener	al 272512" wo	rksheet				
Col. C	RRB principal pay	ments made on Fe	bruary 1 and A	august 1 per ".	RRB P&I" v	vorksheet		
Col. D	RRB interest paym	ents made on Feb	ruary 1 and Au	gust 1 per "R	RB P&I" wo	orksheet		
Col. E	Ongoing costs: Tru	istee, Admin, etc j	per "Expenses"	and "General	272512" w	orksheets		
Col. F	Replenishment of Capital Account Drawdown per "General 272512" worksheet							
Col. G	Interest earned on General and Excess Funds accounts per "Interest 272512 + 272513" worksheet							
Col. H	Sum of Cols. A to C	Sum of Cols. A to G.						

Month/ Year	Beginning General & Excess Funds Account Balances	Plus: Securitization Remittances	Less: RRB Principal Payments	Less: RRB Interest Payments	Less: Ongoing Costs	Less: Capital Replenishment	Plus: Interest Earned	Ez	Ending General & ccess Funds ount Balances
	Col. A	Col. B	Col. C	Col. D	Col. E	Col. F	Col. G		Col. H
Jan-22	\$ 31,135	4,576	\$ -	\$ -	(1)		0	\$	35,710
Feb-22	35,710	5,042	(21,605)	(8,955)	(196)	-	0	•	9,996
Mar-22	9,996	6,309	-	-	(4)	-	0		16,302
Apr-22	16,302	4,810	-	-	(41)	-	1		21,072
May-22	21,072	4,892	-	-	(49)	-	4		25,919
Jun-22	25,919	4,742	-	-	-	-	-		30,661
Jul-22	30,661	5,115	-	-	-	-	-		35,776
Aug-22	35,776	6,058	(21,605)	(8,620)	(196)	-	-		11,413
Sep-22	11,413	5,881	-	-	-	-	-		17,294
Oct-22	17,294	4,902	-	-	-	-	-		22,196
Nov-22	22,196	4,811	-	-	-	-	-		27,007
Dec-22	27,007	4,883	-	-	-	-	-		31,890
Total	\$ 31,135	\$ 62,021	\$ (43,210)	\$(17,575)	\$ (487)	\$ -	\$ 6	\$	31,890
Note:									

Col. A Col. H prior month

Col. B RRB Charge Remittances per "General 272512" worksheet

Col. C RRB principal payments made on February 1 and August 1 per "RRB P&I" worksheet

RRB interest payments made on February 1 and August 1 per "RRB P&I" worksheet Col. D

Col. E Ongoing costs: Trustee, Admin, etc per "Expenses" and "General 272512" worksheets

Col. F Replenishment of Capital Account Drawdown per "General 272512" worksheet

Interest earned on General and Excess Funds accounts per "Interest 272512 + 272513" worksheet Col. G

Col. H Sum of Cols. A to G.

Month/ Year	Beginning General & Excess Funds Account Balance	Plus: Securitizations Remittances	Less: RRB Principal Payments	Less: RRB Interest Payments	Less: Ongoing Costs	Less: Capital Replenishment	Plus: Interest Earned	Ex	Ending General & scess Funds ount Balances
	Col. A	Col. B	Col. C	Col. D	Col. E	Col. F	Col. G		Col. H
Jan-23	\$ 31,890	5,719	\$ -	\$ -	\$ -	\$ -	\$ -	\$	37,609
Feb-23	37,609	-	(21,605)	(8,286)	(196)	-	-		7,521
Mar-23	7,521	-	-	-	-	-	-		7,521
Apr-23	7,521	-	-	-	-	-	-		7,521
May-23	7,521	-	-	-	-	-	-		7,521
Jun-23	7,521	-	-	-	-	-	-		7,521
Jul-23	7,521	-	-	-	-	-	-		7,521
Aug-23	7,521	-	(21,605)	(7,952)	(196)	-	-		(22,232)
Sep-23	(22,232)	-	-	-	-	-	-		(22,232)
Oct-23	(22,232)	-	-	-	-	-	-		(22,232)
Nov-23	(22,232)	-	-	-	-	-	-		(22,232)
Dec-23	(22,232)	-	-	-	-	-	-		(22,232)
Total	\$ 31,890	\$ 5,719	\$ (43,210)	\$(16,238)	\$ (393)	\$ -	\$ -	\$	(22,232)
Note:									
Col. A	Col. H prior month								
Col. B	RRB Charge Remitt	tances per "Gener	al 272512" wo	rksheet					
Col. C	RRB principal pays	ments made on Fe	bruary 1 and A	august 1 per ".	RRB P&I" v	vorksheet			
Col. D	RRB interest paym	ents made on Feb	ruary 1 and Au	gust 1 per "R	RB P&I" wo	orksheet			
Col. E	Ongoing costs: Tru	ıstee, Admin, etc j	per "Expenses"	and "General	272512" w	orksheets			
Col. F	Replenishment of C	Capital Account D	rawdown per '	'General 2725	512" worksh	eet			
Col. G	Interest earned on General and Excess Funds accounts per "Interest 272512 + 272513" worksheet								
Col. H	Sum of Cols. A to G.								

Month/ Year	Beginning General & Excess Funds Account Balance		Less: RRB Principal Payments	Less: RRB Interest Payments	Less: Ongoing Costs	Less: Capital Replenishment	Plus: Interest Earned	Ex	Ending General & cess Funds ount Balances
	Col. A	Col. B	Col. C	Col. D	Col. E	Col. F	Col. G		Col. H
Jan-24	\$ (22,232) \$ -	\$ -	\$ -	\$ -	\$ -	\$ -	\$	(22,232)
Feb-24	(22,232) -	(21,605)	(7,618)	(196)	-	-		(51,651)
Mar-24	(51,651) -	-	-	-	-	-		(51,651)
Apr-24	(51,651) -	-	-	-	-	-		(51,651)
May-24	(51,651) -	-	-	-	-	-		(51,651)
Jun-24	(51,651	-	-	-	-	-	-		(51,651)
Jul-24	(51,651) -	-	-	-	-	-		(51,651)
Aug-24	(51,651) -	(21,605)	(7,261)	(196)	-	-		(80,713)
Sep-24	(80,713) -	-	-	_	-	-		(80,713)
Oct-24	(80,713) -	-	-	-	-	-		(80,713)
Nov-24	(80,713	-	-	-	-	-	-		(80,713)
Dec-24	(80,713	-	-	-	-	-	-		(80,713)
Total	\$ (22,232) \$ -	\$ (43,210)	\$(14,879)	\$ (393)	\$ -	\$ -	\$	(80,713)
Note:									
Col. A	Col. H prior month								
Col. B	RRB Charge Remit	tances per "Gener	al 272512" wo	rksheet					
Col. C	RRB principal pay	ments made on Fe	ebruary 1 and A	August 1 per "	RRB P&I" v	vorksheet			
Col. D	RRB interest payn	nents made on Feb	ruary 1 and Au	igust 1 per "R	RB P&I" wo	orksheet			
Col. E	Ongoing costs: Tr	ustee, Admin, etc	per "Expenses"	and "General	l 272512" w	orksheets			
Col. F	Replenishment of								
Col. G	-	•	•			+ 272513" workshe	et		
Col. H	Sum of Cols. A to	Sum of Cols. A to G.							

Month/ Year	Beginning General & Excess Funds Account Balance		Less: RRB Principal Payments	Less: RRB Interest Payments	Less: Ongoing Costs	Less: Capital Replenishment	Plus: Interest Earned	G Exe	Ending Seneral & cess Funds unt Balances
	Col. A	Col. B	Col. C	Col. D	Col. E	Col. F	Col. G		Col. H
Jan-25	\$ (80,713)	- \$	\$ -	\$ -	\$ -	\$ -	\$ -	\$	(80,713)
Feb-25	(80,713)	-	(21,605)	(6,882)	(196)	-	-		(109,397)
Mar-25	(109,397)	-	-	-	-	-	-		(109,397)
Apr-25	(109,397)	-	-	-	-	-	-		(109,397)
May-25	(109,397)	-	-	-	-	-	-		(109,397)
Jun-25	(109,397)	-	-	-	-	-	-		(109,397)
Jul-25	(109,397)) -	-	-	-	-	-		(109,397)
Aug-25	(109,397)	-	(21,605)	(6,504)	(196)	-	-		(137,701)
Sep-25	(137,701)	-	-	-	-	-	-		(137,701)
Oct-25	(137,701)	-	-	-	-	-	-		(137,701)
Nov-25	(137,701)	-	-	-	-	-	-		(137,701)
Dec-25	(137,701)	-	-	-	-	-	-		(137,701)
Total	\$ (80,713)	- \$	\$ (43,210)	\$(13,386)	\$ (393)	\$ -	\$ -	\$	(137,701)
Note:									
Col. A	Col. H prior month								
Col. B	RRB Charge Remit	tances per "Gener	al 272512" wo	rksheet					
Col. C	RRB principal pay	ments made on Fe	ebruary 1 and A	August 1 per ".	RRB P&I" v	vorksheet			
Col. D	RRB interest paym	ents made on Feb	ruary 1 and Au	igust 1 per "R	RB P&I" wo	orksheet			
Col. E	Ongoing costs: Tru	istee, Admin, etc	per "Expenses"	and "General	l 272512" w	orksheets			
Col. F	Replenishment of Capital Account Drawdown per "General 272512" worksheet								
Col. G	Interest earned on General and Excess Funds accounts per "Interest 272512 + 272513" worksheet								
Col. H	Sum of Cols. A to C	J .							

Month/ Year	Beginning General & Excess Funds Account Balance		Less: RRB Principal Payments	Less: RRB Interest Payments	Less: Ongoing Costs	Less: Capital Replenishment	Plus: Interest Earned	Ex	Ending General & scess Funds bunt Balances
	Col. A	Col. B	Col. C	Col. D	Col. E	Col. F	Col. G		Col. H
Jan-26	\$ (137,701) \$ -	\$ -	\$ -	\$ -	\$ -	\$ -	\$	(137,701)
Feb-26	(137,701) -	(21,605)	(6,125)	(196)	-	-		(165,627)
Mar-26	(165,627) -	-	-	-	-	-		(165,627)
Apr-26	(165,627) -	-	-	-	-	-		(165,627)
May-26	(165,627) -	-	-	-	-	-		(165,627)
Jun-26	(165,627	-	-	-	-	-	-		(165,627)
Jul-26	(165,627	-	-	-	-	-	-		(165,627)
Aug-26	(165,627	-	(21,605)	(5,746)	(196)	-	-		(193,175)
Sep-26	(193,175	-	-	-	-	-	-		(193,175)
Oct-26	(193,175	-	-	-	-	-	-		(193,175)
Nov-26	(193,175	-	-	-	-	-	-		(193,175)
Dec-26	(193,175	-	-	-	-	-	-		(193,175)
Total	\$ (137,701) \$ -	\$ (43,210)	\$(11,871)	\$ (393)	\$ -	\$ -	\$	(193,175)
Note:									
Col. A	Col. H prior month								
Col. B	RRB Charge Remit	tances per "Gener	al 272512" wo	rksheet					
Col. C	RRB principal pay	ments made on Fe	ebruary 1 and A	August 1 per "	RRB P&I" v	vorksheet			
Col. D	RRB interest payn	nents made on Feb	ruary 1 and Au	igust 1 per "R	RB P&I" wo	orksheet			
Col. E	Ongoing costs: Tr	ustee, Admin, etc	per "Expenses"	and "General	l 272512" w	orksheets			
Col. F	Replenishment of								
Col. G	-	•	•			+ 272513" workshe	et		
Col. H	Sum of Cols. A to G.								

	Beginning		Less:	Less:			
	General &	Plus:	RRB	RRB	Less:	Less:	Plus:
Month/	Excess Funds	Securitization	Principal	Interest	Ongoing	Capital	Interest
Year	Account Balance	s <u>Remittances</u>	Payments	Payments	Costs	Replenishment	Earned
	Col. A	Col. B	Col. C	Col. D	Col. E	Col. F	Col. G
Jan-27	\$ (137,701)	- \$	\$ -	\$ -	\$ -	\$ -	\$ -
Feb-27	(137,701)	-	(21,605)	(5,356)	(196)	-	-
Mar-27	(164,859)	-	-	-	-	-	-
Apr-27	(164,859)	-	-	-	-	-	-
May-27	(164,859)	-	-	-	-	-	-
Jun-27	(164,859)	-	-	-	-	-	-
Jul-27	(164,859)	-	-	-	-	-	-
Aug-27	(164,859)	-	(21,605)	(4,944)	(196)	-	-
Sep-27	(191,604)	-	-	-	-	-	-
Oct-27	(191,604)	-	-	-	-	-	-
Nov-27	(191,604)	-	-	-	-	-	-
Dec-27	(191,604)	-	-	-	-	-	-
Total	\$ (137,701)	\$ -	\$ (43,210)	\$(10,300)	\$ (393)	\$ -	\$ -
Note:							
Col. A	Col. H prior month						
Col. B	RRB Charge Remit	ances per "Gener	al 272512" wo	rksheet			
Col. C	RRB principal payments made on February 1 and August 1 per "RRB P&I" worksheet						
Col. D	RRB interest payments made on February 1 and August 1 per "RRB P&I" worksheet						
Col. E							
Col. F							
Col. G	1					t	
Col. H	Sum of Cols. A to C	j .					

ERGY

E	nding				
Ger	neral &				
Exce	Excess Funds				
Accoun	nt Balances				
	Col. H				
\$	(137,701)				
	(164,859)				
	(164,859)				
	(164,859)				
	(164,859)				
	(164,859)				
	(164,859)				
	(191,604)				
	(191,604)				
	(191,604)				
	(191,604)				
	(191,604)				
\$	(191,604)				

	Beginning		Less:	Less:			
	General &	Plus:	RRB	RRB	Less:	Less:	Plus:
Month/	Excess Funds	Securitization	Principal	Interest	Ongoing	Capital	Interest
Year	Account Balance	<u>Remittances</u>	Payments	Payments	Costs	Replenishment	Earned
	Col. A	Col. B	Col. C	Col. D	Col. E	Col. F	Col. G
Jan-28	\$ (191,604)	\$ -	\$ -	\$ -	\$ -	\$ -	\$ -
Feb-28	(191,604)	-	(21,605)	(4,532)	(196)	-	-
Mar-28	(217,937)	-	-	-	-	-	-
Apr-28	(217,937)	-	-	-	-	-	-
May-28	(217,937)	-	-	-	-	-	-
Jun-28	(217,937)	-	-	-	-	-	-
Jul-28	(217,937)	-	-	-	-	-	-
Aug-28	(217,937)	-	(21,605)	(4,120)	(196)	-	-
Sep-28	(243,859)	-	-	-	-	-	-
Oct-28	(243,859)	-	-	-	-	-	-
Nov-28	(243,859)	-	-	-	-	-	-
Dec-28	(243,859)	-	-	-	-	-	-
Total	\$ (191,604)	\$ -	\$ (43,210)	\$ (8,652)	\$ (393)	\$ -	\$ -
Note:							
Col. A	Col. H prior month						
Col. B	RRB Charge Remitt	ances per "Gener	al 272512" wo	rksheet			
Col. C	RRB principal payments made on February 1 and August 1 per "RRB P&I" worksheet						
Col. D	RRB interest payments made on February 1 and August 1 per "RRB P&I" worksheet						
Col. E	Ongoing costs: Trustee, Admin, etc per "Expenses" and "General 272512" worksheets						
Col. F	Replenishment of Capital Account Drawdown per "General 272512" worksheet						
Col. G	Interest earned on G	General and Exce	ss Funds accou	nts per "Intere	est 272512 +	272513" workshee	t
Col. H	Sum of Cols. A to C	i.					

Ending General & Excess Funds Account Balances Col. H \$ (191,604)(217,937) (217,937)(217,937) (217,937)(217,937)(217,937)(243,859)(243,859)(243,859) (243,859) (243,859)\$ (243,859)

	Beginning		Less:	Less:			
	General &	Plus:	RRB	RRB	Less:	Less:	Plus:
Month/	Excess Funds	Securitization	Principal	Interest	Ongoing	Capital	Interest
Year	Account Balance	s <u>Remittances</u>	Payments	Payments	Costs	Replenishment	Earned
	Col. A	Col. B	Col. C	Col. D	Col. E	Col. F	Col. G
Jan-29	\$ (243,859)	- \$	\$ -	\$ -	\$ -	\$ -	\$ -
Feb-29	(243,859)	-	(21,605)	(3,708)	(196)	-	-
Mar-29	(269,368)	-	-	-	-	-	-
Apr-29	(269,368)	-	-	-	-	-	-
May-29	(269,368)	-	-	-	-	-	-
Jun-29	(269,368)	-	-	-	-	-	-
Jul-29	(269,368)	-	-	-	-	-	-
Aug-29	(269,368)	-	(21,605)	(3,296)	(196)	-	-
Sep-29	(294,465)	-	-	-	-	-	-
Oct-29	(294,465)	-	-	-	-	-	-
Nov-29	(294,465)	-	-	-	-	-	-
Dec-29	(294,465)	-	-	-	-	-	-
Total	\$ (243,859)	-	\$ (43,210)	\$ (7,004)	\$ (393)	\$ -	\$ -
Note:							
Col. A	Col. H prior month						
Col. B	RRB Charge Remit	tances per "Gener	al 272512" wo	rksheet			
Col. C	RRB principal payments made on February 1 and August 1 per "RRB P&I" worksheet						
Col. D	RRB interest payments made on February 1 and August 1 per "RRB P&I" worksheet						
Col. E	Ongoing costs: Trustee, Admin, etc per "Expenses" and "General 272512" worksheets						
Col. F	Replenishment of Capital Account Drawdown per "General 272512" worksheet						
Col. G	Interest earned on	General and Exce	ss Funds accou	nts per "Intere	est 272512 +	272513" workshee	t
Col. H	Sum of Cols. A to C	ਰ .					

Ending					
(General &				
Ex	cess Funds				
Acco	ount Balances				
	Col. H				
\$	(243,859)				
	(269,368)				
	(269,368)				
	(269,368)				
	(269,368)				
	(269,368)				
	(269,368)				
	(294,465)				
	(294,465)				
	(294,465)				
	(294,465)				
	(294,465)				
\$	(294,465)				

	Beginning		Less:	Less:			
	General &	Plus:	RRB	RRB	Less:	Less:	Plus:
Month/	Excess Funds	Securitization	Principal	Interest	Ongoing	Capital	Interest
Year	Account Balance	s <u>Remittances</u>	Payments	Payments	Costs	Replenishment	Earned
	Col. A	Col. B	Col. C	Col. D	Col. E	Col. F	Col. G
Jan-30	\$ (294,465)	\$ -	\$ -	\$ -	\$ -	\$ -	\$ -
Feb-30	(294,465)	-	(21,605)	(2,884)	(196)	-	-
Mar-30	(319,151)	-	-	-	-	-	-
Apr-30	(319,151)	-	-	-	-	-	-
May-30	(319,151)	-	-	-	-	-	-
Jun-30	(319,151)		-	-	-	-	-
Jul-30	(319,151)		-	-	-	-	-
Aug-30	(319,151)		(21,605)	(2,472)	(196)	-	-
Sep-30	(343,424)		-	-	-	-	-
Oct-30	(343,424)		-	-	-	-	-
Nov-30	(343,424)		-	-	-	-	-
Dec-30	(343,424)	-	-	-	-	-	-
Total	\$ (294,465)	\$ -	\$ (43,210)	\$ (5,356)	\$ (393)	\$ -	\$ -
Note:							
Col. A	Col. H prior month						
Col. B	RRB Charge Remittances per "General 272512" worksheet						
Col. C	RRB principal payments made on February 1 and August 1 per "RRB P&I" worksheet						
Col. D	RRB interest payments made on February 1 and August 1 per "RRB P&I" worksheet						
Col. E	Ongoing costs: Trustee, Admin, etc per "Expenses" and "General 272512" worksheets						
Col. F	Replenishment of Capital Account Drawdown per "General 272512" worksheet						
Col. G	Interest earned on	General and Exce	ss Funds accou	nts per "Intere	est 272512 +	272513" workshee	t
Col. H	Sum of Cols. A to C	ì.					

Ending					
(General &				
Ex	cess Funds				
Acco	ount Balances				
	Col. H				
\$	(294,465)				
	(319,151)				
	(319,151)				
	(319,151)				
	(319,151)				
	(319,151)				
	(319,151)				
	(343,424)				
	(343,424)				
	(343,424)				
	(343,424)				
	(343,424)				
\$	(343,424)				

	Beginning		Less:	Less:			
	General &	Plus:	RRB	RRB	Less:	Less:	Plus:
Month/	Excess Funds	Securitization	Principal	Interest	Ongoing	Capital	Interest
Year	Account Balance	es Remittances	Payments	Payments	Costs	Replenishment	Earned
	Col. A	Col. B	Col. C	Col. D	Col. E	Col. F	Col. G
Jan-31	\$ (343,424)) \$ -	\$ -	\$ -	\$ -	\$ -	\$ -
Feb-31	(343,424)) -	(21,605)	(2,060)	(196)	-	-
Mar-31	(367,285)) -	-	-	-	-	-
Apr-31	(367,285)) -	-	-	-	-	-
May-31	(367,285)	-	-	-	-	-	-
Jun-31	(367,285)	-	-	-	-	-	-
Jul-31	(367,285)	-	-	-	-	-	-
Aug-31	(367,285)	-	(21,605)	(1,648)	(196)	-	-
Sep-31	(390,735)	-	-	-	-	-	-
Oct-31	(390,735)	-	-	-	-	-	-
Nov-31	(390,735)	-	-	-	-	-	-
Dec-31	(390,735)	-	-	-	-	-	-
Total	\$ (343,424)	. \$ -	\$ (43,210)	\$ (3,708)	\$ (393)	\$ -	\$ -
Note:							
Col. A	Col. H prior month						
Col. B	RRB Charge Remittances per "General 272512" worksheet						
Col. C	RRB principal payments made on February 1 and August 1 per "RRB P&I" worksheet						
Col. D	RRB interest payments made on February 1 and August 1 per "RRB P&I" worksheet						
Col. E	Ongoing costs: Trustee, Admin, etc per "Expenses" and "General 272512" worksheets						
Col. F	Replenishment of Capital Account Drawdown per "General 272512" worksheet						
Col. G	Interest earned on	General and Exce	ss Funds accou	nts per "Intere	est 272512 +	272513" worksheet	t

Col. H Sum of Cols. A to G.

Ending							
	General &						
Ex	cess Funds						
Acco	ount Balances						
	Col. H						
\$	(343,424)						
	(367,285)						
	(367,285)						
	(367,285)						
	(367,285)						
	(367,285)						
	(367,285)						
	(390,735)						
	(390,735)						
	(390,735)						
	(390,735)						
	(390,735)						
\$	(390,735)						

	Beginning		Less:	Less:			
	General &	Plus:	RRB	RRB	Less:	Less:	Plus:
Month/	Excess Funds	Securitization	Principal	Interest	Ongoing	Capital	Interest
Year	Account Balance	<u>Remittances</u>	Payments	Payments	Costs	Replenishment	Earned
	Col. A	Col. B	Col. C	Col. D	Col. E	Col. F	Col. G
Jan-32	\$ (390,735)	\$ -	\$ -	\$ -	\$ -	\$ -	\$ -
Feb-32	(390,735)	-	(21,605)	(1,236)	(196)	-	-
Mar-32	(413,772)	-	-	-	-	-	-
Apr-32	(413,772)	-	-	-	-	-	-
May-32	(413,772)	-	-	-	-	-	-
Jun-32	(413,772)	-	-	-	-	-	-
Jul-32	(413,772)	-	-	-	-	-	-
Aug-32	(413,772)	-	(21,605)	(824)	(196)	-	-
Sep-32	(436,397)	-	-	-	-	-	-
Oct-32	(436,397)	-	-	-	-	-	-
Nov-32	(436,397)	-	-	-	-	-	-
Dec-32	(436,397)	-	-	-	-	-	-
Total	\$ (390,735)	\$ -	\$ (43,210)	\$ (2,060)	\$ (393)	\$ -	\$ -
Note:							
Col. A	Col. H prior month						
Col. B	RRB Charge Remitt	ances per "Gener	al 272512" wo	rksheet			
Col. C	RRB principal payments made on February 1 and August 1 per "RRB P&I" worksheet						
Col. D	RRB interest payments made on February 1 and August 1 per "RRB P&I" worksheet						
Col. E	Ongoing costs: Trustee, Admin, etc per "Expenses" and "General 272512" worksheets						
Col. F	Replenishment of Capital Account Drawdown per "General 272512" worksheet						
Col. G	Interest earned on G	General and Exce	ss Funds accou	nts per "Intere	est 272512 +	272513" workshee	t
Col. H	Sum of Cols. A to C	i.					

Ending General & Excess Funds Account Balances Col. H \$ (390,735) (413,772)(413,772)(413,772)(413,772)(413,772) (413,772)(436,397)(436,397) (436,397)(436,397)(436,397)\$ (436,397)

	Beginning		Less:	Less:				
	General &	Plus:	RRB	RRB	Less:	Less:	Plus:	
Month/	Excess Funds	Securitization	Principal	Interest	Ongoing	Capital	Interest	
Year	Account Balance	<u>Remittances</u>	Payments	Payments	Costs	Replenishment	Earned	
	Col. A	Col. B	Col. C	Col. D	Col. E	Col. F	Col. G	
Jan-33	\$ (436,397)	- \$	\$ -	\$ -	\$ -	\$ -	\$ -	
Feb-33	(436,397)	-	(21,605)	(412)	(196)	-	-	
Mar-33	(458,610)	-	-	-	-	-	-	
Apr-33	(458,610)	-	-	-	-	-	-	
May-33	(458,610)	-	-	-	-	-	-	
Jun-33	(458,610)	-	-	-	-	-	-	
Jul-33	(458,610)	-	-	-	-	-	-	
Aug-33	(458,610)	-	-	-	(196)	-	-	
Sep-33	(458,807)	-	-	-	-	-	-	
Oct-33	(458,807)	-	-	-	-	-	-	
Nov-33	(458,807)	-	-	-	-	-	-	
Dec-33	(458,807)	-	-	-	-	-	-	
Total	\$ (436,397)	\$ -	\$ (21,605)	\$ (412)	\$ (393)	\$ -	\$ -	
Note:								
Col. A	Col. H prior month							
Col. B	RRB Charge Remit	ances per "Gener	al 272512" wo	rksheet				
Col. C	RRB principal payments made on February 1 and August 1 per "RRB P&I" worksheet							
Col. D	RRB interest paym	RRB interest payments made on February 1 and August 1 per "RRB P&I" worksheet						
Col. E	Ongoing costs: Trustee, Admin, etc per "Expenses" and "General 272512" worksheets							
Col. F	Replenishment of Capital Account Drawdown per "General 272512" worksheet							
Col. G	Interest earned on	General and Exce	ss Funds accou	nts per "Intere	est 272512 +	272513" workshee	t	
Col. H	Sum of Cols. A to C	j.						

	nding neral &
	ss Funds
Accoun	t Balances
C	ol. H
\$	(436,397)
	(458,610)
	(458,610)
	(458,610)
	(458,610)
	(458,610)
	(458,610)
	(458,807)
	(458,807)
	(458,807)
	(458,807)
	(458,807)
\$	(450 907)
Ф	(458,807)

				2021
<u>Line</u>	Entity	Customer Class	<u>Tariff</u>	Oct-21
1	NH Electric	Residential	All Tariffs	230,373,919
2	NH Electric	Residential	CWH	39,474
3	NH Electric	Residential	LCS	1,273,807
4	NH Electric	Residential	OL	159,650
5	NH Electric	Residential	QR	6,753,108
6	NH Electric	Residential	R	222,117,794
7	NH Electric	Residential	ROTOD	30,085
8	NH Electric	Residential	NH Base	222,147,879
9	NH Electric	Residential	NH Rider	8,226,040
10	NH Electric	Commercial	All Tariffs	255,913,246
11	NH Electric	Commercial	B+115KV	2,211,491
12	NH Electric	Commercial	CWH	-
13	NH Electric	Commercial	G	125,112,614
14	NH Electric	Commercial	GOTOD	96,697
15	NH Electric	Commercial	GV	95,951,127
16	NH Electric	Commercial	GV-B-115KV	328,012
17	NH Electric	Commercial	LCS	158,180
18	NH Electric	Commercial	LG	29,049,997
19	NH Electric	Commercial	LG-B-115KV	1,214,912
20	NH Electric	Commercial	OL	1,331,298
21	NH Electric	Commercial	QR	241,389
			SBRK	-
22	NH Electric	Commercial	TSH	217,528
23	NH Electric	Commercial	NH Base	253,964,851
24	NH Electric	Commercial	NH Rider	1,948,396
25	NH Electric	Industrial	All Tariffs	109,725,417
26	NH Electric	Industrial	G	5,969,378
27	NH Electric	Industrial	GV	36,164,163
28	NH Electric	Industrial	GV-B-115KV	54,290
29	NH Electric	Industrial	LG	67,314,289
30	NH Electric	Industrial	LG-B-115KV	171,660
31	NH Electric	Industrial	OL	36,493
32	NH Electric	Industrial	QR	9,375
33	NH Electric	Industrial	TSH	5,771
34	NH Electric	Industrial	NH Base	109,673,779
35	NH Electric	Industrial	NH Rider	51,638
36	NH Electric	Street Lighting	All Tariffs	1,041,676
37	NH Electric	Street Lighting	EOL	118,992
38	NH Electric	Street Lighting	OL	922,684
39	NH Electric	Street Lighting	NH Base	118,992
40	NH Electric	Street Lighting	NH Rider	922,684

41			Rate	
42			R	230,214,269
43			G	131,810,931
44			GV	132,497,593
45			LG	99,962,349
46			OL	2,569,117
47			Total	597,054,258
48			Source	597,054,258
49			Difference	-
50	NH Electric	Total	All Tariffs from above	597,054,258
51		check		-

Source: Attachment per Rich Basister 11/16/2021 01:32 pm email

2021	2021	2022	2022	2022
<u>Nov-21</u>	<u>Dec-21</u>	<u>Jan-22</u>	<u>Feb-22</u>	<u>Mar-22</u>
246,247,251	308,824,975	335,991,413	279,862,227	269,587,045
43,606	48,759	47,162	39,146	42,409
2,671,871	4,846,075	5,180,725	4,734,444	4,366,475
165,684	179,581	176,141	138,932	131,365
7,423,961	8,647,039	8,979,429	7,793,488	7,989,739
235,904,290	295,053,054	321,556,930	267,108,666	257,013,339
37,838	50,468	51,026.62	47,550.74	43,718.94
235,942,128	295,103,521	321,607,957	267,156,217	257,057,058
10,305,123	13,721,453	14,383,457	12,706,010	12,529,987
241,344,383	261,590,154	259,147,215	232,421,814	250,756,739
6,005,210	2,954,100	2,031,052	2,165,949	2,051,621
-	-	-	-	-
115,503,715	129,384,538	128,683,497	119,442,956	130,321,431
87,317	19,671	27,850	27,436	40,515
89,115,602	98,150,615	97,239,165	83,623,126	90,482,550
180,778	187,133	113,652	97,913	88,645
280,683	453,736	462,690	454,424	458,610
27,219,986	27,248,153	24,340,369	21,518,971	23,451,264
1,109,849	1,030,482	4,049,557	3,140,249	1,852,547
1,293,191	1,361,472	1,353,159	1,124,462	1,167,153
248,033	277,793	281,060	270,770	302,752
-	-	-	-	-
300,019	522,461	565,164	555,558	539,652
239,222,457	258,974,692	256,485,141	230,016,600	248,288,574
2,121,926	2,615,462	2,662,074	2,405,214	2,468,165
102,631,417	92,648,764	93,529,708	105,699,724	105,360,574
5,752,309	5,767,118	5,629,831	6,450,667	6,193,939
34,170,745	30,869,517	32,050,136	35,719,600	35,735,716
53,459	49,512	56,620	55,067	53,231
62,430,790	55,708,657	55,719,096	63,399,446	63,311,929
167,034	195,236	10,178	10,341	7,400
38,247	36,348	38,061	36,405	33,557
12,616	16,160	13,107	6,717	6,974
6,217	6,215	12,681	21,482	17,827
102,574,337	92,590,040	93,465,860	105,635,120	105,302,216
57,080	58,724	63,848	64,604	58,358
1,040,947	1,195,175	1,298,939	1,057,458	887,360
128,801	135,373	146,806	119,378	118,981
912,145	1,059,802	1,152,133	938,080	768,379
128,801	135,373	146,806	119,378	118,981
912,145	1,059,802	1,152,133	938,080	768,379
<u>Nov-21</u>	<u>Dec-21</u>	<u>Jan-22</u>	<u>Feb-22</u>	<u>Mar-22</u>

246,081,567	308,645,393	335,815,272	279,723,295	269,455,680
122,190,909	136,447,692	135,675,880	127,230,010	137,881,700
123,520,584	129,256,777	129,459,572	119,495,706	126,360,142
96,932,869	87,136,628	86,150,252	90,234,955	90,674,762
2,538,069	2,772,576	2,866,300	2,357,257	2,219,435
591,263,998	664,259,067	689,967,275	619,041,224	626,591,720
591,263,998	664,259,067	689,967,275	619,041,224	626,591,720
-	- -	-	- -	- -
591,263,998	664,259,067	689,967,275	619,041,224	626,591,720
-	-	-	-	-

2022	2022	2022	2022	2022
Apr-22	May-22	Jun-22	Jul-22	Aug-22
229,576,340	214,257,649	244,924,770	326,442,603	307,315,523
40,042	38,293	35,254	35,078	29,892
2,837,362	2,062,655	1,233,773	1,158,654	1,859,796
107,560	92,586	89,190	97,261	95,458
7,649,340	7,286,300	6,614,080	6,361,024	5,418,297
218,905,414	204,749,097	236,923,567	318,755,512	299,874,224
36,622.25	28,717.07	28,906.65	35,074.65	37,855.34
218,942,036	204,777,814	236,952,473	318,790,587	299,912,079
10,634,304	9,479,835	7,972,297	7,652,016	7,403,444
225,447,542	244,789,100	268,216,380	288,948,202	280,891,141
5,691,743	3,236,059	1,983,026	4,798,243	1,801,042
-	-	-	-	-
111,623,949	122,291,460	135,520,582	148,618,265	146,874,475
33,940	61,857	87,910	82,749	138,375
81,029,678	90,663,926	98,484,843	105,420,263	102,801,101
66,273	103,104	212,520	223,687	217,449
309,595	242,370	143,757	132,219	120,971
23,584,311	24,913,811	28,342,959	26,192,810	26,201,757
1,517,776	1,739,172	2,003,436	2,050,448	1,294,806
986,660	977,095	920,474	889,213	922,499
274,539	298,020	261,814	227,867	210,797
-	-	-	-	-
329,078	262,226	255,058	312,438	307,868
223,547,669	243,009,389	266,635,277	287,386,464	279,329,006
1,899,873	1,779,711	1,581,104	1,561,737	1,562,135
105,429,527	108,265,697	116,730,039	111,398,771	122,136,117
5,743,317	5,791,061	6,184,825	6,187,994	6,649,275
36,195,095	36,950,953	40,028,913	39,107,490	42,923,098
58,356	58,971	58,813	57,263	55,124
63,330,598	65,192,544	70,378,111	65,976,309	72,434,996
51,442	228,734	36,868	27,812	30,446
29,483	26,496	25,667	23,899	23,165
6,866	6,002	5,861	4,642	5,240
14,369	10,935	10,981	13,361	14,773
105,378,808	108,222,263	116,687,530	111,356,869	122,092,939
50,719	43,434	42,509	41,902	43,178
823,377	611,339	594,619	649,625	670,818
98,151	59,250	65,161	321,723	316,384
725,226	552,089	529,458	327,902	354,434
98,151	59,250	65,161	321,723	316,384
725,226	552,089	529,458	327,902	354,434
4 22	M 22	1 22	T 1 22	A 22
<u>Apr-22</u>	<u>May-22</u>	<u>Jun-22</u>	<u>Jul-22</u>	<u>Aug-22</u>

229,468,780	214,165,063	244,835,580	326,345,343	307,220,065
118,335,654	128,963,931	142,470,789	155,579,536	154,321,774
117,349,402	127,776,954	138,785,089	144,808,703	145,996,772
94,175,870	95,310,321	102,744,401	99,045,622	101,763,047
1,947,080	1,707,516	1,629,950	1,659,997	1,711,941
561,276,786	567,923,785	630,465,808	727,439,201	711,013,599
561,276,786	567,923,785	630,465,808	727,439,201	711,013,599
-	-	-	-	-
561,276,786	567,923,785	630,465,808	727,439,201	711,013,599
-	-	-	-	-

2022 San 22	2022 Oct. 22	2022 Nov. 22	2022 Dec 22	2022 2022 VTD
Sep-22	Oct-22	Nov-22	Dec-22	2022 YTD
238,974,646	235,176,773	253,649,805 42,084	321,034,964	3,256,793,760 461,863
27,124 845,164	38,200 1,313,514	2,438,316	47,181 4,455,376	,
93,996	153,193	165,264	180,188	32,486,255 1,521,134
•	•	•	·	
4,796,799	6,791,144	7,587,021	8,722,581	85,989,242
233,183,313	226,847,667	243,379,611	307,580,062	3,135,877,403
28,249.47 233,211,562	33,053.88	37,509.35	49,577.51	457,862.46
· · · · ·	226,880,721	243,417,120	307,629,639	3,136,335,266
5,763,083	8,296,051	10,232,685	13,405,325	120,458,495
252,423,667	243,761,839	235,718,052	261,187,991	3,043,709,683
1,458,986	1,780,584	1,389,770	2,268,075	30,656,151
126,074,122	120,364,474	116,574,084	130,510,846	1,536,900,142
86,273	115,170	90,192	17,808	810,076
93,217,032	90,355,035	89,057,147	97,270,865	1,119,644,732
, ,				2,084,377
455,586 99,673	242,210 134,921	128,955	134,383 400,827	
28,555,916	27,759,453	237,162	· · · · · · · · · · · · · · · · · · ·	3,197,218
		24,923,361	26,763,288	306,548,269
1,117,755	1,319,308	1,468,769 1,320,524	1,638,194	23,192,016
936,464	1,263,593		1,408,434 282,723	13,269,731
190,747	231,598	249,545	202,723	3,082,233
231,114	195,492	278,543	492,548	4,324,739
250,965,669	241,936,236	233,632,278	258,603,460	3,019,835,762
1,457,998	1,825,604	2,085,774	2,584,531	23,873,921
111,967,495	116,104,805	105,458,417	99,744,047	1,301,824,921
5,747,706	6,018,864	5,611,369	5,941,397	72,150,244
38,311,029	38,890,800	35,210,630	33,751,925	444,875,385
51,692	59,626	54,895	52,305	671,963
67,775,464	70,680,264	64,336,262	59,713,929	782,248,949
34,794	401,510	189,855	223,504	1,252,885
30,102	38,312	38,860	38,757	382,763
4,065	7,349	7,694	11,264	85,782
12,643	8,080	8,852	10,967	156,951
111,920,685	116,051,064	105,403,012	99,683,059	1,301,199,425
46,810	53,741	55,405	60,988	625,496
815,525	1,047,541	1,047,314	1,203,723	10,707,638
371,498	113,903	113,194	130,904	1,975,332
444,027	933,638	934,120	1,072,819	8,732,306
371,498	113,903	113,194	130,904	1,975,332
444,027	933,638	934,120	1,072,819	8,732,306
•				
<u>Sep-22</u>	Oct-22	<u>Nov-22</u>	Dec-22	2022 YTD
				

238,880,650	235,023,580	253,484,542	320,854,777	3,255,272,626
132,446,343	127,075,948	123,057,441	137,668,380	1,620,707,384
132,035,339	129,547,671	124,451,629	131,209,478	1,567,276,456
98,942,915	101,941,120	92,308,016	90,606,990	1,143,898,270
1,876,087	2,502,639	2,571,962	2,831,101	25,881,266
604,181,334	596,090,958	595,873,589	683,170,726	7,613,036,003
604,181,334	596,090,958	595,873,589	683,170,726	7,613,036,003
-	-	-	-	-
604,181,334	596,090,958	595,873,589	683,170,726	7,613,036,003
-	-	-	-	-

2023	2023	2023	2023	2023
<u>Jan-23</u>	<u>Feb-23</u>	<u>Mar-23</u>	<u>Apr-23</u>	<u>May-23</u>
336,401,334	279,801,700	269,346,700	233,619,613	218,119,851
47,219	39,137	42,371	40,747	38,983
5,187,045	4,733,420	4,362,582	2,887,333	2,099,837
176,356	138,902	131,248	109,454	94,255
8,990,384	7,791,802	7,982,616	7,784,060	7,417,643
321,949,240	267,050,897	256,784,203	222,760,752	208,439,898
51,089	47,540	43,680	37,267	29,235
322,000,329	267,098,437	256,827,883	222,798,019	208,469,133
14,401,005	12,703,262	12,518,816	10,821,594	9,650,718
258,779,892	233,782,439	252,060,068	237,165,756	249,724,483
2,028,174	2,178,629	2,062,285	5,767,436	3,262,878
-	-	-	-	-
128,501,097	120,142,189	130,998,788	113,108,403	123,304,954
27,810	27,597	40,726	34,391	62,369
97,101,335	84,112,665	90,952,841	82,107,268	91,415,307
113,491	98,486	89,105	67,154	103,958
462,034	457,085	460,993	313,712	244,379
24,305,868	21,644,946	23,573,154	23,897,952	25,120,285
4,043,817	3,158,632	1,862,176	1,537,961	1,753,586
1,351,241	1,131,045	1,173,219	999,781	985,193
280,662	272,355	304,325	278,190	300,490
-	-	-	8,720,054	2,906,685
564,363	558,810	542,456	333,455	264,399
256,121,592	231,363,144	249,579,075	226,520,563	245,023,337
2,658,300	2,419,295	2,480,994	10,645,193	4,701,145
91,126,802	102,861,249	102,494,876	102,761,505	105,784,475
5,485,193	6,277,440	6,025,470	5,597,976	5,658,342
31,226,724	34,760,381	34,763,742	35,279,134	36,104,114
55,165	53,589	51,783	56,879	57,620
54,287,596	61,696,908	61,589,911	61,727,940	63,698,468
9,916	10,063	7,199	50,140	223,492
37,083	35,427	32,644	28,737	25,889
12,770	6,537	6,785	6,692	5,865
12,355	20,905	17,342	14,006	10,685
91,064,595	102,798,380	102,438,106	102,712,070	105,742,036
62,208	62,869	56,771	49,435	42,438
1,276,477 144,267	1,038,974 117,291	871,762 116,890	809,873 96,541	599,353 58,088
1,132,210	921,683	754,873	713,332	541,265
1,132,210 144,267	921,083 117,291	116,890	96,541	58,088
1,132,210	921,683	754,873	713,332	541,265
1,132,210	741,003	134,013	113,332	341,203
<u>Jan-23</u>	<u>Feb-23</u>	<u>Mar-23</u>	<u>Apr-23</u>	<u>May-23</u>

336,224,977	279,662,798	269,215,451	233,510,159	218,025,595
135,346,284	127,762,917	138,396,886	119,686,825	129,851,483
128,496,715	119,025,121	125,857,471	117,510,435	127,680,999
84,675,371	88,689,178	89,094,725	101,701,482	96,965,394
2,841,158	2,344,348	2,208,874	1,947,845	1,704,690
687,584,505	617,484,362	624,773,407	574,356,746	574,228,162
687,584,505	617,484,362	624,773,407	574,356,746	574,228,162
-	-	-	-	-
687,584,505	617,484,362	624,773,407	574,356,746	574,228,162
-	-	-	-	-

2023	2023	2023	2023	2023
Jun-23	Jul-23	Aug-23	Sep-23	Oct-23
248,870,936	330,952,013	311,969,170	242,769,152	239,570,217
35,822	35,562	30,345	27,554	38,914
1,253,651	1,174,659	1,887,959	858,584	1,338,053
90,627	98,604	96,904	95,488	156,055
6,720,644	6,448,894	5,500,346	4,872,964	6,918,013
240,740,818	323,158,735	304,415,189	236,885,863	231,085,512
29,372	35,559	38,429	28,698	33,671
240,770,191	323,194,294	304,453,617	236,914,561	231,119,184
8,100,745	7,757,720	7,515,553	5,854,591	8,451,034
269,826,560	290,690,314	282,506,088	254,451,852	245,420,091
1,994,931	4,827,173	1,811,396	1,470,709	1,792,697
-,	-	-,, - -	-,	-,,
136,334,151	149,514,307	147,718,911	127,087,108	121,183,284
88,438	83,248	139,171	86,966	115,954
99,076,075	106,055,858	103,392,143	93,966,016	90,969,699
213,796	225,035	218,700	459,246	243,858
144,620	133,016	121,666	100,474	135,839
28,513,110	26,350,730	26,352,400	28,785,358	27,948,294
2,015,464	2,062,810	1,302,250	1,126,736	1,328,283
926,000	894,574	927,803	943,989	1,272,189
263,386	229,241	212,009	192,279	233,174
203,300	-	212,007	1,2,21	255,177
256,590	314,322	309,638	232,971	196,822
268,235,965	289,119,161	280,934,972	252,982,140	243,582,068
1,590,595	1,571,153	1,571,116	1,469,713	1,838,023
114,283,292	108,922,228	119,668,652	110,182,134	114,597,941
6,055,186	6,050,427	6,514,942	5,656,056	5,940,748
39,189,878	38,238,078	42,055,941	37,700,146	38,386,056
57,580	55,990	54,010	50,868	58,852
68,902,934	64,509,568	70,971,622	66,694,760	69,762,942
36,096	27,194	29,831	34,239	396,299
25,129	23,367	22,697	29,622	37,815
5,738	4,539	5,134	4,000	7,254
10,751	13,064	14,474	12,442	7,975
114,241,674	108,881,257	119,626,346	110,136,070	114,544,898
41,618	40,971	42,306	46,064	53,044
583,735	639,541	661,315	806,442	1,038,763
63,968	316,729	311,902	367,361	112,948
519,767	322,812	349,413	439,081	925,815
63,968	316,729	311,902	367,361	112,948
519,767	322,812	349,413	439,081	925,815
,	,	> ,	-32,002	2 20,010
<u>Jun-23</u>	<u>Jul-23</u>	<u>Aug-23</u>	<u>Sep-23</u>	Oct-23
				<u>-</u> _

248,780,308	330,853,409	311,872,267	242,673,664	239,414,163
143,158,860	156,342,164	155,035,946	133,372,297	127,821,049
138,537,329	144,574,962	145,720,793	132,176,276	129,658,464
101,462,534	97,777,474	100,467,500	98,111,802	101,228,515
1,625,491	1,656,087	1,708,719	1,875,541	2,504,822
633,564,523	731,204,097	714,805,225	608,209,580	600,627,013
633,564,523	731,204,097	714,805,225	608,209,580	600,627,013
-	-	-	-	-
633,564,523	731,204,097	714,805,225	608,209,580	600,627,013
-	-	-	-	-

2023	2023	2023
<u>Nov-23</u>	<u>Dec-23</u>	<u>2023 YTD</u>
258,193,799	325,653,122	3,295,267,605
42,838	47,859	467,352
2,481,998	4,519,468	32,784,589
168,224	182,780	1,538,898
7,722,938	8,848,057	86,998,361
247,739,619	312,004,667	3,173,015,393
38,181	50,291	463,013
247,777,801	312,054,958	3,173,478,406
10,415,998	13,598,164	121,789,200
237,420,801	262,900,515	3,074,728,861
1,399,809	2,282,946	30,879,061
-	-	-
117,416,176	131,366,563	1,546,675,933
90,844	17,925	815,439
89,700,467	97,908,639	1,126,758,312
129,887	135,264	2,097,981
238,875	403,455	3,216,148
25,103,399	26,938,766	308,534,262
1,479,379	1,648,936	23,320,027
1,330,063	1,417,668	13,352,766
251,347	284,577	3,102,036
-	<u>-</u>	11,626,739
280,555	495,777	4,350,158
235,319,960	260,299,038	3,039,081,015
2,100,841	2,601,477	35,647,846
104,119,305	98,588,645	1,275,391,104
5,540,116	5,872,573	70,674,470
34,763,526	33,360,954	435,828,674
54,198	51,699	658,233
63,519,319	59,022,222	766,384,192
187,444	220,915	1,232,829
38,366	38,308	375,085
7,596	11,134	84,043
8,739	10,840	153,578
104,064,603	98,528,364	1,274,778,398
54,702	60,281	612,706
1,038,758	1,195,328	10,560,322
112,269	129,991	1,948,245
926,489	1,065,337	8,612,077
112,269	129,991	1,948,245
926,489	1,065,337	8,612,077
<u>Nov-23</u>	<u>Dec-23</u>	2023 YTD

258,025,574	325,470,342	3,293,728,707
123,834,249	138,462,844	1,629,071,804
124,648,078	131,456,555	1,565,343,200
91,689,350	90,113,785	1,141,977,111
2,575,412	2,834,084	25,827,071
600,772,663	688,337,610	7,655,947,892
600,772,663	688,337,610	7,655,947,892
-	-	-
600 772 662	600 227 610	7 655 047 902

600,772,663 688,337,610 7,655,947,892

- - -

Line 2 + Line 3 + Line 5 + Line 6 + Line 7

.ine 12 + Line 13 + Line 14 + Line 17 + Line 21 + Line 22 + Line 26 + Line 32 + Line 33

Line 15 + Line 16 + Line 27 + Line 28

Line 11 + Line 18 + Line 19 + Line + Line 29 + Line 30

Line 4 + Line 20 + Line 31 + Line 37 + Line 38

Line 42 + Line 43 + Line 44 + Line 45 + Line 46

Line 50 below

Line 47 - Line 48

Public Service Company of New Hampshire,						
d/b/a Eversource Energy						
Docket No. DE 22-039						
Dated: June 23, 2022						
Attachment MBP-11						
Page 1 of 7						

SCRC RATES FOR APPROVAL PROPOSED FOR EFFECT ON AUGUST 1. 2022

9		SCRC RATES FOR APPRO				
10	PR	OPOSED FOR EFFECT ON AUG	UST 1, 2	2022		
11						
12						
13				(A)		(B)
					_	
14				Current	F	Proposed
15				Rates		Rates
16				Effective		Effective
17	Rate	Blocks	;	5/1/2022	8	8/1/2022
18						
19	R	All KWH	\$	0.00458	\$	0.00273
20						
21						
22	Rate R - UWH	All KWH	\$	0.00458	\$	0.00273
23	rato it ovvii	7 11 1 1 1 1 1 1 1 1 1 1 1 1 1 1 1 1 1	Ψ	0.00100	Ψ	0.00270
24	Rate R - CWH	All KWH	\$	0.00163	\$	(0.00028)
	Rate R - CWH	All KWH	φ	0.00103	Φ	(0.00026)
25	1.00	5	•	0.00400	•	(0.00000)
26	LCS	Radio-controlled option	\$	0.00163	\$	(0.00028)
27		8-hour option		0.00163		(0.00028)
28		10 or 11-hour option		0.00163		(0.00028)
29						
30	R-OTOD	All KWH	\$	0.00360	\$	0.00173
31						
32	G	Load charge (over 5 KW)	\$	0.53	\$	0.46
33	_	All KWH	\$	0.00324	\$	0.00036
34		7 11 1 1 1 1 1 1 1 1 1 1 1 1 1 1 1 1 1	Ψ	0.00021	Ψ	0.00000
35	Rate G - UWH	All KWH	\$	0.00471	\$	0.00163
	Nate G - OWIT	All KVVII	φ	0.00471	φ	0.00103
36	D-4- C	A II 1/3/4/1 1	Φ.	0.00474	Φ	(0.00007)
37	Rate G - CWH	All KWH	\$	0.00171	\$	(0.00097)
38						
39	Space Heating	All KWH	\$	0.00650	\$	0.00318
40						
41	G-OTOD	Load charge	\$	0.27	\$	0.23
42		All KWH		0.00171		(0.00097)
43						,
44	LCS	Radio-controlled option	\$	0.00171	\$	(0.00097)
45		8-hour option	•	0.00171	*	(0.00097)
46		10 or 11-hour option		0.00171		(0.00097)
47		10 of 11-flodi option		0.00171		(0.00037)
	6)/	Damand shares	œ.	0.45	Ф	0.44
48	GV	Demand charge	\$	0.45	\$	0.41
49		All KWH		0.00202		(0.00047)
50						
51	GV Backup	Demand charge	\$	0.22	\$	0.20
52						
53	LG	Demand charge	\$	0.22	\$	0.26
54		On-peak KWH		(0.00046)		(0.00198)
55		Off-peak KWH		(0.00108)		(0.00270)
56				(3.33133)		(3.332.3)
57	LG Backup	Demand charge	\$	0.11	\$	0.13
	ЕӨ Баскир	Demand Grange	φ	0.11	φ	0.13
58 50	01 501	A II 1/2\A/I I	Φ.	0.00000	Φ.	(0.00450)
59	OL, EOL	All KWH	\$	0.00683	\$	(0.00152)

d/b/a Eversource Energy Docket No. DE 22-039 Dated: June 23, 2022 Attachment MBP-11

Page 2 of 7

Detail for SCRC Rates for Effect August 1, 2022

		(A)	(B) (C) (D) SCRC Rates Effective 05/01/2022			(E) = (A) x (B) SCRC Rate	(F) s Effective 08/0	(G) 01/2022
<u>Rate</u>	Blocks	Rate Adjustment Factor	Excluding RGGI Refund	RGGI Refund	Total SCRC	Excluding RGGI Refund	RGGI Refund	Total SCRC
Residential Rate R	All KWH	1.01904	\$ 0.00793	\$ (0.00335)	\$ 0.00458	\$ 0.00808	\$ (0.00535)	\$ 0.00273
R - Uncontrolled Water Heating	All KWH	1.01904	0.00793	(0.00335)	0.00458	0.00808	(0.00535)	0.00273
R - Controlled Water Heating	All KWH	1.01904	0.00498	(0.00335)	0.00163	0.00507	(0.00535)	(0.00028)
R-LCS	Radio-controlled option 8-hour option 10 or 11-hour option	1.01904 1.01904 1.01904	0.00498 0.00498 0.00498	(0.00335) (0.00335) (0.00335)	0.00163 0.00163 0.00163	0.00507 0.00507 0.00507	(0.00535) (0.00535) (0.00535)	(0.00028) (0.00028) (0.00028)
Residential Rate R-OTOD	All KWH	1.01904	0.00695	(0.00335)	0.00360	0.00708	(0.00535)	0.00173
General Service Rate G	Load charge (over 5 KW) All KWH	0.86581 0.86581	0.53 0.00659	(0.00335)	0.53 0.00324	0.46 0.00571	- (0.00535)	0.46 0.00036
G - Uncontrolled Water Heating	All KWH	0.86581	0.00806	(0.00335)	0.00471	0.00698	(0.00535)	0.00163
G - Controlled Water Heating	All KWH	0.86581	0.00506	(0.00335)	0.00171	0.00438	(0.00535)	(0.00097)
G-LCS	Radio-controlled option 8-hour option 10 or 11-hour option	0.86581 0.86581 0.86581	0.00506 0.00506 0.00506	(0.00335) (0.00335) (0.00335)	0.00171 0.00171 0.00171	0.00438 0.00438 0.00438	(0.00535) (0.00535) (0.00535)	(0.00097) (0.00097) (0.00097)
G - Space Heating	All KWH	0.86581	0.00985	(0.00335)	0.00650	0.00853	(0.00535)	0.00318
General Service Rate G-OTOD	Load charge All KWH	0.86581 0.86581	0.27 0.00506	- (0.00335)	0.27 0.00171	0.23 0.00438	- (0.00535)	0.23 (0.00097)
Primary General Service Rate GV	Demand charge All KWH	0.90826 0.90826	0.45 0.00537	(0.00335)	0.45 0.00202	0.41 0.00488	- (0.00535)	0.41 (0.00047)
GV - Backup Service Rate B	Demand charge All KWH	0.90826 0.90826	0.22 (Energy charg	es in the Standa	0.22 ard Rate for De	0.20 elivery Service)	-	0.20
GV - Space Heating	All KWH	0.90826	0.00838	(0.00335)	0.00503	0.00761	(0.00535)	0.00226
Large General Service Rate LG	Demand charge On-peak KWH Off-peak KWH	1.16720 1.16720 1.16720	0.22 0.00289 0.00227	(0.00335) (0.00335)	0.22 (0.00046) (0.00108)	0.26 0.00337 0.00265	- (0.00535) (0.00535)	0.26 (0.00198) (0.00270)
LG - Backup Service Rate B	Demand charge All KWH	1.16720 1.16720	0.11 (Energy charg	- les in the Standa	0.11 ard Rate for De	0.13 elivery Service)	-	0.13
Outdoor Lighting Service Rates OL, EOL	All KWH	0.37648	0.01018	(0.00335)	0.00683	0.00383	(0.00535)	(0.00152)

Public Service Company of New Hampshire, d/b/a Eversource Energy Docket No. DE 22-039 Dated: June 23, 2022 Attachment MBP-11 Page 3 of 7

CALCULATION OF THE SCRC RATE ADJUSTMENT FACTORS BY RATE CLASSIFICATION

	5	(A) 5/1/2022	(B) 5/1/2022	8	(C) 3/1/2022	8	(D) 3/1/2022	(E) = (C) / (A)
Rate Classification		/g SCRC Rate per kWh)	GGI Adder Rate per kWh)		vg SCRC Rate per kWh)	RGGI Adder Rate (\$ per kWh)		SCRC Rate Adjustment Factor
Residential Service	\$	0.00788	\$ (0.00335)	\$	0.00803	\$	(0.00535)	1.01904
General Service		0.00775	(0.00335)		0.00671		(0.00535)	0.86581
Primary General Service		0.00654	(0.00335)		0.00594		(0.00535)	0.90826
Large General Service		0.00311	(0.00335)		0.00363		(0.00535)	1.16720
Outdoor Lighting Service		0.01012	(0.00335)		0.00381		(0.00535)	0.37648

47.46

(0.10)

19.80

5.82

4.83

77.81

135.18 \$

\$

48.67

0.31

15.34

1.77

5.61

71.70

146.68

218.38

1.21

0.41

(4.46)

(4.05)

0.78

(6.11)

89.31

83.20

2.5%

-410.0%

-22.5%

-69.6%

16.1%

0.0%

-7.9%

155.7%

61.5%

0.9%

0.3%

-3.3%

-3.0%

0.6%

0.0%

66.1%

61.5%

61

62

63

64

65

66

67

68

69

Distribution

Transmission

Delivery Service

Energy Service

Total

Regulatory Reconciliation Adjustment

Stranded Cost Recovery Charge

System Benefits Charge

Electricity Consumption Tax

Public Service Company of New Hampshire, d/b/a Eversource Energy Docket No. DE 22-039 Dated: June 23, 2022 Attachment MBP-11 Page 6 of 7

Rate Changes Proposed for Effect on August 1, 2022

Impact of Each Change on Delivery Service Bills

Rate Changes Expressed as a Percentage of Total Delivery Revenue for Each Class

								12				
					Regulatory			13				
sumption	Consump	System		4 Reconciliation								
Tax	Tax	Benefits	SCRC	Transmission	Adjustment	Distribution	Class	15				
								16				
.00%	0.00%	0.0%	-1.58%	-5.05%	0.66%	1.4%	Residential	17				
								18				
0.0%	0.0%	0.0%	-3.0%	-6.5%	0.6%	1.2%	General Service	19				
								20				
0.0%	0.0%	0.0%	-4.0%	-9.3%	0.3%	0.9%	Primary General Service	21				
0.0%	0.0%	0.0%	-2.0%	7.7%	0.6%	1.3%	GV Rate B	22				
0.0%	0.0%	0.0%	-4.0%	-9.3%	0.3%	0.9%	Total Primary General Service	23				
								24				
0.0%	0.0%	0.0%	-2.9%	-10.4%	0.4%	0.8%	Large General Service	25				
0.0%	0.0%	0.0%	-2.0%	18.8%	1.5%	0.7%	LG Rate B	26				
0.0%	0.0%	0.0%	-2.8%	-8.1%	0.5%	0.8%	Total Large General Service	27				
								28				
0.0%	0.0%	0.0%	-2.8%	-1.5%	0.8%	2.0%	Outdoor Lighting Rate OL	29				
0.0%	0.0%	0.0%	-3.7%	-1.8%	1.1%	1.9%	Energy Efficient Outdoor Lt. Rate EOL	30				
0.0%	0.0%	0.0%	-3.1%	-1.6%	0.9%	1.9%	Total Outdoor Lighting	31				
								32				
0.0%	0.0%	0.0%	-2.4%	-6.2%	0.6%	1.2%	Total Retail	33				
		0.0% 0.0% 0.0% 0.0% 0.0% 0.0% 0.0%	-2.0% -4.0% -2.9% -2.0% -2.8% -2.8% -3.7% -3.1%	7.7% -9.3% -10.4% 18.8% -8.1% -1.5% -1.6%	0.6% 0.3% 0.4% 1.5% 0.5% 0.8% 1.1%	1.3% 0.9% 0.8% 0.7% 0.8% 2.0% 1.9%	GV Rate B Total Primary General Service Large General Service LG Rate B Total Large General Service Outdoor Lighting Rate OL Energy Efficient Outdoor Lt. Rate EOL Total Outdoor Lighting	22 23 24 25 26 27 28 29 30 31 32				

35 Note:

34

1

2

3

4

5

6

7 8

9 10

11

36 Residential rate impacts represent the average impact across Rate R, Water Heating and Time of Day residential rates

37 General Service rate impacts represent the average impact across Rate G, Water Heating, Space Heating and Time of Day rates

38 Primary General Service rate impacts represent the average impact across Rate GV, GV Rate B and Space Heating

8

9

10 11

1

d/b/a Eversource Energy
Docket No. DE 22-039
Dated: June 23, 2022
Attachment MBP-11
Page 7 of 7

Rate Changes Proposed for Effect on August 1, 2022

Impact of Each Change on Bills including Energy Service

Rate Changes Expressed as a Percentage of Total Revenue for Each Class

12									
13			Regulatory					Total	Total
14			Reconciliation			System	Consumption	Energy	Delivery and
15	Class	Distribution	Adjustment	Transmission	SCRC	Benefits	Tax	Service	Energy
16									
17	Residential	0.7%	0.3%	-2.6%	-0.8%	0.0%	0.0%	53.2%	50.4%
18									
19	General Service	0.6%	0.3%	-3.1%	-1.5%	0.0%	0.0%	57.5%	53.8%
20									
21	Primary General Service	0.3%	0.1%	-3.4%	-1.5%	0.0%	0.0%	100.0%	95.6%
22	GV Rate B	0.7%	0.3%	4.2%	-1.1%	0.0%	0.0%	71.7%	75.8%
23	Total General Service	0.3%	0.1%	-3.4%	-1.5%	0.0%	0.0%	99.9%	95.5%
24			0.0%						
25	Large General Service	0.3%	0.1%	-3.2%	-0.9%	0.0%	0.0%	108.2%	104.5%
26	LG Rate B	0.3%	0.5%	6.7%	-0.7%	0.0%	0.0%	100.8%	107.6%
27	Total Large General Service	0.3%	0.1%	-2.5%	-0.9%	0.0%	0.0%	107.7%	104.7%
28									
29	Outdoor Lighting Rate OL	1.4%	0.6%	-1.1%	-2.1%	0.0%	0.0%	29.7%	28.5%
30	Energy Efficient Outdoor Lt. Rate EOL	1.3%	0.7%	-1.2%	-2.5%	0.0%	0.0%	35.9%	34.2%
31	Total Outdoor Lighting	1.4%	0.6%	-1.1%	-2.2%	0.0%	0.0%	31.9%	30.5%
32									
33	Total Retail	0.6%	0.3%	-2.9%	-1.1%	0.0%	0.0%	69.7%	66.4%

35 Note:

³⁶ Residential rate impacts represent the average impact across Rate R, Water Heating and Time of Day residential rates

³⁷ General Service rate impacts represent the average impact across Rate G, Water Heating, Space Heating and Time of Day rates

³⁸ Primary General Service rate impacts represent the average impact across Rate GV, GV Rate B and Space Heating

Page 1 of 7

SCRC RATES FOR APPROVAL PROPOSED FOR EFFECT ON AUGUST 1, 2022

12							
13 14 15 16 17	Rate	Blocks		(A) Current Rates Effective 5/1/2022	(B) Proposed Rates Effective 8/1/2022		
18 19 20 21	R	All KWH	\$	0.00458	\$	0.00273	
22 23	Rate R - UWH	All KWH	\$	0.00458	\$	0.00273	
24 25	Rate R - CWH	All KWH	\$	0.00163	\$	(0.00028)	
26 27 28 29	LCS	Radio-controlled option 8-hour option 10 or 11-hour option	\$	0.00163 0.00163 0.00163	\$	(0.00028) (0.00028) (0.00028)	
30 31	R-OTOD	All KWH	\$	0.00360	\$	0.00173	
32 33 34	G	Load charge (over 5 KW) All KWH	\$ \$	0.53 0.00324	\$ \$	0.46 0.00036	
35 36	Rate G - UWH	All KWH	\$	0.00471	\$	0.00163	
37 38	Rate G - CWH	All KWH	\$	0.00171	\$	(0.00097)	
39 40	Space Heating	All KWH	\$	0.00650	\$	0.00318	
41 42 43	G-OTOD	Load charge All KWH	\$	0.27 0.00171	\$	0.23 (0.00097)	
44 45 46 47	LCS	Radio-controlled option 8-hour option 10 or 11-hour option	\$	0.00171 0.00171 0.00171	\$	(0.00097) (0.00097) (0.00097)	
48 49 50	GV	Demand charge All KWH	\$	0.45 0.00202	\$	0.41 (0.00047)	
51 52	GV Backup	Demand charge	\$	0.22	\$	0.20	
53 54 55 56	LG	Demand charge On-peak KWH Off-peak KWH	\$	0.22 (0.00046) (0.00108)	\$	0.26 (0.00198) (0.00270)	
57 58	LG Backup	Demand charge	\$	0.11	\$	0.13	
59	OL, EOL	All KWH	\$	0.00683	\$	(0.00152)	

Page 2 of 7

Detail for SCRC Rates for Effect August 1, 2022

1		(A)	(B) SCRC Ra	(C) tes Effective 05/	(D) 01/2022	(E) = (A) x (B) SCRC Rate	(F) es Effective 08/0	(G) 1/2022
Rate	Blocks	Rate Adjustment Factor	Excluding RGGI Refund	RGGI Refund	Total SCRC	Excluding RGGI Refund	RGGI Refund	Total SCRC
Residential Rate R	All KWH	1.01904	\$ 0.00793	\$ (0.00335) \$	0.00458	\$ 0.00808	\$ (0.00535) \$	0.00273
R - Uncontrolled Water Heating	All KWH	1.01904	0.00793	(0.00335)	0.00458	0.00808	(0.00535)	0.00273
R - Controlled Water Heating	All KWH	1.01904	0.00498	(0.00335)	0.00163	0.00507	(0.00535)	(0.00028)
R-LCS	Radio-controlled option 8-hour option 10 or 11-hour option	1.01904 1.01904 1.01904	0.00498 0.00498 0.00498	(0.00335) (0.00335) (0.00335)	0.00163 0.00163 0.00163	0.00507 0.00507 0.00507	(0.00535) (0.00535) (0.00535)	(0.00028) (0.00028) (0.00028)
Residential Rate R-OTOD	All KWH	1.01904	0.00695	(0.00335)	0.00360	0.00708	(0.00535)	0.00173
General Service Rate G	Load charge (over 5 KW) All KWH	0.86581 0.86581	0.53 0.00659	(0.00335)	0.53 0.00324	0.46 0.00571	(0.00535)	0.46 0.00036
G - Uncontrolled Water Heating	All KWH	0.86581	0.00806	(0.00335)	0.00471	0.00698	(0.00535)	0.00163
G - Controlled Water Heating	All KWH	0.86581	0.00506	(0.00335)	0.00171	0.00438	(0.00535)	(0.00097)
G-LCS	Radio-controlled option 8-hour option 10 or 11-hour option	0.86581 0.86581 0.86581	0.00506 0.00506 0.00506	(0.00335) (0.00335) (0.00335)	0.00171 0.00171 0.00171	0.00438 0.00438 0.00438	(0.00535) (0.00535) (0.00535)	(0.00097) (0.00097) (0.00097)
G - Space Heating	All KWH	0.86581	0.00985	(0.00335)	0.00650	0.00853	(0.00535)	0.00318
General Service Rate G-OTOD	Load charge All KWH	0.86581 0.86581	0.27 0.00506	(0.00335)	0.27 0.00171	0.23 0.00438	(0.00535)	0.23 (0.00097)
Primary General Service Rate GV	Demand charge All KWH	0.90826 0.90826	0.45 0.00537	(0.00335)	0.45 0.00202	0.41 0.00488	(0.00535)	0.41 (0.00047)
GV - Backup Service Rate B	Demand charge All KWH	0.90826 0.90826	0.22 (Energy charge	- es in the Standar	0.22 rd Rate for De	0.20 elivery Service)	-	0.20
GV - Space Heating	All KWH	0.90826	0.00838	(0.00335)	0.00503	0.00761	(0.00535)	0.00226
Large General Service Rate LG	Demand charge On-peak KWH Off-peak KWH	1.16720 1.16720 1.16720	0.22 0.00289 0.00227	(0.00335) (0.00335)	0.22 (0.00046) (0.00108)	0.26 0.00337 0.00265	(0.00535) (0.00535)	0.26 (0.00198) (0.00270)
LG - Backup Service Rate B	Demand charge All KWH	1.16720 1.16720	0.11 (Energy charge	- es in the Standar	0.11 rd Rate for De	0.13 elivery Service)	-	0.13
Outdoor Lighting Service Rates OL, EOL	All KWH	0.37648	0.01018	(0.00335)	0.00683	0.00383	(0.00535)	(0.00152)

 Public Service Company of New Hampshire, d/b/a Eversource Energy Docket No. DE 22-039 Dated: July 18, 2022 Attachment RR-002

Page 3 of 7

CALCULATION OF THE SCRC RATE ADJUSTMENT FACTORS BY RATE CLASSIFICATION

1	2
1	3
1	4

	5	(A) 5/1/2022		(B) 5/1/2022	8	(C) 3/1/2022	8	(D) 3/1/2022	(E) = (C) / (A)
Rate Classification		/g SCRC RGGI Adder Rate Rate per kWh) (\$ per kWh)				vg SCRC Rate per kWh)	RGGI Adder Rate (\$ per kWh)		SCRC Rate Adjustment Factor
Residential Service	\$	0.00788	\$	(0.00335)	\$	0.00803	\$	(0.00535)	1.01904
General Service		0.00775		(0.00335)		0.00671		(0.00535)	0.86581
Primary General Service		0.00654		(0.00335)		0.00594		(0.00535)	0.90826
Large General Service		0.00311		(0.00335)		0.00363		(0.00535)	1.16720
Outdoor Lighting Service		0.01012		(0.00335)		0.00381		(0.00535)	0.37648

7 8		Comparison of	f Rate	es Effectiv	e Ma	ay 1, 2022 and P	rone	osed Rates f	or F	ffect Augus	st 1.	2022				
9 10						Residential Serv			· -	oor, augus	.,					
11	(4)	(5)		(0)		(5)		(E)		(E)		(0)		4.0		(1)
12 13	(A)	(B)		(C)		(D)		(E)	:	(F) Stranded		(G)		(H)	(I)	(J)
14 15	Effective		Die	stribution		Regulatory Reconciliation	Tr	ansmission		Cost Recovery		System Benefits		Electricity nsumption	Energy Service	Total
16	Date	Charge		Charge		Adjustment	- 11	Charge		Charge		Charge	CO	Tax	Charge	Rate
17 18																
19	May 1, 2022	Customer charge (per month)	\$	13.81												\$ 13.81
20 21		Charge per kWh	\$	0.05196	\$	(0.00032)	\$	0.03046	\$	0.00458	\$	0.00863	\$	-	\$ 0.10669	\$ 0.20200
22				40.04												
23 24	August 1, 2022 (Proposed)	Customer charge (per month) Charge per kWh	\$ \$	13.81 0.05196	\$	0.00047	\$	0.02360	\$	0.00273	\$	0.00863	\$		\$ 0.22566	\$ 13.81 \$ 0.31305
25	, , ,	- 3 1														
26 27	Calculation of 550	kWh monthly bill, by rate compone	nt:													
28												•		Change	Change as	
29 30						5/1/2022		8/1/2022				\$ Change		n each omponent	a % of Total Bill	
31		Distribution		•	\$	42.39	\$	42.39			\$	- 0.43		0.0%	0.0%	
32 33		Regulatory Reconciliation Adjustmen Transmission	11.			(0.17) 16.75		0.26 12.98				(3.77)		-252.9% -22.5%	0.3% -3.0%	
34		Stranded Cost Recovery Charge				2.52		1.50				(1.02)		-40.5%	-0.8%	
35 36		System Benefits Charge Electricity Consumption Tax				4.75		4.75				-		0.0%	0.0% 0.0%	
37		Delivery Service		•	\$	66.24	\$	61.88			\$	(4.36)		-6.6%	-3.5%	
38 39		Energy Service Total			\$	58.68 124.92	\$	124.11 185.99			\$	65.43 61.07		111.5% 48.9%	52.4% 48.9%	
40					•						_					
41 42	Coloulation of 600) kWh monthly bill, by rate compone														
43	Calculation of 600	www.monthly bill, by rate compone	iii.											Change	Change as	
44 45						5/1/2022		8/1/2022				\$ Change		n each omponent	a % of Total Bill	
46		Distribution		•	\$	44.99	\$	44.99			\$	-	- 00	0.0%	0.0%	•
47 48		Regulatory Reconciliation Adjustmen Transmission	nt			(0.19) 18.28		0.28 14.16				0.47 (4.12)		-247.4% -22.5%	0.3% -3.1%	
49		Stranded Cost Recovery Charge				2.75		1.64				(1.11)		-40.4%	-0.8%	
50		System Benefits Charge				5.18		5.18				-		0.0%	0.0%	
51 52		Electricity Consumption Tax Delivery Service		•	\$	71.01	\$	66.25			\$	(4.76)		0.0% -6.7%	0.0% -3.5%	
53		Energy Service		,		64.01	_	135.40			_	71.39		111.5%	52.9%	•
54 55		Total			\$	135.02	\$	201.65			\$	66.63		49.3%	49.3%	
56																
57 58	Calculation of 650	kWh monthly bill, by rate compone	ent:										%	Change	Change as	
59												\$	i	n each	a % of	
60 61		Distribution			\$	5/1/2022 47.58		8/1/2022 47.58			\$	Change	Co	omponent 0.0%	Total Bill 0.0%	i
62		Regulatory Reconciliation Adjustmen	nt		Ψ	(0.21)	Ψ	0.31			φ	0.52		-247.6%	0.0%	
63		Transmission				19.80		15.34				(4.46)		-22.5%	-3.1%	
64 65		Stranded Cost Recovery Charge System Benefits Charge				2.98 5.61		1.77 5.61				(1.21)		-40.6% 0.0%	-0.8% 0.0%	
66		Electricity Consumption Tax				-		-				-		0.0%	0.0%	•
67 68		Delivery Service Energy Service			\$	75.76 69.35	\$	70.61 146.68			\$	(5.15) 77.33		-6.8% 111.5%	-3.5% 53.3%	
69		Total			\$	145.11	\$	217.29			\$	72.18		49.7%	49.7%	

4.83

77.81

135.18

\$

5.61

146.68

0.78

89.31

16.1%

0.0%

155.7%

0.6%

0.0%

66.1%

System Benefits Charge

Delivery Service

Energy Service

Total

Electricity Consumption Tax

65

66

67

68

69

Docket No. DE 22-039

Dated: July 18, 2022

Attachment RR-002

Page 6 of 7

Rate Changes Proposed for Effect on August 1, 2022

Impact of Each Change on Delivery Service Bills

Rate Changes Expressed as a Percentage of Total Delivery Revenue for Each Class

13 14			Regulatory Reconciliation			System	Consumption	Total Delivery
15	Class	Distribution	Adjustment	Transmission	SCRC	Benefits	Tax	Service
16								
17	Residential	0.0%	0.66%	-5.05%	-1.58%	0.0%	0.00%	-6.0%
18								
19	General Service	0.0%	0.6%	-6.5%	-3.0%	0.0%	0.0%	-8.9%
20								
21	Primary General Service	0.0%	0.3%	-9.3%	-4.0%	0.0%	0.0%	-13.0%
22	GV Rate B	0.0%	0.6%	7.7%	-2.0%	0.0%	0.0%	6.3%
23	Total Primary General Service	0.0%	0.3%	-9.3%	-4.0%	0.0%	0.0%	-13.0%
24								
25	Large General Service	0.0%	0.4%	-10.4%	-2.9%	0.0%	0.0%	-12.9%
26	LG Rate B	0.0%	1.5%	18.8%	-2.0%	0.0%	0.0%	18.2%
27	Total Large General Service	0.0%	0.5%	-8.1%	-2.8%	0.0%	0.0%	-10.5%
28								
29	Outdoor Lighting Rate OL	0.0%	0.8%	-1.5%	-2.8%	0.0%	0.0%	-3.5%
30	Energy Efficient Outdoor Lt. Rate EOL	0.0%	1.1%	-1.8%	-3.7%	0.0%	0.0%	-4.4%
31	Total Outdoor Lighting	0.0%	0.9%	-1.6%	-3.1%	0.0%	0.0%	-3.8%
32								
33	Total Retail	0.0%	0.6%	-6.2%	-2.4%	0.0%	0.0%	-8.1%
34								

35 Note:

8 9 10

11 12

36 Residential rate impacts represent the average impact across Rate R, Water Heating and Time of Day residential rates

37 General Service rate impacts represent the average impact across Rate G, Water Heating, Space Heating and Time of Day rates

38 Primary General Service rate impacts represent the average impact across Rate GV, GV Rate B and Space Heating

7 8

9

10 11

1

d/b/a Eversource Energy
Docket No. DE 22-039
Dated: July 18, 2022
Attachment RR-002

Page 7 of 7

Rate Changes Proposed for Effect on August 1, 2022

Impact of Each Change on Bills including Energy Service

Rate Changes Expressed as a Percentage of Total Revenue for Each Class

12									
13			Regulatory					Total	Total
14			Reconciliation			System	Consumption	Energy	Delivery and
15	Class	Distribution	Adjustment	Transmission	SCRC	Benefits	Tax	Service	Energy
16									
17	Residential	0.0%	0.3%	-2.6%	-0.8%	0.0%	0.0%	53.2%	50.1%
18									
19	General Service	0.0%	0.3%	-3.1%	-1.5%	0.0%	0.0%	57.5%	53.2%
20									
21	Primary General Service	0.0%	0.1%	-3.4%	-1.5%	0.0%	0.0%	100.0%	95.3%
22	GV Rate B	0.0%	0.3%	4.2%	-1.1%	0.0%	0.0%	71.7%	75.8%
23	Total General Service	0.0%	0.1%	-3.4%	-1.5%	0.0%	0.0%	99.9%	95.2%
24			0.0%						
25	Large General Service	0.0%	0.1%	-3.2%	-0.9%	0.0%	0.0%	108.2%	104.2%
26	LG Rate B	0.0%	0.5%	6.7%	-0.7%	0.0%	0.0%	100.8%	107.4%
27	Total Large General Service	0.0%	0.1%	-2.5%	-0.9%	0.0%	0.0%	107.7%	104.4%
28									
29	Outdoor Lighting Rate OL	0.0%	0.6%	-1.1%	-2.1%	0.0%	0.0%	29.7%	27.1%
30	Energy Efficient Outdoor Lt. Rate EOL	0.0%	0.7%	-1.2%	-2.5%	0.0%	0.0%	35.9%	32.9%
31	Total Outdoor Lighting	0.0%	0.6%	-1.1%	-2.2%	0.0%	0.0%	31.9%	29.1%
32									
33	Total Retail	0.0%	0.3%	-2.9%	-1.1%	0.0%	0.0%	69.7%	66.0%
34									
٠.									

³⁵ Note:

³⁶ Residential rate impacts represent the average impact across Rate R, Water Heating and Time of Day residential rates

³⁷ General Service rate impacts represent the average impact across Rate G, Water Heating, Space Heating and Time of Day rates

³⁸ Primary General Service rate impacts represent the average impact across Rate GV, GV Rate B and Space Heating

	Rate Class	Current Rate	Proposed Rate	cents/kWh Chg 9	% Chg
Excl	udes Adders				
	R	0.689	0.532	(0.157)	-22.8%
	G	0.676	0.400	(0.276)	-40.8%
	GV	0.555	0.323	(0.232)	-41.8%
	LG	0.212	0.092	(0.120)	-56.6%
	OL/EOL	0.913	0.110	(0.803)	-88.0%
Incl	udes Adders				
	R	0.453	0.268	(0.185)	-40.8%
	G	0.440	0.136	(0.304)	-69.1%
	GV	0.319	0.059	(0.260)	-81.5%
	LG	(0.024)	(0.172)	(0.148)	616.7%
	OL/EOL	0.677	(0.154)	(0.831)	-122.7%
Add					
	Ch 340	(0.062)	-	0.062	-100.0%
	RGGI Refund	(0.335)	(0.535)	(0.200)	59.7%
	Env Rem	0.044	0.048	0.004	9.1%
	Net Metering	0.117	0.223	0.106	90.6%
		(0.236)	(0.264)	(0.028)	11.9%

Docket No. DE 22-039 Dated: 06/23/2022 Attachment MBP-Index Page 1 of 1

PUBLIC SERVICE COMPANY OF NEW HAMPSHIRE D/B/A EVERSOURCE ENERGY AUGUST 1, 2022 STRANDED COST RECOVERY CHARGE RATE SETTING

Attachment MBP-	Attachment MBP- Description	Number of Pages
1	SCRC Rate Calculation Actual/Forecast Costs - February 2022 through January 2023	7
2	SCRC Actual Costs - February 2021 through January 2022	7
3	RGGI Rebate Rate Calculation Actual/Forecast - February 2022 through January 2023	2
4	RGGI Rebate Actual - February 2021 through January 2022	2
5	Ch. 340 Rate Calculation Actual/Forecast Costs - February 2022 through January 2023	2
6	Ch. 340 Actual Costs - February 2021 through January 2022	2
7	Environmental Remediation Rate Calculation Actual/Forecast Costs - February 2022 through January 2023	2
8	Environmental Remediation Actual Costs - February 2021 through January 2022	2
9	Net Metering Rate Calculation Actual/Forecast Costs - February 2022 through January 2023	2
10	Net Metering Actual Costs - February 2021 through January 2022	2
11	Customer Bill Impacts	7
12	Tariff Pages	3
13	DE 17-096 Periodic RRB Routine True-Up Letter	3
14	SCRC Part 2 Cost Reconciliation - February 2022 through January 2023	3
15	SCRC Part 2 Cost Reconciliation - February 2021 through January 2022	3

Docket No. DE 22-039 Dated: 06/23/2022 Attachment MBP-1 Page 1 of 7

PUBLIC SERVICE COMPANY OF NEW HAMPSHIRE D/B/A EVERSOURCE ENERGY AUGUST 1, 2022 STRANDED COST RECOVERY CHARGE RATE SETTING FORECAST FOR THE PERIOD ENDING JANUARY 31, 2023 (\$ in 000's)

Allocation Per Docket No. DE 14-238

		Total	Rate R @ 48.75%	Rate G @ 25.00%	Rate GV @ 20.00%	Rate LG @ 5.75%	Rate OL @ 0.50%	
Line	Description	Stranded Cos	t Stranded Cos	t Stranded Cos	t Stranded Cost	t Stranded Cost	Stranded Cost	Attachment/Source
1	Part 1 - Rate Reduction Bonds (February 2022 to January 2023)	\$ 63,164	\$ 31,806	\$ 15,440	\$ 12,299	\$ 3,380	\$ 238	MBP-1, Page 3
2	Part 2 - Ongoing SCRC Costs (February 2022 to January 2023)	(14,180	(6,913) (3,545	(2,836)	(815)	(71)	MBP-1, Page 2, Line 2 * Allocation percentage
3	January 31, 2022 SCRC (Over)/Under Recovery	(11,112	(5,417) (2,778) (2,222)	(639)	(56)	MBP-2, Page 1, Line 6 * Allocation percentage
4	Total Updated SCRC Cost	\$ 37,872	\$ 19,476	\$ 9,117	\$ 7,241	\$ 1,926	\$ 112	Line 1 + Line 2 + Line 3
5	Total Updated SCRC Revenues (February 2022 to January 2023)	\$ 45,405	22,135	11,351	9,081	2,611	227	MBP-2, Page 2, Line 5 * Allocation percentage
6	Total SCRC Under/(Over) Recovery	\$ (7,533	(2,659) (2,234	(1,840)	(685)	(115)	Line 4 - Line 5
7	Forecasted Retail MWh Sales (August 2022 to January 2023)	3,877,915	1,691,689	809,916	791,738	570,237	14,335	Company forecast
8	Average SCRC Rates - cents/kWh		(0.157	(0.276	(0.232)	(0.120)	(0.803)	(Line 6 / Line 7) * 100
9	Current Average SCRC Rates approved in DE 21-117 - cents/kWh		0.689	0.676	0.555	0.212	0.913	DE 21-117, ELM-1, Page 1, Line 6
10	Updated Average SCRC Rates - cents/kWh		0.532	0.400	0.323	0.092	0.110	Line 8 + Line 9
11	Updated Ch. 340 Adder Rate - cents per kWh		-	-	-	-	-	MBP-5, Page 1, Line 10
12	Updated SCRC Rate Including Ch. 340 Adder - cents per kWh		0.532	0.400	0.323	0.092	0.110	Line 10 + Line 11
13	Upated RGGI Refund Rate - cents per kWh		(0.535) (0.535	(0.535)	(0.535)	(0.535)	MBP-3, Page 1, Line 10
14	Updated SCRC Rate Including RGGI Rebate - cents per kWh		(0.003	(0.135	(0.212)	(0.443)	(0.425)	Line 12 + Line 13
15	Updated Environmental Remediation Adder Rate - cents per kWh		0.048	0.048	0.048	0.048	0.048	MBP-7, Page 1, Line 10
16	Updated Average SCRC Rate Including Environmental Remediation Adder - cents per kWh		0.045	(0.087	(0.164)	(0.395)	(0.377)	Line 14 + Line 15
17	Updated Net Metering Adder Rate - cents per kWh		0.223	0.223	0.223	0.223	0.223	MBP-9, Page 1, Line 10
18	Updated Average SCRC Rate Including Net Metering Adder - cents per kWh		0.268	0.136	0.059	(0.172)	(0.154)	Line 16 + Line 17

Docket No. DE 22-039 Dated: 06/23/2022 Attachment MBP-1 Page 2 of 7

T 2	Description	Actual	Actual	Actual	Actual			2300000					Estimate	12 Month	A 44 I
Line	Description	Feb-22	Mar-22	Apr-22	May-22	Jun-22	Jul-22	Aug-22	Sep-22	Oct-22	Nov-22	Dec-22	Jan-23	Total	Attachment/Source
1	SCRC Part 1 Costs	\$ 5,042	\$ 6,309	\$ 4,810	\$ 4,892	\$ 4,742	\$ 5,115	\$ 6,058	\$ 5,881	\$ 4,902	\$ 4,811	\$ 4,883	\$ 5,719	\$ 63,164	MBP-1, Page 3
2	SCRC Part 2 Costs	(4,815)	(4,945)	762	(4,180)	(2,411)	4,559	(2,662)	(2,376)	4,152	(2,538)	(2,812)	3,085	(14,180)	MBP-1, Page 5
3	01/31/2022 SCRC Under/(Over) Recovery	(11,112)	-	-	-	-	-	-	-	-	-	-	-	(11,112)	MBP-2, Page 1
4	Total SCRC Cost	\$ (10,885)	\$ 1,365	\$ 5,572	\$ 712	\$ 2,330	\$ 9,674	\$ 3,396	\$ 3,505	\$ 9,054	\$ 2,274	\$ 2,071	\$ 8,804	\$ 37,872	Line 1 + Line 2 + Line 3
5	Total SCRC Revenues	4,663	2,751	3,236	3,983	3,705	4,275	4,179	3,551	3,503	3,502	4,015	4,041	45,405	Company actual/forecast
6	Total SCRC under/(over) Recovery	\$ (15,548)	\$ (1,386)	\$ 2,336	\$ (3,272)	\$ (1,375)	\$ 5,399	\$ (783)	\$ (46)	\$ 5,551	\$ (1,228)	\$ (1,944)	\$ 4,763	\$ (7,533)	Line 4 - Line 5
7	Retail MWh Sales	625,151	626,592	561,277	567,924	630,466	727,439	711,014	604,181	596,091	595,874	683,171	687,585	7,616,763	Company actual/forecast

⁸ Amounts shown above may not add due to rounding.

PUBLIC SERVICE COMPANY OF NEW HAMPSHIRE D/B/A EVERSOURCE ENERGY AUGUST 1, 2022 STRANDED COST RECOVERY CHARGE RATE SETTING FORECAST FOR THE PERIOD ENDING JANUARY 31, 2023 (\$ in 000's)

	SCRC Part 1	Actual	Actual	Actual	Actual	Estimate	Estimate	Estimate	Estimate	Estimate	Estimate	Estimate	Estimate	12 Month
Line	Description	Feb-22	Mar-22	Apr-22	May-22	Jun-22	Jul-22	Aug-22	Sep-22	Oct-22	Nov-22	Dec-22	Jan-23	Total
	D. D. D. D. D. C.													
1	Rate R RRB Charge Payments													
2	Rate R RRB Charge (cents/kWh)	0.810	0.960	0.960	0.960	0.960	0.960	0.960	0.960	0.960	0.960	0.960	0.960	
3	Rate R Sales Forecast (MWh)	337,317	350,102	265,382	255,540	240,384	244,836	326,345	307,220	238,881	235,024	253,485	320,855	
4	Total Rate R RRB Charge Remittances	\$ 2,719	\$ 3,336	\$ 2,529	\$ 2,435	\$ 2,291	\$ 2,350	\$ 3,133	\$ 2,949	\$ 2,293	\$ 2,256	\$ 2,433	\$ 3,080	\$ 31,806
5	Rate G RRB Charge Payments													
6	Rate G RRB Charge (cents/kWh)	0.822	0.950	0.950	0.950	0.950	0.950	0.950	0.950	0.950	0.950	0.950	0.950	
7	Rate G Sales Forecast (MWh)	144,253	156,986	122,426	127,643	125,280	142,471	155,580	154,322	132,446	127,076	123,057	137,668	
8	Total Rate G RRB Charge Remittances	\$ 1.180	\$ 1,480	\$ 1.155	\$ 1.204	\$ 1.181	\$ 1,353		\$ 1,466	\$ 1.258	\$ 1.207	\$ 1.169	\$ 1,308	\$ 15.440
O	Total Rate of RRD Charge Reinfrances	Ψ 1,100	Ψ 1,400	Ψ 1,133	ψ 1,204	Ψ 1,101	Ψ 1,555	Ψ 1,470	Φ 1,400	Ψ 1,230	φ 1,207	Ψ 1,102	Ψ 1,500	ψ 15,440
9	Rate GV RRB Charge Payments													
10	Rate GV RRB Charge (cents/kWh)	0.685	0.780	0.780	0.780	0.780	0.780	0.780	0.780	0.780	0.780	0.780	0.780	
11	Rate GV Sales Forecast (MWh)	134,426	149,413	115,314	124,712	126,937	138,785	144,809	145,997	132,035	129,548	124,452	131,209	
12	Total Rate GV RRB Charge Remittances	\$ 916	\$ 1,156	\$ 893	\$ 966	\$ 983	\$ 1,083	\$ 1,130	\$ 1,139	\$ 1,030	\$ 1,010	\$ 971	\$ 1,023	\$ 12,299
13	Rate LG RRB Charge Payments													
14	Rate LG RRB Charge (cents/kWh)	0.266	0.300	0.300	0.300	0.300	0.300	0.300	0.300	0.300	0.300	0.300	0.300	
15	Rate LG Sales Forecast (MWh)	85,320	105,339	74,669	93,186	93,476	102,744	99,046	101,763	98,943	101,941	92,308	90,607	
16	Total Rate LG RRB Charge Remittances	\$ 226	\$ 314	\$ 222	\$ 278	\$ 278	\$ 308	\$ 297	\$ 305	\$ 297	\$ 306	\$ 277	\$ 272	\$ 3,380
17	Rate OL RRB Charge Payments													
18	Rate OL RRB Charge (cents/kWh)	1.098	1.260	1.260	1.260	1.260	1.260	1.260	1.260	1.260	1.260	1.260	1.260	
19	Rate OL Sales Forecast (MWh)	62	1,954	880	756	654	1,630	1,660	1,712	1,876	2,503	2,572	2,831	
20	Total Rate OL RRB Charge Remittances	\$ 1	\$ 23	\$ 11	\$ 9	\$ 8	\$ 21	\$ 21	\$ 22	\$ 24	\$ 32	\$ 32	\$ 36	\$ 238
21	Total RRB Charge Remittances	\$ 5,042	\$ 6,309	\$ 4,810	\$ 4,892	\$ 4,742	\$ 5,115	\$ 6,058	\$ 5,881	\$ 4,902	\$ 4,811	\$ 4,883	\$ 5,719	\$ 63,164

22 Amounts shown above may not add due to rounding.

²³ Sources:

²⁴ Lines 2, 6, 10, 14, 18: Feb 2022 RRB rates per January 6, 2021 Annual True-Up Filing; Mar 2022 - Jan 2023 RRB rates per January 5, 2022 Annual True-Up Filing in Docket No. DE 17-096

²⁵ Lines 3, 7, 11, 15, 19: Company forecast

²⁶ Lines 4, 8, 12, 16, 20: Rate RRB Charge * Rate Sales Forecast

²⁷ Line 21: Line 4 + Line 8 + Line 12 + Line 16 + Line 20

Docket No. DE 22-039 Dated: 06/23/2022 Attachment MBP-1 Page 4 of 7

PUBLIC SERVICE COMPANY OF NEW HAMPSHIRE D/B/A EVERSOURCE ENERGY AUGUST 1, 2022 STRANDED COST RECOVERY CHARGE RATE SETTING FORECAST FOR THE PERIOD ENDING JANUARY 31, 2023 (\$ in 000's)

SCRC Part 1: General & Excess Funds Account Balances

	Jan 31, 2022		Less:	Less:				Jan 31, 2	2023
	General &	Plus:	RRB	RRB	Less:	Less:	Plus:	Genera	l &
	Excess Funds	Securitization	Principal	Interest	Ongoing	Capital	Interest	Excess F	unds
Line	Account Balances	Remittances	Payments	Payments	Costs	Replenishment	Earned	Account Ba	alances
Line	Account Balances Col. A	Remittances Col. B	Payments Col. C	Payments Col. D	Costs Col. E	Replenishment Col. F	Earned Col. G	Account Ba	

Notes:

Col. A:	Attachment MBP-2	2, Page 4, Lin	e 1, Co	l. H
---------	------------------	----------------	---------	------

- Col. B: RRB Charge Remittances: Attachment MBP-1 Page 3, Line 21
- Col. C: RRB principal payments made on February 1 and August 1
- Col. D: RRB interest payments made on February 1 and August 1
- Col. E: Ongoing costs: Trustee, Admin, etc
- Col. F: Replenishment of Capital Account Drawdown
- Col. G: Interest earned on General and Excess Funds accounts
- Col. H: Sum of Cols. A to G.

PUBLIC SERVICE COMPANY OF NEW HAMPSHIRE D/B/A EVERSOURCE ENERGY AUGUST 1, 2022 STRANDED COST RECOVERY CHARGE RATE SETTING FORECAST FOR THE PERIOD ENDING JANUARY 31, 2023 (\$ in 000's)

T	SCRC Part 2 (Ongoing Costs)	Actual	Actual	Actual	Actual					Estimate					A44 - 1 4/5
Line	Description	Feb-22	Mar-22	Apr-22	May-22	Jun-22	Jul-22	Aug-22	Sep-22	Oct-22	Nov-22	Dec-22	Jan-23	Total	Attachment/Source
	Ongoing Costs														
1 2	Non-Wood IPP Ongoing costs: IPP Cost - Energy	282	138	160	283	245	230	192	150	186	361	591	597	3,414	Company actual/forecast
3	less: IPP at Market - Energy	282	219	213	283 340	256	230	200	150	194	377	615	613	3,707	Company actual/forecast
4	IPP Cost - Energy (net)	1	(82)	(53)	(56)	(11)	(10)	(8)	(7)	(9)	(16)	(25)	(17)	(293)	Line 2 - Line 3
5	IPP Cost - Capacity	24	24	24	24	26	26	26	26	35	35	35	27	333	Company actual/forecast
6	less: IPP at Market - Capacity	31	31	31	31	27	27	27	27	37	37	37	28	372	Company actual/forecast
7	IPP Cost - Capacity (net)	(7)	(7)	(7)	(7)	(1)	(1)	(1)	(1)	(2)	(2)	(2)	(1)	(38)	Line 5 - Line 6
8	ISO-NE Energy Costs Allocated to Non-Wood IPPs	(176)	(2)	(19)	(2)	-	-	-	-	-	-	-	-	(199)	Company actual/forecast
9	IPP Cost - Energy + Capacity	130	160	165	306	271	256	218	176	221	396	626	623	3,548	Line 2 + Line 5 + Line 8
10	less: IPP at Market - Energy + Capacity	313	251	244	371	283	268	227	184	231	414	652	641	4,079	Line 3 + Line 6
11	Above/(Below) Market IPP - Energy + Capacity	(183)	(91)	(79)	(65)	(12)	(11)	(9)	(8)	(10)	(18)	(26)	(17)	(531)	Line 9 - Line 10
12	Burgess Above/(Below) Market Cost	(528)	64	2,614	11	69	7,228	69	69	6,515	69	78	5,912	22,170	MBP-1, Page 6, Line 19
13	Lempster Above/(Below) Market Cost	(19)	(42)	(43)	55	40	91	8	49	129	(30)	(42)	(11)	184	MBP-1, Page 6, Line 31
14	Energy Service REC Revenues Transfer	(1,477)	(1,286)	(1,162)	(1,096)	(1,107)	(1,375)	(1,368)	(1,092)	(1,073)	(1,151)	(1,399)	(1,429)	(15,013)	MBP-1, Page 6, Line 36
15	REC Sales Proceeds/RPS True Up	(597)	(1,133)	2	(1,094)	(183)	(168)	(168)	(198)	(228)	(239)	(245)	(200)	(4,451)	MBP-1, Page 6, Line 37 + Line 38
16	ISO-NE/Other Costs	(457)	6	941	(471)	2	2	2	2	2	2	2	2	36	Company actual/forecast
17	Residual Generation O&M	(976)	(921)	(922)	(927)	\$ (615)	\$ (615)	\$ (615)	\$ (615)	\$ (615)	\$ (615)	\$ (615)	\$ (615)	(8,667)	Company actual/forecast
18	NEIL credits	-	(949)	-	-	-	-	-	-	-	-	-	-	(949)	Company actual/forecast
19	Excess Deferred Income Taxes (EDIT)	(514)	(514)	(514)	(514)	(514)	(514)	(514)	(514)	(514)	(514)	(514)	(514)	(6,167)	Company actual/forecast
20	Generation Divestiture Costs not Securitized	-	-	-	-	-	-	-	-	-	-	-	-	-	DE 20-005 Settlement recovery completed 1/31/22
21	Total Part 2 Costs	\$ (4,750)	\$ (4,865)	\$ 838	\$ (4,101)	\$ (2,321)	\$ 4,638	\$ (2,596)	\$ (2,308)	\$ 4,206	\$ (2,496)	\$ (2,762)	\$ 3,128	\$ (13,388)	Sum of Line 11 to Line 20
22	Ongoing Costs - Return														
23	Return on Yankee Decommissioning														
24	Obligations, net of deferred taxes	(2)	(2)	(2)	(2)	(2)	(2)	(2)	(2)	(2)	(2)	(2)	(2)	(27)	Company actual/forecast
25	Return on SCRC deferred balance	(62)	(77)	(74)	(76)	(88)	(77)	(64)	(66)	(51)	(40)	(48)	(40)	(765)	MBP-1, Page 7, Line 10
26	Total Part 2 Return	\$ (64)	\$ (79)	\$ (77)	\$ (79)	\$ (91)	\$ (79)	\$ (67)	\$ (69)	\$ (54)	\$ (42)	\$ (50)	\$ (42)	\$ (792)	Line 24 + Line 25
27	Total Part 2 Ongoing Costs and Return	\$ (4,815)	\$ (4,945)	\$ 762	\$ (4,180)	\$ (2,411)	\$ 4,559	\$ (2,662)	\$ (2,376)	\$ 4,152	\$ (2,538)	\$ (2,812)	\$ 3,085	\$ (14,180)	Line 21 + Line 26

28 Amounts shown above may not add due to rounding.

Line	SCRC Part 2 (Ongoing Costs) Description	Actual Feb-22	Actual Mar-22	Actual Apr-22	Actual May-22	Estimate Jun-22	Estimate Jul-22	Estimate Aug-22	Estimate Sep-22	Estimate Oct-22	Estimate Nov-22	Estimate Dec-22	Estimate Jan-23	12 Month Total	Attachment/Source
1	Burgess Energy (Part 2 portion)			•					•						
2	Burgess Energy @ Contract	\$ 2,555	\$ 3,598	\$ 2,575	\$ 3,931	\$ 3,123	\$ 3,227	\$ 3,227	\$ 3,123	\$ 2,186	\$ 3,127	\$ 3,227	\$ 3,263	\$ 37,162	Company actual/forecast
3	Burgess Energy @ Market (ISO-NE Settlement)	4,691	2,788	1,743	3,590	1,627	2,136	2,083	1,225	886	1,935	3,216	4,501	30,422	Company actual/forecast
4	Total Above/(Below) Market Energy	\$ (2,136)	\$ 810	\$ 831	\$ 341	\$ 1,496	\$ 1,091	\$ 1,144	\$ 1,898	\$ 1,300	\$ 1,192	\$ 11	\$ (1,238)	\$ 6,740	Line 2 - Line 3
5	Burgess Excess MWh Reduction	-	-	-	-	-	-	-	-	-	-	-	_	-	Company actual/forecast
6	Burgess ISO-NE Allocated Costs	18	62	244	9	-	-	-	-	-	-	-	-	333	Company actual/forecast
7	Ch. 340 Reduction	1,576	(822)	(1,076)	(353)	(1,496)	(1,091)	(1,144)	(1,898)	(1,300)	(1,192)	(11)	1,238	(7,569)	- Line 14
8	Net Above/(Below) Market Energy	\$ (542)	\$ 50	\$ (1)	\$ (3)	\$ -	\$ -	\$ -	\$ -	\$ -	\$ -	\$ -	\$ -	\$ (496)	Line 4 + Line 5 + Line 6 + Line 7
9	Burgess Energy (Ch. 340 portion)														
10	Burgess Energy @ Contract	\$ 2,555	\$ 3,598	\$ 2,575	\$ 3,931	\$ 3,123	\$ 3,227	\$ 3,227	\$ 3,123	\$ 2,186	\$ 3,127	\$ 3,227	\$ 3,263	\$ 37,162	Company actual/forecast
11	Burgess Energy @ Market (per PPA)	4,132	2,776	1,498	3,578	1,627	2,136	2,083	1,225	886	1,935	3,216	4,501	29,593	Company actual/forecast
12	Total Above/(Below) Market Energy	\$ (1,576)	\$ 822	\$ 1,076	\$ 353	\$ 1,496	\$ 1,091	\$ 1,144	\$ 1,898	\$ 1,300	\$ 1,192	\$ 11	\$ (1,238)	\$ 7,569	Line 10 - Line 11
13	Burgess Operating Year 6 CRF Reduction		-	-	-	-	-	-	-	-	-	-	-		Company actual/forecast
14	Total Ch. 340 Above Market Energy	\$ (1,576)	\$ 822	\$ 1,076	\$ 353	\$ 1,496	\$ 1,091	\$ 1,144	\$ 1,898	\$ 1,300	\$ 1,192	\$ 11	\$ (1,238)	\$ 7,569	Line 12 + Line 13
15	Burgess Capacity @ Contract	\$ 317	\$ 317	\$ 317	\$ 317	\$ 317	\$ 317	\$ 317	\$ 317	\$ 317	\$ 317	\$ 327	\$ 327	\$ 3,825	Company actual/forecast
16	Burgess Capacity @ Market	303	303	303	303	248	248	248	248	248	248	248	248	3,199	Company actual/forecast
17	Total Above/(Below) Market Capacity	\$ 14	\$ 14	\$ 14	\$ 14	\$ 69	\$ 69	\$ 69	\$ 69	\$ 69	\$ 69	\$ 78	\$ 78	\$ 626	Line 15 - Line 16
18	Number of Delivered Burgess REC's	-	-	47,822	-	-	129,702	-	-	116,786	-	-	105,690	400,000	Q4 2022, Q1 2023, Q2 2023, & Q3 2023 (Cap 400,000)
19	Burgess Delivered REC's @ Contract	\$ -		\$ 54.38	\$ -	\$ -	\$ 55.20			4 00.00	\$ -		\$ 55.20		Contract rates
20	Contract Costs of REC's	\$ -	\$ -	\$ 2,601	\$ -	\$ -	\$ 7,159	\$ -	\$ -	\$ 6,446	\$ -	\$ -	\$ 5,834	\$ 22,040	(Line 18 * Line 19) / 1,000
21	Total Burgess PPA Above/(Below) Market Costs	\$ (528)	\$ 64	\$ 2,614	\$ 11	\$ 69	\$ 7,228	\$ 69	\$ 69	\$ 6,515	\$ 69	\$ 78	\$ 5,912	\$ 22,170	Line 8 + Line 17 + Line 20
22	Lempster Energy @ Contract								\$ 217					\$ 4,124	Company actual/forecast
23	Lempster Energy @ Market	721	568	477	294	138	134	130	167	234	349	521	663	4,396	Company actual/forecast
24	Total Above/(Below) Market Energy	\$ (164)	\$ (65)	\$ (59)	\$ (28)	\$ 41	\$ 5	\$ 8	\$ 50	\$ 61	\$ (27)	\$ (40)	\$ (55)	\$ (272)	Line 22 - Line 23
25	Lempster ISO-NE Allocated Costs	103	26	19	5	-	-	-	-	-	-	-	-	154	Company actual/forecast
26	Net Above/(Below) Market Energy	\$ (60)	\$ (39)	\$ (39)	\$ (23)	\$ 41	\$ 5	\$ 8	\$ 50	\$ 61	\$ (27)	\$ (40)	\$ (55)	\$ (118)	Line 24 + Line 25
	Lempster Capacity @ Contract		\$ 35				\$ 9		\$ 9	\$ 25					Company actual/forecast
28	Lempster Capacity @ Market	38	38	38	38	10	10	10	10	28	28	28	28	304	Company actual/forecast
29	Total Above/(Below) Market Capacity	\$ (3)	\$ (3)	\$ (3)	\$ (3)	\$ (1)	\$ (1)	\$ (1)	\$ (1)	\$ (3)	\$ (3)	\$ (3)	\$ (3)	\$ (29)	Line 27 - Line 28
30	Number of Delivered Lempster REC's	4,458	_	_	8,150	_	8,743	_	_	7,038	_	_	4,711	33,100	Q4 2022, Q1 2023, Q2 2023, & Q3 2023
31	Lempster Delivered RECs @ Contract		S -	s -		S -		S -	\$ -		\$ -	S -	\$ 10.00	33,100	Contract rates
32	Contract Costs of RECs	\$ 45	\$ -		\$ 82	\$ -	\$ 87	\$ -	\$ -	\$ 70	\$ -	\$ -	\$ 47	\$ 331	(Line 30 * Line 31) / 1,000
33	Total Lempster PPA Above/(Below) Market Costs	\$ (19)	\$ (42)	\$ (43)	\$ 55	\$ 40	\$ 91	\$ 8	\$ 49	\$ 129	\$ (30)	\$ (42)	\$ (11)	\$ 184	Line 26 + Line 29 + Line 32
34	Total Energy Service MWh	377,239	328,540	296,856	279,969	282,740	351,214	348,379	278,048	273,097	293,120	356,271	355,857	3,821,330	Company actual/forecast
35	Class I Obligation (2022/2023)	10.30%	10.30%	10.30%	10.30%	10.30%	10.30%	10.30%	10.30%	10.30%	10.30%	10.30%	11.00%		DE 21-077/DE 22-021, LJL-3, Page 1
36	Class I RECs Needed	38,856	33,840	30,576	28,837	29,122	36,175	35,883	28,639	28,129	30,191	36,696	39,144	396,088	Line 34 * Line 35
37	Energy Service Transfer Price	\$ (38.00)	\$ (38.00)	\$ (38.00)	\$ (38.00)	\$ (38.00)	\$ (38.00)	\$ (38.13)	\$ (38.13)	\$ (38.13)	\$ (38.13)	\$ (38.13)	\$ (36.50)		DE 21-077/DE 22-021, LJL-3, Page 1
38	Energy Service REC Revenues Transfer		\$ (1,286)	\$ (1,162)	\$ (1,096)		\$ (1,375)		\$ (1,092)				\$ (1,429)	\$ (15,013)	Company records; (Line 36 * Line 37) / 1,000
39 40	REC Sales Proceeds/RPS True Up RPS True Up		\$ (1,133) \$ -		\$ (1,094) \$ -	\$ (183) \$ -	\$ (168) \$ -	\$ (168) \$ -	\$ (198) \$ -	\$ (228) \$ -	\$ (239) \$ -	\$ (245) \$ -	,	\$ (4,451) \$ -	Company actual/forecast Company actual/forecast
41	Total Burgess and Lempster Contract Costs	\$ (2,620)	\$ (2,397)	\$ 1,411	\$ (2,124)	\$ (1,181)	\$ 5,777	\$ (1,460)	\$ (1,172)	\$ 5,343	\$ (1,351)	\$ (1,608)	\$ 4,272	\$ 2,890	Line 21 + Line 33 + Line 38 + Line 39 + Line 40

		Balance	Actual	Actual	Actual	Actual	Estimate	Estimate	Estimate	Estimate	Estimate	Estimate	Estimate	Estimate	12 Month	
Line	Description	1/31/22	Feb-22	Mar-22	Apr-22	May-22	Jun-22	Jul-22	Aug-22	Sep-22	Oct-22	Nov-22	Dec-22	Jan-23	Total	Attachment/Source
1	Part 1 Costs - Rate Recovery Bonds		5,042	6,309	4,810	4,892	4,742	5,115	6,058	5,881	4,902	4,811	4,883	5,719	63,164	MBP-1, Page 2
2	Part 2 Costs + Yankee Obligations Return		(4,752)	(4,867)	836	(4,104)	(2,323)	4,636	(2,598)	(2,310)	4,204	(2,498)	(2,764)	3,125	(13,415)	MBP-1, Page 5, Line 20+22
3	Total Part 1 + Part 2 SCRC Costs		289	1,442	5,646	788	2,419	9,751	3,461	3,571	9,105	2,313	2,119	8,844	49,749	Line 1 + Line 2
4	Net SCRC Revenue (Part 1 and Part 2 only)		4,663	2,751	3,236	3,983	3,705	4,275	4,179	3,551	3,503	3,502	4,015	4,041	45,405	MBP-1, Page 2
5	Monthly (Over)/Under Recovery	_	(4,374)	(1,309)	2,410	(3,195)	(1,287)	5,476	(718)	20	5,602	(1,189)	(1,896)	4,803	4,344	Line 3 - Line 4
6	Beginning Monthly Balance		(9,461)	(13,835)	(15,144)	(12,734)	(15,929)	(17,216)	(11,740)	(12,458)	(12,438)	(6,836)	(8,024)	(9,921)		Prev Mo Line 7
7	Ending Monthly Balance	(9,461)	(13,835)	(15,144)	(12,734)	(15,929)	(17,216)	(11,740)	(12,458)	(12,438)	(6,836)	(8,024)	(9,921)	(5,118)	(5,118)	Line 5 + Line 6
8	Average Monthly Balance		(11,648)	(14,489)	(13,939)	(14,332)	(16,573)	(14,478)	(12,099)	(12,448)	(9,637)	(7,430)	(8,973)	(7,519)		(Line 6 + Line 7) / 2
9	Stipulated Rate of Return %		0.5330%	0.5330%	0.5330%	0.5330%	0.5330%	0.5330%	0.5330%	0.5330%	0.5330%	0.5330%	0.5330%	0.5330%		Stipulated Rate*
10	Monthly Carrying Charge	(1,684)	(62)	(77)	(74)	(76)	(88)	(77)	(64)	(66)	(51)	(40)	(48)	(40)	(2,449)	Line 8 * Line 9
11	(Over)/Under Recovery plus Carrying Charge	(11,145)	(13,897)	(15,221)	(12,808)	(16,006)	(17,304)	(11,817)	(12,523)	(12,504)	(6,887)	(8,064)	(9,969)	(5,158)	(7,567)	Line 7 + Line 10

^{*}Stipulated Rate from DE 14-238 (ROE 8% after tax, equity ratio of 40%, weighted cost of PSNH's non-securitized long-term debt)

Docket No. DE 22-039 Dated: 06/23/2022 Attachment MBP-2 Page 1 of 7

Line	Description	Stra	Total Inded Cost	Attachment/Source
1	Part 1 - Rate Reduction Bonds	\$	56,936	MBP-2, Page 2, Line 1
2	Part 2 - Ongoing SCRC Costs		(3,993)	MBP-2, Page 5, Line 21
3	January 31, 2021 SCRC under/(over) Recovery		(2,982)	MBP-2, Page 2, Line 3
4	Total SCRC Cost	\$	49,961	Line 1 + Line 2 + Line 3
5	Total SCRC Revenues		61,073	MBP-2, Page 2, Line 5
6	Total SCRC under/(over) Recovery	\$	(11,112)	Line 4 - Line 5

Docket No. DE 22-039 Dated: 06/23/2022 Attachment MBP-2 Page 2 of 7

Line	Description	Actual Feb-21	Actual Mar-21	Actual Apr-21	Actual May-21	Actual Jun-21	Actual Jul-21	Actual Aug-21	Actual Sep-21	Actual Oct-21	Actual Nov-21	Actual Dec-21	Actual Jan-22	12 Month Total	Attachment/Source
1	SCRC Part 1 Costs	\$ 6,867	\$ 5,126	\$ 4,658	\$ 4,287	\$ 4,043	\$ 4,499	\$ 5,054	\$ 5,039	\$ 4,931	\$ 3,843	\$ 4,013	\$ 4,576	\$ 56,936	MBP-2, Page 3
2	SCRC Part 2 Costs	(1,686)	(3,569)	1,557	(1,659)	(2,004)	(2,531)	3,807	(1,398)	5,629	(1,212)	(2,029)	1,101	(3,993)	MBP-2, Page 5
3	01/31/2021 SCRC Under/(Over) Recovery	(2,982)		_	_								_	(2,982)	DE 21-117 6/17/2021 Filing, ELM-1, Page 2 revised
4	Total SCRC Cost	\$ 2,199	\$ 1,557	\$ 6,215	\$ 2,627	\$ 2,038	\$ 1,968	\$ 8,862	\$ 3,640	\$ 10,560	\$ 2,632	\$ 1,984	\$ 5,677	\$ 49,961	Line 1 + Line 2 + Line 3
5	Total SCRC Part 1 and Part 2 Revenues	5,371	6,971	6,191	5,317	7,025	6,890	5,837	1,632	3,825	3,496	4,133	4,384	61,073	Company actuals/forecast
6	Total SCRC under/(over) Recovery	\$ (3,172)	\$ (5,413)	\$ 24	\$ (2,690)	\$ (4,987)	\$ (4,922)	\$ 3,025	\$ 2,009	\$ 6,735	\$ (864)	\$ (2,149)	\$ 1,293	\$ (11,112)	Line 4 - Line 5
7	Retail MWh Sales	634,898	635,109	555,214	584,760	713,164	698,525	783,327	614,904	594,923	603,676	682,719	732,362	7,833,580	Company actuals/forecast

⁸ Amounts shown above may not add due to rounding.

	SCRC Part 1	Actual	Actual	Actual	Actual	Actual	Actual	Actual	Actual	Actual	Actual	Actual	Actual	12 Month
Line	Description	Feb-21	Mar-21	Apr-21	May-21	Jun-21	Jul-21	Aug-21	Sep-21	Oct-21	Nov-21	Dec-21	Jan-22	Total
1	Rate R RRB Charge Payments													
2	Rate R RRB Charge (cents/kWh)	1.045	0.810	0.810	0.810	0.810	0.810	0.810	0.810	0.810	0.810	0.810	0.810	
3	Rate R Sales Forecast (MWh)	316,406	324,918	297,751	236,273	234,085	272,047	321,450	314,757	324,257	228,333	235,081	298,053	
4	Total Rate R RRB Charge Remittances	\$ 3,358	\$ 2,670	\$ 2,400	\$ 1,904	\$ 1,887	\$ 2,193	\$ 2,591	\$ 2,537	\$ 2,614	\$ 1,840	\$ 1,895	\$ 2,346	\$ 28,235
5	Rate G RRB Charge Payments													
6	Rate G RRB Charge (cents/kWh)	1.490	0.822	0.822	0.822	0.822	0.822	0.822	0.822	0.822	0.822	0.822	0.822	
7	Rate G Sales Forecast (MWh)	136,598	147,310	139,887	119,369	126,484	136,478	148,692	147,819	152,045	123,143	118,609	134,944	
8	Total Rate G RRB Charge Remittances	\$ 2,059	\$ 1,278	\$ 1,144	\$ 976	\$ 1,035	\$ 1,116	\$ 1,216	\$ 1,209	\$ 1,244	\$ 1,007	\$ 970	\$ 1,075	\$ 14,330
9	Rate GV RRB Charge Payments													
10	Rate GV RRB Charge (cents/kWh)	0.839	0.685	0.685	0.685	0.685	0.685	0.685	0.685	0.685	0.685	0.685	0.685	
11	Rate GV Sales Forecast (MWh)	135,871	130,688	127,068	173,584	124,938	134,155	143,411	146,844	115,200	107,571	125,866	136,127	
12	Total Rate GV RRB Charge Remittances	\$ 1,163	\$ 904	\$ 866	\$ 1,183	\$ 852	\$ 914	\$ 978	\$ 1,001	\$ 785	\$ 733	\$ 858	\$ 905	\$ 11,142
13	Rate LG RRB Charge Payments													
14	Rate LG RRB Charge (cents/kWh)	0.296	0.266	0.266	0.266	0.266	0.266	0.266	0.266	0.266	0.266	0.266	0.266	
15	Rate LG Sales Forecast (MWh)	89,742	93,600	90,796	83,988	98,690	98,125	101,709	104,138	108,671	95,618	101,465	93,393	
16	Total Rate LG RRB Charge Remittances	\$ 273	\$ 250	\$ 240	\$ 222	\$ 261	\$ 260	\$ 269	\$ 276	\$ 288	\$ 253	\$ 269	\$ 241	\$ 3,101
17	Rate OL RRB Charge Payments													
18	Rate OL RRB Charge (cents/kWh)	1.141	1.098	1.098	1.098	1.098	1.098	1.098	1.098	1.098	1.098	1.098	1.098	
19	Rate OL Sales Forecast (MWh)	1,310	2,152	636	48	766	1,444	41	1,473	48	858	1,946	922	
20	Total Rate OL RRB Charge Remittances	\$ 16	\$ 24	\$ 7	\$ 1	\$ 8	\$ 16	\$ 0	\$ 16	\$ 1	\$ 9	\$ 21	\$ 9	\$ 128
21	Total RRB Charge Remittances	\$ 6,867	\$ 5,126	\$ 4,658	\$ 4,287	\$ 4,043	\$ 4,499	\$ 5,054	\$ 5,039	\$ 4,931	\$ 3,843	\$ 4,013	\$ 4,576	\$ 56,936

- 22 Amounts shown above may not add due to rounding.
- 23 Sources:
- 24 Lines 2, 6, 10, 14, 18: Feb 2021 RRB rates per July 9, 2020 Annual True-Up Filing, Mar 2021 Jan 2022 RRB rates per January 6, 2021 Annual True-Up Filing in Docket No. DE 17-096
- 25 Lines 3, 7, 11, 15, 19: Company actuals/forecast
- 26 Lines 4, 8, 12, 16, 20: Rate RRB Charge * Rate Sales Forecast
- 27 Line 21: Line 4 + Line 8 + Line 12 + Line 16 + Line 20

Docket No. DE 22-039 Dated: 06/23/2022 Attachment MBP-2 Page 4 of 7

PUBLIC SERVICE COMPANY OF NEW HAMPSHIRE D/B/A EVERSOURCE ENERGY AUGUST 1, 2022 STRANDED COST RECOVERY CHARGE RATE SETTING ACTUAL FOR THE PERIOD ENDED JANUARY 31, 2022 (\$ in 000's)

SCRC Part 1: General & Excess Funds Account Balances

	Jan 31, 2021		Less:	Less:					Jan 31, 2022
	General &	Plus:	RRB	RRB	Less:	Less:	Plus:		General &
	Excess Funds	Securitization	Principal	Interest	Ongoing	Capital	Interest		Excess Funds
Line	Account Balances	Remittances	Payments	Payments	Costs	Replenishment	Earned	A	Account Balances
Line	Account Balances Col. A	Remittances Col. B	Payments Col. C	Payments Col. D	Costs Col. E	Replenishment Col. F	Earned Col. G	P	Account Balances Col. H

Notes:

- Col. A: Attachment MBP-2, Page 4, Line 1, Col. H (June 17, 2021 filing)
- Col. B: RRB Charge Remittances: Attachment MBP-2 Page 3, Line 21
- Col. C: RRB principal payments made on February 1 and August 1
- Col. D: RRB interest payments made on February 1 and August 1
- Col. E: Ongoing costs: Trustee, Admin, etc
- Col. F: Replenishment of Capital Account Drawdown
- Col. G: Interest earned on General and Excess Funds accounts
- Col. H: Sum of Cols. A to G.

PUBLIC SERVICE COMPANY OF NEW HAMPSHIRE D/B/A EVERSOURCE ENERGY AUGUST 1, 2022 STRANDED COST RECOVERY CHARGE RATE SETTING ACTUAL FOR THE PERIOD ENDED JANUARY 31, 2022 (\$ in 000's)

27 Amounts shown above may not add due to rounding.

	SCRC Part 2 (Ongoing Costs)	Actual	Actual	Actual	Actual	Actual	Actual	Actual	Actual	Actual	Actual	Actual		12 Month	
Line	Description	Feb-21	Mar-21	Apr-21	May-21	Jun-21	Jul-21	Aug-21	Sep-21	Oct-21	Nov-21	Dec-21	Jan-22	Total	Attachment/Source
	Ongoing Costs														
1	Non-Wood IPP Ongoing costs:														
2	IPP Cost - Energy	208	93	136	118	158	170	220	250	270	232	233	517		Company records
3	less: IPP at Market - Energy	224	113	128	125	164	201	251	315	303	229	277	294		Company records
4	IPP Cost - Energy (net)	(16)	(20)	8	(7)	(5)	(31)	(31)	(65)	(33)	3	(44)	223	(18)	Line 2 - Line 3
5	IPP Cost - Capacity	27	27	27	27	25	25	25	25	23	23	23	24	302	Company records
6	less: IPP at Market - Capacity	34	38	35	35	35	20	28	28	28	35	31	31		_Company records
7	IPP Cost - Capacity (net)	(7)	(11)	(8)	(8)	(10)	5	(3)	(3)	(4)	(12)	(8)	(7)	(77)	Line 5 - Line 6
8	ISO-NE Energy Costs Allocated to Non-Wood IPPs	(40)	(2)	(33)	(7)	(9)	0	(16)	105	(8)	(63)	(31)	(341)	(445)	Company records
9	IPP Cost - Energy + Capacity + ISO-NE	195	118	130	139	174	195	229	379	285	192	226	200	2,462	Line 2 + Line 5 + Line 8
10	less: IPP at Market - Energy + Capacity	258	151	163	160	199	221	278	342	331	264	308	326	3,002	Line 3 + Line 6
11	Above/(Below) Market IPP - Energy + Capacity + ISO-NE	(63)	(34)	(33)	(21)	(25)	(26)	(50)	37	(45)	(72)	(83)	(125)	(539)	Line 9 - Line 10
12	Burgess Above/(Below) Market Cost	(395)	(34)	2,660	(22)	(18)	69	7,727	27	7,244	164	(491)	3,651	20,581	MBP-2, Page 6, Line 19
13	Lempster Above/(Below) Market Cost	(34)	111	147	120	113	182	8	18	147	(37)	(39)	(96)	639	MBP-2, Page 6, Line 31
14	Energy Service Class I REC Revenues Transfer	(1,064)	(1,196)	(1,047)	(718)	(1,064)	(1,248)	(1,261)	(1,304)	(960)	(978)	(1,225)	(1,419)	(13,483)	MBP-2, Page 6, Line 36
15	REC Sales Proceeds/RPS True Up	(21)	(1,700)	0	(889)	(986)	2	(15)	-	2	(10)	-	1	(3,616)	MBP-2, Page 6, Line 37 + Line 38
16	ISO-NE/Other Costs	38	32	(5)	5	3	8	5	5	7	2	2	(215)	(113)	Company records
17	Residual Generation O&M	(642)	(595)	(631)	(592)	(464)	(1,931)	(3,015)	(605)	(1,211)	(744)	(813)	(1,149)	(12,392)	Company records
18	NEIL credit	-	(633)	-	-	-	-	-	-	-	-	-	-	(633)	Company records
19	Excess Deferred Income Taxes (EDIT)	(490)	(490)	(490)	(490)	(490)	(490)	(490)	(490)	(490)	(490)	(326)	(490)	(5,720)	Company records
20	Generation Divestiture Costs not Securitized	1,001	1,001	1,001	1,001	1,001	1,001	1,001	1,001	1,001	1,001	1,001	1,001	12,007	DE 20-005 Settlement, Attachment 1, Page 1
21	Total Part 2 Costs	\$ (1,671)	\$ (3,539)	\$ 1,602	\$ (1,607)	\$ (1,931)	\$ (2,434)	\$ 3,909	\$(1,311)	\$ 5,692	\$(1,165)	\$ (1,974)	\$1,158	\$ (3,272)	Sum of Lines 11, 12, 13, 14, 15, 16, 17, 18, 19, 20
	Ongoing Costs - Return														
22	Return on Yankee Decommissioning														
23	Obligations, net of deferred taxes	(2)	(2)	(2)	(3)	(2)	(2)	(2)	(2)	(2)	(2)	(2)	(2)	(29)	Company records
24	Return on SCRC deferred balance	(12)	(27)	(42)	(50)	(71)	(94)	(99)	(85)	(60)	(44)	(52)	(54)	(692)	MBP-2, Page 7, Line 10
25	Total Part 2 Return	\$ (14)	\$ (30)	\$ (45)	\$ (52)	\$ (73)	\$ (97)	\$ (101)	\$ (87)	\$ (63)	\$ (47)	\$ (55)	\$ (56)	\$ (721)	Line 23 + Line 24
26	Total Part 2 Ongoing Costs and Return	\$ (1,686)	\$ (3,569)	\$ 1,557	\$ (1,659)	\$ (2,004)	\$ (2,531)	\$ 3,807	\$ (1,398)	\$ 5,629	\$ (1,212)	\$ (2,029)	\$1,101	\$ (3,993)	Line 21 + Line 25

Line	SCRC Part 2 (Ongoing Costs) Description		Actual Feb-21	Actual Mar-21	Actual Apr-21	Actual May-21	Actual Jun-21	Actual Jul-21	Actual Aug-21	Actual Sep-21	Actual Oct-21	Actual Nov-21	Actual Dec-21	Actual Jan-22	12 Month Total	Attachment/Source
1	Burgess Energy (Part 2 portion)					•										
2	Burgess Energy @ Contract	\$	2,940 \$	3,390 \$	2,567	\$ 3,524 5	3,345 \$	3,601	\$ 3,535 \$	3,481	\$ 1,810	\$ 3,103 \$	2,943 \$	2,416	\$ 36,655 Company record	rds
3	Burgess Energy @ Market (ISO-NE Settlement)		3,165	1,535	1,048	1,138	1,772	1,833	2,470	2,284	648	1,622	3,076	6,629	27,220 Company reco	rds
4	Total Above/(Below) Market Energy	\$	(225) \$	1,854 \$	1,519	\$ 2,386 5	1,574 \$	1,768	\$ 1,065 \$	1,197	\$ 1,162	\$ 1,481 \$	(133) \$	(4,213)	§ 9,435 Line 1 - Line 2	
5	Burgess Excess MWh Reduction		-	-	-	-	-	-	-	-	-	-	-	-	 Company record 	rds
6	Burgess ISO-NE Allocated Costs		(3)	46	258	25	60	21	74	21	25	170	66	897	1,659 Company reco	rds
7	Ch. 340 Reduction		(128)	(1,895)	(1,762)	(2,395)	(1,613)	(1,767)	(1,153)	(1,195)	(1,184)	(1,492)	(439)	2,892	(12,130) - Line 12	
8	Net Above/(Below) Market Energy	\$	(356) \$	5 \$	16	\$ 17 5	21 5	3 21	\$ (15) \$	3 22	\$ 2	\$ 159 \$	(506) \$	(424)	\$ (1,036) Line 3 + Line	4 + Line 5 + Line 6
9	Burgess Energy (Ch. 340 portion)															
10		\$	2,940 \$,												
11	Burgess Energy @ Market (per PPA)		2,813	1,495	805	1,130	1,732	1,833	2,381	2,286	625	1,611	2,505	5,309	24,525 Company reco	
	Total Above/(Below) Market Energy	\$	128 \$	1,895 \$	1,762	\$ 2,395 \$	1,613	1,767	\$ 1,153 \$	1,195	\$ 1,184	\$ 1,492 \$	439 \$	(2,892)		
13	Burgess Operating Year 6 CRF Reduction		-	-	-	-	-	-	-	-	-	-	-	-	- Company reco	
14	Total Ch. 340 Above Market Energy	\$	128 \$	1,895 \$	1,762	\$ 2,395 5	1,613	1,767	\$ 1,153 \$	1,195	\$ 1,184	\$ 1,492 \$	439 \$	(2,892)	\$ 12,130 Line 10 + Line	:11
15	Burgess Capacity @ Contract	\$	307 S	307 S	307	\$ 307 5	307 5	307	\$ 307 \$	307	\$ 307	\$ 307 \$	317 \$	317	\$ 3,707 Company reco	rds
	Burgess Capacity @ Market	Ψ.	346	346	346	346	346	259	303	303	303	303	303	303	3,807 Company reco	
	Total Above/(Below) Market Capacity	\$	(39) \$											14 5		
		-	()	(4-)	()	((,)	(67)								. (,	
	Number of Delivered Burgess REC's		-	-	49,984	-	-	-	142,276	-	133,078	-	-	74,662		2021, Q2 2021, & Q3 2021 (Cap at 400,000)
19		\$	-	\$		\$ - 5			\$ 54.38			\$ -	\$	54.38	Contract rates	
20	Contract Costs of REC's	\$	- S	s - s	2,684	\$ - 5	5 - 5	-	\$ 7,737 \$	-	\$ 7,237	s - s	- S	4,060	\$ 21,718 (Line 16 x Lin	e 17) / 1,000
21	Total Burgess PPA Above/(Below) Market Costs	\$	(395) \$	(34) \$	2,660	\$ (22) 5	(18) 5	69	\$ 7,727 \$	27	\$ 7,244	\$ 164 \$	(491) \$	3,651	\$ 20,581 Line 7 + Line	15 + Line 18
22	Lempster Energy @ Contract	\$	289 \$													
23	Lempster Energy @ Market		415	322	148	127	162	118	127	214	294	345	444	1,422	4,139 Company reco	rds
	Total Above/(Below) Market Energy	\$	(126) \$	89 \$	161	\$ 113 5	48 5	49	S 8 S	(5)	\$ (34)	\$ (36) \$	(52) \$	(443)	\$ (227) Line 20 - Line	21
25	Lempster ISO-NE Allocated Costs		95	26	(10)	10	3	2	1	24	9	28	17	351	557 Company reco	
26	Net Above/(Below) Market Energy	\$	(30) \$	115 \$	151	\$ 124 5	51 5	52	s 9 s	19	\$ (24)	\$ (7) \$	(36) \$	(93)	§ 330 Line 22 + Line	: 23
27	Lempster Capacity @ Contract	\$	40 \$	40 \$	40	\$ 40 5	11 5	3 11	\$ 11 \$	3 11	\$ 35	\$ 35 \$	35 \$	35 5	§ 345 Company reco	rds
28	Lempster Capacity @ Market		44	44	44	44	44	(20)	12	12	12	64	38	38	379 Company reco	rds
29	Total Above/(Below) Market Capacity	\$	(4) \$	(4) \$	(4)	\$ (4) 5	(33) 5	31	\$ (1) \$	(1)	\$ 22	\$ (29) \$	(3) \$	(3)	§ (34) Line 25 - Line	26
30	Number of Delivered Lempster REC's		-	-	-		9,490	9,900	-	-	14,863	-	-	-	34,253 Q4 2020, Q1 2	2021, Q2 2021, & Q3 2021
31	Lempster Delivered RECs @ Contract	\$	- \$	- S	-	9	10.00	10.00	-	-	\$ 10.00	-	-	-	Contract rates	
32	Contract Costs of RECs	\$	- S	- \$	-	s - s	95 5	99	s - s	-	\$ 149	s - s	- S	- 5	\$ 343 (Line 28 x Lin	e 29) / 1,000
33	Total Lempster PPA Above/(Below) Market Costs	\$	(34) \$	111 \$	147	\$ 120 5	113 5	182	\$ 8 \$	3 18	\$ 147	\$ (37) \$	(39) \$	(96)	\$ 639 Line 24 + Line	27 + Line 30
34	Total Energy Service MWh		323,441	322,415	278,956	240,700	297,616	348,883	345,687	357,369	263,245	268,119	335,669	382,714	3,764,814 Company reco	rds
35	Class I Obligation (2021/2022)		9.60%	9.60%	9.60%	9.60%	9.60%	9.60%	9.60%	9.60%	9.60%	9.60%	9.60%	10.30%	DE 20-054/DE	21-077, FBW-4, Page 1
36	Class I RECs Needed		31,050	30,952	26,780	23,107	28,571	33,493	33,186	34,307	25,271	25,739	32,224	39,420	364,101 Line 32 x Line	33
	Energy Service Transfer Price	\$	(37.25) \$											(36.00)		E 21-077, FBW-4, Page 1
	Energy Service REC Revenues Transfer	\$	(1,064) \$	(1,196) \$										(1,419)		
	REC Sales Proceeds RPS True Up	s s	(21) \$ - \$			\$ (889) 5 \$ - 5					\$ 2 \$ -	\$ (10) \$ \$ - \$		1 5		
41	Total Burgess and Lempster Contract Costs	2	(1,515) \$	(2,819) \$	1,761	\$ (1,509) \$	(1,955) \$	(994)	\$ 6,458 \$	(1,259)	\$ 6.431	\$ (861) \$	(1,755) \$	2.136	\$ 4120 Line 10 ± Line	31 + Line 36 + Line 37 + Line 38
71	15th 2 mg co. and Dempster Contract Costs	Ψ	(1,010) 3	(2,017) 3	1,701	w (1,509) 3	(1,755)	(224)	ψ 0, 120 3	(1,209)	U,7J1	w (001) 1	(1,/22) 3	2,100	, 1,120 Emc 1) Emc	51 · Eme 55 · Eme 57 · Eme 50

		Balance	Actual	Actual	Actual	Actual	Actual	Actual	Actual	Actual	Actual	Actual	Actual	Actual	12 Month	
Line	Description	1/31/2021**	Feb-21	Mar-21	Apr-21	May-21	Jun-21	Jul-21	Aug-21	Sep-21	Oct-21	Nov-21	Dec-21	Jan-22	Total	Attachment/Source
1	Part 1 Costs - Rate Recovery Bonds		6,867	5,126	4,658	4,287	4,043	4,499	5,054	5,039	4,931	3,843	4,013	4,576	56,936	MBP-2, Page 2
2	Part 2 Costs + Yankee Obligations Return		(1,674)	(3,541)	1,600	(1,610)	(1,933)	(2,436)	3,906	(1,314)	5,690	(1,167)	(1,976)	1,155	(3,301)	MBP-2, Page 5, Line 21+23
3	Total Part 1 + Part 2 SCRC Costs	_	5,193	1,585	6,257	2,677	2,109	2,063	8,961	3,725	10,620	2,676	2,036	5,731	53,635	Line 1 + Line 2
4	Net SCRC Revenue (Part 1 and Part 2 only)		5,371	6,971	6,191	5,317	7,025	6,890	5,837	1,632	3,825	3,496	4,133	4,384	61,073	MBP-2, Page 2
5	Monthly (Over)/Under Recovery	_	(178)	(5,386)	66	(2,640)	(4,916)	(4,827)	3,124	2,094	6,796	(820)	(2,097)	1,347	(7,438)	Line 3 - Line 4
6	Beginning Monthly Balance		(2,023)	(2,202)	(7,588)	(7,522)	(10,162)	(15,078)	(19,905)	(16,781)	(14,687)	(7,892)	(8,711)	(10,808)		Prev Mo Line 7
7	Ending Monthly Balance	(2,023)	(2,202)	(7,588)	(7,522)	(10,162)	(15,078)	(19,905)	(16,781)	(14,687)	(7,892)	(8,711)	(10,808)	(9,461)	(9,461)	Line 5 + Line 6
8	Average Monthly Balance		(2,113)	(4,895)	(7,555)	(8,842)	(12,620)	(17,491)	(18,343)	(15,734)	(11,289)	(8,301)	(9,760)	(10,135)		(Line 6 + Line 7) / 2
9	Stipulated Rate of Return %		0.5588%	0.5588%	0.5624%	0.5624%	0.5624%	0.5397%	0.5397%	0.5397%	0.5354%	0.5354%	0.5354%	0.5330%		Stipulated Rate*
10	Monthly Carrying Charge	(992)	(12)	(27)	(42)	(50)	(71)	(94)	(99)	(85)	(60)	(44)	(52)	(54)	(1,684)	Line 8 x Line 9
11	(Over)/Under Recovery plus Carrying Charge	(3,016)	(2,213)	(7,615)	(7,564)	(10,211)	(15,149)	(19,999)	(16,880)	(14,772)	(7,952)	(8,756)	(10,860)	(9,515)	(11,145)	Line 7 + Line 10

^{12 *}Stipulated Rate from DE 14-238 (ROE 8% after tax, equity ratio of 40%, weighted cost of PSNH's non-securitized long-term debt)

^{13 ** 1/31/21} Balance from DE 21-117 6/17/21 filing (Revised)

Docket No. DE 22-039 Dated: 06/23/2022 Attachment MBP-3 Page 1 of 2

Line	Description	Total RGGI Refund	Attachment/Source
1	RGGI Refunds (Over)/Under Recovery @ 1/31/2022	\$ (4,237)	MBP-3, Page 2, Line 13
2 3 4	Updated RGGI Refunds to Customers Updated RGGI Proceeds RGGI Refunds Return on (Over)/Under	\$ (25,665) (29,007) (189)	MBP-3, Page 2, Line 10 MBP-3, Page 2, Line 9 MBP-3, Page 2, Line 16
5 6	RGGI Refunds Current (Over)/Under Recovery RGGI Refunds Total (Over)/Under Recovery	\$ (3,531) \$ (7,768)	Line 4 + Line 3 - Line 2 Line 1 + Line 5
7	Forecasted Retail MWh Sales (August 2022 to January 2023)	3,877,915	MBP-1 Page 1, Line 7
8	Revised RGGI Refund Rate - cents/kWh	(0.200)	(Line 6 / Line 7) * 100
9	Current Approved RGGI Refund Rate - cents/kWh	(0.335)	DE 21-117, ELM-1, Page 1, Line 9 (01/10/2022)
10	Proposed RGGI Refund Rate - cents/kWh	(0.535)	Line 8 + Line 9

PUBLIC SERVICE COMPANY OF NEW HAMPSHIRE D/B/A EVERSOURCE ENERGY AUGUST 1, 2022 STRANDED COST RECOVERY CHARGE RATE SETTING FORECAST FOR THE PERIOD ENDING JANUARY 31, 2023 (\$ in 000's)

RGGI Refund	Balance 1/31/22	Actual Feb-22		Actual Mar-22	Actual Apr-22	Actual May-22	Estimate Jun-22	Estimate Jul-22	Estimate Aug-22	Estimate Sep-22	Estimate Oct-22	Estimate Nov-22	Estimate Dec-22	Estimate Jan-23	12 Month Total	Attachment/Source
Auction Results 1 RGGI Auction Number				55			56			57			58			RGGI auction forecast based on average of
2 Allowances Sold (in 000's)			-	862	-	-	784	-	-	849	-	-	849	-	3,345	MBP-3 and 4, Page 2 actual quarterly auction results RGGI auction forecast based on average of MBP-3 and 4, Page 2 actual quarterly auction
3 Clearing Price 4 Total RGGI Proceeds			- <u>s</u>	13.50 <u>\$</u> 11,640 \$	- <u>s</u>				- <u>\$</u>				12.43 10,555		\$ 43,640	results Line 2 * Line 3
5 RGGI Proceeds Allocation to Eversource 6 RGGI Auction Number 7 All Core EP Programs (First \$1 of RGGI Proceeds)		\$	- S	- S	55 (862) \$	- \$	- \$	56 (784) \$	- \$	- S	57 (849) \$	- S		58 \$ (849)	\$ (3,345)	- Line 2
8 All Utilities (Remaining)		\$	- S	- \$	(10,777) \$	- \$	- \$	(10,107) \$	- \$	- S	(9,705) \$	- S	-	\$ (9,705)	\$ (40,295)	- Line 4 - Line 6
9 Eversource Non-Core Program Share ¹		-	<u> </u>	(112) \$	(7,728) \$	- <u>\$</u>										Line 7 * 71.71% (1)
10 Total RGGI Refund Amount to Customers			94) \$	(2,125) \$	(1,870) \$		(2,112) \$	(2,437) \$	(2,382) \$						\$ (25,665)	
Monthly RGGI Refund Amount (Over)/Under Beginning Monthly Balance			94 \$ 237) \$	2,013 \$ (2,142) \$	(5,858) \$	2,035 \$ (5,987) \$	2,112 \$ (3,952) \$	(4,811) \$ (1,840) \$	2,382 \$ (6,651) \$		(4,963) \$	1,996 \$ (7,208) \$	2,289 (5,212)	\$ (4,656) \$ (2,923)	\$ (3,342)	Line 8 - Line 9 Previous Month Line 12
	\$ (4,237		142) \$	(129) \$	(5,987) \$	(3,952) \$	(1,840) \$	(6,651) \$	(4,269) \$						(7,579)	
 14 Average Monthly Balance 15 Carrying Charge Rate (Prime Rate) 16 Monthly Carrying Charge 	\$ (32)	0.270	90) \$ 98% (9) \$	(1,136) \$ 0.2808% (3) \$	(3,058) \$ 0.2917% (9) \$	(4,970) \$ 0.3283% (16) \$	(2,896) \$ 0.3333% (10) \$	(4,246) \$ 0.3333% (14) \$	(5,460) \$ 0.3333% (18) \$	(3,257) \$ 0.3333% (11) \$	(4,726) \$ 0.3333% (16) \$	(6,210) \$ 0.3333% (21) \$	(4,067) 0.3333% (14)	0.3333%	(189)	(Line 11 + Line 12) / 2 Prime Rate Line 13 x Line 14
17 RGGI Refund Amount (Over)/Under plus Carrying Charge	(4,268)													(7,768)	Line 12 + Line 15

18 RGGI auction results link: https://www.rggi.org/auctions/auction-results
19 (1) For estimating Non-Core RGGI proceeds allocated to Eversource, the most recent DOE auction refund allocation percentage calculation to Eversource is used - Auction No. 55 (March 2022).
20 Eversource Share of RGGI Proceeds

71.71%

Docket No. DE 22-039 Dated: 06/23/2022 Attachment MBP-4 Page 1 of 2

PUBLIC SERVICE COMPANY OF NEW HAMPSHIRE D/B/A EVERSOURCE ENERGY AUGUST 1, 2022 STRANDED COST RECOVERY CHARGE RATE SETTING ACTUAL FOR THE PERIOD ENDED JANUARY 31, 2022 (\$ in 000's)

Line	Description	RG	Total GI Refund	Attachment/Source
1	RGGI Refund (Over)/Under Recovery + Return as of January 31, 2021	\$	(2,061)	MBP-4, Page 2, Line 16
2	RGGI Proceeds 2/1/21-1/31/22	\$	(20,941)	MBP-4, Page 2, Line 8
3	RGGI Refund to Customers 2/1/21-1/31/22	\$	(18,760)	MBP-4, Page 2, Line 9
4	RGGI Refund (Over)/Under Recovery 2/1/21-1/31/22	\$	(2,181)	Line 2 - Line 3
				MBP-4, Page 2, Line 15 excluding
5	Return on (Over)/Under Recovery 2/1/21-1/31/22	\$	(27)	1/31/21 Balance
6	RGGI Refund (Over)/Under Recovery + Return through January 31, 2022	\$	(4,268)	Line 1 + Line 4 + Line 5
7	(Over) recovery means RGGI proceeds refunded to customers was lower than forecast			

Under recovery means RGGI proceeds refunded to customers was higher than forecast

Docket No. DE 22-039 Dated: 06/23/2022 Attachment MBP-4 Page 2 of 2

PUBLIC SERVICE COMPANY OF NEW HAMPSHIRE D/B/A EVERSOURCE ENERGY AUGUST 1, 2022 STRANDED COST RECOVERY CHARGE RATE SETTING ACTUAL FOR THE PERIOD ENDED JANUARY 31, 2022

(\$ in 000's)

	RGGI Refund	Balane 1/31/202		Actual Feb-21	Actual Mar-21		tual r-21	Actual May-21	Actu Jun-		Actual Jul-21	Actual Aug-21		tual 5-21	Act Oct		Actua Nov-2		Actual Dec-21	Ac Jai			Month Total	Attachment/Source
	Auction Results																							
1	RGGI Auction Number				51					52				53					54					
	Allowances Sold (in 000's)			-	898		-	-		811	-	-		811		-	-		941		-		3,461	RGGI auction results/Forecast using latest auction results RGGI auction results/Forecast using latest
3	Clearing Price		\$		\$ 7.60			\$ -				\$ -					\$ -		13.00					auction results
4	Total RGGI Proceeds		\$	-	\$ 6,825	\$	-	\$ -	\$ 6,4	466 \$	-	\$ -	\$ 7	,545	\$	-	\$ -	\$	12,231	\$	-	\$	33,067	Line 2 * Line 3
	RGGI Proceeds Allocation to Eversource RGGI Auction Number						51				52					53					54	=,		
	All Core EE Programs (First \$1 of RGGI Proceeds)		\$		\$ -	\$			\$			\$ -			\$	(811)		\$		\$	(941)		(3,461)	- Line 2
7	All Utilities (Remaining)		\$	-	\$ -	\$	(5,927)	\$ -	\$	- \$	(5,654)	\$ -	\$	-	\$ ((6,733)	\$ -	\$	-	\$ (11,291)	\$	(29,605)	- Line 4 - Line 6
8	Eversource Non-Core Program Share ¹		\$		\$ -	\$	(4,261)	<u>\$ - </u>	\$	\$	(4,065)	<u>\$ -</u>	\$	345	\$ ((4,841)	<u>s</u> -	\$		\$	(8,118)	\$	(20,941)	Line 7 * 71.90% (1)
9	Total RGGI Refund Amount to Customers		\$	(1,257)	\$ (1,258)	\$	(1,099)	\$ (1,158)	\$ (1,4	412) \$	(1,383)	\$ (2,185	5) \$ (1	,716)	\$ (1,660)	\$ (1,68	4) \$	(1,905)	\$	(2,043)	\$	(18,760)	Company Actual/Forecast
10	Monthly RGGI Refund Amount (Over)/Under		\$	1,257	\$ 1,258	\$	(3,162)	\$ 1,158	\$ 1,4	412 \$	(2,682)	\$ 2,185	5 \$ 2	,061	\$ ((3,181)	\$ 1,68	4 \$	1,905	\$	(6,074)			Line 8 - Line 9
11	Beginning Monthly Balance		\$	(2,056)	\$ (799)	\$	459	\$ (2,703)	\$ (1,	546) \$	(134)	\$ (2,816	5) \$	(630)	\$	1,430	\$ (1,75	1) \$	(67)	\$	1,838			Previous Month Line 12
12	Ending Monthly Balance	\$ (2	2,056) \$	(799)	\$ 459	\$	(2,703)	\$ (1,546)	\$ (134) \$	(2,816)	\$ (630) \$ 1	,430	\$ ((1,751)	\$ (6	7) \$	1,838	\$	(4,237)		(4,237)	Line 10 + Line 11
14	Average Monthly Balance Carrying Charge Rate (Prime Rate) Monthly Carrying Charge	\$	\$ (5) <u>\$</u>	(1,428) 0.2708% (4)		0.	2708%	\$ (2,125) 0.2708% \$ (6)	0.270	, .	0.2708%	\$ (1,723 0.27089 \$ (5	6 0.2		\$ 0.2 <u>\$</u>	/	\$ (90 0.2708 <u>\$</u> (. , .	0.2708%		(1,199) 2708% (3)		(32)	(Line 11 + Line 12) / 2 Prime Rate Line 13 x Line 14
16	RGGI Refund Amount (Over)/Under plus Carrying Charge	(2	2,061)																				(4,268)	Line 12 + Line 15

17 RGGI auction results link: https://www.rggi.org/auctions/auction-results

71.90%

19 Eversource Share of RGGI Proceeds
20 ** 1/31/21 Balance from DE 21-117 6/17/21 filing

^{18 (1)} For estimating Non-Core RGGI proceeds allocated to Eversource, the most recent auction refund allocation percentage to Eversource is used - Auction No. 54 (December 2021).

Docket No. DE 22-039 Dated: 06/23/2022 Attachment MBP-5 Page 1 of 2

Line	Description	1	Total Ch. 340	Attachment/Source
1	Ch. 340 (Over)/Under Recovery @ 1/31/2022	<u>\$</u>	(9,815)	MBP-5, Page 2, Line 7
2 3 4 5	Updated Ch. 340 Revenues Updated Ch. 340 Expense Ch. 340 Return on (Over)/Under Recovery Ch. 340 Current (Over)/Under Recovery	\$ 	(4,750) 7,569 (116) 12,204	MBP-5, Page 2, Line 1 MBP-5, Page 2, Line 4 MBP-5, Page 2, Line 10 Line 4 + Line 3 - Line 2
6	Ch. 340 Total (Over)/Under Recovery	\$	2,388	Line 1 + Line 5
7 8	Forecasted Retail MWh Sales (August 2022 to January 2023) Revised Ch. 340 Rate - cents/kWh		3,877,915 0.062	MBP-1 Page 1, Line 7 (Line 6 / Line 7) * 100
9	Current Approved Ch. 340 Rate - cents/kWh		(0.062)	DE 21-117, ELM-1, Page 1, Line 7 (01/10/2022)
10	Proposed Ch. 340 Rate - cents/kWh		_	Line 8 + Line 9

Docket No. DE 22-039 Dated: 06/23/2022 Attachment MBP-5 Page 2 of 2

		В	alance	Actual	Actual	Actual	Actual	Estimate	Estimate	Estimate	Estimate	Estimate	Estimate	Estimate	Estimate	12 Month	
Line	Description	1.	/31/22	Feb-22	Mar-22	Apr-22	May-22	Jun-22	Jul-22	Aug-22	Sep-22	Oct-22	Nov-22	Dec-22	Jan-23	Total	Attachment/Source
1	Ch. 340 Revenues		5	(388)	(393) \$	(346) \$	(377) \$	(391) \$	(451)	\$ (441)	\$ (375) \$	(370)	\$ (369)	\$ (424)	\$ (426)	\$ (4,750)	Company actual/forecast
2	Burgess Operating Year 6 CRF Reduction		\$	- :	- \$	- \$	- \$	- \$	_	s - :	- \$	- :	\$ -	\$ -	\$ -	s -	MBP-1, Page 6, Line 11
3	Total Ch. 340 Above/(Below) Market Energy		5	(1,576)	822 \$	1,076 \$	353 \$	1,496 \$	1,091	\$ 1,144	1,898 \$	1,300	\$ 1,192	\$ 11	\$ (1,238)	\$ 7,569	MBP-1, Page 6, Line 12
4	Total Ch. 340 Expense		S	(1,576)	822 \$	1,076 \$	353 \$	1,496 \$	1,091	\$ 1,144	1,898 \$	1,300	\$ 1,192	\$ 11	\$ (1,238)	\$ 7,569	Line 2 + Line 3
5	Monthly (Over)/Under Recovery		5	(1,189)	1,216 \$	1,423 \$	730 \$	1,886 \$	1,542	\$ 1,585	\$ 2,272 \$	1,670	\$ 1,562	\$ 434	\$ (812)		Line 4 - Line 1
6	Beginning Monthly Balance		5	(9,815)	\$ (11,004) \$	(9,788) \$	(8,366) \$	(7,636) \$	(5,750)	\$ (4,208)	\$ (2,622) \$	(350)	\$ 1,320	\$ 2,882	\$ 3,316		Previous month Line 7
7	Ending Monthly Balance	\$	(9,815) \$	(11,004)	(9,788) \$	(8,366) \$	(7,636) \$	(5,750) \$	(4,208)	\$ (2,622)	\$ (350) \$	1,320	\$ 2,882	\$ 3,316	\$ 2,504	\$ 2,504	Line 5 + Line 6
8	Average Monthly Balance		S	(10,410)	(10,396) \$	(9,077) \$	(8,001) \$	6 (6,693) \$	(4,979)	\$ (3,415)	(1,486) \$	485	\$ 2,101	\$ 3,099	\$ 2,910		(Line 6 + Line 7) / 2
9	Carrying Charge (Stipulated Rate)			0.5330%	0.5330%	0.5330%	0.5330%	0.5330%	0.5330%	0.5330%	0.5330%	0.5330%	0.5330%	0.5330%	0.5330%		Docket No. DE 14-238
10	Monthly Carrying Charge	\$	129 \$	(55)	(55) \$	(48) \$	(43) \$	36) \$	(27)	\$ (18)	(8) \$	3	\$ 11	\$ 17	\$ 16	\$ (116)	Line 8 x Line 9
11	(Over)/Under Recovery plus Carrying Charge	\$	(9,687)													\$ 2,388	Line 7 + Line 10

Docket No. DE 22-039 Dated: 06/23/2022 Attachment MBP-6 Page 1 of 2

Line	Description	(Total Ch. 340	Attachment/Source
1	Ch. 340 (Over)/Under Recovery + Return as of January 31, 2021	\$	(1,512)	MBP-6, Page 2, Line 11
2	Estimated Ch. 340 Costs 2/1/21-1/31/22	\$	12,130	MBP-6, Page 2, Line 4
3	Estimated Ch. 340 Revenues 2/1/21-1/31/22		20,075	MBP-6, Page 2, Line 1
4	Estimated Ch. 340 (Over)/Under Recovery 2/1/21-1/31/22	\$	(7,945)	Line 2 - Line 3
				MBP-6, Page 2, Line 10 excluding 1/31/21
5	Estimated Return on (Over)/Under Recovery 2/1/21-1/31/21	\$	(229)	Balance
6	Ch. 340 (Over)/Under Recovery + Return Estimated through January 31, 2022	\$	(9,687)	Line 1 + Line 4 + Line 5

Docket No. DE 22-039 Dated: 06/23/2022 Attachment MBP-6 Page 2 of 2

		В	alance	Act	ual	Actual	A	Actual	Actu	al	Actua	l	Actual	I	Actual	Actual		Actual	A	ctual	Actual	l	Actual	12 N	Month	
Lin	e Description	1/3	1/2021**	Feb	-21	Mar-21	Α	Apr-21	May-2	21	Jun-21		Jul-21	A	Aug-21	Sep-21		Oct-21	N	ov-21	Dec-21		Jan-22	To	otal	Attachment/Source
1	Ch. 340 Revenues		:	\$	1,689 \$	1,689	\$	1,477	\$ 1	,555 \$	1,	897 \$	1,858	\$	1,935 \$	1,51	9 \$	1,469	\$	1,491 \$	1,6	586 \$	1,809	\$	20,075	Company records
2	Burgess Operating Year 6 CRF Reduction		:	s	- \$	-	\$	- 5	\$	- S		- \$	-	\$	- \$	-	\$	-	\$	- \$		- \$	- :	\$	-	MBP-2, Page 6, Line 11
3	Total Ch. 340 Above/(Below) Market Energy		:	\$	128 \$	1,895	\$	1,762	§ 2	,395 \$	1,0	513 \$	1,767	\$	1,153 \$	1,19	5 \$	1,184	\$	1,492 \$	4	139 \$	(2,892)	\$	12,130	MBP-2, Page 6, Line 10
4	Total Ch. 340 Expense		:	S	128 \$	1,895	\$	1,762	\$ 2	,395 \$	1,0	513 \$	1,767	\$	1,153 \$	1,19	5 \$	1,184	\$	1,492 \$	4	139 \$	(2,892)	ŝ	12,130	Line 2 + Line 3
5	Monthly (Over)/Under Recovery		:	\$	(1,561) \$	205	\$	285 5	\$	839 \$	(2	284) \$	(91)	\$	(781) \$	(32	4) \$	(285)	\$	1 \$	(1,2	248) \$	(4,701)			Line 4 - Line 1
6	Beginning Monthly Balance		:	\$	(1,870) \$	(3,431)	\$	(3,226) 5	\$ (2	,941) \$	(2,	102) \$	(2,386)	\$	(2,477) \$	(3,25	8) \$	(3,582)	\$	(3,867) \$	(3,8	866) \$	(5,114)			Previous month Line 7
7	Ending Monthly Balance	\$	(1,870)	\$	(3,431) \$	(3,226)	\$	(2,941)	\$ (2	,102) \$	(2,	386) \$	(2,477)	\$	(3,258) \$	(3,58	2) \$	(3,867)	\$	(3,866) \$	(5,1	14) \$	(9,815)	\$	(9,815)	Line 5 + Line 6
8	Average Monthly Balance		:	\$	(2,651) \$	(3,328)	\$	(3,083)	\$ (2	,521) \$	(2,	244) \$	(2,431)	\$	(2,867) \$	(3,42	0) \$	(3,724)	\$	(3,866) \$	(4,4	190) \$	(7,465)			(Line 6 + Line 7) / 2
9	Carrying Charge (Stipulated Rate)			0.	5588%	0.5588%		0.5624%	0.56	524%	0.56	24%	0.5397%		0.5397%	0.5397	%	0.5354%		0.5354%	0.535	54%	0.5330%			Docket No. DE 14-238
10	Monthly Carrying Charge	\$	358	\$	(15) \$	(19)	\$	(17)	\$	(14) \$		(13) \$	(13)	\$	(15) \$	(1	8) \$	(20)	\$	(21) \$		(24) \$	(40)	\$	129	Line 8 x Line 9
11	(Over)/Under Recovery plus Carrying Charge	\$	(1,512)																					\$	(9,687)	Line 7 + Line 10

^{12 ** 1/31/21} Balance from DE 21-117 6/17/21 filing (Revised)

Docket No. DE 22-039 Dated: 06/23/2022 Attachment MBP-7 Page 1 of 2

		Total	
Line	Description	Environmental Remediation	Attachment/Source
1	Environmental Remediation (Over)/Under Recovery @ 1/31/2022	<u>\$ (654)</u>	MBP-7, Page 2, Line 7
2 3 4 5	Updated Environmental Remediation Revenues Updated Environmental Remediation Expense Environmental Remediation Return on (Over)/Under Recovery Environmental Remediation Current (Over)/Under Recovery	\$ 3,371 3,083 1,101 \$ 813	MBP-7, Page 2, Line 1 MBP-7, Page 2, Line 4 MBP-7, Page 2, Line 13 Line 4 + Line 3 - Line 2
6	Environmental Remediation Total (Over)/Under Recovery	\$ 159	Line 1 + Line 5
7	Forecasted Retail MWh Sales (August 2022 to January 2023)	3,877,915	MBP-1 Page 1, Line 7
8	Revised Environmental Remediation Rate - cents/kWh	0.004	(Line 6 / Line 7) * 100
9	Current Approved Environmental Remediation Rate - cents/kWh	0.044	DE 21-117, ELM-1, Page 1, Line 11 (01/10/2022)
10	Proposed Environmental Remediation Rate - cents/kWh	0.048	Line 8 + Line 9

PUBLIC SERVICE COMPANY OF NEW HAMPSHIRE D/B/A EVERSOURCE ENERGY AUGUST 1, 2022 STRANDED COST RECOVERY CHARGE RATE SETTING FORECAST FOR THE PERIOD ENDING JANUARY 31, 2023 (S in 000's)

		Ba	lance	Acti	ual	Actua		Actual		Actual	Estimate	Est	imate	Esti	imate	Estimat		Estimate	Es	timate	Estimat	e	Estimate	1	2 Month	
Line	Description	1/3	31/22	Feb-	-22	Mar-2	2	Apr-22	N	May-22	Jun-22	Jı	ıl-22	Au	g-22	Sep-22		Oct-22	N	lov-22	Dec-22		Jan-23		Total	Attachment/Source
1	Environmental Remediation Adder Revenues			\$	275	s :	279 \$	3 246	\$	267	\$ 277	\$	320	\$	313	\$ 2	56 \$	262	\$	262	\$ 3	01 \$	303	\$	3,371	Company actual/forecast
2	Environmental Remediation Amortization - 48 Months		:	\$	254	s :	54 \$	254	\$	254	\$ 254	\$	254	\$	254	S 2	54 \$	254	\$	254	S 2	54 \$	254	. \$	3,046	DE 19-057 Settlement (per footnote (A))
3	Environmental Remediation Ongoing Estimate		:	\$	37 5	S	- §	· -	\$	- :	S -	\$	-	\$	-	S -	\$	-	\$	-	\$ ·	· \$	-	\$	37	Company actual/forecast
4	Total Environmental Remediation Adder		:	\$	291	S :	254 \$	254	\$	254	\$ 254	\$	254	\$	254	\$ 2	54 \$	254	\$	254	\$ 2	.54 \$	254	\$	3,083	Line 2 + Line 3
5	Monthly (Over)/Under Recovery		:	\$	16	s	(25) \$	8	\$	(13)	\$ (24)	\$	(66)	\$	(59)	\$ (12) \$	(8)	\$	(8)	\$	(47) \$	(49	9		Line 4 - Line 1
6	Beginning Monthly (Over)/Under Recovery Balance		:	\$	(654)	\$ (38) \$	(664)	\$	(655)	\$ (669)	\$	(692)	\$	(759)	\$ (8	18) \$	(830)	\$	(838)	\$ (8	47) \$	(893	9)		Previous month Line 7
7	Ending Monthly (Over)/Under Recovery Balance	\$	(654)	\$	(638)	\$ (664) \$	(655)	\$	(669)	\$ (692)	\$	(759)	\$	(818)	\$ (8	30) \$	(838)	\$	(847)	\$ (8	93) \$	(942	.) \$	(942)	Line 5 + Line 6
8	Average (Over)/Under Recovery Balance		:	\$	(646)	\$ (6	551) \$	(660)	\$	(662)	\$ (681)	\$	(726)	\$	(788)	\$ (8	24) \$	(834)	\$	(842)	\$ (8	70) \$	(918	5)		(Line 6 + Line 7) / 2
9	Beginning Unamortized Environmental Remediation Balance		:	\$	9,138	\$ 8,5	884 \$	8,631	\$	8,377	\$ 8,123	\$	7,869	\$	7,615	\$ 7,3	51 \$	7,108	\$	6,854	\$ 6,6	00 \$	6,346	,		Previous month Line 10
10	Ending Unamortized Environmental Remediation Balance	\$	9,138	\$	8,884	\$ 8,0	531 \$	8,377	\$	8,123	\$ 7,869	\$	7,615	\$	7,361	\$ 7,1	08 \$	6,854	\$	6,600	\$ 6,3	46 \$	6,092			Line 9 - Line 2
11	Average Unamortized Environmental Remediation Balance		:	\$	9,011	\$ 8,	758 \$	8,504	\$	8,250	\$ 7,996	\$	7,742	\$	7,488	\$ 7,2	34 \$	6,981	\$	6,727	\$ 6,4	73 \$	6,219	ı		(Line 9 + Line 10) / 2
12	Carrying Charge (Stipulated Rate)			0.5	5330%	0.533	30%	0.5330%	,	0.5330%	0.5330%	().5330%	0	0.5330%	0.533	0%	0.5330%		0.5330%	0.533	0%	0.53309	6		Docket No. DE 14-238
13	Monthly Carrying Charge	\$	662	\$	45 5	S	43 \$	42	\$	40	\$ 39	\$	37	\$	36	\$	34 \$	33	\$	31	S	30 \$	28	3 \$	1,101	(Line 8 + Line 11) x Line 12
14	(Over)/Under Recovery plus Carrying Charge	\$	8																					\$	159	Line 7 + Line 13

15 Stipulated Rate from DE 14-238 (ROE 8% after tax equity ratio 40%, weighted cost of PSNH's non-securitized long-term debt)

(A)	Account 182EL0 Balance @ 1/31/2021	\$ 12,184
	Amortization Recovery Period (# of Years)	4
	Amortization Recovery of 1/31/2021 Balance (Annual)	\$ 3,046
	Amortization Recovery Period (# of Months)	48
	Amortization Recovery of 1/31/2021 Balance (Monthly)	\$ 254

Docket No. DE 22-039 Dated: 06/23/2022 Attachment MBP-8 Page 1 of 2

			Total ronmental	
Line	Description	Ren	nediation	Attachment/Source
1	Environmental Remediation (Over)/Under Recovery + Return as of January 31, 2021	\$	-	MBP-8, Page 2, Line 14
2	Estimated Environmental Remediation Amortization 2/1/21-1/31/22	\$	2,703	MBP-8, Page 2, Line 4
3	Estimated Environmental Remediation Revenues 2/1/21-1/31/22		3,357	MBP-8, Page 2, Line 1
4	Estimated Environmental Remediation (Over)/Under Recovery 2/1/21-1/31/22	\$	(654)	Line 2 - Line 3
				MBP-8, Page 2, Line 13 excluding 1/31/21
5	Estimated Return on (Over)/Under Recovery 2/1/21-1/31/21	\$	662	Balance
6	Environmental Remediation (Over)/Under Recovery + Return Estimated through January 31, 2022	\$	8	Line 1 + Line 4 + Line 5

PUBLIC SERVICE COMPANY OF NEW HAMPSHIRE D/B/A EVERSOURCE ENERGY AUGUST 1, 2022 STRANDED COST RECOVERY CHARGE RATE SETTING ACTUAL FOR THE PERIOD ENDED JANUARY 31, 2022 (\$ in 000's)

		Ba	alance	A	ctual	Act	tual	Actual	1	Actual	Ac	ctual	Act	tual	Act	ual	Act	tual	Actu	al	Acti	ıal	Ac	tual	Act	tual	1	12 Month	
Line	Description	1/3	1/2021	Fe	eb-21	Ma	r-21	Apr-21	N	May-21	Ju	n-21	Jul	l-21	Aug	-21	Sep	-21	Oct-	21	Nov-	-21	De	:-21	Jan	-22		Total	Attachment/Source
1	Environmental Remediation Adder Revenues			\$	311	\$	311	\$ 272	\$	287	\$	349	\$	342	\$	290	S	228 \$	8	220 \$	S	223	\$	253	\$	271	\$	3,357	Company records
2	Environmental Remediation Amortization - 48 Months			\$	254	\$	254	5 254	\$	254	\$	254	\$	254	\$	254	\$	254 \$	8	254 \$	S	254	\$	254	\$	254	\$	3,046	DE 19-057 Settlement (per footnote (A))
3	Environmental Remediation Ongoing Estimate				-		-	(387)	-		-		-		(116)		-		-		17		-		143	\$	(343)	Company records
4	Total Environmental Remediation Adder			\$	254	\$	254	(133) \$	254	\$	254	\$	254	\$	138	\$	254 \$	8	254 \$	S	271	\$	254	\$	396	\$	2,703	Line 2 + Line 3
5	Monthly (Over)/Under Recovery			\$	(57)	\$	(57)	(405	\$ ((33)	\$	(96)	\$	(88)	\$	(152)	S	26 \$	8	34 \$	S	48	\$	1	\$	125			Line 4 - Line 1
6	Beginning Monthly (Over)/Under Recovery Balance			\$	_	\$	(57)	\$ (115) \$	(520)	\$	(553)	\$	(648)	\$	(737)	\$	(889) \$	8 (862) \$	S	(828)	\$	(781)	\$	(779)			Previous month Line 7
7	Ending Monthly (Over)/Under Recovery Balance	\$	-	\$	(57)	\$	(115)	5 (520) \$	(553)	\$	(648)	\$	(737)	\$	(889)	S	(862) \$	8 (828) \$	5	(781)	\$	(779)	\$	(654)	\$	(654)	Line 5 + Line 6
8	Average (Over)/Under Recovery Balance			\$	(29)	\$	(86)	(317) \$	(536)	\$	(600)	\$	(692)	\$	(813)	S	(875) \$	8 (845) \$	S	(805)	\$	(780)	\$	(717)			(Line 6 + Line 7) / 2
9	Beginning Unamortized Environmental Remediation Balance			\$	12,184	\$ 1	1,931	11,677	\$	11,423	\$ 1	11,169	\$ 10	0,915	\$ 10	0,661	\$ 10	0,407 \$	\$ 10.	154 \$	3	9,900	\$ 9	,646	\$	9,392			Previous month Line 10
	Ending Unamortized Environmental Remediation Balance	\$	12,184	\$	11,931	\$ 1	1,677	11,423	\$	11,169	\$ 1	10,915	\$ 10	0,661	\$ 10),407	\$ 10	0,154 \$	9,	900 \$	5 9	9,646	\$ 9	,392	\$	9,138			Line 9 - Line 2
11	Average Unamortized Environmental Remediation Balance			\$	12,057	\$ 1	1,804	11,550	\$	11,296	\$ 1	11,042	\$ 10	0,788	\$ 10),534	\$ 10	0,281 \$	\$ 10,	027 \$	S :	9,773	\$ 9	,519	\$	9,265			(Line 9 + Line 10) / 2
	Carrying Charge (Stipulated Rate)			0	.5588%	0.5	588%	0.5624%		0.5624%	0.	5624%	0.5	397%	0.5	397%	0.5	397%	0.53		0.5	354%		354%	0.5	330%			Docket No. DE 14-238
13	Monthly Carrying Charge	\$	-	\$	67	\$	65	63	\$	61	\$	59	\$	54	\$	52	\$	51 \$	5	49 \$	5	48	\$	47	\$	46	\$	662	(Line 8 + Line 11) x Line 12
14	(Over)/Under Recovery plus Carrying Charge	\$	-																								\$	8	Line 7 + Line 13

Stipulated Rate from DE 14-238 (ROE 8% after tax equity ratio 40%, weighted cost of PSNH's non-securitized long-term debt)
 1/31/21 Balance from DE 21-117 6/17/21 filing

(A) Account 182EL0 Balance @ 1/31/2021	\$	12,184
Amortization Recovery Period (# of Years)		4
Amortization Recovery of 1/31/2021 Balance (Annua	1) \$	3,046
Amortization Recovery Period (# of Months)		48
Amortization Recovery of 1/31/2021 Balance (Month	ly) \$	254

Docket No. DE 22-039 Dated: 06/23/2022 Attachment MBP-9 Page 1 of 2

			Total	
Line	Description	Ne	t Metering	Attachment/Source
1	Net Metering (Over)/Under Recovery @ 1/31/2022	\$	629	MBP-9, Page 2, Line 1
2	Updated Net Metering Revenues	\$	8,964	MBP-9, Page 2, Line 1
3	Updated Net Metering Expense		12,040	MBP-9, Page 2, Line 4
4	Net Metering Return on (Over)/Under Recovery		391	MBP-9, Page 2, Line 10
5	Net Metering Current (Over)/Under Recovery	\$	3,467	Line 4 + Line 3 - Line 2
6	Net Metering Total (Over)/Under Recovery	\$	4,096	Line 1 + Line 5
7	Forecasted Retail MWh Sales (August 2022 to January 2023)		3,877,915	MBP-1 Page 1, Line 7
8	Revised Net Metering Rate - cents/kWh		0.106	(Line 6 / Line 7) * 100
9	Current Approved Net Metering Rate - cents/kWh		0.117	DE 21-117, ELM-1, Page 1, Line 13 (01/10/2022)
10	Proposed Net Metering Rate - cents/kWh		0.223	Line 8 + Line 9

		Bal	ance	Ac	tual	A	Actual	Actual	A	Actual	Es	timate	E	stimate	E	stimate	E	stimate	Es	stimate	E	stimate	Es	stimate	Es	timate	12	2 Month	
Line	Description	1/3	1/22	Fel	b-22	N	Aar-22	Apr-22	N	Iay-22	J	un-22	J	Jul-22	A	Aug-22	5	Sep-22	C	Oct-22	N	Nov-22	П	ec-22	Ja	an-23		Total	Attachment/Source
1	Net Metering Adder Revenues			\$	731	\$	742	\$ 653	\$	711	\$	738	\$	851	\$	832	\$	707	\$	697	\$	697	\$	799	\$	804	\$	8,964	Company actual/forecast
2	Net Metering Expense			\$	1,013	\$	1,825	\$ 2,840	\$	2,364	\$	1,003	\$	1,003	\$	1,003	\$	1,003	\$	1,003	\$	1,003	\$	1,003	\$	1,003	\$	16,064	Company actual/forecast
3	Net Metering Market Revenues			\$	494	\$	521	\$ 455	\$	548	\$	175	\$	171	\$	150	\$	108	\$	143	\$	267	\$	450	\$	541	\$	4,024	Company actual/forecast
4	Total Net Metering Cost to be recovered			\$	519	\$	1,303	\$ 2,386	\$	1,816	\$	827	\$	832	\$	853	\$	894	\$	860	\$	736	\$	552	\$	461	\$	12,040	Line 2 - Line 3
5	Monthly (Over)/Under Recovery			\$	(213)	\$	561	\$ 1,732	\$	1,105	\$	90	\$	(19)	\$	21	\$	187	\$	162	\$	38	\$	(247)	\$	(343)			Line 4 - Line 1
6	Beginning Monthly Balance			\$	629	\$	416	\$ 977	\$	2,710	\$	3,815	\$	3,905	\$	3,886	\$	3,907	\$	4,095	\$	4,257	\$	4,295	\$	4,048			Previous month Line 7
7	Ending Monthly Balance	\$	629	\$	416	\$	977	\$ 2,710	\$	3,815	\$	3,905	\$	3,886	\$	3,907	\$	4,095	\$	4,257	\$	4,295	\$	4,048	\$	3,705	\$	3,705	Line 5 + Line 6
8	Average Monthly Balance			\$	523	\$	697	\$ 1,844	\$	3,263	\$	3,860	\$	3,895	\$	3,896	\$	4,001	\$	4,176	\$	4,276	\$	4,172	\$	3,877			(Line 6 + Line 7) / 2
9	Carrying Charge (Prime Rate)			0.	2708%	,	0.2808%	0.2917%		0.3283%	(0.3333%		0.3333%		0.3333%		0.3333%	(0.3333%		0.3333%		0.3333%	C).3333%			Prime Rate
10	Monthly Carrying Charge	\$	264	\$	1	\$	2	\$ 5	\$	11	\$	13	\$	13	\$	13	\$	13	\$	14	\$	14	\$	14	\$	13	\$	391	Line 8 x Line 9
11	(Over)/Under Recovery plus Carrying Charge	\$	893																								\$	4,096	Line 7 + Line 10

Docket No. DE 22-039 Dated: 06/23/2022 Attachment MBP-10 Page 1 of 2

PUBLIC SERVICE COMPANY OF NEW HAMPSHIRE D/B/A EVERSOURCE ENERGY AUGUST 1, 2022 STRANDED COST RECOVERY CHARGE RATE SETTING ACTUAL FOR THE PERIOD ENDED JANUARY 31, 2022 (\$ in 000's)

Line	Description	Net	Total Metering	Attachment/Source
1	Net Metering (Over)/Under Recovery + Return as of January 31, 2021	\$	8,379	MBP-10, Page 2, Line 11
2	Estimated Net Metering Costs 2/1/21-1/31/22	\$	9,568	MBP-10, Page 2, Line 4
3	Estimated Net Metering Revenues 2/1/21-1/31/22		17,211	MBP-10, Page 2, Line 1
4	Estimated Net Metering (Over)/Under Recovery 2/1/21-1/31/22	\$	(7,643)	Line 2 - Line 3
				MBP-10, Page 2, Line 13 excluding 1/31/21
5	Estimated Return on (Over)/Under Recovery 2/1/21-1/31/21	\$	158	Balance
6	Net Metering (Over)/Under Recovery + Return Estimated through January 31, 2022	\$	893	Line 1 + Line 4 + Line 5

PUBLIC SERVICE COMPANY OF NEW HAMPSHIRE D/B/A EVERSOURCE ENERGY AUGUST 1, 2022 STRANDED COST RECOVERY CHARGE RATE SETTING ACTUAL FOR THE PERIOD ENDED JANUARY 31, 2022 (\$ in 000's)

		Bala	nce	Actual		Actual	Actual	Actual	Actual		Actual	Actua	ıl	Actual	Actual	Actual	Actual		Actual	12 N	Month	
Line	Description	1/31/2	021**	Feb-21		Mar-21	Apr-21	May-21	Jun-21		Jul-21	Aug-2	1	Sep-21	Oct-21	Nov-21	Dec-21		Jan-22	Te	otal	Attachment/Source
1	Net Metering Adder Revenues		\$	1,340	\$	1,340	\$ 1,172 \$	1,234 \$	1,505	\$	1,474	3 1,	,786 \$	1,402	\$ 1,356	\$ 1,376	3 1,5	57 \$	1,670	\$	17,211	Company records
2	Net Metering Expense		\$	673	\$	809	\$ 1,287 \$	1,103 \$	909	\$	918	5 1,	369 \$	1,388	\$ 955	\$ 1,072 5	5 1,1	77 \$	555	\$	12,216	Company records
3	Net Metering Market Revenues		\$	243	\$	199	\$ 146 \$	153 \$	116	\$	194 5	3	236 \$	217	\$ 210	\$ 292 5	3 2	97 \$	345	\$	2,648	Company records
4	Total Net Metering Cost to be recovered		\$	430	\$	610	\$ 1,140 \$	950 \$	793	\$	724 5	5 1,	,133 \$	1,172	\$ 745	\$ 780 5	8	81 \$	3 210	\$	9,568	Line 2 - Line 3
5	Monthly (Over)/Under Recovery		\$	(910)) \$	(730)	\$ (31) \$	(284) \$	(711) \$	(750) 5	5 ((653) \$	(230)	\$ (612)	\$ (597)	6 (6	76) \$	(1,460)			Line 4 - Line 1
6	Beginning Monthly Balance		\$	8,272	\$	7,363	\$ 6,633 \$	6,602 \$	6,318	\$	5,607	3 4,	,857 \$	4,204	\$ 3,973	\$ 3,362 5	3 2,7	65 \$	2,089			Previous month Line 7
7	Ending Monthly Balance	\$	8,272 \$	7,363	\$	6,633	\$ 6,602 \$	6,318 \$	5,607	\$	4,857	5 4,	,204 \$	3,973	\$ 3,362	\$ 2,765	3 2,0	89 \$	629	\$	629	Line 5 + Line 6
8	Average Monthly Balance		\$	7,818	\$	6,998	\$ 6,617 \$	6,460 \$	5,962	\$	5,232	3 4,	530 \$	4,089	\$ 3,668	\$ 3,063 5	3 2,4	27 \$	1,359			(Line 6 + Line 7) / 2
9	Carrying Charge (Prime Rate)			0.2708%	Ó	0.2708%	0.2708%	0.2708%	0.2708%	6	0.2708%	0.27	08%	0.2708%	0.2708%	0.2708%	0.270	8%	0.2708%			Prime Rate
10	Monthly Carrying Charge	\$	106 \$	21	\$	19	\$ 18 \$	17 \$	16	\$	14 5	5	12 \$	11	\$ 10	\$ 8 5	3	7 \$	\$ 4	\$	264	Line 8 x Line 9
11	(Over)/Under Recovery plus Carrying Charge	\$	8,379																	\$	893	Line 7 + Line 10

^{12 **1/31/21} Balance from DE 21-117 6/17/21 filing

PUBLIC SERVICE COMPANY OF NEW HAMPSHIRE D/B/A EVERSOURCE ENERGY FEBRUARY 1, 2022 STRANDED COST RECOVERY CHARGE RATE SETTING FORECAST FOR THE PERIOD ENDING JANUARY 31, 2023 (8 in 000's)

Line	SCRC Part 2 (Ongoing Costs) Description	Actual Feb-22	Actual Mar-22	Actual Apr-22	Actual May-22	Estimate Jun-22	Estimate Jul-22	Estimate Aug-22	Estimate Sep-22	Estimate Oct-22	Estimate Nov-22	Estimate Dec-22	Estimate Jan-23	12 Month Total	Attachment/Source
1	Ongoing Costs Non-Wood IPP Ongoing costs:														
2	IPP Cost - Energy	282	138	160	283	245	230	192	150	186	361	591	597	3,414	Company actual/forecast
3	less: IPP at Market - Energy	281	219	213	340	256	241	200	157	194	377	615	613	3,707	Company actual/forecast
4	IPP Cost - Energy (net)	1	(82)	(53)	(56)	(11)	(10)	(8)	(7)	(9)	(16)	(25)	(17)	(293)	Line 2 - Line 3
5	IPP Cost - Capacity	24	24	24	24	26	26	26	26	35	35	35	27	333	Company actual/forecast
6	less: IPP at Market - Capacity	31	31	31	31	27	27	27	27	37	37	37	28	372	Company actual/forecast
7	IPP Cost - Capacity (net)	(7)	(7)	(7)	(7)	(1)	(1)	(1)	(1)	(2)	(2)	(2)	(1)	(38)	Line 5 - Line 6
8	ISO-NE Energy Costs Allocated to Non-Wood IPPs	(176)	(2)	(19)	(2)	0	0	0	0	0	0	0	0	(199)	Company actual/forecast
9	IPP Cost - Energy + Capacity	130	160	165	306	271	256	218	176	221	396	626	623	3,548	Line 2 + Line 5 + Line 8
10	less: IPP at Market - Energy + Capacity	313	251	244	371	283	268	227	184	231	414	652	641	4,079	Line 3 + Line 6
11	Above/(Below) Market IPP - Energy + Capacity	(183)	(91)	(79)	(65)	(12)	(11)	(9)	(8)	(10)	(18)	(26)	(17)	(531)	Line 8 - Line 9
12	Burgess Above/(Below) Market Cost	(528)	64	2,614	11	69	7,228	69	69	6,515	69	78	5,912	22,170	ELM-1, Page 6, Line 19
13	Lempster Above/(Below) Market Cost	(19)	(42)	(43)	55	40	91	8	49	129	(30)	(42)	(11)	184	ELM-1, Page 6, Line 31
14	Energy Service REC Revenues Transfer	(1,477)	(1,286)	(1,162)	(1,096)	(1,107)	(1,375)	(1,368)	(1,092)	(1,073)	(1,151)	(1,399)	(1,429)	(15,013)	ELM-1, Page 6, Line 36
15	REC Sales Proceeds/RPS True Up	(597)	(1,133)	2	(1,094)	(183)	(168)	(168)	(198)	(228)	(239)	(245)	(200)	(4,451)	ELM-1, Page 6, Line 37 + Line 38
16	ISO-NE/Other Costs	(457)	6	941	(471)	2	2	2	2	2	2	2	2	36	Company actual/forecast
17	Residual Generation O&M	(976)	(921)	(922)	(927)	(615)	(615)	(615)	(615)	(615)	(615)	(615)	(615)	(8,667)	Company actual/forecast
18	NEIL credits	0	(949)	0	0	0	0	0	0	0	0	0	0	(949)	Company actual/forecast
19	Excess Deferred Income Taxes (EDIT)	(514)	(514)	(514)	(514)	(514)	(514)	(514)	(514)	(514)	(514)	(514)	(514)	(6,167)	Company actual/forecast
20	Generation Divestiture Costs not Securitized	0	0	0	0	0	0	0	0	0	0	0	0	-	DE 20-005 Settlement recovery completed 1/31/22
21	Total Part 2 Costs	\$ (4,750)	\$ (4,865)	\$ 838	\$ (4,101)	\$ (2,321)	\$ 4,638	\$ (2,596)	\$ (2,308) \$	4,206 \$	(2,496) 5	(2,762) \$	3,128	(13,388)	Sum of Lines 10, 11, 12, 13, 14, 15, 16, 17, 18, 19
	Ongoing Costs - Return														
22 23	Return on Yankee Decommissioning Obligations, net of deferred taxes	(2)	(2)	(2)	(2)	(2)	(2)	(2)	(2)	(2)	(2)	(2)	(2)	(27)	Company actual/forecast
24	Return on SCRC deferred balance	(62)	(77)	(74)	(76)	(88)	(77)	(64)	(66)	(51)	(40)	(48)	(40)	(765)	ELM-1, Page 7, Line 10
25	Total Part 2 Return	\$ (64)	\$ (79)	\$ (77)	\$ (79)	\$ (91)	\$ (79)	\$ (67)	\$ (69) \$	5 (54) \$	S (42) S	(50) \$	(42)	\$ (792)	Line 22 + Line 23
26	Total Part 2 Ongoing Costs and Return	\$ (4,815)	\$ (4,945)	\$ 762	\$ (4,180)	\$ (2,411)	\$ 4,559	\$ (2,662)	\$ (2,376) \$	4,152 \$	(2,538) \$	(2,812) \$	3,085	(14,180)	Line 20 + Line 25

PUBLIC SERVICE COMPANY OF NEW HAMPSHIRE D/B/A EVERSOURCE ENERGY FEBRUARY 1, 2022 STRANDED COST RECOVERY CHARGE RATE SETTING FORECAST FOR THE PERIOD ENDING JANUARY 31, 2023 (S in 000°s)

						DE 21	-117 Attachmen	t FLM-1 Page	5 (01/10/2022)						
	SCRC Part 2 (Ongoing Costs)	Estimate	Estimate	Estimate	Estimate	Estimate	Estimate	Estimate	Estimate	Estimate	Estimate	Estimate	Estimate	12 Month	
Line	Description	Feb-22	Mar-22	Apr-22	May-22	Jun-22	Jul-22	Aug-22	Sep-22	Oct-22	Nov-22	Dec-22	Jan-23	Total	Attachment/Source
	Ongoing Costs														
1	Non-Wood IPP Ongoing costs:														
2	IPP Cost - Energy	879	646	431	313	245	230	192	150	186	361	591	597	4,820	Company forecast
3	less: IPP at Market - Energy	921	673	450	326	256	241	200	157	194	377	615	613	5,024	Company forecast
4	IPP Cost - Energy (net)	(42)	(27)	(19)	(14)	(11)	(10)	(8)	(7)	(9)	(16)	(25)	(17)	(205)	Line 2 - Line 3
5	IPP Cost - Capacity	43	43	43	43	26	26	26	26	35	35	35	27	410	Company forecast
6	less: IPP at Market - Capacity	46	46	46	46	27	27	27	27	37	37	37	28	429	Company forecast
7	IPP Cost - Capacity (net)	(2)	(2)	(2)	(2)	(1)	(1)	(1)	(1)	(2)	(2)	(2)	(1)	(19)	Line 5 - Line 6
8	ISO-NE Energy Costs Allocated to Non-Wood IPPs	-	-	-	-	-	-	-	-	-	-	-	-	-	Line 2 + Line 5 + Line 8
9	IPP Cost - Energy + Capacity	923	689	474	356	271	256	218	176	221	396	626	623	5,229	Line 2 + Line 5 + Line 8
10	less: IPP at Market - Energy + Capacity	967	718	496	372	283	268	227	184	231	414	652	641	5,453	Line 3 + Line 6
11	Above/(Below) Market IPP - Energy + Capacity	(44)	(29)	(21)	(16)	(12)	(11)	(9)	(8)	(10)	(18)	(26)	(17)	(224)	Line 8 - Line 9
12	Burgess Above/(Below) Market Cost	14	14	2,445	14	69	7,228	69	69	6,515	69	78	6,085	22,669	ELM-1, Page 6, Line 19
13	Lempster Above/(Below) Market Cost	(97)	(70)	88	66	40	91	8	49	129	(30)	(42)	(11)	221	ELM-1, Page 6, Line 31
14	Energy Service REC Revenues Transfer	(1,166)	(1,136)	(976)	(975)	(1,107)	(1,375)	(1,343)	(1,071)	(1,026)	(1,102)	(1,354)	(1,214)	(13,844)	ELM-1, Page 6, Line 36
15	REC Sales Proceeds/RPS True Up	(214)	(250)	(234)	(211)	(183)	(168)	(168)	(198)	(228)	(239)	(245)	(200)	(2,538)	ELM-1, Page 6, Line 37 + Line 38
16	ISO-NE/Other Costs	2	2	2	2	2	2	2	2	2	2	2	2	25	Company forecast
17	Residual Generation O&M	(615)	(615)	(615)	(615)	(615)	(615)	(615)	(615)	(615)	(615)	(615)	(615)	(7,382)	Company forecast
18	NEIL credits	-	(633)	-	-	-	-	-	-	-	-	-	-	(633)	Company forecast
19	Excess Deferred Income Taxes (EDIT)	(490)	(490)	(490)	(490)	(490)	(490)	(490)	(490)	(490)	(490)	(490)	(490)	(5,885)	Company forecast
20	Generation Divestiture Costs not Securitized	-	-	-	-	-	-	-	-	-	-	-	-	-	DE 20-005 Settlement recovery completed 1/31/22
21	Total Part 2 Costs	\$ (2,611)	\$ (3,206)	\$ 198 5	\$ (2,226) \$	3 (2,297)	\$ 4,662 \$	3 (2,546)	(2,263)	\$ 4,276	\$ (2,423)	\$ (2,692) \$	3,539	\$ (7,591)	Sum of Lines 10, 11, 12, 13, 14, 15, 16, 17, 18, 19
	Ongoing Costs - Return														
22 23	Return on Yankee Decommissioning Obligations, net of deferred taxes	(2)	(2)	(2)	(2)	(2)	(2)	(2)	(2)	(2)	(2)	(2)	(2)	(28)	Company forecast
24	Return on SCRC deferred balance	(43)	(51)	(50)	(48)	(54)	(43)	(30)	(32)	(16)	(4)	(12)	(3)	(387)	ELM-1, Page 7, Line 10
25	Total Part 2 Return	\$ (45)	\$ (54)	\$ (53) \$	\$ (50) \$	(56)	\$ (45) \$	33)	(34) 5	\$ (19)	\$ (7)	\$ (14) \$	(5)	\$ (415)	Line 22 + Line 23
26	Total Part 2 Ongoing Costs and Return	\$ (2,656)	\$ (3,260)	\$ 145 5	\$ (2,275) \$	(2,354)	\$ 4,616 \$	(2,579)	(2,297)	\$ 4,257	\$ (2,430)	\$ (2,707) \$	3,533	\$ (8,006)	Line 20 + Line 25

PUBLIC SERVICE COMPANY OF NEW HAMPSHIRE D/B/A EVERSOURCE ENERGY FEBRUARY 1, 2022 STRANDED COST RECOVERY CHARGE RATE SETTING RECONCILIATION - ACTUAL VS. FORECAST FOR THE PERIOD ENDING JANUARY 31, 2023 (8 in 000's)

Line	SCRC Part 2 (Ongoing Costs) Description	Actual Feb-22	Actual Mar-22	Actual Apr-22	Actual May-22	Estimate Jun-22	Estimate Jul-22	Estimate Aug-22	Estimate Sep-22	Estimate Oct-22	Estimate Nov-22	Estimate Dec-22	Estimate Jan-23	12 Month Total	Attachment/Source
	Ongoing Costs														<u>.</u>
1	Non-Wood IPP Ongoing costs:														
2	IPP Cost - Energy	(597)	(508)	(271)	(29)	-	-	-	-	-	-	-	-	(1,406)	Page 1, Line 2 - Page 2, Line 2
3	less: IPP at Market - Energy	(640)	(453)	(237)	13	-	-	-	-	-	_	_	-	(1,317)	Page 1, Line 3 - Page 2, Line 3
4	IPP Cost - Energy (net)	43	(55)	(34)	(43)	-	-	-	-	-	-	-	-	(89)	Line 2 - Line 3
5	IPP Cost - Capacity	(19)	(19)	(19)	(19)	-	-	-	_	-	-	_	-	(76)	Page 1, Line 5 - Page 2, Line 5
6	less: IPP at Market - Capacity	(14)	(14)	(14)	(14)	-	-	-	-	-	-	-	-	(57)	Page 1, Line 6 - Page 2, Line 6
7	IPP Cost - Capacity (net)	(5)	(5)	(5)	(5)	-	-	-	-	-	-	-	-	(19)	Line 5 - Line 6
8	ISO-NE Energy Costs Allocated to Non-Wood IPPs	(176)	(2)	(19)	(2)	-	-	-	-	-	-	-	-	(199)	Page 1, Line 8 - Page 2, Line 8
9	IPP Cost - Energy + Capacity	(793)	(530)	(309)	(50)	_	_	_	-	_	-	-	-	(1,681)	Line 2 + Line 5 + Line 8
10	less: IPP at Market - Energy + Capacity	(654)	(468)	(251)	(1)	_	_	_	-	_	_	_	_	(1,374)	Line 3 + Line 6
11	Above/(Below) Market IPP - Energy + Capacity	(139)	(62)	(57)	(49)	-	-	-	-	-	-	-	-	(307)	Line 9 - Line 10
12	Burgess Above/(Below) Market Cost	(542)	50	169	(3)	-	-	-	-	-	-	-	(173)	(499)	Page 1, Line 12 - Page 2, Line 12
13	Lempster Above/(Below) Market Cost	78	27	(131)	(11)	-	-	-	-	-	-	-	-	(36)	Page 1, Line 13 - Page 2, Line 13
14	Energy Service REC Revenues Transfer	(311)	(150)	(186)	(121)	-	-	(26)	(21)	(47)	(49)	(46)	(215)	(1,169)	Page 1, Line 14 - Page 2, Line 14
15	REC Sales Proceeds/RPS True Up	(383)	(883)	236	(883)	-	-	-	-	-	-	-	-	(1,913)	Page 1, Line 15 - Page 2, Line 15
16	ISO-NE/Other Costs	(459)	4	939	(473)	-	-	-	-	-	-	-	-	11	Page 1, Line 16 - Page 2, Line 16
17	Residual Generation O&M	(361)	(305)	(306)	(312)	-	-	-	-	-	-	-	-	(1,285)	Page 1, Line 17 - Page 2, Line 17
18	NEIL credits	-	(315)	-	-	-	-	-	-	-	-	-	-	(315)	Page 1, Line 18 - Page 2, Line 18
19	Excess Deferred Income Taxes (EDIT)	(24)	(24)	(24)	(24)	(24)	(24)	(24)	(24)	(24)	(24)	(24)	(24)	(283)	Page 1, Line 19 - Page 2, Line 19
20	Generation Divestiture Costs not Securitized	-	-	-	-	-	-	-	-	-	-	-	-	-	Page 1, Line 20 - Page 2, Line 20
21	Total Part 2 Costs	\$ (2,140)	\$ (1,659)	\$ 640	\$ (1,876)	\$ (24)	\$ (24)	\$ (49)	\$ (45)	\$ (70)	\$ (72)	\$ (69)	\$ (411)	\$ (5,797)	Sum of Lines 11, 12, 13, 14, 15, 16, 17, 18, 19, 20
	Ongoing Costs - Return														
22	Return on Yankee Decommissioning														
23	Obligations, net of deferred taxes	0	0	0	0	0	0	0	0	0	0	0	0	1	Page 1, Line 23 - Page 2, Line 23
24	Return on SCRC deferred balance	(19)	(26)	(24)	(29)	(34)	(34)	(34)	(35)	(35)	(35)	(36)	(37)	(378)	Page 1, Line 24 - Page 2, Line 24
25	Total Part 2 Return	\$ (19)	\$ (26)	\$ (24)	\$ (29)	\$ (34)	\$ (34)	\$ (34)	\$ (34)	\$ (35)	\$ (35)	\$ (36)	\$ (37)	\$ (377)	Line 23 + Line 24
26	Total Part 2 Ongoing Costs and Return	\$ (2,158)	\$ (1,685)	\$ 617	\$ (1,905)	\$ (58)	\$ (58)	\$ (84)	\$ (79)	\$ (105)	\$ (108)	\$ (105)	\$ (448)	\$ (6,174)	Line 21 + Line 25

PUBLIC SERVICE COMPANY OF NEW HAMPSHIRE D/B/A EVERSOURCE ENERGY AUGUST 1, 2022 STRANDED COST RECOVERY CHARGE RATE SETTING ACTUAL FOR THE PERIOD ENDED JANUARY 31, 2022 (\$\(\text{in 000's} \)

Line	SCRC Part 2 (Ongoing Costs) Description	Actual Feb-21	Actual Mar-21	Actual Apr-21	Actual May-21	Actual Jun-21		Actual Aug-21	Actual Sep-21	Actual Oct-21	Actual Nov-21	Actual Dec-21	Actual Jan-22	12 Month Total	Attachment/Source
1	Ongoing Costs Non-Wood IPP Ongoing costs:														
2	IPP Cost - Energy	208	93	136	118	158	170	220	250	270	232	233	517	2,605	Company records
3	less: IPP at Market - Energy	224	113	128	125	164	201	251	315	303	229	277	294	2,623	Company records
4	IPP Cost - Energy (net)	(16)	(20)	8	(7)	(5)	(31)	(31)	(65)	(33)	3	(44)	223	(18)	Line 2 - Line 3
5	IPP Cost - Capacity	27	27	27	27	25	25	25	25	23	23	23	24	302	Company records
6	less: IPP at Market - Capacity	34	38	35	35	35	20	28	28	28	35	31	31	379	Company records
7	IPP Cost - Capacity (net)	(7)	(11)	(8)	(8)	(10)	5	(3)	(3)	(4)	(12)	(8)	(7)	(77)	Line 5 - Line 6
8	ISO-NE Energy Costs Allocated to Non-Wood IPPs	(40)	(2)	(33)	(7)	(9)	0	(16)	105	(8)	(63)	(31)	(341)	(445)	Company records
9	IPP Cost - Energy + Capacity + ISO-NE	195	118	130	139	174	195	229	379	285	192	226	200	2,462	Line 2 + Line 5 + Line 8
10	less: IPP at Market - Energy + Capacity	258	151	163	160	199	221	278	342	331	264	308	326	3,002	Line 3 + Line 6
11	Above/(Below) Market IPP - Energy + Capacity + ISO-NE	(63)	(34)	(33)	(21)	(25)	(26)	(50)	37	(45)	(72)	(83)	(125)	(539)	Line 9 - Line 10
12	Burgess Above/(Below) Market Cost	(395)	(34)	2,660	(22)	(18)	69	7,727	27	7,244	164	(491)	3,651	20,581	MBP-2, Page 6, Line 19
13	Lempster Above/(Below) Market Cost	(34)	111	147	120	113	182	8	18	147	(37)	(39)	(96)	639	MBP-2, Page 6, Line 31
14	Energy Service Class I REC Revenues Transfer	(1,064)	(1,196)	(1,047)	(718)	(1,064)	(1,248)	(1,261)	(1,304)	(960)	(978)	(1,225)	(1,419)	(13,483)	MBP-2, Page 6, Line 36
15	REC Sales Proceeds/RPS True Up	(21)	(1,700)	0	(889)	(986)	2	(15)	-	2	(10)	-	1	(3,616)	MBP-2, Page 6, Line 37 + Line 38
16	ISO-NE/Other Costs	38	32	(5)	5	3	8	5	5	7	2	2	(215)	(113)	Company records
17	Residual Generation O&M	(642)	(595)	(631)	(592)	(464)	(1,931)	(3,015)	(605)	(1,211)	(744)	(813)	(1,149)	(12,392)	Company records
18	NEIL credit	-	(633)	-	-	-	-	-	-	-	-	-	-	(633)	Company records
19	Excess Deferred Income Taxes (EDIT)	(490)	(490)	(490)	(490)	(490)	(490)	(490)	(490)	(490)	(490)	(326)	(490)	(5,720)	Company records
20	Generation Divestiture Costs not Securitized	1,001	1,001	1,001	1,001	1,001	1,001	1,001	1,001	1,001	1,001	1,001	1,001	12,007	DE 20-005 Settlement, Attachment 1, Page 1
21	Total Part 2 Costs	\$ (1,671)	\$ (3,539)	\$ 1,602	\$ (1,607) \$	\$ (1,931) \$	(2,434) \$	3,909	\$ (1,311)	\$ 5,692	\$ (1,165)	\$ (1,974)	\$ 1,158 \$	(3,272)	Sum of Lines 11, 12, 13, 14, 15, 16, 17, 18, 19, 20
	Ongoing Costs - Return														
22 23	Return on Yankee Decommissioning Obligations, net of deferred taxes	(2)	(2)	(2)	(3)	(2)	(2)	(2)	(2)	(2)	(2)	(2)	(2)	(29)	Company records
24	Return on SCRC deferred balance	(12)	(27)	(42)	(50)	(71)	(94)	(99)	(85)	(60)	(44)	(52)	(54)	(692)	MBP-2, Page 7, Line 10
25	Total Part 2 Return	\$ (14)	\$ (30)	\$ (45)	\$ (52) 5	\$ (73) \$	(97) \$	(101)	\$ (87)	\$ (63)	\$ (47)	\$ (55)	\$ (56) \$	(721)	Line 23 + Line 24
26	Total Part 2 Ongoing Costs and Return	\$ (1,686)	\$ (3,569)	\$ 1,557	\$ (1,659) 5	\$ (2,004) \$	(2,531) \$	3,807	\$ (1,398)	\$ 5,629	\$ (1,212)	\$ (2,029)	\$ 1,101 \$	(3,993)	Line 21 + Line 25

PUBLIC SERVICE COMPANY OF NEW HAMPSHIRE D/B/A EVERSOURCE ENERGY AUGUST 1, 2022 STRANDED COST RECOVERY CHARGE RATE SETTING FORECAST FOR THE PERIOD ENDING JANUARY 31, 2022 (S in 000's)

		DE 3	20.005.4	- I FIM	I-1, Page 5 (01/	100/2021)			DE 21 117 /	EI N	M-1, Page 5 (06/	(17/2021)				
Line	SCRC Part 2 (Ongoing Costs) Description	Estim Feb-	ate I	Estimate Mar-21	Estimate Apr-21	Estimate May-21	Estimate Jun-21	Estimate Jul-21	Estimate Aug-21	Estimate Sep-21	Estimate Oct-21	Estimate	Estimate Dec-21	Estimate Jan-22	12 Month Total	Attachment/Source
	Ongoing Costs					y 21		VIII 21	ug 21	50p 21	00.21	1,07 21	Jec 21	VIII 22		. Tellement Source
1	Non-Wood IPP Ongoing costs:															
2	IPP Cost - Energy		611	613	634	588	193	172	139	123	147	276	420	373	4,288	Company records
3	less: IPP at Market - Energy		395	337	307	259	205	183	147	131	156	293	445	393	3,248	Company records
4	IPP Cost - Energy (net)		216	276	328	329	(12)	(10)	(8)	(8)	(9)	(17)	(24)	(20)	1,040	Line 2 - Line 3
5	IPP Cost - Capacity		59	59	59	59	34	34	34	34	52	52	52	43	570	Company records
6	less: IPP at Market - Capacity		63	63	63	63	35	35	35	35	55	55	55	46	603	Company records
7	IPP Cost - Capacity (net)		(4)	(4)	(4)	(4)	(2)	(2)	(2)	(2)	(3)	(3)	(3)	(2)	(33)	Line 5 - Line 6
8	ISO-NE Energy Costs Allocated to Non-Wood IPPs		-	-	-	-	-	-	-	-	-	-	-	-	-	Company records
9	IPP Cost - Energy + Capacity + ISO-NE		670	672	693	647	227	206	172	156	198	327	472	417	4,859	Line 2 + Line 5 + Line 8
10	less: IPP at Market - Energy + Capacity		458	400	370	322	240	218	182	166	211	348	500	439	3,852	Line 3 + Line 6
11	Above/(Below) Market IPP - Energy + Capacity + ISO-NE		212	272	324	326	(14)	(12)	(10)	(9)	(12)	(20)	(27)	(22)	1,007	Line 9 - Line 10
12	Burgess Above/(Below) Market Cost		(39)	(39)	2,360	(39)	5	7,039	5	5	6,338	5	14	5,629	21,281	MBP-2, Page 6, Line 19
13	Lempster Above/(Below) Market Cost		3	66	204	122	80	138	59	88	202	78	(12)	26	1,054	MBP-2, Page 6, Line 31
14	Energy Service Class I REC Revenues Transfer	(1	,064)	(1,103)	(908)	(863)	(996)	(1,231)	(1,150)	(951)	(902)	(964)	(1,164)	(1,295)	(12,591)	MBP-2, Page 6, Line 36
15	REC Sales Proceeds/RPS True Up		-	-	-	-	-	-	-	-	-	-	-	-	-	MBP-2, Page 6, Line 37 + Line 38
16	ISO-NE/Other Costs		-	-	-	-	5	5	5	5	5	5	5	5	39	Company records
17	Residual Generation O&M		-	-	-	-	(455)	(455)	(455)	(455)	(455)	(455)	(455)	(455)	(3,641)	Company records
18	NEIL credit		-	-	-	-	-	-	-	-	-	-	-	-	-	Company records
19	Excess Deferred Income Taxes (EDIT)		(482)	(482)	(482)	(482)	(490)	(490)	(490)	(490)	(490)	(490)	(490)	(490)	(5,849)	Company records
20	Generation Divestiture Costs not Securitized	1	,001	1,001	1,001	1,001	1,001	1,001	1,001	1,001	1,001	1,001	1,001	1,001	12,007	DE 20-005 Settlement, Attachment 1, Page 1
21	Total Part 2 Costs	\$	(369) \$	(285) \$	2,499	\$ 65	\$ (865) \$	5,994 \$	(1,036)	\$ (808)	\$ 5,686	\$ (841) \$	(1,129) \$	4,397	\$ 13,307	Sum of Lines 11, 12, 13, 14, 15, 16, 17, 18, 19, 20
	Ongoing Costs - Return															
22 23	Return on Yankee Decommissioning Obligations, net of deferred taxes		(2)	(2)	(2)	(2)	(2)	(2)	(2)	(2)	(2)	(2)	(2)	(2)	(26)	Company records
24	Return on SCRC deferred balance		(2)	(15)	(26)	(35)	(54)	(59)	(64)	(81)	(79)	(78)	(99)	(108)	(699)	MBP-2, Page 7, Line 10
25	Total Part 2 Return	\$	(4) \$	(17) \$	(28)	\$ (37)	\$ (56) \$	(61) \$	(66) 5	\$ (84)	\$ (81) 5	\$ (80) \$	(102) \$	(110)	\$ (725)	Line 23 + Line 24
26	Total Part 2 Ongoing Costs and Return	\$	(373) \$	(302) \$	3 2,471 5	\$ 28	\$ (921) \$	5,933	(1,102)	\$ (892)	\$ 5,606	(922) \$	(1,231) \$	4,287	\$ 12,582	Line 21 + Line 25

PUBLIC SERVICE COMPANY OF NEW HAMPSHIRE D/B/A EVERSOURCE ENERGY AUGUST 1, 2022 STRANDED COST RECOVERY CHARGE RATE SETTING RECONCILIATION - ACTUAL VS. FORECAST FOR THE PERIOD ENDED JANUARY 31, 2022 (\$ in 000's)

							(4 000	3)							
Line	SCRC Part 2 (Ongoing Costs) Description	Actual Feb-21	Actual Mar-21	Actual Apr-21	Actual May-21	Actual Jun-21	Actual Jul-21	Actual Aug-21	Actual Sep-21	Actual Oct-21	Actual Nov-21	Actual Dec-21	Actual Jan-22	12 Month Total	Attachment/Source
1	Ongoing Costs Non-Wood IPP Ongoing costs:														
2	IPP Cost - Energy	(403)	(520)	(498)	(470)	(35)	(2)	81	127	123	(44)	(188)	144	(1,683)	Page 1, Line 2 - Page 2, Line 2
3	less: IPP at Market - Energy	(171)	(223)	(179)	(134)	(42)	18	104	184	147	(64)	(168)	(99)	(626)	Page 1, Line 3 - Page 2, Line 3
4	IPP Cost - Energy (net)	(232)	(296)	(319)	(336)	7	(20)	(23)	(57)	(24)	20	(20)	243	(1,057)	Line 2 - Line 3
5	IPP Cost - Capacity	(32)	(32)	(32)	(32)	(9)	(9)	(9)	(9)	(29)	(29)	(29)	(19)	(269)	Page 1, Line 5 - Page 2, Line 5
6	less: IPP at Market - Capacity	(29)	(25)	(28)	(28)	0	(15)	(7)	(7)	(27)	(20)	(24)	(14)	(225)	Page 1, Line 6 - Page 2, Line 6 Line 5 - Line 6
/	IPP Cost - Capacity (net)	(3)	(7)	(4)	(4)	(9)	ь	(1)	(1)	(1)	(9)	(5)	(5)	(44)	Line 5 - Line 6
8	ISO-NE Energy Costs Allocated to Non-Wood IPPs	(40)	(2)	(33)	(7)	(9)	0	(16)	105	(8)	(63)	(31)	(341)	(445)	Page 1, Line 8 - Page 2, Line 8
9	IPP Cost - Energy + Capacity + ISO-NE	(475)	(554)	(563)	(508)	(53)	(11)	56	223	87	(135)	(247)	(216)	(2,396)	Line 2 + Line 5 + Line 8
10	less: IPP at Market - Energy + Capacity	(200)	(248)	(206)	(162)	(42)	3 (14)	97 (40)	177 47	120	(84)	(191)	(113)	(850)	Line 3 + Line 6
11	Above/(Below) Market IPP - Energy + Capacity + ISO-NE	(275)	(306)	(356)	(347)	(11)	(14)	(40)	4/	(33)	(52)	(55)	(103)	(1,546)	Line 9 - Line 10
12	Burgess Above/(Below) Market Cost	(356)	5	300	17	(23)	(6,969)	7,722	22	905	159	(506)	(1,978)	(701)	Page 1, Line 12 - Page 2, Line 12
13	Lempster Above/(Below) Market Cost	(37)	45	(57)	(2)	33	43	(51)	(70)	(55)	(115)	(27)	(122)	(415)	Page 1, Line 13 - Page 2, Line 13
14	Energy Service Class I REC Revenues Transfer	(0)	(93)	(139)	145	(69)	(16)	(111)	(353)	(59)	(14)	(61)	(124)	(893)	Page 1, Line 14 - Page 2, Line 14
15	REC Sales Proceeds/RPS True Up	(21)	(1,700)	0	(889)	(986)	2	(15)	-	2	(10)	-	1	(3,616)	Page 1, Line 15 - Page 2, Line 15
16	ISO-NE/Other Costs	38	32	(5)	5	(1)	3	(0)	0	2	(3)	(3)	(220)	(153)	Page 1, Line 16 - Page 2, Line 16
17	Residual Generation O&M	(642)	(595)	(631)	(592)	(9)	(1,476)	(2,560)	(149)	(756)	(289)	(358)	(694)	(8,751)	Page 1, Line 17 - Page 2, Line 17
18	NEIL credit	-	(633)	-	-	-	-	-	-	-	-	-	-	(633)	Page 1, Line 18 - Page 2, Line 18
19	Excess Deferred Income Taxes (EDIT)	(9)	(9)	(9)	(9)	-	-	-	-	-	-	164	-	129	Page 1, Line 19 - Page 2, Line 19
20	Generation Divestiture Costs not Securitized	-	-	-	-	-	-	-	-	-	-	-	-	-	Page 1, Line 20 - Page 2, Line 20
21	Total Part 2 Costs	(1,302)	(3,254)	(897)	(1,672)	(1,066)	(8,428)	4,945	(503)	6	(323)	(845)	(3,239)	(16,579)	Sum of Lines 11, 12, 13, 14, 15, 16, 17, 18, 19, 20
	Ongoing Costs - Return														
22	Return on Yankee Decommissioning														
23	Obligations, net of deferred taxes	(0)	(0)	(0)	(0)	(0)	(0)	(0)	(0)	(0)	(0)	(0)	(0)	(3)	Page 1, Line 23 - Page 2, Line 23
24	Return on SCRC deferred balance	(10)	(12)	(16)	(15)	(17)	(36)	(35)	(4)	18	34	47	54	7_	Page 1, Line 24 - Page 2, Line 24
25	Total Part 2 Return	\$ (10)	\$ (13)	\$ (17)	\$ (15)	\$ (18) \$	(36)	\$ (36)	\$ (4)	\$ 18	\$ 33	\$ 47	\$ 54	\$ 4	Line 23 + Line 24
26	Total Part 2 Ongoing Costs and Return	\$ (1,312)	\$ (3,267)	\$ (913)	\$ (1,688)	\$ (1,083) \$	8 (8,464)	\$ 4,909	\$ (507)	\$ 24	\$ (290)	\$ (798)	\$ (3,186)	\$ (16,575)	Line 21 + Line 25

For table in filing

		(\$000s)	
Description	Approved February 1, 2022 Rates per Order No. 26,569	Proposed August 1, 2022 Rates	Inc/(Dec)
Part 1 Costs	61,796	63,164	1,368
Part 2 Costs:			
Above Market Non-Wood IPPs	(224)	(531)	(307)
Above Market Cost of Burgess	22,669	22,170	(499)
Above Market Cost of Lempster	221	184	(36)
Total Above Market IPP & PPA Costs	22,666	21,824	(842)
Energy Service REC Revenues Transfer	(13,844)	(15,013)	(1,169)
REC Sales Proceeds/RPS True-up	(2,538)	(4,451)	(1,913)
ISO-NE/Other O&M	25	36	11
Residual Generation O&M	(7,382)	(8,667)	(1,285)
NEIL Credit	(633)	(949)	(315)
EDIT	(5,885)	(6,167)	(283)
Generation Divestiture Costs not Securitized	-	-	-
Return	(415)	(792)	(377)
Total Part 2 SCRC Costs	(8,006)	(14,180)	(6,174)
1/31/22 SCRC Part 1 and 2 (Over)/Under Recovery	(9,061)	(11,112)	(2,051)
Total Part 1 and 2 Costs plus 1/31/22 (Over)/Under Recovery	44,729	37,872	(6,858)
SCRC Part 1 and 2 Revenues	(44,729)	(45,405)	(676)
Total Decrease in SCRC Part 1 and 2 Costs	0	(7,533)	(7,533)

Entity 06

Entity Description PSNH - Distribution dba Eversource Energy

Line of Business 12310

Line of Business Description Transition SCRC-CTA-CTC

Attachment MBP-1, 3, 5, 7 & 9 Category SCRC: Retail Revenues

Sum of Amount

Page Line FERC Account

Page 2 440000

440000 Total 442010

442010 Total 442020

442020 Total 444000

444000 Total

Page 2 Total

Grand Total

SCRC kWh Sales (Monthly)

SCRC kWh Sales (Cumulative)

Approved SCRC Adder Rates (cents per kWh):

RGGI Rebate/Refund

Ch. 340 Burgess PPA above Market

Net Metering

Environmental Remediation

(A) DE 21-117 Order No. 26,569 (1/25/2022)

Total SCRC Retail Revenues (per book)

MBP-3, Page 2, Line 9 - RGGI Refund Revenues

MBP-5, Page 2, Line 1 - Ch. 340 Adder Revenues

MBP-9, Page 2, Line 1 - Net Metering Adder Revenues

MBP-7, Page 2, Line 1 - Environmental Remediation Adder Revenues

Subtotal: SCRC Adder Retail Revenues

Net SCRC Retail Revenues

MBP-1, Page 2, Line 5 - Part 1 & Part 2 Retail Revenues

EED C. A. D. C. C.		Moi	nth Number
FERC Account Description	Accounting Entry		202202
Residential Sales	Billed		(\$2,331,084)
D 11 11 01 01 01	Unbilled		\$603,551
Residential Sales Total			(\$1,727,532)
0 101	D'11 1		(\$1,727,532)
Commercial Sales	Billed		(\$1,675,357)
	Unbilled		\$512,022
Commercial Sales Total			(\$1,163,336)
	D.11. 1		(\$1,163,336)
Industrial Sales	Billed		(\$447,423)
	Unbilled		\$156,944
Industrial Sales Total			(\$290,479)
			(\$290,479)
Public Street + Highway Lighting	Billed		(\$6,205)
	Unbilled		(\$4)
Public Street + Highway Lighting Total			(\$6,208)
			(\$6,208)
			(\$3,187,555)
			(\$3,187,555)
			625,150,766 625,150,766
			(A)
			(0.335)
			(0.062)
			0.117
			0.044
		\$	(3,187,555)
		\$	(2,094,255)
			(387,593)

731,426
275,066
\$ (1,475,356
\$ (4,662,911
\$ 4,662,911

202203	202204	202205	Grand Total
(\$1,294,398)	(\$1,160,441)	(\$1,095,030)	(\$5,880,953)
\$476,727	\$116,835	(\$25,906)	\$1,171,207
(\$817,671)	(\$1,043,606)	(\$1,120,936)	(\$4,709,746)
(\$817,671)	(\$1,043,606)	(\$1,120,936)	(\$4,709,746)
(\$837,126)	(\$801,201)	(\$805,009)	(\$4,118,692)
\$386,574	\$58,172	(\$476,876)	\$479,891
(\$450,552)	(\$743,029)	(\$1,281,885)	(\$3,638,801)
(\$450,552)	(\$743,029)	(\$1,281,885)	(\$3,638,801)
(\$132,460)	(\$133,892)	(\$133,160)	(\$846,934)
\$153,042	\$7,011	(\$9,040)	\$307,957
\$20,582	(\$126,881)	(\$142,200)	(\$538,977)
\$20,582	(\$126,881)	(\$142,200)	(\$538,977)
(\$6,036)	(\$5,075)	(\$4,496)	(\$21,812)
\$8	\$40	\$24	\$68
(\$6,028)	(\$5,036)	(\$4,472)	(\$21,744)
(\$6,028)	(\$5,036)	(\$4,472)	(\$21,744)
(\$1,253,669)	(\$1,918,552)	(\$2,549,492)	(\$8,909,268)
(\$1,253,669)	(\$1,918,552)	(\$2,549,492)	(\$8,909,268)
634,404,920	558,330,400	607,528,054	
1,259,555,686	1,817,886,086	2,425,414,140	

\$ (1,253,669) \$	(1,918,552) \$	(2,549,492)	\$ (8,909,268)
\$ (2,125,256) \$ (393,331)	(1,870,407) \$ (346,165)	(2,035,219) (376,667)	\$ (8,125,137) (1,503,757)

742,254	653,247	710,808	2,837,735
279,138	245,665	267,312	1,067,182
\$ (1,497,196) \$	(1,317,660) \$	(1,433,766)	\$ (5,723,977)
\$ (2,750,865) \$	(3,236,212) \$	(3,983,258)	\$ (14,633,245)
\$ 2,750,865 \$	3,236,212 \$	3,983,258	\$ 14,633,245

Entity	06
Entity Description	PSNH - Distribution dba Eversource Energy
Line of Business	12310
Line of Business Description	Transition SCRC-CTA-CTC
Attachment	MBP-1

Attachment	MBP-1
Sum of Amount	
Page_Line	Category
Page 3, Line 21	SCRC: Part 1 RRB Expense
	SCRC: Part 1 RRB Expense Total
Page 3, Line 21 Total	
Page 5, Line 16	SCRC: Part 2 Expense

SCRC: Part 2 Expense Total SCRC: Part 2 Revenues

SCRC: Part 2 Revenues Total

Page 5, Line 16 Total
Page 5, Line 17 SCRC: Part 2 Expense

	SCRC: Part 2 Expense Total	
Page 5, Line 17 Total		
Page 5, Line 18	SCRC: Part 2 Expense	
	SCRC: Part 2 Expense Total	
Page 5, Line 18 Total		
Page 5, Line 19	SCRC: Part 2 Expense	

D 5 I 10	CCDC. David 2 E	
Page 5, Line 19	SCRC: Part 2 Expense	
Daga & Lina 10 Total	SCRC: Part 2 Expense Total	
Page 5, Line 19 Total Page 5, Line 2	SCDC. Dout 2 Evnongo	
rage 5, Line 2	SCRC: Part 2 Expense	
Dago F. Line 2 Total	SCRC: Part 2 Expense Total	
Page 5, Line 2 Total	SCDC: Dowt 2 Downwar	
Page 5, Line 3	SCRC: Part 2 Revenues	
D 5 1: 2 T 4 1	SCRC: Part 2 Revenues Total	
Page 5, Line 3 Total	CCDC D 42 E	
Page 5, Line 5	SCRC: Part 2 Expense	
D 7 1 7 7 1	SCRC: Part 2 Expense Total	
Page 5, Line 5 Total	COD C. D. (A.D.	
Page 5, Line 6	SCRC: Part 2 Revenues	
	SCRC: Part 2 Revenues Total	
Page 5, Line 6 Total	0.00	
Page 5, Line 8	SCRC: Part 2 Expense	
	SCRC: Part 2 Expense Total	
Page 5, Line 8 Total		
Page 6, Line 20	SCRC: Part 2 Expense	
	SCRC: Part 2 Expense Total	
Page 6, Line 20 Total		
Page 6, Line 23	SCRC: Part 2 Revenues	
	SCRC: Part 2 Revenues Total	
Page 6, Line 23 Total		
Page 6, Line 25	SCRC: Part 2 Expense	
	SCRC: Part 2 Expense Total	
Page 6, Line 25 Total		
Page 6, Line 38	SCRC: Part 2 Expense	
	SCRC: Part 2 Expense Total	
Page 6, Line 38 Total		
Page 6, Line 3	SCRC: Part 2 Revenues	
	SCRC: Part 2 Revenues Total	
Page 6, Line 3 Total		
Page 6, Line 16	SCRC: Part 2 Revenues	
S /	SCRC: Part 2 Revenues Total	
Page 6, Line 16 Total		
Page 6, Line 28	SCRC: Part 2 Revenues	
	SCRC: Part 2 Revenues Total	
Page 6, Line 28 Total		

SCRC: Part 2 Expense
SCRC: Part 2 Expense Total
SCRC: Part 2 Expense
SCRC: Part 2 Expense Total
SCRC: Part 2 Expense
SCRC: Part 2 Expense Total
tal
SCRC: Part 2 Expense
SCRC: Part 2 Expense Total
SCRC: Part 2 Expense
SCRC: Part 2 Expense Total
SCRC: Part 2 Expense
SCRC: Part 2 Expense Total
SCRC: Part 2 Revenues
SCRC: Part 2 Revenues Total
SCRC: Part 2 Expense
SCRC: Part 2 Expense Total

Category Description	FERC Account
RRB Recovery	407RRB
	419000
	421640
	427RRB
Capacity	555350
	555410
Misc PP	555350
VT Yankee	555360
Capacity	447210
Energy	447120
O&M	920000
	922000
	923000
	926000
	926NSC
	926SVC
	928000
	930200
O&M	923000
	924000
Deferred Income Taxes	410100

Deferred Income Taxes	411112
Energy	555000
Energy	447110
Capacity	555400
Capacity	447210
ISONE Sch 2	575700
ISONE Sch 3 Misc PP	575710 555618
REC	555000
Energy	447110
ISONE Sch 2 ISONE Sch 3	575700 575710
Misc PP REC	555618 555000
Energy	447110
Capacity	447210
Capacity	447210
	77/210

555000	
555000	
555000	
555000	
555400	
575700	
575710	
555618	
456020	
555400	_
	555000 555000 555000 555400 575700 575710 555618 456020

FERC Account Description

RRB Regulatory Debits Interest + Dividend Income Expenses Assoc w Fees RRB Interest

Misc Purchase Power ISO-NE Purchased Power Capacity ISO NE

Misc Purchase Power ISO-NE Purchased Power - VT Yankee Nuclear Power Corp 36

Sales For Resale - Capacity ISO NE

Sales For Resale Misc - ISO NE

Adm + Gen Salaries Administrative Exp Transferred Cr Outside Services Employed Employee Pension and Benefits

Pension + Benefits Svc Part only DBPlans Service Cost Regulatory Commission Exp Misc General Exp

Outside Services Employed Property Insurance

	ov Def Federal Inc Tax -Cr-Other
Pu	rchased Power Energy
Sa	les For Resale Energy ISO-NE
Pu	rchased Power Capacity
Sa	les For Resale - Capacity ISO NE
Tra	ans Market Facilitation Monitoring + Compliance
	ans Market Facilitation Monitoring + Compliance ISO Sch rchased Power ISO- NE
Pu	rchased Power Energy
Sa	les For Resale Energy ISO-NE
Tra	ans Market Facilitation Monitoring + Compliance ans Market Facilitation Monitoring + Compliance ISO Sch rchased Power ISO- NE
Pu	rchased Power Energy
Sa	les For Resale Energy ISO-NE
Sa	les For Resale - Capacity ISO NE
	les For Resale - Capacity ISO NE

Purchased Power Energy
D 1 1D F
Purchased Power Energy
Purchased Power Energy
Purchased Power Energy
Purchased Power Capacity
Trans Market Facilitation Monitoring + Compliance
Trans Market Facilitation Monitoring + Compliance ISO Sch 3 Purchased Power ISO- NE
Electric Rec Revenues
Purchased Power Capacity

Accounting Entry	Field Work Order
Amortization	RRBNFM06
Dividend & Interest Income	RRBNFM06
Expenses & Fees	RRBNFM06
Interest	RRBNFM06
ISONE/Other	NFMFWO06
ISONE/Other	PPCOT006
	PPCWS006
ISONE/Other	PPMSC006
ISONE/Other	PPCVT006
ISONE/Other	NFMFWO06
	OROR0006
ISONE/Other	ARRR0006
Residual Gen O&M	NHGEN106
Residual Gen O&M	ASEE0006
Residual Gen O&M	NHGEN106
Residual Gen O&M	CPN6FP06
	CPNE6F06
	CSN6FP06
	PEBACF06
	PSBACF06
Residual Gen O&M	NFMPEN6F
Residual Gen O&M	NFMPEN6F
Residual Gen O&M	DVLGEX06
Residual Gen O&M	NHGEN106
NEIL Credit	NFMAWO06
NEIL Credit	NFMFWO06
EDIT	NFMFWO06

EDIT	NFMFWO06
Non Wood IPP	IPPCO206
Non Wood IPP	ERMIP006
Non Wood IPP	PPCO0006
Non Wood IPP	FCMIP006
Non Wood IPP	IS2IP006 NXSD2006
Non Wood IPP	IS3IP006
Non Wood IPP	PPMIP006
Burgess PPA	RNHC1006
Lempster PPA	ERMLW006
Lempster PPA	IS2LW006
Lempster PPA	IS3LW006
Lempster PPA	PPMLW006
PPA Class I REC Transfer to ES	NFMFWO06
Burgess PPA	ERMBB006
Burgess PPA	FCMBB006
Lempster PPA	FCMLW006

Lempster PPA	NFMFWO06
Lempster PPA	IPPLW006
Burgess PPA	IPPBB006
Burgess PPA - Ch 340 above Market	BURGD006
Burgess PPA	PPCBB006
Burgess PPA	IS2BB006
Burgess PPA Burgess PPA	IS3BB006 PPMBB006
Burgess PPA	RECBB006
Lempster PPA	RECPR006
Lempster PPA	PPCLW006

Montl	n Number	
Field Work Order Description	202202	202203
NFM RRB AWO 06	\$3,553,536	\$4,704,833
NFM RRB AWO 06	(\$143)	(\$31)
NFM RRB AWO 06	\$51,537	\$52,545
NFM RRB AWO 06	\$1,436,714	\$1,436,714
	\$5,041,645	\$6,194,061
	\$5,041,645	\$6,194,061
CA FWO - NFM Direct Charge 06		
ISO NE Purch Pwr Capacity Exp-Op Re	\$11,295	\$1,768
ISO NE Purch Pwr Capacity Exp-Billi	\$1,585	\$3,170
ISO NE Misc Purchase Power Exp		\$2
Purchase Power VT Yankee	\$584	\$786
	\$13,464	\$5,726
CA FWO - NFM Direct Charge 06	(\$469,970)	\$372
ISO NE Op Reserve Other Revenue	(\$42)	(\$66)
ISO-NE ARR Revenue	(\$14)	
	(\$470,026)	\$306
	(\$456,562)	\$6,032
PSNH Generation Operating Company	\$5,871	\$6,721
AS&E	(\$53)	(\$309)
PSNH Generation Operating Company	\$1,114	\$712
Legacy 6F pension	(\$776,364)	(\$776,364)
LEGACY 6F NON SERP	\$146	\$146
LEGACY 6F PENSION SVC	\$19,266	\$19,266
LEGACY 6F CA AWO PT-EMPL BFS AC	(\$178,523)	(\$178,523)
LEGACY 6F SVC PT-EMPL BFS AC	\$492	\$492
Legacy 6F pension	(\$597,868)	(\$597,868)
Legacy 6F pension	\$597,868	\$597,868
Legal Expense Divestiture	\$2,750	\$7,954
PSNH Generation Operating Company	(\$798)	
	(\$926,099)	(\$919,905)
	(\$926,099)	(\$919,905)
CA AWO - NFM Direct Charge 06		(\$268,246)
CA FWO - NFM Direct Charge 06		(\$680,258)
		(\$948,504)
		(\$948,504)
CA FWO - NFM Direct Charge 06	(\$139,191)	(\$139,191)

CA FWO - NFM Direct Charge 06		
CATWO-MINI Direct Charge 00	(\$374,752)	(\$374,752)
_	(\$513,943)	(\$513,943)
	(\$513,943)	(\$513,943)
Non Wood IPP Energy Expense	\$281,968	\$137,655
	\$281,968	\$137,655
	\$281,968	\$137,655
Energy Rev at Mkt-Oth IPP Net Meter	(\$281,410)	(\$219,421)
-	(\$281,410)	(\$219,421)
	(\$281,410)	(\$219,421)
Non Wood IPP Capacity Exp	\$24,281	\$24,369
	\$24,281	\$24,369
	\$24,281	\$24,369
Fwd Capacity Mkt Rev-Other IPPs	(\$31,403)	(\$31,403)
	(\$31,403)	(\$31,403)
	(\$31,403)	(\$31,403)
ISO-NE Schd 2 Exp-Other IPPs	(\$2,139)	\$4,887
PSNH-IPPS	(\$1,035)	(\$959)
ISO-NE Sch 3 Exp-Other IPPs	(\$3,222)	\$250
ISO NE Misc Purch Pwr-Oth IPPs	(\$169,869)	(\$6,573)
	(\$176,266)	(\$2,396)
	(\$176,266)	(\$2,396)
Energy Revenue at Mkt-Lempster Wind	(\$721,107)	(\$568,442)
Zinigj ito venue us inite Zempeter with	(\$721,107)	(\$568,442)
	(\$721,107)	(\$568,442)
ISO-NE Schd 2 Exp-Lempster Wind	(\$2,104)	\$8,683
IS3BB006	(\$4,406)	\$2,031
ISO NE Misc Purch Pwr Energy-Lempst	\$109,941	\$15,393
2,5	\$103,431	\$26,107
	\$103,431	\$26,107
CA FWO - NFM Direct Charge 06	(\$1,476,528)	(\$1,285,920)
Ç	(\$1,476,528)	(\$1,285,920)
	(\$1,476,528)	(\$1,285,920)
Energy Revenue at Mkt-Burgess Bioma	(\$4,691,473)	(\$2,788,382)
	(\$4,691,473)	(\$2,788,382)
	(\$4,691,473)	(\$2,788,382)
	(\$302,775)	(\$302,775)
Fwd Capacity Mkt Rev-Burgess Biomas		
Fwd Capacity Mkt Rev-Burgess Biomas	(\$302,775)	(\$302,775)
Fwd Capacity Mkt Rev-Burgess Biomas	(\$302,775) (\$302,775)	(\$302,775) (\$302,775)
Fwd Capacity Mkt Rev-Burgess Biomas FwdCapacity Mkt Rev-Lempster Wind		
	(\$302,775)	(\$302,775)

S44,580 S44,580 S44,580 S44,580 S557,551 S503,30 S557,551 S503,30 S557,551 S503,30 S557,551 S503,30 S557,551 S503,30 S557,551 S503,30 S557,551 S503,30 S557,551 S503,30 S557,551 S503,30 S557,551 S503,30 S557,551 S503,30 S4,131,677 S2,776,08 S4,131,677 S2,776,08 S4,131,677 S2,776,08 S4,131,677 S2,776,08 S4,131,677 S2,776,08 S4,131,677 S2,776,08 S4,131,677 S2,776,08 S4,131,677 S2,776,08 S57,6416 S822,34 S1,576,416 S822,34 S1,576,416 S822,34 S1,576,416 S822,34 S17,093 S317,093	CA FWO - NFM Direct Charge 06	\$44,580	
\$44,580 Purchase Power Energy Exp-Lempster \$557,551 \$503,30° \$557,551 \$503,30° \$557,551 \$503,30° Purchase Pwer Energy Exp-Burgess Bi \$4,131,677 \$2,776,08° \$4,131,677 \$2,776,08° \$4,131,677 \$2,776,08° Burgess Bio Power-Ch.340 Defrd cost (\$1,576,416) \$822,34 (\$1,576,416) \$822,34 \$822,34 Purchase Pwr Capacity Exp-Burgess \$317,093 \$317,093 \$317,093 \$317,093 \$317,093 \$317,093 \$317,093 \$317,093 ISO-NE Schd 2 Exp-Burgess Biomass (\$17,916) \$53,353 ISO-NE Sch 3 Exp-Burgess Biomass (\$29,073) \$2,760 ISO NE Misc Purch Pwr Energy Exp-Bu \$64,876 \$5,89 \$17,886 \$62,009 \$62,009 \$20 \$17,886 \$62,009 \$317,086 \$62,009 \$66,009 \$317,086 \$62,009 \$66,009 \$317,086 \$62,009 \$66,009 \$317,086 \$62,009 \$66,009	S	· ·	
S557,551 S503,30 S557,551 S503,30 Purchase Pwer Energy Exp-Burgess Bi \$4,131,677 \$2,776,08 \$4,131,677 \$2,776,08 \$4,131,677 \$2,776,08 \$4,131,677 \$2,776,08 \$4,131,677 \$2,776,08 \$4,131,677 \$2,776,08 \$822,34 \$1,576,416 \$822,34 \$1,576,416 \$822,34 \$1,576,416 \$822,34 Purchase Pwr Capacity Exp-Burgess \$317,093 \$317,093 \$317,093 \$317,093 \$317,093 \$317,093 \$317,093 \$317,093 \$10,093 \$317,093 \$10,093 \$317,093 \$10,093 \$317,093 \$10,093 \$317,093 \$10,093 \$317,093 \$10,093 \$317,093 \$10,093 \$317,093 \$117,986 \$53,353 \$10,093 \$117,986 \$64,876 \$55,89 \$17,886 \$62,009 \$17,886 \$17,896 \$17,896 \$17,886 \$17,896 \$17,896 \$17,886 \$17,896 \$17,896 \$17,896 \$17,896 \$17,896 \$17,896 \$17,896 \$17,896 \$17,8			
S557,551 S503,30 Purchase Pwer Energy Exp-Burgess Bi \$4,131,677 \$2,776,08 \$4,131,677 \$2,776,08 \$4,131,677 \$2,776,08 \$4,131,677 \$2,776,08 \$4,131,677 \$2,776,08 \$4,131,677 \$2,776,08 \$822,34 \$1,576,416 \$822,34 \$1,576,416 \$822,34 \$1,576,416 \$822,34 Purchase Pwr Capacity Exp-Burgess \$317,093 \$317,093 \$317,093 \$317,093 \$317,093 \$317,093 \$317,093 \$317,093 \$317,093 \$100-NE Schd 2 Exp-Burgess Biomass \$17,916 \$53,353 ISO-NE Sch 3 Exp-Burgess Biomass \$29,073 \$2,760 ISO NE Misc Purch Pwr Energy Exp-Bu \$64,876 \$5,89 \$17,886 \$62,00 \$17,886 \$17,80 \$17,886 \$17,80 \$17,886 \$17,80 \$17,886 \$17,80 \$17,80 \$17,80 \$17,80 \$17,80 \$17,80 \$17,80 \$17,80 \$17,80 \$17,80 \$17,80 \$17,80 \$17,80	Purchase Power Energy Exp-Lempster	\$557,551	\$503,307
Purchase Pwer Energy Exp-Burgess Bi \$4,131,677 \$2,776,08 \$4,131,677 \$2,776,08 \$4,131,677 \$2,776,08 \$4,131,677 \$2,776,08 \$4,131,677 \$2,776,08 \$4,131,677 \$2,776,08 \$4,131,677 \$2,776,08 \$4,131,677 \$2,776,08 \$4,131,677 \$2,776,08 \$4,131,677 \$2,776,08 \$4,131,677 \$2,776,08 \$4,131,677 \$2,776,08 \$4,131,677 \$2,776,08 \$822,34 \$822,34 \$1,576,416 \$822,34 \$17,093 \$317,093 \$317,093 \$317,093 \$317,093 \$317,093 \$317,093 \$317,093 \$317,093 \$317,093 \$317,093 \$317,093 \$317,093 \$317,093 \$317,093 \$317,093 \$317,093 \$317,093 \$32,760 \$53,353 ISO-NE Sch 2 Exp-Burgess Biomass \$2,760 \$317,886 \$62,009 \$317,886 \$62,009 \$317,886 \$62,009 </td <td><u> </u></td> <td>\$557,551</td> <td>\$503,307</td>	<u> </u>	\$557,551	\$503,307
Burgess Bio Power-Ch.340 Defrd cost \$4,131,677 \$2,776,08 Burgess Bio Power-Ch.340 Defrd cost (\$1,576,416) \$822,34 (\$1,576,416) \$822,34 Purchase Pwr Capacity Exp-Burgess \$317,093 \$317,093 Purchase Pwr Capacity Exp-Burgess \$317,093 \$317,093 ISO-NE Schd 2 Exp-Burgess Biomass (\$17,916) \$53,353 ISO-NE Sch 3 Exp-Burgess Biomass (\$29,073) \$2,760 ISO NE Misc Purch Pwr Energy Exp-Bu \$64,876 \$5,89 S17,886 \$62,009 Sale of Rec's-Burgess Biomass (\$579,375) (\$1,132,500 Purch REC's-Lempster Wind Project (\$18,026) \$8 (\$597,401) (\$1,132,500 \$9 Purchase Pwr Capacity Exp-Lempster \$34,704 \$34,704 \$34,704 \$34,704 \$34,704		\$557,551	\$503,307
Burgess Bio Power-Ch.340 Defrd cost \$4,131,677 \$2,776,08 Burgess Bio Power-Ch.340 Defrd cost (\$1,576,416) \$822,34 (\$1,576,416) \$822,34 Purchase Pwr Capacity Exp-Burgess \$317,093 \$317,093 \$317,093 \$317,093 \$317,093 ISO-NE Schd 2 Exp-Burgess Biomass (\$17,916) \$53,353 ISO-NE Sch 3 Exp-Burgess Biomass (\$29,073) \$2,760 ISO NE Misc Purch Pwr Energy Exp-Bu \$64,876 \$5,89 \$17,886 \$62,009 Sale of Rec's-Burgess Biomass (\$579,375) (\$1,132,500 Purch REC's-Lempster Wind Project (\$18,026) \$6 (\$597,401) (\$1,132,500 Purchase Pwr Capacity Exp-Lempster \$34,704 \$34,704 \$34,704 \$34,704 \$34,704	Purchase Pwer Energy Exp-Burgess Bi	\$4,131,677	\$2,776,086
Burgess Bio Power-Ch.340 Defrd cost (\$1,576,416) \$822,34 (\$1,576,416) \$822,34 Purchase Pwr Capacity Exp-Burgess \$317,093 \$317,093 Purchase Pwr Capacity Exp-Burgess \$317,093 \$317,093 \$317,093 \$317,093 \$317,093 ISO-NE Schd 2 Exp-Burgess Biomass (\$17,916) \$53,353 ISO-NE Sch 3 Exp-Burgess Biomass (\$29,073) \$2,766 ISO NE Misc Purch Pwr Energy Exp-Bu \$64,876 \$5,89 \$17,886 \$62,009 Sale of Rec's-Burgess Biomass (\$579,375) (\$1,132,500 Purch REC's-Lempster Wind Project (\$18,026) \$6 \$597,401 (\$1,132,500 Purchase Pwr Capacity Exp-Lempster \$34,704 \$34,704 \$34,704 \$34,704 \$34,704		\$4,131,677	\$2,776,086
(\$1,576,416) \$822,34 Purchase Pwr Capacity Exp-Burgess \$317,093 \$317,093 \$317,093 \$317,093 \$317,093 ISO-NE Schd 2 Exp-Burgess Biomass (\$17,916) \$53,353 ISO-NE Sch 3 Exp-Burgess Biomass (\$29,073) \$2,760 ISO NE Misc Purch Pwr Energy Exp-Bu \$64,876 \$5,89 \$17,886 \$62,009 \$20 Sale of Rec's-Burgess Biomass (\$579,375) (\$1,132,500 Purch REC's-Lempster Wind Project (\$18,026) \$0 \$2597,401 (\$1,132,500 \$0 Purchase Pwr Capacity Exp-Lempster \$34,704 \$34,704 \$34,704 \$34,704 \$34,704		\$4,131,677	\$2,776,086
Purchase Pwr Capacity Exp-Burgess \$317,093 \$317,0	Burgess Bio Power-Ch.340 Defrd cost	(\$1,576,416)	\$822,341
Purchase Pwr Capacity Exp-Burgess \$317,093 \$317,093 \$317,093 \$317,093 \$317,093 \$317,093 ISO-NE Schd 2 Exp-Burgess Biomass (\$17,916) \$53,353 ISO-NE Sch 3 Exp-Burgess Biomass (\$29,073) \$2,760 ISO NE Misc Purch Pwr Energy Exp-Bu \$64,876 \$5,89 \$17,886 \$62,009 Sale of Rec's-Burgess Biomass (\$579,375) (\$1,132,500 Purch REC's-Lempster Wind Project (\$18,026) \$64,876 \$597,401) (\$1,132,500 (\$597,401) (\$1,132,500 Purchase Pwr Capacity Exp-Lempster \$34,704 \$34,704 \$34,704 \$34,704 \$34,704		(\$1,576,416)	\$822,341
\$317,093 \$317,093 \$317,093 \$317,093 ISO-NE Schd 2 Exp-Burgess Biomass (\$17,916) \$53,353 ISO-NE Sch 3 Exp-Burgess Biomass (\$29,073) \$2,760 ISO NE Misc Purch Pwr Energy Exp-Bu \$64,876 \$5,89 \$17,886 \$62,009 Sale of Rec's-Burgess Biomass (\$579,375) (\$1,132,500 Purch REC's-Lempster Wind Project (\$18,026) \$60,009 \$597,401 (\$1,132,500 \$60,009 Purchase Pwr Capacity Exp-Lempster \$34,704 \$34,704 \$34,704 \$34,704 \$34,704 \$34,704 \$34,704 \$34,704		(\$1,576,416)	\$822,341
ISO-NE Schd 2 Exp-Burgess Biomass \$317,093 \$317,093 ISO-NE Schd 2 Exp-Burgess Biomass (\$17,916) \$53,353 ISO-NE Sch 3 Exp-Burgess Biomass (\$29,073) \$2,760 ISO NE Misc Purch Pwr Energy Exp-Bu \$64,876 \$5,89 \$17,886 \$62,009 Sale of Rec's-Burgess Biomass (\$579,375) (\$1,132,500 Purch REC's-Lempster Wind Project (\$18,026) \$0 (\$597,401) (\$1,132,500 Purchase Pwr Capacity Exp-Lempster \$34,704 \$34,704 \$34,704 \$34,704 \$34,704	Purchase Pwr Capacity Exp-Burgess	\$317,093	\$317,093
ISO-NE Schd 2 Exp-Burgess Biomass (\$17,916) \$53,355 ISO-NE Sch 3 Exp-Burgess Biomass (\$29,073) \$2,760 ISO NE Misc Purch Pwr Energy Exp-Bu \$64,876 \$5,89 \$17,886 \$62,009 Sale of Rec's-Burgess Biomass (\$579,375) (\$1,132,500 Purch REC's-Lempster Wind Project (\$18,026) \$6 \$597,401) (\$1,132,500 Purchase Pwr Capacity Exp-Lempster \$34,704 \$34,704 \$34,704 \$34,704 \$34,704		\$317,093	\$317,093
ISO-NE Sch 3 Exp-Burgess Biomass (\$29,073) \$2,760 ISO NE Misc Purch Pwr Energy Exp-Bu \$64,876 \$5,89 \$17,886 \$62,009 \$ale of Rec's-Burgess Biomass (\$579,375) (\$1,132,500 Purch REC's-Lempster Wind Project (\$18,026) \$6 (\$597,401) (\$1,132,500 Purchase Pwr Capacity Exp-Lempster \$34,704 \$34,704 \$34,704 \$34,704		\$317,093	\$317,093
ISO NE Misc Purch Pwr Energy Exp-Bu \$64,876 \$5,89 \$17,886 \$62,009 Sale of Rec's-Burgess Biomass (\$579,375) (\$1,132,500 Purch REC's-Lempster Wind Project (\$18,026) \$6 (\$597,401) (\$1,132,500 Purchase Pwr Capacity Exp-Lempster \$34,704 \$34,704 \$34,704 \$34,704	ISO-NE Schd 2 Exp-Burgess Biomass	(\$17,916)	\$53,358
\$17,886 \$62,009 \$17,886 \$62,009 \$17,886 \$62,009 \$17,886 \$62,009 \$17,886 \$62,009 \$17,886 \$62,009 \$17,886 \$62,009 \$1,132,500 \$1,132,500 \$1,132,500 \$1,132,500 Purchase Pwr Capacity Exp-Lempster \$34,704 \$34,704 \$34,704 \$34,704 \$34,704	ISO-NE Sch 3 Exp-Burgess Biomass	(\$29,073)	\$2,760
Sale of Rec's-Burgess Biomass \$17,886 \$62,009 Purch REC's-Burgess Biomass (\$579,375) (\$1,132,500 Purch REC's-Lempster Wind Project (\$18,026) \$6 (\$597,401) (\$1,132,500 Purchase Pwr Capacity Exp-Lempster \$34,704 \$34,704 \$34,704 \$34,704 \$34,704	ISO NE Misc Purch Pwr Energy Exp-Bu	\$64,876	\$5,891
Sale of Rec's-Burgess Biomass (\$579,375) (\$1,132,500) Purch REC's-Lempster Wind Project (\$18,026) \$0 (\$597,401) (\$1,132,500) Purchase Pwr Capacity Exp-Lempster \$34,704 \$34,704 \$34,704 \$34,704 \$34,704		\$17,886	\$62,009
Purch REC's-Lempster Wind Project (\$18,026) \$0 (\$597,401) (\$1,132,500) Purchase Pwr Capacity Exp-Lempster \$34,704 \$34,704 \$34,704 \$34,704 \$34,704		\$17,886	\$62,009
(\$597,401) (\$1,132,500) (\$597,401) (\$1,132,500) Purchase Pwr Capacity Exp-Lempster \$34,704 \$34,704 \$34,704 \$34,704	Sale of Rec's-Burgess Biomass	(\$579,375)	(\$1,132,500)
Purchase Pwr Capacity Exp-Lempster (\$597,401) (\$1,132,500) \$34,704 \$34,704 \$34,704 \$34,704 \$34,704 \$34,704	Purch REC's-Lempster Wind Project	(\$18,026)	\$0
Purchase Pwr Capacity Exp-Lempster \$34,704 \$34,704 \$34,704 \$34,704		(\$597,401)	(\$1,132,500)
\$34,704 \$34,704		(\$597,401)	(\$1,132,500)
, ,	Purchase Pwr Capacity Exp-Lempster	\$34,704	\$34,704
		\$34,704	\$34,704
\$34,704 \$34,704		\$34,704	\$34,704
(\$1,234,702) \$2,152,03 ^o		(\$1,234,702)	\$2,152,037

202204	202205 Gr	
\$3,320,498	\$3,379,538	\$14,958,405
(\$1,327)	(\$4,495)	(\$5,995)
\$54,002	\$79,904	\$237,988
\$1,436,714	\$1,436,714	\$5,746,856
\$4,809,888	\$4,891,660	\$20,937,254
\$4,809,888	\$4,891,660	\$20,937,254
	\$84	\$84
\$14	\$25	\$13,103
\$3,170	\$1,575	\$9,499
\$6	\$61	\$69
\$662	\$908	\$2,941
\$3,851	\$2,654	\$25,696
\$939,195	(\$469,598)	\$0
(\$1,557)	(\$4,454)	(\$6,119)
		(\$14)
\$937,638	(\$474,051)	(\$6,133)
\$941,490	(\$471,397)	\$19,563
\$12,599	\$7,112	\$32,304
(\$354)	(\$663)	(\$1,378)
\$843	\$745	\$3,414
(\$776,364)	(\$776,364)	(\$3,105,457)
\$146	\$146	\$584
\$19,266	\$19,266	\$77,064
(\$178,523)	(\$178,523)	(\$714,091)
\$492	\$492	\$1,967
(\$597,868)	(\$597,868)	(\$2,391,472)
\$597,868	\$597,868	\$2,391,472
\$269	\$1	\$10,973
		(\$798)
(\$921,626)	(\$927,788)	(\$3,695,419)
(\$921,626)	(\$927,788)	(\$3,695,419)
		(\$268,246)
		(\$680,258)
		(\$948,504)
		(\$948,504)
(\$139,191)	(\$139,191)	(\$556,764)
(+))	(+)	(+0,,01)

(\$374,752)	(\$374,752)	(\$1,499,008)
(\$513,943)	(\$513,943)	(\$2,055,772)
(\$513,943)	(\$513,943)	(\$2,055,772)
\$159,546	\$283,393	\$862,562
\$159,546	\$283,393	\$862,562
\$159,546	\$283,393	\$862,562
(\$212,767)	(\$339,607)	(\$1,053,204)
(\$212,767)	(\$339,607)	(\$1,053,204)
(\$212,767)	(\$339,607)	(\$1,053,204)
\$24,396	\$24,396	\$97,442
\$24,396	\$24,396	\$97,442
\$24,396	\$24,396	\$97,442
(\$31,403)	(\$31,403)	(\$125,611)
(\$31,403)	(\$31,403)	(\$125,611)
(\$31,403)	(\$31,403)	(\$125,611)
\$1,497	\$2,113	\$6,358
(\$1,225)	(\$1,552)	(\$4,772)
(\$81)	\$1	(\$3,052)
(\$18,818)	(\$2,281)	(\$197,542)
(\$18,627)	(\$1,719)	(\$199,008)
(\$18,627)	(\$1,719)	(\$199,008)
\$2,600,560		\$2,600,560
\$2,600,560		\$2,600,560
		MA (00 = (0
\$2,600,560		\$2,600,560
\$2,600,560 (\$476,991)	(\$293,567)	(\$2,060,107)
	(\$293,567) (\$293,567)	
(\$476,991)		(\$2,060,107)
(\$476,991) (\$476,991)	(\$293,567)	(\$2,060,107) (\$2,060,107)
(\$476,991) (\$476,991) (\$476,991)	(\$293,567) (\$293,567)	(\$2,060,107) (\$2,060,107) (\$2,060,107)
(\$476,991) (\$476,991) (\$476,991) \$3,914	(\$293,567) (\$293,567) \$2,926	(\$2,060,107) (\$2,060,107) (\$2,060,107) \$13,419
(\$476,991) (\$476,991) (\$476,991) \$3,914 (\$1,734)	(\$293,567) (\$293,567) \$2,926 \$1	(\$2,060,107) (\$2,060,107) (\$2,060,107) \$13,419 (\$4,108)
(\$476,991) (\$476,991) (\$476,991) \$3,914 (\$1,734) \$17,185	(\$293,567) (\$293,567) \$2,926 \$1 \$2,426	(\$2,060,107) (\$2,060,107) (\$2,060,107) \$13,419 (\$4,108) \$144,945
(\$476,991) (\$476,991) (\$476,991) \$3,914 (\$1,734) \$17,185 \$19,365	(\$293,567) (\$293,567) \$2,926 \$1 \$2,426 \$5,354	(\$2,060,107) (\$2,060,107) (\$2,060,107) \$13,419 (\$4,108) \$144,945 \$154,257
(\$476,991) (\$476,991) (\$476,991) \$3,914 (\$1,734) \$17,185 \$19,365	(\$293,567) (\$293,567) \$2,926 \$1 \$2,426 \$5,354 \$5,354	(\$2,060,107) (\$2,060,107) (\$2,060,107) \$13,419 (\$4,108) \$144,945 \$154,257 \$154,257
(\$476,991) (\$476,991) (\$476,991) \$3,914 (\$1,734) \$17,185 \$19,365 \$19,365 (\$1,161,888)	(\$293,567) (\$293,567) \$2,926 \$1 \$2,426 \$5,354 \$5,354 (\$1,095,806)	(\$2,060,107) (\$2,060,107) (\$2,060,107) \$13,419 (\$4,108) \$144,945 \$154,257 \$154,257 (\$5,020,142)
(\$476,991) (\$476,991) (\$476,991) \$3,914 (\$1,734) \$17,185 \$19,365 \$19,365 (\$1,161,888) (\$1,161,888)	(\$293,567) (\$293,567) \$2,926 \$1 \$2,426 \$5,354 \$5,354 (\$1,095,806) (\$1,095,806)	(\$2,060,107) (\$2,060,107) (\$2,060,107) \$13,419 (\$4,108) \$144,945 \$154,257 \$154,257 (\$5,020,142) (\$5,020,142)
(\$476,991) (\$476,991) (\$476,991) \$3,914 (\$1,734) \$17,185 \$19,365 (\$1,161,888) (\$1,161,888) (\$1,161,888)	(\$293,567) (\$293,567) \$2,926 \$1 \$2,426 \$5,354 \$5,354 (\$1,095,806) (\$1,095,806) (\$1,095,806)	(\$2,060,107) (\$2,060,107) (\$2,060,107) \$13,419 (\$4,108) \$144,945 \$154,257 \$154,257 (\$5,020,142) (\$5,020,142) (\$5,020,142)
(\$476,991) (\$476,991) (\$476,991) \$3,914 (\$1,734) \$17,185 \$19,365 \$19,365 (\$1,161,888) (\$1,161,888) (\$1,161,888) (\$1,743,456)	(\$293,567) (\$293,567) \$2,926 \$1 \$2,426 \$5,354 \$5,354 (\$1,095,806) (\$1,095,806) (\$1,095,806) (\$3,590,190)	(\$2,060,107) (\$2,060,107) (\$2,060,107) \$13,419 (\$4,108) \$144,945 \$154,257 \$154,257 (\$5,020,142) (\$5,020,142) (\$5,020,142) (\$12,813,501)
(\$476,991) (\$476,991) (\$476,991) \$3,914 (\$1,734) \$17,185 \$19,365 (\$1,161,888) (\$1,161,888) (\$1,161,888) (\$1,161,888) (\$1,161,888) (\$1,161,888)	(\$293,567) (\$293,567) \$2,926 \$1 \$2,426 \$5,354 \$5,354 (\$1,095,806) (\$1,095,806) (\$1,095,806) (\$1,095,806) (\$3,590,190) (\$3,590,190)	(\$2,060,107) (\$2,060,107) (\$2,060,107) \$13,419 (\$4,108) \$144,945 \$154,257 \$154,257 (\$5,020,142) (\$5,020,142) (\$5,020,142) (\$12,813,501) (\$12,813,501)
(\$476,991) (\$476,991) (\$476,991) \$3,914 (\$1,734) \$17,185 \$19,365 (\$1,161,888) (\$1,161,888) (\$1,161,888) (\$1,743,456) (\$1,743,456) (\$1,743,456)	(\$293,567) (\$293,567) \$2,926 \$1 \$2,426 \$5,354 \$5,354 (\$1,095,806) (\$1,095,806) (\$1,095,806) (\$3,590,190) (\$3,590,190) (\$3,590,190)	(\$2,060,107) (\$2,060,107) (\$2,060,107) \$13,419 (\$4,108) \$144,945 \$154,257 \$154,257 (\$5,020,142) (\$5,020,142) (\$5,020,142) (\$12,813,501) (\$12,813,501)
(\$476,991) (\$476,991) (\$476,991) \$3,914 (\$1,734) \$17,185 \$19,365 (\$1,161,888) (\$1,161,888) (\$1,161,888) (\$1,743,456) (\$1,743,456) (\$1,743,456) (\$1,743,456) (\$302,775)	(\$293,567) (\$293,567) \$2,926 \$1 \$2,426 \$5,354 \$5,354 (\$1,095,806) (\$1,095,806) (\$1,095,806) (\$1,095,806) (\$3,590,190) (\$3,590,190) (\$3,590,190) (\$3,590,190) (\$3,590,190)	(\$2,060,107) (\$2,060,107) (\$2,060,107) \$13,419 (\$4,108) \$144,945 \$154,257 (\$5,020,142) (\$5,020,142) (\$5,020,142) (\$12,813,501) (\$12,813,501) (\$12,813,501) (\$12,813,501)
(\$476,991) (\$476,991) (\$476,991) \$3,914 (\$1,734) \$17,185 \$19,365 (\$1,161,888) (\$1,161,888) (\$1,161,888) (\$1,743,456) (\$1,743,456) (\$1,743,456) (\$1,743,456) (\$302,775) (\$302,775) (\$302,775)	(\$293,567) (\$293,567) \$2,926 \$1 \$2,426 \$5,354 \$5,354 (\$1,095,806) (\$1,095,806) (\$1,095,806) (\$3,590,190) (\$3,590,190) (\$3,590,190) (\$302,775) (\$302,775) (\$302,775)	(\$2,060,107) (\$2,060,107) (\$2,060,107) \$13,419 (\$4,108) \$144,945 \$154,257 \$154,257 (\$5,020,142) (\$5,020,142) (\$12,813,501) (\$12,813,501) (\$12,813,501) (\$12,813,501) (\$12,11,099) (\$1,211,099) (\$1,211,099) (\$1,211,099)
(\$476,991) (\$476,991) (\$476,991) \$3,914 (\$1,734) \$17,185 \$19,365 (\$1,161,888) (\$1,161,888) (\$1,161,888) (\$1,743,456) (\$1,743,456) (\$1,743,456) (\$1,743,456) (\$302,775) (\$302,775)	(\$293,567) (\$293,567) \$2,926 \$1 \$2,426 \$5,354 \$5,354 (\$1,095,806) (\$1,095,806) (\$1,095,806) (\$1,095,806) (\$3,590,190) (\$3,590,190) (\$3,590,190) (\$3,590,190) (\$302,775) (\$302,775)	(\$2,060,107) (\$2,060,107) (\$2,060,107) \$13,419 (\$4,108) \$144,945 \$154,257 \$154,257 (\$5,020,142) (\$5,020,142) (\$12,813,501) (\$12,813,501) (\$12,813,501) (\$12,11,099) (\$1,211,099) (\$1,211,099)
(\$476,991) (\$476,991) (\$476,991) \$3,914 (\$1,734) \$17,185 \$19,365 (\$1,161,888) (\$1,161,888) (\$1,161,888) (\$1,743,456) (\$1,743,456) (\$1,743,456) (\$1,743,456) (\$302,775) (\$302,775) (\$302,775)	(\$293,567) (\$293,567) \$2,926 \$1 \$2,426 \$5,354 \$5,354 (\$1,095,806) (\$1,095,806) (\$1,095,806) (\$3,590,190) (\$3,590,190) (\$3,590,190) (\$302,775) (\$302,775) (\$302,775)	(\$2,060,107) (\$2,060,107) (\$2,060,107) \$13,419 (\$4,108) \$144,945 \$154,257 \$154,257 (\$5,020,142) (\$5,020,142) (\$12,813,501) (\$12,813,501) (\$12,813,501) (\$12,813,501) (\$12,11,099) (\$1,211,099) (\$1,211,099) (\$1,211,099)

	\$81,500	\$126,080
	\$81,500	\$126,080
	\$81,500	\$126,080
\$418,195	\$265,219	\$1,744,273
\$418,195	\$265,219	\$1,744,273
\$418,195	\$265,219	\$1,744,273
\$1,498,383	\$3,577,911	\$11,984,057
\$1,498,383	\$3,577,911	\$11,984,057
\$1,498,383	\$3,577,911	\$11,984,057
\$1,076,388	\$352,874	\$675,187
\$1,076,388	\$352,874	\$675,187
\$1,076,388	\$352,874	\$675,187
\$317,093	\$317,093	\$1,268,372
\$317,093	\$317,093	\$1,268,372
\$317,093	\$317,093	\$1,268,372
\$24,410	\$7,184	\$67,036
(\$969)	\$3	(\$27,278)
\$220,957	\$1,777	\$293,500
\$244,398	\$8,964	\$333,258
\$244,398	\$8,964	\$333,258
	(\$1,072,500)	(\$2,784,375)
\$1,803	(\$21,462)	(\$37,685)
\$1,803	(\$1,093,962)	(\$2,822,060)
\$1,803	(\$1,093,962)	(\$2,822,060)
\$34,704	\$34,704	\$138,816
\$34,704	\$34,704	\$138,816
\$34,704	\$34,704	\$138,816

Entity	6F
Entity Description	PSNH - Generation dba Eversource Energy
Line of Business	(All)
Line of Business Description	(All)
Attachment	MBP-1
Category	SCRC: Part 2 Expense

Daga I in a	Catagory Degarintion	EEDC Assessed
Page_Line	Category Description	FERC Account
Page 5, Line 17	O&M	500000
		506000
		510000
		512000
		513000
		514000
		544000
		925000
	O&M Total	
	Property Tax	419000
	Property Tax Total	

Page 5, Line 17 Total

Grand Total

		Month Number	
FERC Account Description	Accounting Entry	202202	202203
Operation Supervision + Eng - Steam	Residual Gen O&M	\$111	\$111
Misc Steam Power Exp-Other	Residual Gen O&M	(\$38)	
Maint Supervision + Eng Steam	Residual Gen O&M	\$111	\$211
Maintenance of Boiler Plant Steam	Residual Gen O&M	(\$36,716)	
Maint of Electric Plant Steam	Residual Gen O&M	(\$568)	
Maint of Misc Steam Plant	Residual Gen O&M	(\$13,211)	
Maint of Elect Plant Hydro	Residual Gen O&M		(\$1,095)
Injuries and Damages	Residual Gen O&M	\$44	\$79
		(\$50,267)	(\$694)
Interest + Dividend Income	Residual Gen O&M	(\$0)	
		(\$0)	
		(\$50,267)	(\$694)
		(\$50,267)	(\$694)

202204	202205	C 15 (1)
202204	202205	Grand Total
\$111	\$111	\$443
		(\$38)
\$10	\$110	\$442
		(\$36,716)
		(\$568)
		(\$13,211)
		(\$1,095)
(\$0)	\$152	\$275
\$121	\$373	(\$50,468)
		(\$0)
		(\$0)
\$121	\$373	(\$50,468)
\$121	\$373	(\$50,468)
		,

Entity 06

Entity Description PSNH - Distribution dba Eversource Energy

Line of Business 12310

Line of Business Description Transition SCRC-CTA-CTC

Attachment MBP-2, 4, 6, 8 & 10 Category SCRC: Retail Revenues

Sum of Amount

Page Line FERC Account

Page 2 440000

440000 Total 442010

442010 Total 442020

442020 Total 444000

444000 Total

Page 2 Total

Grand Total

SCRC kWh Sales (Monthly)

SCRC kWh Sales (Cumulative)

Approved SCRC Adder Rates (cents per kWh):

RGGI Rebate/Refund

Ch. 340 Burgess PPA above Market

Net Metering

Environmental Remediation

- (B) DE 20-095 Order No. 26,451 (1/29/2021)
- (C) DE 21-117 Order No. 26,502 (7/29/2021)

Total SCRC Retail Revenues (per book)

MBP-4, Page 2, Line 9 - RGGI Refund Revenues

MBP-6, Page 2, Line 1 - Ch. 340 Adder Revenues

MBP-10, Page 2, Line 1 - Net Metering Adder Revenues

MBP-8, Page 2, Line 1 - Environmental Remediation Adder Revenues

Subtotal: SCRC Adder Retail Revenues

Net SCRC Retail Revenues

MBP-2, Page 2, Line 5 - Part 1 & Part 2 Retail Revenues

		Month Number
FERC Account Description	Accounting Entry	202102
Residential Sales	Billed	(\$3,558,458)
	Unbilled	(\$274,175)
Residential Sales Total		(\$3,832,633)
		(\$3,832,633)
Commercial Sales	Billed	(\$2,499,992)
	Unbilled	(\$251,409)
Commercial Sales Total		(\$2,751,401)
		(\$2,751,401)
Industrial Sales	Billed	(\$778,385)
	Unbilled	(\$70,564)
Industrial Sales Total		(\$848,949)
		(\$848,949)
Public Street + Highway Lighting	Billed	(\$20,402)
	Unbilled	(\$461)
Public Street + Highway Lighting Total		(\$20,863)
		(\$20,863)
		(\$7,453,847)
		(\$7,453,847)

634,897,941 634,897,941

(B) (0.198) 0.266 0.211 0.049

\$ (7,453,847)

\$ (1,257,098)

	1,688,829 1,339,635 311,100
\$	2,082,465
\$	(5,371,381)
\$	5,371,381

202103	202104	202105	202106	202107
(\$4,259,186)	(\$3,637,595)	(\$3,109,060)	(\$3,910,267)	(\$4,621,595)
(\$201,696)	\$406,748	(\$188,445)	(\$567,759)	(\$39,425)
(\$4,460,882)	(\$3,230,848)	(\$3,297,505)	(\$4,478,026)	(\$4,661,020)
(\$4,460,882)	(\$3,230,848)	(\$3,297,505)	(\$4,478,026)	(\$4,661,020)
(\$3,251,231)	(\$3,655,345)	(\$2,844,562)	(\$3,350,370)	(\$3,634,617)
(\$278,959)	(\$138,672)	\$8,977	(\$382,156)	\$150,399
(\$3,530,191)	(\$3,794,018)	(\$2,835,585)	(\$3,732,526)	(\$3,484,218)
(\$3,530,191)	(\$3,794,018)	(\$2,835,585)	(\$3,732,526)	(\$3,484,218)
(\$978,882)	(\$986,745)	(\$965,500)	(\$1,059,901)	(\$1,096,212)
(\$68,771)	\$15,529	(\$121,717)	(\$79,592)	\$75,020
(\$1,047,653)	(\$971,216)	(\$1,087,217)	(\$1,139,493)	(\$1,021,192)
(\$1,047,653)	(\$971,216)	(\$1,087,217)	(\$1,139,493)	(\$1,021,192)
(\$15,362)	(\$16,101)	(\$15,035)	(\$14,555)	(\$14,981)
\$385	(\$30)	\$42	\$21	(\$17)
(\$14,977)	(\$16,130)	(\$14,993)	(\$14,534)	(\$14,998)
(\$14,977)	(\$16,130)	(\$14,993)	(\$14,534)	(\$14,998)
(\$9,053,702)	(\$8,012,212)	(\$7,235,300)	(\$9,364,579)	(\$9,181,427)
(\$9,053,702)	(\$8,012,212)	(\$7,235,300)	(\$9,364,579)	(\$9,181,427)
635,109,413	555,214,077	584,759,875	713,163,658	698,524,724
1,270,007,353	1,825,221,430	2,409,981,304	3,123,144,962	3,821,669,686

\$ (9,053,702) \$	(8,012,212) \$	(7,235,300) \$	(9,364,579) \$	(9,181,427)
\$ (1,257,517) \$	(1,099,324) \$	(1,157,825) \$	(1,412,064) \$	(1,383,079)

1,689,391	1,476,869	1,555,461	1,897,015	1,858,076
1,340,081	1,171,502	1,233,843	1,504,775	1,473,887
311,204	272,055	286,532	349,450	342,277
\$ 2,083,159 \$	1,821,102 \$	1,918,012 \$	2,339,177 \$	2,291,161
\$ (6,970,543) \$	(6,191,110) \$	(5,317,287) \$	(7,025,402) \$	(6,890,266)
\$ 6,970,543 \$	6,191,110 \$	5,317,287 \$	7,025,402 \$	6,890,266

202108	202109	202110	202111	202112
(\$3,728,554)	(\$2,899,586)	(\$2,041,231)	(\$2,096,529)	(\$2,652,603)
\$135,552	\$1,083,656	\$74,814	(\$88,947)	(\$268,331)
(\$3,593,002)	(\$1,815,931)	(\$1,966,417)	(\$2,185,476)	(\$2,920,934)
(\$3,593,002)	(\$1,815,931)	(\$1,966,417)	(\$2,185,476)	(\$2,920,934)
(\$3,056,660)	(\$1,893,596)	(\$2,063,027)	(\$2,028,258)	(\$2,169,804)
\$15,314	\$1,116,856	(\$419,500)	(\$23,043)	(\$11,333)
(\$3,041,346)	(\$776,740)	(\$2,482,528)	(\$2,051,301)	(\$2,181,137)
(\$3,041,346)	(\$776,740)	(\$2,482,528)	(\$2,051,301)	(\$2,181,137)
(\$985,185)	(\$761,487)	(\$682,143)	(\$660,451)	(\$647,250)
(\$38,221)	\$294,652	(\$74,754)	\$739	\$28,926
(\$1,023,406)	(\$466,835)	(\$756,897)	(\$659,712)	(\$618,324)
(\$1,023,406)	(\$466,835)	(\$756,897)	(\$659,712)	(\$618,324)
(\$4,496)	(\$4,723)	(\$5,191)	(\$5,882)	(\$3,806)
\$433	(\$11)	(\$19)	(\$29)	\$88
(\$4,063)	(\$4,733)	(\$5,211)	(\$5,910)	(\$3,717)
(\$4,063)	(\$4,733)	(\$5,211)	(\$5,910)	(\$3,717)
(\$7,661,817)	(\$3,064,239)	(\$5,211,053)	(\$4,902,399)	(\$5,724,113)
(\$7,661,817)	(\$3,064,239)	(\$5,211,053)	(\$4,902,399)	(\$5,724,113)
783,327,105	614,903,750	594,923,122	603,675,504	682,718,850
4,604,996,791	5,219,900,541	5,814,823,663	6,418,499,167	7,101,218,017
(C)				
(0.279)				
0.247				
0.228				
0.037				

(5,211,053) \$

(1,659,836) \$

(4,902,399) \$

(1,684,255) \$

(5,724,113)

(1,904,786)

\$

\$

(7,661,817) \$

(2,185,483) \$

(3,064,239) \$

(1,715,581) \$

1,934,818	1,518,812	1,469,460	1,491,078	1,686,316
1,785,986	1,401,981	1,356,425	1,376,380	1,556,599
289,831	227,514	220,122	223,360	252,606
\$ 1,825,152 \$	1,432,726 \$	1,386,171 \$	1,406,564 \$	1,590,735
\$ (5,836,665) \$	(1,631,514) \$	(3,824,882) \$	(3,495,835) \$	(4,133,378)
\$ 5,836,665 \$	1,631,514 \$	3,824,882 \$	3,495,835 \$	4,133,378

202201	Grand Total
(\$3,000,396)	(\$39,515,061)
(\$161,150)	(\$89,159)
(\$3,161,545)	(\$39,604,220)
(\$3,161,545)	(\$39,604,220)
(\$2,280,857)	(\$32,728,319)
(\$24,674)	(\$238,201)
(\$2,305,531)	(\$32,966,521)
(\$2,305,531)	(\$32,966,521)
(\$636,603)	(\$10,238,742)
\$19,066	(\$19,689)
(\$617,537)	(\$10,258,431)
(\$617,537)	(\$10,258,431)
(\$6,085)	(\$126,617)
(\$97)	\$307
(\$6,182)	(\$126,311)
(\$6,182)	(\$126,311)
(\$6,090,795)	(\$82,955,482)
(\$6,090,795)	(\$82,955,482)

732,362,451 7,833,580,468 7,833,580,468

```
$ (6,090,795) $ (82,955,482)
```

\$ (2,043,291) \$ (18,760,137)

1,808,935	20,075,061
1,669,786	17,210,880
270,974	3,357,025
\$ 1,706,405	\$ 21,882,829
\$ (4,384,390)	\$ (61,072,654)
\$ 4,384,390	\$ 61,072,654

Entity	06
Entity Description	PSNH - Distribution dba Eversource Energy
Line of Business	12310
Line of Business Description	Transition SCRC-CTA-CTC
Attachment	MBP-2

Sum of Amount	
Page_Line	Category
Page 3, Line 21	SCRC: Part 1 RRB Expense

	SCRC: Part 1 RRB Expense Total
age 3, Line 21 Total	

Page 3, Line 21 Total	
Page 5, Line 16	SCRC: Part 2 Expense

SCRC: Part 2 Expense Total SCRC: Part 2 Revenues

SCRC: Part 2 Revenues Total

Page 5, Line 16 Total
Page 5, Line 17 SCRC: Part 2 Expense

	SCRC: Part 2 Expense Total	
Page 5, Line 17 Total		
Page 5, Line 18	SCRC: Part 2 Expense	
	SCRC: Part 2 Expense Total	
Page 5, Line 18 Total		
Page 5, Line 19	SCRC: Part 2 Expense	
	SCRC: Part 2 Expense Total	
Page 5, Line 19 Total		
Page 5, Line 2	SCRC: Part 2 Expense	
	SCRC: Part 2 Expense Total	
Page 5, Line 2 Total		
Page 5, Line 3	SCRC: Part 2 Revenues	
	SCRC: Part 2 Revenues Total	
Page 5, Line 3 Total		
Page 5, Line 5	SCRC: Part 2 Expense	
	SCRC: Part 2 Expense Total	
Page 5, Line 5 Total		
Page 5, Line 6	SCRC: Part 2 Revenues	
	SCRC: Part 2 Revenues Total	
Page 5, Line 6 Total	Serc. Tart 2 Revenues Total	
Page 5, Line 8	SCRC: Part 2 Expense	
Dago & Line O T-4-1	SCRC: Part 2 Expense Total	
Page 5, Line 8 Total		

D (I : 20	CCDC B 42 E
Page 6, Line 20	SCRC: Part 2 Expense
D (1: 20 T 1)	SCRC: Part 2 Expense Total
Page 6, Line 20 Total	CCD C D (A D
Page 6, Line 23	SCRC: Part 2 Revenues
	CCDC D (AD T)
D (11 00 T)	SCRC: Part 2 Revenues Total
Page 6, Line 23 Total	COD C D 14 F
Page 6, Line 25	SCRC: Part 2 Expense
	SCDC: Part 2 Ermanga Tatal
Page 6, Line 25 Total	SCRC: Part 2 Expense Total
Page 6, Line 38	SCDC: Davt 2 Evnance
rage 0, Line 36	SCRC: Part 2 Expense SCRC: Part 2 Expense Total
Page 6, Line 38 Total	SCRC. Tart 2 Expense Total
Page 6, Line 3	SCRC: Part 2 Revenues
rage o, Line 3	SCRC. Tart 2 Revenues
	SCRC: Part 2 Revenues Total
Page 6, Line 3 Total	SCRC. Tart 2 Revenues Total
Page 6, Line 16	SCRC: Part 2 Revenues
rage of Line to	Serie. Tare 2 Revenues
	SCRC: Part 2 Revenues Total
Page 6, Line 16 Total	
Page 6, Line 28	SCRC: Part 2 Revenues
9 /	
	SCRC: Part 2 Revenues Total
Page 6, Line 28 Total	
Page 6, Line 32	SCRC: Part 2 Expense
	SCRC: Part 2 Expense Total
Page 6, Line 32 Total	
Page 6, Line 22	SCRC: Part 2 Expense
	SCRC: Part 2 Expense Total
Page 6, Line 22 Total	
Page 6, Lines 2, 10 & 11	SCRC: Part 2 Expense
	SCRC: Part 2 Expense Total
Page 6, Lines 2, 10 & 11 Tot	
Page 6, Lines 2 & 10	SCRC: Part 2 Expense
	SCRC: Part 2 Expense Total
Page 6, Lines 2 & 10 Total	
Page 6, Line 15	SCRC: Part 2 Expense

Page 6, Line 15	SCRC: Part 2 Expense
	SCRC: Part 2 Expense Total
Page 6, Line 15 Total	-
Page 6, Line 6	SCRC: Part 2 Expense
	SCRC: Part 2 Expense Total
Page 6, Line 6 Total	
Page 6, Line 39	SCRC: Part 2 Revenues
	SCDC - Devid 2 Devision Tedel
D (I) 20 T (I	SCRC: Part 2 Revenues Total
Page 6, Line 39 Total	
Page 6, Line 40	SCRC: Part 2 Expense
	SCRC: Part 2 Expense Total
Page 6, Line 40 Total	
Page 6, Line 27	SCRC: Part 2 Expense
	SCRC: Part 2 Expense Total
Page 6, Line 27 Total	
Grand Total	

Category Description	FERC Account
RRB Recovery	407RRB
	419000
	421640
	427RRB
Capacity	555410
ISONE Sch 2	575700
ISONE Sch 3	575710
Misc PP	555350
VT Yankee	555360
Capacity	447210
Energy	447120
O&M	547000
	920000
	922000
	923000
	926000

O&M	926SVC 928000 930200
O&M	923000 924000
Deferred Income Taxes	410100 411112
Energy	555000
Energy	447110
Capacity	555400
Capacity	447210
ISONE Sch 2	575700
ISONE Sch 3 Misc PP	575710 555618

REC	555000	_
Energy	447110	_
ISONE Sch 2 ISONE Sch 3 Misc PP	575700 575710 555618	_
REC	555000	
Energy	447110	_
Capacity	447210	_
Capacity	447210	_
REC	555000	_
Energy	555000	
Energy	555000	_
Energy	555000	_
Capacity	555400	_

Capacity	555400	
ISONE Sch 2	575700	_
ISONE Sch 3	575710	
Misc PP	555618	
REC	456020	_
REC	555000	
Capacity	555400	_
		_

FERC Account Description

RRB Regulatory Debits Interest + Dividend Income Expenses Assoc w Fees RRB Interest

Purchased Power Capacity ISO NE

Trans Market Facilitation Monitoring + Compliance

Trans Market Facilitation Monitoring + Compliance ISO Sch 3 Misc Purchase Power ISO-NE Purchased Power - VT Yankee Nuclear Power Corp 36

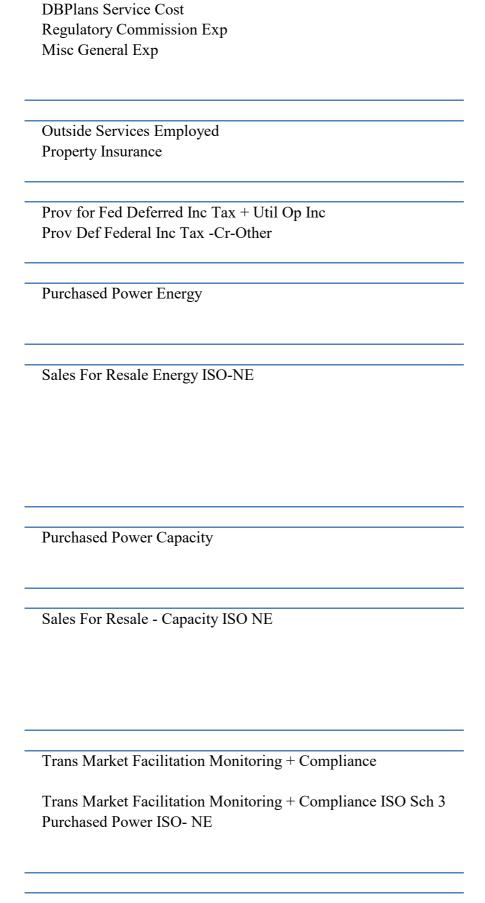
Sales For Resale - Capacity ISO NE

Sales For Resale Misc - ISO NE

Fuel Costs -Other Adm + Gen Salaries

Administrative Exp Transferred Cr Outside Services Employed

Employee Pension and Benefits



Purchased Power Energy
Sales For Resale Energy ISO-NE
Trans Market Facilitation Monitoring + Compliance Trans Market Facilitation Monitoring + Compliance ISO Sch 3 Purchased Power ISO- NE
Purchased Power Energy
Sales For Resale Energy ISO-NE
Sales For Resale - Capacity ISO NE
Sales For Resale - Capacity ISO NE
Purchased Power Energy
Purchased Power Capacity

Purchased Power Capacity
Trans Market Facilitation Monitoring + Compliance Trans Market Facilitation Monitoring + Compliance ISO Sob 3
Trans Market Facilitation Monitoring + Compliance ISO Sch 3 Purchased Power ISO- NE
Electric Rec Revenues
Purchased Power Energy
Purchased Power Capacity

Accounting Entry	Field Work Order
Amortization	RRBNFM06
Dividend & Interest Income	RRBNFM06
Expenses & Fees	RRBNFM06
Interest	RRBNFM06
ISONE/Other	NFMFWO06
	PPCOT006
	PPCWS006
ISONE/Other	NFMFWO06
	NXSD2006
ISONE/Other	NFMFWO06
ISONE/Other	PPMSC006
ISONE/Other	PPCVT006
ISONE/Other	NFMFWO06
	OROR0006
ISONE/Other	ARRR0006
	FTRR0006
	NFMFWO06
Residual Gen O&M	NFMAWO06
Residual Gen O&M	LGCIO006
Residual Gen Galvi	NHGEN106
Residual Gen O&M	ASEE0006
Residual Gen O&M	DVGRL006
Tronging Con Contra	NHGEN106
Residual Gen O&M	CPN6FP06
Ziosiani Gui Guiti	CPNE6F06
	CSN6FP06
	NFMAWO06
	NFMPEN6F
	PEBACF06
	PSBACF06
Residual Gen O&M	NFMPEN6F
	-

Residual Gen O&M	NFMPEN6F
Residual Gen O&M	DVLGEX06
Residual Gen O&M	NHGEN106
	TRDC0106
NEIL Credit	NFMAWO06
NEIL Credit	NFMFWO06
EDIT	NFMFWO06
EDIT	NFMFWO06
Non Wood IPP	IPPCO206
- 10-11 11 00 11 1	PPEX0006
Non Wood IPP	ERMBB006
TON WOOD III	ERMIG006
	ERMIN006
	ERMIP006
	ERMLW006
	NFMFWO06
Non Wood IPP	PPCO0006
	PPCWD006
Non Wood IPP	FCMBB006
	FCMIG006
	FCMIP006
	FCMLW006
	NFMFWO06
Non Wood IPP	IS2IP006
	NXSD2006
Non Wood IPP	IS3IP006
	NFMFWO06
Non Wood IPP	PPMIP006

Burgess PPA	RNHC1006
Lempster PPA	ERMLW006
	NFMFWO06
Lempster PPA	IS2LW006
Lempster PPA	IS3LW006
Lempster PPA	NFMFWO06
	PPMLW006
PPA Class I REC Transfer to ES	NFMFWO06
Burgess PPA	ERMBB006
. 8	NFMFWO06
Burgess PPA	FCMBB006
Bui gess I I A	NFMFWO06
Lomnston DDA	FCMLW006
Lempster PPA	NFMFWO06
Lempster PPA	NFMFWO06
•	
Lempster PPA	IPPLW006
•	IPPWD006
Burgess PPA	IPPBB006
	IPPWD006
Burgess PPA - Ch 340 above Market	BURGD006
Burgess PPA	PPCBB006

Burgess PPA	PPCWD006
Burgess PPA	IS2BB006
Burgess PPA	IS3BB006
Burgess PPA	NFMFWO06
	PPMBB006
Burgess PPA	RECBB006
Lempster PPA	RECPR006
RPS True Up 2020	NFMFWO06
Lempster PPA	PPCLW006
	PPCO0006
	PPCWD006

	Month Number	
Field Work Order Description	202102	202103
NFM RRB AWO 06	\$5,260,427	\$3,526,881
NFM RRB AWO 06	(\$267)	(\$272)
NFM RRB AWO 06	\$58,953	\$51,000
NFM RRB AWO 06	\$1,548,123	\$1,548,123
	\$6,867,235	\$5,125,732
	\$6,867,235	\$5,125,732
CA FWO - NFM Direct Charge 06	\$1,973	\$1,872
ISO NE Purch Pwr Capacity Exp-Op Re		
ISO NE Purch Pwr Capacity Exp-Billi		
CA FWO - NFM Direct Charge 06	\$26,811	\$28,380
PSNH-IPPS	(\$1,161)	(\$1,234)
CA FWO - NFM Direct Charge 06	\$7,492	\$361
ISO NE Misc Purchase Power Exp		
Purchase Power VT Yankee	\$3,580	\$3,704
	\$38,694	\$33,082
CA FWO - NFM Direct Charge 06	(\$888)	(\$995)
ISO NE Op Reserve Other Revenue		
ISO-NE ARR Revenue		
ISO-NE FTR Settlement Revenue		
CA FWO - NFM Direct Charge 06	(\$0)	(\$5)
	(\$888)	(\$999)
	\$37,806	\$32,083
CA AWO - NFM Direct Charge 06		
Legal Claims & Insurance-PSNH GEN		
PSNH Generation Operating Company AS&E		
Divestiture General	\$10,093	\$70
PSNH Generation Operating Company		
Legacy 6F pension	(\$684,468)	(\$684,468)
LEGACY 6F NON SERP	\$68	\$68
LEGACY 6F PENSION SVC	\$35,449	\$35,449
CA AWO - NFM Direct Charge 06		
Legacy 6F pension		
LEGACY 6F CA AWO PT-EMPL BFS AC		
LEGACY 6F SVC PT-EMPL BFS AC		
Legacy 6F pension	(\$558,897)	(\$558,897)

Legacy 6F pension	\$558,897	\$558,897
Legal Expense Divestiture	·	\$43,642
PSNH Generation Operating Company		
Debt Compliance Fees		
·	(\$655,359)	(\$605,238)
	(\$655,359)	(\$605,238)
CA AWO - NFM Direct Charge 06		(\$179,039)
CA FWO - NFM Direct Charge 06		(\$454,039)
		(\$633,078)
		(\$633,078)
CA FWO - NFM Direct Charge 06	(\$132,809)	(\$132,809)
CA FWO - NFM Direct Charge 06	(\$357,568)	(\$357,568)
	(\$490,377)	(\$490,377)
	(\$490,377)	(\$490,377)
Non Wood IPP Energy Expense	\$207,967	\$93,153
Purchase Pwr-Energy-over contract		
	\$207,967	\$93,153
	\$207,967	\$93,153
Energy Revenue at Mkt-Burgess Bioma	pense Divestiture eneration Operating Company inpliance Fees (\$655,359) (\$655,359) (\$655,359) (\$655,359) (\$655,359) (\$0 - NFM Direct Charge 06 (\$132,809) (\$0 - NFM Direct Charge 06 (\$132,809) (\$0 - NFM Direct Charge 06 (\$132,809) (\$3490,377) (\$490,377) (\$490,377) (\$490,377) (\$490,377) (\$490,377) (\$490,377) (\$490,377) (\$490,377) (\$490,377) (\$490,377) (\$490,377) (\$490,377) (\$207,967 Evenue at Mkt-Burgess Bioma Evenue at Mkt-Burgess Bioma Evenue at Mkt-Oth IPPs Group Host (\$207,967) Evenue at Mkt-Oth IPPs Net Meter (\$100,000) Evenue at Mkt-Oth IPPs Net Meter (\$224,440) (\$224,440	
Energy Rev Mkt-Oth IPPs Group Host		
Energy Rev Mkt-Oth IPPs Net Meter		
Energy Rev at Mkt-Oth IPP Net Meter		
Energy Revenue at Mkt-Lempster Wind		
CA FWO - NFM Direct Charge 06	(\$224,440)	(\$113,343)
	(\$224,440)	(\$113,343)
	(\$224,440)	(\$113,343)
Non Wood IPP Capacity Exp	\$1,949	\$1,958
Wood(Renewable) IPP Capacity Exp	\$25,074	\$25,128
	\$27,023	\$27,086
	\$27,023	\$27,086
Fwd Capacity Mkt Rev-Burgess Biomas		
Fwd Capacity Mkt Rev-Oth IPPs Group		
Fwd Capacity Mkt Rev-Other IPPs		
FwdCapacity Mkt Rev-Lempster Wind		
CA FWO - NFM Direct Charge 06	(\$33,647)	(\$38,120)
	(\$33,647)	(\$38,120)
	(\$33,647)	(\$38,120)
ISO-NE Schd 2 Exp-Other IPPs		
PSNH-IPPS		
ISO-NE Sch 3 Exp-Other IPPs		
CA FWO - NFM Direct Charge 06	(\$40,020)	(\$2,470)
ISO NE Misc Purch Pwr-Oth IPPs		
	(\$40,020)	(\$2,470)
	(\$40,020)	(\$2,470)
<u> </u>		

Energy Revenue at Mkt-Lempster Wind		
CA FWO - NFM Direct Charge 06	(\$414,918)	(\$322,355)
	(\$414,918)	(\$322,355)
	(\$414,918)	(\$322,355)
ISO-NE Schd 2 Exp-Lempster Wind		
IS3BB006		
CA FWO - NFM Direct Charge 06	\$95,282	\$26,159
ISO NE Misc Purch Pwr Energy-Lempst		
	\$95,282	\$26,159
	\$95,282	\$26,159
CA FWO - NFM Direct Charge 06	(\$1,063,711)	(\$1,196,135)
	(\$1,063,711)	(\$1,196,135)
	(\$1,063,711)	(\$1,196,135)
Energy Revenue at Mkt-Burgess Bioma		
CA FWO - NFM Direct Charge 06	(\$3,165,448)	(\$1,535,344)
	(\$3,165,448)	(\$1,535,344)
	(\$3,165,448)	(\$1,535,344)
Fwd Capacity Mkt Rev-Burgess Biomas		
CA FWO - NFM Direct Charge 06	(\$346,318)	(\$346,318)
	(\$346,318)	(\$346,318)
	(\$346,318)	(\$346,318)
FwdCapacity Mkt Rev-Lempster Wind		
CA FWO - NFM Direct Charge 06	(\$44,309)	(\$44,309)
	(\$44,309)	(\$44,309)
	(\$44,309)	(\$44,309)
CA FWO - NFM Direct Charge 06		
Purchase Power Energy Exp-Lempster		
Wood(Renewable) IPP Energy Exp	\$289,207	\$411,288
wood(Renewable) II I Energy Exp	\$289,207	\$411,288
	\$289,207	\$411,288
Purchase Pwer Energy Exp-Burgess Bi	Ψ207,207	\$111,200
Wood(Renewable) IPP Energy Exp	\$2,812,627	\$1,494,887
wood(Renewable) If I Energy Exp	\$2,812,627 \$2,812,627	\$1,494,887
	\$2,812,627	\$1,494,887
Burgess Bio Power-Ch.340 Defrd cost	\$127,626	\$1,894,738
Dangeloo Dio 1 ower Cir. 270 Della cost	\$127,626 \$127,626	\$1,894,738
	\$127,626	\$1,894,738
Purchase Pwr Capacity Exp-Burgess	Ψ121,02U	Ψ1,0/7,/30
Non Wood IPP Capacity Exp	\$22,165	\$22,213
Tion wood if I Capacity Exp	ψ44,103	Ψ44,413

Wood(Renewable) IPP Capacity Exp	\$285,121	\$285,073
, , , , , , , , , , , , , , , , , , , ,	\$307,286	\$307,286
	\$307,286	\$307,286
ISO-NE Schd 2 Exp-Burgess Biomass		
ISO-NE Sch 3 Exp-Burgess Biomass		
CA FWO - NFM Direct Charge 06	(\$3,434)	\$45,531
ISO NE Misc Purch Pwr Energy Exp-Bu		
	(\$3,434)	\$45,531
	(\$3,434)	\$45,531
Sale of Rec's-Burgess Biomass	\$0	(\$1,700,000)
Purch REC's-Lempster Wind Project	(\$21,176)	\$0
	(\$21,176)	(\$1,700,000)
	(\$21,176)	(\$1,700,000)
CA FWO - NFM Direct Charge 06		
Purchase Pwr Capacity Exp-Lempster		
Non Wood IPP Capacity Exp	\$2,908	\$2,915
Wood(Renewable) IPP Capacity Exp	\$37,413	\$37,407
, 1 J T	\$40,322	\$40,322
	\$40,322	\$40,322
	\$4,309,224	\$2,471,176
	\$4,307,444	\$2,4/1,1/

202108	202107	202106	202105	202104
\$3,508,424	\$2,899,579	\$2,441,951	\$2,706,508	\$3,045,634
(\$153)	(\$140)	(\$336)	(\$484)	(\$425)
\$53,771	\$51,547	\$52,897	\$32,750	\$64,299
\$1,492,419	\$1,548,123	\$1,548,123	\$1,548,123	51,548,123
\$5,054,461	\$4,499,109	\$4,042,635	\$4,286,897	\$4,657,632
\$5,054,461	\$4,499,109	\$4,042,635	\$4,286,897	64,657,632
	\$2,638			(\$8,178)
\$2	\$1,528	\$1	\$34	\$87
\$1,062	\$1,630	\$1,484	\$1,873	\$1,870
\$896	\$1	\$3		
\$3,306	\$2,644	\$3,304	\$3,277	\$3,329
\$5,266	\$8,439	\$4,793	\$5,183	(\$2,893)
(\$605)	(\$849)	(\$1,362)	(\$248)	(\$875)
			(\$26)	(\$1,052)
(\$605)	(\$849)	(\$1,362)	(\$274)	(\$1,927)
\$4,661	\$7,590	\$3,430	\$4,910	(\$4,819)
\$106			(\$15,214)	
	\$1,237	(\$1,237)		\$0
(\$620,969)	(\$620,969)	(\$493,969)	(\$684,468)	(\$684,468)
(\$020,707)	\$68	\$68	\$68	\$68
\$68		/ do	Φ 3 = 44 0	Φ 3 = 4 4 0
	\$18,498	(\$15,403)	\$35,449	\$35,449
\$68		(\$15,403)	\$35,449	\$35,449
\$68 \$18,498	\$18,498	(\$15,403)	\$35,449	\$35,449

\$558,897	\$558,897	\$495,613	\$527,783	\$527,783
\$34,569	\$69,076	\$43,712	\$22,288	(\$61,900)
40 1,000	402,670	¥ .5,1 ==	+ ,- • •	(40-3500)
(\$614,381)	(\$595,088)	(\$466,829)	(\$1,931,823)	(\$3,016,478)
(\$614,381)	(\$595,088)	(\$466,829)	(\$1,931,823)	(\$3,016,478)
(\$132,809)	(\$132,809)	(\$132,809)	(\$132,809)	(\$132,809)
(\$357,568)	(\$357,568)	(\$357,568)	(\$357,568)	(\$357,568)
(\$490,377)	(\$490,377)	(\$490,377)	(\$490,377)	(\$490,377)
(\$490,377)	(\$490,377)	(\$490,377)	(\$490,377)	(\$490,377)
\$136,328	\$118,433	\$158,406	\$169,896	\$220,116
	\$0	\$0		
\$136,328	\$118,433	\$158,406	\$169,896	\$220,116
\$136,328	\$118,433	\$158,406	\$169,896	\$220,116
(\$1,534,815)				
(\$149,862)				
(\$4,294)				
(\$242,084)	(\$125,003)	(\$163,533)	(\$200,623)	(\$250,644)
(\$321,499)				
\$2,124,694				
(\$127,860)	(\$125,003)	(\$163,533)	(\$200,623)	(\$250,644)
(\$127,860)	(\$125,003)	(\$163,533)	(\$200,623)	(\$250,644)
\$27,083	\$27,061	\$24,761	\$24,761	\$24,761
\$27,083	\$27,061	\$24,761	\$24,761	\$24,761
\$27,083	\$27,061	\$24,761	\$24,761	\$24,761
(\$346,318)				
(\$28,520)				
(\$70,429)	(\$35,214)	(\$35,214)	(\$20,219)	(\$27,717)
(\$44,309)				
\$454,361				
(\$35,214)	(\$35,214)	(\$35,214)	(\$20,219)	(\$27,717)
(\$35,214)	(\$35,214)	(\$35,214)	(\$20,219)	(\$27,717)
\$1,434	\$1,610	\$2,709	\$2,515	\$1,961
(\$2,144)	(\$2,009)	(\$1,637)	(\$1,898)	(\$1,780)
\$28	\$499	(\$296)	\$20	(\$1,207)
\$2,202				
(\$34,449)	(\$6,621)	(\$10,050)	(\$270)	(\$15,287)
(\$32,930)	(\$6,521)	(\$9,274)	\$368	(\$16,313)
(\$32,930)	(\$6,521)	(\$9,274)	\$368	(\$16,313)

\$2,683,641				\$7,736,969
\$2,683,641				\$7,736,969
\$2,683,641				\$7,736,969
(\$147,566)	(\$127,358)	(\$161,814)	(\$118,017)	(\$126,541)
(\$147,566)	(\$127,358)	(\$161,814)	(\$118,017)	(\$126,541)
(\$147,566)	(\$127,358)	(\$161,814)	(\$118,017)	(\$126,541)
\$3,058	\$3,434	\$2,630	\$2,040	\$1,728
\$59	\$1,064	(\$288)	\$17	(\$1,064)
(\$12,826)	\$5,852	\$248	\$332	\$522
(\$9,710)	\$10,351	\$2,590	\$2,388	\$1,186
(\$9,710)	\$10,351	\$2,590	\$2,388	\$1,186
(\$1,047,284)	(\$717,696)	(\$1,064,270)	(\$1,247,614)	(\$1,261,030)
(\$1,047,284)	(\$717,696)	(\$1,064,270)	(\$1,247,614)	(\$1,261,030)
(\$1,047,284)	(\$717,696)	(\$1,064,270)	(\$1,247,614)	(\$1,261,030)
(\$1,047,956)	(\$1,138,026)	(\$1,771,633)	(\$1,832,654)	(\$2,469,997)
(\$1,047,956)	(\$1,138,026)	(\$1,771,633)	(\$1,832,654)	(\$2,469,997)
(\$1,047,956)	(\$1,138,026)	(\$1,771,633)	(\$1,832,654)	(\$2,469,997)
(\$346,318)	(\$346,318)	(\$346,318)	(\$259,232)	(\$302,775)
(\$346,318)	(\$346,318)	(\$346,318)	(\$259,232)	(\$302,775)
(\$346,318)	(\$346,318)	(\$346,318)	(\$259,232)	(\$302,775)
(\$44,309)	(\$44,309)	(\$44,309)	\$19,710	(\$12,300)
(\$44,309)	(\$44,309)	(\$44,309)	\$19,710	(\$12,300)
(\$44,309)	(\$44,309)	(\$44,309)	\$19,710	(\$12,300)
		\$94,905	\$99,009	<u> </u>
		\$94,905	\$99,009	
		\$94,905	\$99,009	
\$308,604	\$240,653	\$210,053	\$167,504	\$134,499
\$308,604	\$240,653	\$210,053	\$167,504	\$134,499
\$308,604	\$240,653	\$210,053	\$167,504	\$134,499
\$805,375	\$1,129,791	\$1,732,473	\$1,833,439	\$2,381,146
\$805,375	\$1,129,791	\$1,732,473	\$1,833,439	\$2,381,146
\$805,375	\$1,129,791	\$1,732,473	\$1,833,439	\$2,381,146
\$1,761,891	\$2,394,696	\$1,612,709	\$1,767,391	\$1,153,457
\$1,761,891	\$2,394,696	\$1,612,709	\$1,767,391	\$1,153,457
\$1,761,891	\$2,394,696	\$1,612,709	\$1,767,391	\$1,153,457
\$307,286	\$307,286	\$307,286	\$307,286	\$307,286

\$307,286	\$307,286	\$307,286	\$307,286	\$307,286
\$307,286	\$307,286	\$307,286	\$307,286	\$307,286
\$17,668	\$19,841	\$15,376	\$20,961	\$19,864
\$340	\$6,149	(\$1,682)	\$170	(\$12,227)
\$240,339	(\$839)	\$46,465	(\$475)	\$66,293
\$258,346	\$25,152	\$60,159	\$20,656	\$73,929
\$258,346	\$25,152	\$60,159	\$20,656	\$73,929
\$0	(\$870,000)	\$0		
\$84	(\$18,808)	\$0	\$1,881	(\$15,132)
\$84	(\$888,808)	\$0	\$1,881	(\$15,132)
\$84	(\$888,808)	\$0	\$1,881	(\$15,132)
		(\$985,529)		
		(\$985,529)		
		(\$985,529)		
\$40,322	\$40,322	\$11,193	\$11,193	\$11,193
\$40,322	\$40,322	\$11,193	\$11,193	\$11,193
\$40,322	\$40,322	\$11,193	\$11,193	\$11,193
\$7,037,868	\$4,070,833	\$2,721,501	\$2,831,622	\$9,114,361

202201	202112	202111	202110	202109
\$3,146,623	\$2,466,280	\$2,299,559	\$3,386,827	\$3,494,924
(\$167)	(\$266)	(\$92)	(\$68)	(\$49)
\$52,512	\$54,380	\$51,547	\$51,547	\$51,554
\$1,492,419	\$1,492,419	\$1,492,419	\$1,492,419	\$1,492,419
\$4,691,386	\$4,012,813	\$3,843,433	\$4,930,724	\$5,038,847
\$4,691,386	\$4,012,813	\$3,843,433	\$4,930,724	\$5,038,847
\$1	\$738	\$1,024	\$1,002	\$252
\$8,016	\$1,593	\$1,593	\$1,599	\$1,624
,	,	,	,	·
	\$8	\$0	\$15	
(\$1,401)	\$36	\$66	\$3,976	\$3,265
\$6,617	\$2,375	\$2,684	\$6,593	\$5,141
(\$991)	(\$67)	(\$596)		(\$112)
(\$8)	(\$0)			(\$2)
(\$220,723)				
(\$221,722)	(\$67)	(\$596)		(\$115)
(\$215,105)	\$2,308	\$2,088	\$6,593	\$5,026
.				\$57
\$1,006			(0.2)	(4.0)
			(\$3)	(\$6)
¢401				\$5,010
\$401	(\$620,060)	(\$620,060)	(\$620,060)	(\$620,060)
(\$776,364) \$146	(\$620,969) \$68	(\$620,969) \$68	(\$620,969) \$68	(\$620,969) \$68
\$19,266	\$18,498	\$18,498	\$18,498	\$18,498
\$19,200	(\$2) (\$139)	\$10,470	\$10,470	\$10,470
		(\$145,183)	(\$581,407)	(\$40)
(\$178,523)	(\$189.407)	(Ψ1ΤΣ.1051		
(\$178,523) \$492	(\$189,407) \$551	\$551	\$1,484	\$84

\$597,868 (\$216,034) (\$8)	\$524,919	\$496,272	\$527,783	\$527,783
		(\$253)		
(\$1,149,619)	(\$791,400)	(\$747,287)	(\$1,182,328)	(\$597,297)
(\$1,149,619)	(\$791,400)	(\$747,287)	(\$1,182,328)	(\$597,297)
(\$132,809)	(\$88,361)	(\$132,809)	(\$132,809)	(\$132,809)
(\$357,568)	(\$237,914)	(\$357,568)	(\$357,568)	(\$357,568)
(\$490,377)	(\$326,275)	(\$490,377)	(\$490,377)	(\$490,377)
(\$490,377)	(\$326,275)	(\$490,377)	(\$490,377)	(\$490,377)
\$517,046	\$232,823	\$231,732	\$269,670	\$249,756
\$517,046	\$232,823	\$231,732	\$269,670	\$249,756
\$517,046	\$232,823	\$231,732	\$269,670	\$249,756
(\$294,170) (\$294,170)	(\$277,069) (\$277,069)	(\$228,577) (\$228,577)	(\$303,031) (\$303,031)	(\$314,589) (\$314,589)
(\$294,170)	(\$277,069)	(\$228,577)	(\$303,031)	(\$314,589)
\$24,342	\$23,347	\$23,315	\$23,315	\$24,761
\$24,342	\$23,347	\$23,315	\$23,315	\$24,761
\$24,342	\$23,347	\$23,315	\$23,315	\$24,761
(\$31,403)	(\$31,403)	(\$35,089)	(\$27,717)	(\$27,717)
\$0	(021 402)	(025,000)	(025 515)	(025 515)
(\$31,403)	(\$31,403)	(\$35,089)	(\$27,717)	(\$27,717)
(\$31,403)	(\$31,403)	(\$35,089)	(\$27,717) \$2,262	(\$27,717)
\$1,577	\$3,470	\$5,566 (\$1,545)	\$2,263	\$2,410
(\$1,384) \$34	(\$1,639) \$198	(\$1,545) \$2,070	(\$1,808) \$37	(\$2,004) \$14
\$34	\$190	\$2,970	\$3/	D14
(\$341,355)	(\$32,602)	(\$70,064)	(\$8,160)	\$104,518
(\$341,128)	(\$30,573)	(\$63,073)	(\$7,669)	\$104,938
(\$341,128)	(\$30,573)	(\$63,073)	(\$7,669)	\$104,938

	\$7,236,782			\$4,060,120
	\$7,236,782			\$4,060,120
	\$7,236,782			\$4,060,120
(\$214,475)	(\$294,411)	(\$345,372)	(\$443,640)	(\$1,422,499)
(\$214,475)	(\$294,411)	(\$345,372)	(\$443,640)	(\$1,422,499)
(\$214,475)	(\$294,411)	(\$345,372)	(\$443,640)	(\$1,422,499)
\$1,392	\$1,093	\$5,599	\$2,668	\$3,204
\$8	\$18	\$2,987	\$176	\$40
\$22,157	\$8,090	\$19,632	\$14,147	\$347,309
\$23,557	\$9,201	\$28,218	\$16,992	\$350,553
\$23,557	\$9,201	\$28,218	\$16,992	\$350,553
(\$1,303,666)	(\$960,298)	(\$978,082)	(\$1,224,512)	(\$1,419,120)
(\$1,303,666)	(\$960,298)	(\$978,082)	(\$1,224,512)	(\$1,419,120)
(\$1,303,666)	(\$960,298)	(\$978,082)	(\$1,224,512)	(\$1,419,120)
(\$2,283,690)	(\$648,037)	(\$1,621,994)	(\$3,075,847)	(\$6,629,448)
(\$2,283,690)	(\$648,037)	(\$1,621,994)	(\$3,075,847)	(\$6,629,448)
(\$2,283,690)	(\$648,037)	(\$1,621,994)	(\$3,075,847)	(\$6,629,448)
(\$302,775)	(\$302,775)	(\$302,775)	(\$302,775)	(\$302,775)
(\$302,775)	(\$302,775)	(\$302,775)	(\$302,775)	(\$302,775)
(\$302,775)	(\$302,775)	(\$302,775)	(\$302,775)	(\$302,775)
(\$12,300)	(\$12,300)	(\$63,973)	(\$38,136)	(\$38,136)
(\$12,300)	(\$12,300)	(\$63,973)	(\$38,136)	(\$38,136)
(\$12,300)	(\$12,300)	(\$63,973)	(\$38,136)	(\$38,136)
	\$148,626			
	\$148,626			
	\$148,626			
\$209,697	\$260,882	\$309,692	\$391,148	\$979,105
\$209,697	\$260,882	\$309,692	\$391,148	\$979,105
\$209,697	\$260,882	\$309,692	\$391,148	\$979,105
\$2,285,577	\$625,229	\$1,611,274	\$2,504,556	\$5,308,575
\$2,285,577	\$625,229	\$1,611,274	\$2,504,556	\$5,308,575
\$2,285,577	\$625,229	\$1,611,274	\$2,504,556	\$5,308,575
\$1,195,095	\$1,184,365	\$1,491,590	\$438,523	(\$2,892,361)
\$1,195,095	\$1,184,365	\$1,491,590	\$438,523	(\$2,892,361)
\$1,195,095	\$1,184,365	\$1,491,590	\$438,523	(\$2,892,361)
\$307,286	\$307,286	\$307,286	\$317,093	\$317,093

\$307,286	\$307,286	\$307,286	\$317,093	\$317,093
\$307,286	\$307,286	\$307,286	\$317,093	\$317,093
\$21,296	\$20,970	\$67,679	(\$12,125)	\$33,347
\$126	\$345	\$36,112	\$909	\$296
(\$878)	\$3,720	\$65,967	\$76,937	\$863,626
\$20,543	\$25,035	\$169,758	\$65,722	\$897,269
\$20,543	\$25,035	\$169,758	\$65,722	\$897,269
\$0	\$1,513	(\$9,908)	\$0	\$991
\$0	\$1,513	(\$9,908)	\$0	\$991
\$0	\$1,513	(\$9,908)	\$0	\$991
\$11,193	\$34,704	\$34,704	\$34,704	\$34,704
\$11,193	\$34,704	\$34,704	\$34,704	\$34,704
\$11,193	\$34,704	\$34,704	\$34,704	\$34,704
\$3,929,392	\$10,834,983	\$3,166,583	\$1,498,399	\$1,955,044
	\$307,286 \$21,296 \$126 (\$878) \$20,543 \$20,543 \$0 \$0 \$0 \$11,193	\$307,286 \$21,296 \$126 \$345 (\$878) \$20,543 \$25,035 \$20,543 \$25,035 \$0 \$1,513 \$0 \$1,513 \$0 \$1,513 \$1,513 \$1,513 \$1,513 \$1,513 \$1,513	\$307,286 \$307,286 \$307,286 \$21,296 \$20,970 \$67,679 \$126 \$345 \$36,112 (\$878) \$3,720 \$65,967 \$20,543 \$25,035 \$169,758 \$20,543 \$25,035 \$169,758 \$0 \$1,513 (\$9,908) \$0 \$1,513 (\$9,908) \$0 \$1,513 (\$9,908) \$0 \$1,513 (\$9,908) \$1,513 (\$9,908) \$1,513 (\$9,908) \$1,513 (\$9,908)	\$307,286 \$307,286 \$317,093 \$21,296 \$20,970 \$67,679 (\$12,125) \$126 \$345 \$36,112 \$909 (\$878) \$3,720 \$65,967 \$76,937 \$20,543 \$25,035 \$169,758 \$65,722 \$20,543 \$25,035 \$169,758 \$65,722 \$0 \$1,513 (\$9,908) \$0 \$0 \$1,513 (\$9,908) \$0 \$0 \$1,513 (\$9,908) \$0 \$1,513 (\$9,908) \$0 \$11,193 \$34,704 \$34,704 \$34,704 \$11,193 \$34,704 \$34,704 \$34,704

Grand Total \$38,183,615 (\$2,719) \$626,759 \$18,243,250 \$57,050,905 \$57,050,905 (\$1,696) \$4,668 \$22,346 \$55,190 (\$2,395)\$7,853 \$923 \$29,087 \$115,975 (\$1,883) (\$5,704) (\$1,088) (\$220,723) (\$5) (\$229,404) (\$113,429) (\$15,214) \$163 \$1,006 (\$10) \$15,174 \$401 (\$7,734,016) \$899 \$256,648 (\$2) (\$139) (\$4,804,628) \$8,001 (\$6,461,394)

```
$6,461,394
    ($81,148)
          ($8)
       ($253)
($12,353,128)
($12,353,128)
   ($179,039)
   ($454,039)
   ($633,078)
   ($633,078)
  ($1,549,260)
  ($4,171,162)
  ($5,720,422)
  ($5,720,422)
  $2,605,325
          $0
  $2,605,325
  $2,605,325
  ($1,534,815)
   ($149,862)
     ($4,294)
  ($2,399,321)
   (\$321,499)
  $1,786,911
  ($2,622,880)
  ($2,622,880)
    $251,415
     $50,201
    $301,617
    $301,617
   ($346,318)
    ($28,520)
   (\$342,121)
    ($44,309)
    $382,594
   ($378,673)
   ($378,673)
     $25,514
    ($17,846)
      $2,297
    ($40,288)
   ($414,341)
   ($444,664)
   ($444,664)
```

```
$21,717,511
 $21,717,511
 $21,717,511
 ($3,401,692)
   (\$737,272)
  ($4,138,964)
  ($4,138,964)
     $26,846
      $3,018
    $121,440
    $405,463
    $556,767
    $556,767
(\$13,483,418)
($13,483,418)
($13,483,418)
($22,519,281)
  (\$4,700,791)
($27,220,073)
($27,220,073)
  (\$3,114,834)
   ($692,636)
  ($3,807,470)
  ($3,807,470)
   ($290,364)
    ($88,619)
   ($378,983)
   ($378,983)
    $342,540
    $342,540
    $342,540
  $3,211,837
    $700,495
  $3,912,332
  $3,912,332
 $20,217,435
  $4,307,513
 $24,524,949
 $24,524,949
 $12,129,720
 $12,129,720
 $12,129,720
  $3,092,474
     $44,378
```

\$570,194 \$3,707,046 \$3,707,046 \$224,876 \$30,538 \$42,097 \$1,361,154 \$1,658,665 \$1,658,665 (\$2,570,000) (\$60,555) (\$2,630,555) (\$2,630,555) (\$985,529) (\$985,529) (\$985,529) \$264,231 \$5,823 \$74,820 \$344,874 \$344,874 \$53,940,984

Sum of Amount		
Page_Line	Category Description	FERC Account
Page 5, Line 17	O&M	500000
		501120
		506000
		510000
		512000
		513000
		514000
		536000
		537000
		538000
		539000
		540000
		920000
		923000
		925000
		930200
	O&M Total	
	Property Tax	408110
		419000
	Property Tax Total	
Page 5, Line 17 Total		
Grand Total		

		Month Number	
FERC Account Description	Accounting Entry	202102	202103
Operation Supervision + Eng - Steam	Residual Gen O&M	\$99	\$1,909
Fuel Costs- Steam Other	Residual Gen O&M		
Misc Steam Power Exp-Other	Residual Gen O&M	\$0	\$0
Maint Supervision + Eng Steam	Residual Gen O&M	\$99	\$100
Maintenance of Boiler Plant Steam	Residual Gen O&M	\$0	\$0
Maint of Electric Plant Steam	Residual Gen O&M	(\$0)	\$0
Maint of Misc Steam Plant	Residual Gen O&M	\$0	(\$0)
Water For Power-Other	Residual Gen O&M		
Hydraulic Expenses-Other	Residual Gen O&M		
Electric Expense	Residual Gen O&M		
Misc Hydro Rent Exp	Residual Gen O&M		
Rents To Associated Companies	Residual Gen O&M		
Adm + Gen Salaries	Residual Gen O&M	\$1,702	\$2,165
Outside Services Employed	Residual Gen O&M	\$10,640	\$7,071
Injuries and Damages	Residual Gen O&M		
Misc General Exp	Residual Gen O&M	\$1,051	\$1,132
		\$13,592	\$12,376
Local Property Tax Expense	Residual Gen O&M		
Interest + Dividend Income	Residual Gen O&M		(\$2,372)
			(\$2,372)
		\$13,592	\$10,004
		\$13,592	\$10,004

202104	202105	202106	202107	202108	202109	202110	202111	202112	202201
\$73	(\$803)	\$72	\$98	\$111	\$111	\$112		\$219	\$111
				(\$1,237)					
\$0	\$0	\$0	\$0	\$0	\$0	\$0	\$0	\$0	(\$0)
\$73	\$97	\$4,443	(\$4,175)	\$13	\$307	(\$84)		\$219	\$111
\$0	\$0	(\$2,317)	\$0	\$0	(\$0)	\$0	\$0	\$0	\$0
\$0	\$0	(\$1,574)	\$0	\$0	\$0	\$0	\$0	\$0	\$0
(\$0)	\$0	(\$481)	\$0	\$0	\$0	(\$0)	(\$0)	(\$24,185)	\$0
						(\$972)			
						(\$12,956)			
						(\$10,041)			
	\$182	(\$182)							
						(\$8,421)			
\$1,702	\$2,631	\$2,559	\$3,416	\$1,780	\$1,816	\$2,807	\$1,816	\$546	
(\$19,551)	(\$653)	(\$671)							
			\$22	\$2	\$0			\$258	\$57
\$862	\$1,473	\$1,111	\$1,184	\$1,131	\$1,185	\$1,147	\$1,168	\$1,158	\$740
(\$16,842)	\$2,927	\$2,961	\$545	\$1,800	\$3,419	(\$28,408)	\$2,984	(\$21,786)	\$1,018
					(\$3,849)				
		(\$437)			(\$6,781)				
		(\$437)			(\$10,629)				
(\$16,842)	\$2,927	\$2,525	\$545	\$1,800	(\$7,210)	(\$28,408)	\$2,984	(\$21,786)	\$1,018
(\$16,842)	\$2,927	\$2,525	\$545	\$1,800	(\$7,210)	(\$28,408)	\$2,984	(\$21,786)	\$1,018

Grand Total

\$2,112

(\$1,237)

\$0

\$1,202

(\$2,317)

(\$1,574)

(\$24,666)

(\$972)

(\$12,956)

(\$10,041)

\$0

(\$8,421)

\$22,939

(\$3,163)

\$339

\$13,341

(\$25,413)

(\$3,849)

(\$9,589)

(\$13,438)

(\$38,851)

(\$38,851)

Entity Description PSNH - Distribution dba Eversource Energy

Line of Business 12310

Line of Business Description Transition SCRC-CTA-CTC

Attachment MBP-3

Sum of Amount

Page_Line Category

Page 2, Line 8 RGGI Rebate/Refund Adder

Page 2, Line 8 Total

Category Description	FERC Account	FERC Account Description
RGGI Proceeds	509000	Emission Allowances

Accounting Entry	Field Work Order	Field Work Order Description
Auction No. 48 Reclass	RGGIRE06	RGGI Refund
Auction No. 55	RGGIRE06	RGGI Refund

Month Number				
202203	Grand Total			
(\$112,304)	(\$112,304)			
(\$7,728,334)	(\$7,728,334)			
(\$7,840,639)	(\$7,840,639)			
(\$7,840,639)	(\$7,840,639)			

Entity Description PSNH - Distribution dba Eversource Energy

Line of Business 12310

Line of Business Description Transition SCRC-CTA-CTC

Attachment MBP-4

Sum of Amount

Page_Line Category

Page 2, Line 8 RGGI Rebate/Refund Adder

Page 2, Line 8 Total

Category Description	FERC Account	FERC Account Description
RGGI Proceeds	509000	Emission Allowances

Accounting Entry	Field Work Order	Field Work Order Description
Auction No. 49 Reclass	RGGIRE06	RGGI Refund
Auction No. 51	RGGIRE06	RGGI Refund
Auction No. 52	RGGIRE06	RGGI Refund
Auction No. 53	RGGIRE06	RGGI Refund
Auction No. 54	RGGIRE06	RGGI Refund

Month Number					
202106	202107	202109	202110	202112	Grand Total
		\$345,000			\$345,000
(\$4,261,321)	\$0				(\$4,261,321)
	(\$4,065,451)				(\$4,065,451)
			(\$4,841,212)		(\$4,841,212)
				(\$8,117,723)	(\$8,117,723)
(\$4,261,321)	(\$4,065,451)	\$345,000	(\$4,841,212)	(\$8,117,723)	(\$20,940,707)
(\$4,261,321)	(\$4,065,451)	\$345,000	(\$4,841,212)	(\$8,117,723)	(\$20,940,707)

Entity Description PSNH - Distribution dba Eversource Energy

Line of Business 12310

Line of Business Description Transition SCRC-CTA-CTC

Attachment MBP-7

Sum of Amount	
Page_Line	Category
Page 2, Line 2	Environmental Remediation Adder (ERA) Expense
Page 2, Line 2 Total	
Page 2, Line 3	Environmental Remediation Adder (ERA) Expense
Page 2, Line 3 Total	
Grand Total	

Category Description	FERC Account	FERC Account Description
DE 19-057 Reg Asset Recovery	407300	Regulatory Debits
ERA Current	588000	Distrib Ops Misc Exp

Accounting Entry	Field Work Order	Field Work Order Description
Amortization	NFMFWO06	CA FWO - NFM Direct Charge 06
Site 10 Laconia, NH	NFMFWO06	CA FWO - NFM Direct Charge 06

Month Number				
2022	202 2022	03 202204	4 202205	Grand Total
\$253,84	\$253,84	\$253,841	\$253,841	\$1,015,364
\$253,84	\$253,8 4	\$253,841	\$253,841	\$1,015,364
\$36,84	45			\$36,845
\$36,84	45			\$36,845
\$290,68	\$253,8 4	\$253,841	\$253,841	\$1,052,209

Entity Description PSNH - Distribution dba Eversource Energy

Line of Business 12310

Line of Business Description Transition SCRC-CTA-CTC

Attachment MBP-8

Sum of Amount	
Page_Line	Category
Page 2, Line 2	Environmental Remediation Adder (ERA) Expense
Page 2, Line 2 Total	
Page 2, Line 3	Environmental Remediation Adder (ERA) Expense

Page	2,	Line	3	Total
5-	-,		_	_ 0

Category Description	FERC Account	FERC Account Description
DE 19-057 Reg Asset Recovery	407300	Regulatory Debits
ERA Current	588000	Distrib Ops Misc Exp

Accounting Entry	Field Work Order	Field Work Order Description
Amortization	NFMFWO06	CA FWO - NFM Direct Charge 06
Site 11 Keene, NH	NFMFWO06	CA FWO - NFM Direct Charge 06
Site 14 Dover, NH	NFMFWO06	CA FWO - NFM Direct Charge 06
Site 15 Calcutt Landfill, NH	NFMFWO06	CA FWO - NFM Direct Charge 06
Site 16 Franklin, NH	NFMFWO06	CA FWO - NFM Direct Charge 06
Site 18 Coakley Landfill, NH	NFMFWO06	CA FWO - NFM Direct Charge 06

Month N	Number						
	202102	202103	202104	202105	202106	202107	202108
	\$253,841	\$253,841	\$253,841	\$253,841	\$253,841	\$253,841	\$253,841
	\$253,841	\$253,841	\$253,841	\$253,841	\$253,841	\$253,841	\$253,841
			(\$386,996)				

(\$115,970)

		(\$386,996)				(\$115,970)
\$253,841	\$253,841	(\$133,155)	\$253,841	\$253,841	\$253,841	\$137,871

20210	9 202110	202111	202112	202201	Grand Total
\$253,841	\$253,841	\$253,841	\$253,841	\$253,841	\$3,046,092
\$253,841	\$253,841	\$253,841	\$253,841	\$253,841	\$3,046,092
					(\$386,996)
				\$135,399	\$135,399
				\$7,106	\$7,106
					(\$115,970)
		\$17,437			\$17,437
		\$17,437		\$142,505	(\$343,024)
\$253,841	\$253,841	\$271,278	\$253,841	\$396,346	\$2,703,068

Entity Description PSNH - Distribution dba Eversource Energy

Line of Business 12310

Line of Business Description Transition SCRC-CTA-CTC

Attachment MBP-9

Sum of Amount

Page_Line Category

Page 2, Line 2 Net Metering Adder (NMA): Expense

Page 2, Line 2 Total

Page 2, Line 3 Net Metering Adder (NMA): Revenues

Page 2, Line 3 Total

FERC Account
575700
575700 Total
575710
575710 Total
555618
555618 Total
555000

555000 Total
447210
447210 Total
447110
447110 Total

FERC Account Description Trans Market Facilitation Monitoring + Compliance Trans Market Facilitation Monitoring + Compliance ISO Sch 3 Purchased Power ISO- NE Purchased Power Energy Sales For Resale - Capacity ISO NE Sales For Resale Energy ISO-NE

Accounting Entry	Field Work Order
Group Host	IS2IG006
Traditional Net Meter	IS2IN006
Group Host	IS3IG006
Traditional Net Meter	IS3IN006
Group Host	PPMIG006
Traditional Net Meter	PPMIN006
C2 Channel 2 Purchase Quantity	NFMFWO06
C2 Channel 2 Purchases/reclass from 12790	NFMFWO06
Group Host Payment	GNMHS106
	NMLNH006
LPB at ES Rate	NFMFWO06
LPB Purchased Power Large Generation	NMLNH006
LPB Purchased Power Small Generation	NMLNH006
QF's at ES Accrual	GNMHS206
QF's at ES Accrual Reversal	GNMHS206
QF's at ES Rate	GNMHS206
Group Host	FCMIG006
Group Host	ERMIG006
Traditional Net Meter	ERMIN006

M	onth Number		
Field Work Order Description	202202	202203	202204
ISO-NE Sch 2 Exp-Other Group Host	(\$2,554)	\$6,657	\$4,351
ISO-NE Sch 2 Exp-Other Net Meter	(\$72)	\$80	\$85
	(\$2,627)	\$6,737	\$4,435
ISO-NE Sch 3 Exp-Other Group Host	(\$3,180)	\$344	(\$121)
ISO-NE Sch 3 Exp-Other Net Meter	(\$20)	\$4	(\$2)
	(\$3,200)	\$349	(\$122)
ISO NE Misc Pur Pwr -Oth IPPs Group	(\$65,937)	(\$12,266)	(\$43,292)
ISC NE Misc Purc Pwr Energy-IPPs Ne	(\$692)	(\$0)	(\$733)
	(\$66,629)	(\$12,267)	(\$44,025)
CA FWO - NFM Direct Charge 06	\$0	\$0	\$0
CA FWO - NFM Direct Charge 06	\$456,154	\$633,292	\$816,539
PSNH C2 Group Net Metering	\$5,919	\$16,790	\$23,772
Purchase Power Exp-Net Meter LPB	\$449	(\$19,019)	\$6,545
CA FWO - NFM Direct Charge 06	\$8,602	\$7,439	\$12,260
Purchase Power Exp-Net Meter LPB	\$25,661	\$43,738	\$54,478
Purchase Power Exp-Net Meter LPB	\$17	\$6	\$37
PSNH LPB Group Net Metering	\$340,230	\$565,752	\$659,703
PSNH LPB Group Net Metering	(\$319,505)	(\$340,230)	(\$565,752)
PSNH LPB Group Net Metering	\$567,740	\$922,230	\$1,872,544
	\$1,085,268	\$1,829,997	\$2,880,125
	\$1,012,813	\$1,824,816	\$2,840,412
Fwd Capacity Mkt Rev-Oth IPPs Group	(\$25,318)	(\$25,318)	(\$25,318)
	(\$25,318)	(\$25,318)	(\$25,318)
Energy Rev Mkt-Oth IPPs Group Host	(\$466,163)	(\$489,869)	(\$422,587)
Energy Rev Mkt-Oth IPPs Net Meter	(\$2,601)	(\$6,301)	(\$6,775)
	(\$468,764)	(\$496,171)	(\$429,362)
	(\$494,081)	(\$521,488)	(\$454,679)
	\$518,731	\$1,303,328	\$2,385,733

202205	Grand Total
\$3,662	\$12,115
\$102	\$194
\$3,763	\$12,309
\$2	(\$2,955)
\$0	(\$18)
\$2	(\$2,972)
(\$2,903)	(\$124,398)
\$258	(\$1,168)
(\$2,645)	(\$125,566)
\$0	\$0
\$952,630	\$2,858,615
\$51,233	\$97,714
\$17,872	\$5,847
\$10,275	\$38,576
\$60,070	\$183,947
\$72	\$131
\$623,148	\$2,188,833
(\$659,703)	(\$1,885,189)
\$1,307,015	\$4,669,529
\$2,362,614	\$8,158,003
\$2,363,734	\$8,041,774
(\$25,318)	(\$101,271)
(\$25,318)	(\$101,271)
(\$506,492)	(\$1,885,110)
(\$15,857)	(\$31,534)
(\$522,348)	(\$1,916,644)
(\$547,666)	(\$2,017,915)
\$1,816,068	\$6,023,859

Entity Description PSNH - Distribution dba Eversource Energy

Line of Business 12310

Line of Business Description Transition SCRC-CTA-CTC

Attachment MBP-10

Sum of Amount

Page_Line Category

Page 2, Line 2 Net Metering Adder (NMA): Expense

Page 2, Line 2 Total

Page 2, Line 3 Net Metering Adder (NMA): Revenues

Page 2, Line 3 Total

Category Description	FERC Account
ISONE Sch 2	575700
	575700 Total
ISONE Sch 3	575710
	575710 Total
Misc PP	555618
	555618 Total
NMA	555000

	555000 Total
Capacity	447210
	447210 Total
Energy	447110
	447110 Total
Misc PP	555618
	555618 Total

FERC Account Description Trans Market Facilitation Monitoring + Compliance Trans Market Facilitation Monitoring + Compliance ISO Sch 3 Purchased Power ISO- NE Purchased Power Energy Sales For Resale - Capacity ISO NE Sales For Resale Energy ISO-NE Purchased Power ISO- NE

ccounting Entry	Field Work Order
Group Host	IS2IG006
Traditional Net Meter	IS2IN006
Group Host	IS3IG006
Traditional Net Meter	IS3IN006
Group Host	PPMIG006
Traditional Net Meter	PPMIN006
C2 Channel 2 Purchase Quantity	NFMFWO06
C2 Channel 2 Purchases/reclass from 12790	NFMFWO06
	NMCNH006
Group Host Payment	GNMHS106
	NMLNH006
LPB at ES Rate	NFMAWO06
	NFMFWO06
LPB Purchased Power Large Generation	NFMFWO06
G	NMLNH006
LPB Purchased Power Small Generation	NFMFWO06
	NMLNH006
QF's at ES Accrual	GNMHS206
QF's at ES Accrual Reversal	GNMHS206
QF's at ES Rate	GNMHS206
Crown Host	FCMIG006
Group Host	NFMFWO06
	NFMF W 000
Group Host	ERMIG006
	NFMFWO06
Traditional Net Meter	ERMIN006
Group Host	NFMFWO06

	Month Number		
Field Work Order Description	202102	202103	202104
ISO-NE Sch 2 Exp-Other Group Host			\$2,057
ISO-NE Sch 2 Exp-Other Net Meter			\$82
			\$2,139
ISO-NE Sch 3 Exp-Other Group Host			\$40
ISO-NE Sch 3 Exp-Other Net Meter			\$2
			\$41
ISO NE Misc Pur Pwr -Oth IPPs Group			(\$27,902)
ISC NE Misc Purc Pwr Energy-IPPs Ne			(\$959)
			(\$28,862)
CA FWO - NFM Direct Charge 06			\$0
CA FWO - NFM Direct Charge 06	\$313,237		\$656,961
Purchase Power Exp-Net Meter C2		\$509,959	
PSNH C2 Group Net Metering	\$7,451	\$18,241	\$38,851
Purchase Power Exp-Net Meter LPB		\$457	\$1,594
CA AWO - NFM Direct Charge 06	\$327		
CA FWO - NFM Direct Charge 06	\$5,862	\$8,715	\$4,576
CA FWO - NFM Direct Charge 06	\$4,726		
Purchase Power Exp-Net Meter LPB		\$17,062	\$33,834
CA FWO - NFM Direct Charge 06	\$0		
Purchase Power Exp-Net Meter LPB		(\$4)	(\$55)
PSNH LPB Group Net Metering	\$183,435	\$146,356	\$237,056
PSNH LPB Group Net Metering	(\$192,174)	(\$183,435)	(\$146,356)
PSNH LPB Group Net Metering	\$349,642	\$291,404	\$486,975
	\$672,506	\$808,755	\$1,313,436
	\$672,506	\$808,755	\$1,286,754
Fwd Capacity Mkt Rev-Oth IPPs Group			(\$28,520)
CA FWO - NFM Direct Charge 06	(\$28,340)	(\$28,700)	
	(\$28,340)	(\$28,700)	(\$28,520)
Energy Rev Mkt-Oth IPPs Group Host			(\$115,058)
CA FWO - NFM Direct Charge 06	(\$181,313)	(\$153,820)	
Energy Rev Mkt-Oth IPPs Net Meter			(\$2,890)
	(\$181,313)	(\$153,820)	(\$117,948)
CA FWO - NFM Direct Charge 06	(\$33,042)	(\$16,042)	
	(\$33,042)	(\$16,042)	
	(\$242,694)	(\$198,562)	(\$146,468)
	\$429,812	\$610,193	\$1,140,287

202105	202106	202107	202108	202109	202110	2021
\$2,310	\$2,377	\$2,206	\$989	\$2,293	\$1,937	\$6,52
\$93	\$83	\$96	\$97	\$67	\$67	\$24
\$2,402	\$2,461	\$2,302	\$1,086	\$2,360	\$2,004	\$6,76
\$716	(\$260)	\$18	(\$609)	\$14	\$32	\$3,48
\$29	(\$9)	\$1	(\$60)	\$0	\$1	\$13
\$745	(\$269)	\$19	(\$668)	\$14	\$33	\$3,61
(\$1,320)	(\$1,104)	(\$96)	(\$4,009)	(\$14,452)	(\$4,874)	(\$73,12
(\$1)	(\$393)	\$0	(\$469)	(\$365)	(\$20)	(\$1,03
(\$1,321)	(\$1,497)	(\$96)	(\$4,479)	(\$14,818)	(\$4,894)	(\$74,15
\$0	\$0	\$0	\$0	\$0	\$0	\$
\$593,314	\$575,085	\$612,781	\$622,313	\$667,777	\$553,274	\$552,82
\$33,529	\$48,539	\$43,068	\$36,528	\$35,633	\$21,295	\$29,52
\$1,066	\$1,627	\$1,077	\$1,389	\$1,562	\$1,591	\$99
\$7,372	\$5,766	\$3,954	\$4,486	\$4,766	\$5,612	\$5,37
\$29,872	\$43,157	\$26,087	\$34,926	\$35,006	\$24,571	\$22,72
\$58	\$34	\$29	\$9	\$30	\$9	\$1
\$234,066	\$170,657	\$138,104	\$292,769	\$372,735	\$269,768	\$302,52
(\$237,056)	(\$234,066)	(\$170,657)	(\$138,104)	(\$292,769)	(\$372,735)	(\$269,76
\$439,213	\$298,006	\$261,783	\$518,891	\$576,042	\$454,738	\$491,32
\$1,101,434	\$908,805	\$916,227	\$1,373,208	\$1,400,782	\$958,123	\$1,135,52
\$1,103,260	\$909,500	\$918,452	\$1,369,147	\$1,388,339	\$955,265	\$1,071,75
(\$28,520)	(\$28,520)	\$9,171	(\$9,674)	(\$9,674)	(\$9,674)	(\$40,96
(\$28,520)	(\$28,520)	\$9,171	(\$9,674)	(\$9,674)	(\$9,674)	(\$40,96
(\$119,873)		(\$197,704)	(\$218,996)	(\$200,455)	(\$195,624)	(\$247,41
(\$4,677)	(\$7,852)	(\$5,833)	(\$7,577)	(\$6,416)	(\$5,198)	(\$3,87
(\$124,550)	(\$87,525)	(\$203,537)	(\$226,573)	(\$206,871)	(\$200,821)	(\$251,28
(\$153,070)	(\$116,044)	(\$194,366)	(\$236,247)	(\$216,545)	(\$210,496)	(\$292,24
\$950,190	\$793,455	\$724,086	\$1,132,900	\$1,171,794	\$744,770	\$779,50

202112	202201	Grand Total
\$372	\$3,798	\$24,863
(\$19)	\$31	\$844
\$354	\$3,829	\$25,706
\$130	\$37	\$3,598
\$4	\$1	\$99
\$134	\$38	\$3,697
(\$36,652)	(\$367,311)	(\$530,842)
(\$90)	(\$2,996)	(\$6,325)
(\$36,742)	(\$370,307)	(\$537,166)
\$0	\$0	\$0
\$511,939	\$384,214	\$6,043,723
		\$509,959
\$15,673	\$8,492	\$336,823
\$777	\$385	\$12,520
		\$327
\$6,595	\$8,377	\$71,454
		\$4,726
\$21,999	\$9,391	\$298,626
		\$0
(\$3)	\$1	\$121
\$362,773	\$319,505	\$3,029,746
(\$302,521)	(\$362,773)	(\$2,902,415)
\$596,495	\$553,376	\$5,317,885
\$1,213,725	\$920,969	\$12,723,496
\$1,177,471	\$554,529	\$12,215,734
(\$25,318)	(\$25,318)	(\$197,007)
		(\$57,040)
(\$25,318)	(\$25,318)	(\$254,047)
(\$270,315)	(\$315,809)	(\$1,960,919)
		(\$335,134)
(\$1,219)	(\$3,516)	(\$49,050)
(\$271,533)	(\$319,326)	(\$2,345,103)
		(\$49,084)
		(\$49,084)
(\$296,851)	(\$344,643)	(\$2,648,233)
\$880,620	\$209,886	\$9,567,500

Line of Business	12310
Line of Business Description	Transition SCRC-CTA-CTC

Sum of Amount	
Entity	Entity Description
06	PSNH - Distribution dba Eversource Energy

	FSINH - Distribution and Eversource Energy Total
06 Total	
6F	PSNH - Generation dba Eversource Energy
	PSNH - Generation dba Eversource Energy Total
6F Total	
Grand Total	

FERC Account	FERC Account Description	Month Number 20200		
101NSC	DBPLans NonSvc Capital + Defri	(\$771,418)		
101NSC 101SVC	DBPlans Service Capital	\$771,418		
107010	Construction Work in Progress - CWIP	\$643		
107NSC	CWIP-DBPlans NonSvc Capital	(\$1,342,599)		
107SVC	CWIP-DBPlans Service Capital	\$1,342,599		
12301X	Investment in Subsidiaries	\$3,074,908		
124120	Rabbi Trust Investment SERP	\$1,511,926		
142010	Customer Accounts Receivable	Ψ1,511,520		
142CD0	Undistributed Cash Deposits	\$630,863,607		
143GAA	Misc AR GA Use Only	(\$10,924)		
158310	Class I Renew Energy Cert-Current	(+-+))		
158320	Class 2 Renew Energy Cert-Current			
158330	Class 3 Renew Energy Cert-Current	(\$2,029,636)		
158340	Class 4 Renew Energy Cert-Current	(\$1,568,891)		
158350	Green Rate Recs - Current	(\$1,017,932)		
165RC0	Renewable Energy Cert-Prepaid	(\$859,018)		
174RRB	Misc Current Assets- RRB	\$18,384,819		
1823H0	Other Reg Assets FAS158 - Pensions	\$8,614,433		
1823K0	Other Reg Assets FAS158 - OPEB	(\$4,415,296)		
1823M0	Other Reg Assets - Medvantage APBO	(\$264,215)		
1823Z0	Other Reg Asset-Non-SERP Cumultv Adj	\$1,275		
182BBP	Chapter 340 Adder- Burgess Reg Asset	,		
182EL0	Deferred Environ Remed Costs De- 09-035			
182ERA	Environmental Remediation Adder- Asset			
182P20	SCRC Regulatory Asset			
182P40	Contra MK Scrubber Incl in 182P30	(\$2,860,975)		
182RG0	RGGI Regulatory Asset Deferral			
182RRB	Reg Asset Prin RRB	\$561,726,544		
182RRT	Reg Asset NPV RRB	\$57,148,194		
186950	Cycle Error Suspense-Accts Payable	(\$3,590)		
186R60	RRB Clearing Account	\$130,944		
190GN0	FAS109 Gross up Generation	(\$2,681,354)		
223RRX	RRB Transitional Asset Obligation	(\$561,726,544)		
228230	Accum Prov Inj Dam Public Liab	\$4,508		
228310	Long Term Disability Insurance	(\$1,322,044)		
228330	Accrued Pension Non-Current	(\$27,396,881)		
228340	Non SERP Supplementary Ret Pla	(\$59,998)		
2283A0	Other Post Employment Benefits Liab	\$7,566,520		
2283B0	Medvantage Liability	(\$30,386)		

2283I0	Accum Prov - Group Med Ins St	(\$465,233		
228510	Dfrd Environ Remed Cost Res DE09035			
232CA0	UVL Contract Admin only	(\$187,204)		
236080	Federal Income Tax	\$325,650		
236090	Prior Year Fed Inc Tax	(\$325,650)		
2423N0	Non-SERP Current Liability	(\$10,628)		
242RN0	Renewable Liability	(\$2,347,030)		
254990	Misc Reg Liability	(\$1,500,000)		
254BBP	Chapter 340 Adder- Burgess Reg Liab			
254ERA	Environmental Remediation Adder- Liab			
254GN0	Tax Rate Change FAS109 Generation	\$95,360,679		
254NMA	Net Metering Adder- Liability			
254P20	SCRC Regulatory Obligation-Seabrook	(\$16,564,387)		
254P90	PSNH Accrued C+LM Expenses	\$640		
254RG0	RGGI Regulatory Liability Deferral	(\$479,641)		
254TXG	Tax Rate Change Generation FAS109	(\$84,699,166)		
		\$671,888,667		
		\$671,888,667		
182P20	SCRC Regulatory Asset	\$109,196		
		\$109,196		
		\$109,196		
		\$671,997,863		

202006	202005	202004	202003	202002
(\$759,502)	(\$761,885)	(\$764,268)	(\$766,651)	(\$769,035)
\$759,502	\$761,885	\$764,268	\$766,651	\$769,035
\$666	\$664	\$655	\$655	\$649
(\$2,602,089)	(\$2,346,171)	(\$2,095,278)	(\$1,844,385)	(\$1,593,492)
\$2,602,089	\$2,346,171	\$2,095,278	\$1,844,385	\$1,593,492
\$3,063,635	\$3,063,873	\$3,064,754	\$3,067,330	\$3,070,965
\$1,420,091	\$1,413,627	\$1,387,600	\$1,316,258	\$1,440,692
\$231,786	\$259,880			
\$630,874,880	\$630,874,642	\$630,873,761	\$630,871,185	\$630,867,550
(\$10,924)	(\$10,924)	(\$10,924)	(\$10,924)	(\$10,924)
(\$162,513)				
(\$14,429,111)	(\$2,029,636)	(\$2,029,636)	(\$2,029,636)	(\$2,029,636)
(\$2,917,678)	(\$1,568,891)	(\$1,568,891)	(\$1,568,891)	(\$1,568,891)
(\$1,663,709)	(\$1,017,932)	(\$1,017,932)	(\$1,017,932)	(\$1,017,932)
(\$984,566)	(\$886,129)	(\$878,880)	(\$873,601)	(\$866,821)
\$15,822,232	\$18,107,712	\$18,384,819	\$18,384,819	\$18,384,819
\$6,843,788	\$8,614,433	\$8,614,433	\$8,614,433	\$8,614,433
(\$4,333,651)	(\$4,349,980)	(\$4,366,309)	(\$4,382,638)	(\$4,398,967)
(\$254,384)	(\$256,350)	(\$258,317)	(\$260,283)	(\$262,249)
(\$289)	\$24	\$337	\$650	\$962
\$13,523,189	\$13,418,601	\$12,656,918	\$12,688,538	
				(\$51.065)
(\$2.771.570)	(\$2.790.451)	(\$2.907.222 <u>)</u>	(\$2.925.212)	(\$51,965)
(\$2,771,570)	(\$2,789,451)	(\$2,807,332)	(\$2,825,213)	(\$2,843,094)
¢5/2 722 /00	\$255,126	\$1,877,040	\$1,139,263	\$317,793
\$543,722,488	\$547,323,299	\$550,924,110	\$554,524,922	\$558,125,733
\$55,952,626	\$56,191,739	\$56,430,853	\$56,669,967	\$56,909,081
(\$3,590)	(\$3,590)	(\$3,590)	(\$3,590)	(\$3,590)
\$294,624	\$261,888	\$229,152	\$196,416	\$164,480
(\$3,336,999)	(\$3,205,870)	(\$3,074,741)	(\$2,943,612)	(\$2,812,483)
(\$543,722,488)	(\$547,323,299)	(\$550,924,110)	(\$554,524,922)	(\$558,125,733)
\$7,209	\$8,575	\$5,509	\$4,609	\$10,453
(\$1,334,764)	(\$1,332,220)	(\$1,329,676)	(\$1,327,132)	(\$1,324,588)
(\$23,064,031)	(\$25,358,698)	(\$25,868,244)	(\$26,377,790)	(\$26,887,335)
(\$60,625)	(\$60,500)	(\$60,374)	(\$60,249)	(\$60,123)
\$8,192,737	\$8,067,493	\$7,942,250	\$7,817,006	\$7,691,763
(\$30,797)	(\$30,715)	(\$30,633)	(\$30,550)	(\$30,468)

\$670,366,187	\$674,478,468	\$682,076,416	\$682,643,637	\$664,769,020
\$109,196	\$109,196	\$109,196	\$109,196	\$109,196
\$109,196	\$109,196	\$109,196	\$109,196	\$109,196
\$109,196	\$109,196	\$109,196	\$109,196	\$109,196
\$670,256,991	\$674,369,272	\$681,967,220	\$682,534,441	\$664,659,824
\$670,256,991	\$674,369,272	\$681,967,220	\$682,534,441	\$664,659,824
(\$84,248,034)	(\$83,796,902)	(\$83,345,770)	(\$82,894,638)	(\$82,443,506)
				(\$1,608,677)
\$640	\$640	\$640	\$640	\$640
(\$20,752,284)	(\$31,906,469)	(\$26,761,428)	(\$26,997,958)	(\$27,779,123)
\$95,391,090	\$95,421,501	\$95,451,912	\$95,482,323	\$95,512,734
(\$1,500,000)	(\$1,500,000)	(\$1,500,000)	(\$1,500,000)	(\$1,500,000)
(\$1,269,782)	(\$222,538)	\$660,230	\$1,532,871	\$2,358,118
(\$10,628)	(\$10,628)	(\$10,628)	(\$10,628)	(\$10,628)
(\$325,650)	(\$325,650)	(\$325,650)	(\$325,650)	(\$325,650)
\$325,650	\$325,650	\$325,650	\$325,650	\$325,650
(\$193,351)	(\$210,186)	(\$225,104)	(\$250,327)	(\$272,761)
(\$465,233)	(\$465,233)	(\$465,233)	(\$465,233)	(\$465,233)

202011	202010	202009	202008	202007
(\$1,822,445)	(\$1,828,197)	(\$1,833,950)	(\$1,853,275)	(\$1,859,070)
\$1,822,445	\$1,828,197	\$1,833,950	\$1,853,275	\$1,859,070
\$676	\$676	\$676	\$668	\$667
(\$2,775,937)	(\$2,522,826)	(\$2,269,716)	(\$2,002,948)	(\$1,749,837)
\$2,775,937	\$2,522,826	\$2,269,716	\$2,002,948	\$1,749,837
\$3,063,220	\$3,063,229	\$3,063,277	\$3,063,330	\$3,063,468
\$1,325,006	\$1,257,451	\$1,291,094	\$1,467,368	\$1,450,929
\$145,089	\$157,539	\$172,907	\$196,822	\$214,591
\$630,875,295	\$630,875,286	\$630,875,238	\$630,875,185	\$630,875,047
(\$10,924)	(\$10,924)	(\$10,924)	(\$10,924)	(\$10,924)
(\$162,513)	(\$162,513)	(\$162,513)	(\$162,513)	(\$162,513)
(\$14,429,111)	(\$14,429,111)	(\$14,429,111)	(\$14,429,111)	(\$14,429,111)
(\$2,917,678)	(\$2,917,678)	(\$2,917,678)	(\$2,917,678)	(\$2,917,678)
(\$1,663,709)	(\$1,663,709)	(\$1,663,709)	(\$1,663,709)	(\$1,663,709)
(\$1,082,576)	(\$1,077,463)	(\$1,083,789)	(\$1,080,684)	(\$1,077,634)
\$15,821,551	\$15,821,551	\$15,821,551	\$15,821,551	\$15,822,232
\$6,843,788	\$6,843,788	\$6,843,788	\$6,843,788	\$6,843,788
(\$4,225,542)	(\$4,247,164)	(\$4,268,785)	(\$4,290,407)	(\$4,312,029)
(\$251,975)	(\$252,457)	(\$252,939)	(\$253,420)	(\$253,902)
(\$1,853)	(\$1,540)	(\$1,227)	(\$915)	(\$602)
\$6,055,068	\$7,483,473	\$9,710,466	\$12,012,145	\$12,419,319
(\$2,682,164)	(\$2,700,045)	(\$2,717,926)	(\$2,735,808)	(\$2,753,689)
Φ 505 5 10 400	\$1,683,916	\$916,582	\$139,690	\$5.40.101.655
\$525,718,432	\$529,319,243	\$532,920,054	\$536,520,866	\$540,121,677
\$54,757,057	\$54,996,170	\$55,235,284	\$55,474,398	\$55,713,512
(\$3,590)	(\$3,590)	(\$3,590)	(\$3,590)	(\$3,590)
\$458,304	\$425,568	\$392,832	\$360,096	\$327,360
(\$3,992,644)	(\$3,861,515)	(\$3,730,386)	(\$3,599,257)	(\$3,468,128)
(\$525,718,432)	(\$529,319,243)	(\$532,920,054)	(\$536,520,866)	5540,121,677)
\$4,828	\$4,690	\$4,509	\$7,609	\$6,609
(\$1,347,484)	(\$1,344,940)	(\$1,342,396)	(\$1,339,852)	(\$1,337,308)
(\$20,492,176)	(\$21,006,547)	(\$21,520,918)	(\$22,035,289)	(\$22,549,660)
(\$61,253)	(\$61,127)	(\$61,002)	(\$60,876)	(\$60,751)
\$8,785,136	\$8,666,656	\$8,548,176	\$8,429,696	\$8,311,216
(\$34,121)	(\$33,456)	(\$32,791)	(\$32,127)	(\$31,462)

	(\$465,233)	(\$465,233)	(\$465,233)	(\$465,233)	(\$465,233)
	(\$295,034)	(\$305,005)	(\$313,454)	(\$322,350)	(\$339,456)
	\$325,650	\$325,650	\$325,650	\$325,650	\$325,650
	(\$325,650)	(\$325,650)	(\$325,650)	(\$325,650)	(\$325,650)
	(\$10,628)	(\$10,628)	(\$10,628)	(\$10,628)	(\$10,628)
	\$3,589,589	\$4,978,525	\$6,144,623	\$6,512,517	\$7,333,597
	(\$1,500,000)	(\$1,500,000)	(\$1,500,000)	(\$1,500,000)	(\$1,500,000)
	\$95,543,145	\$95,573,556	\$95,603,967	\$95,634,378	\$95,664,789
(\$20,998,036)	(\$20,760,233)	(\$15,199,038)	(\$4,243,341)	(\$3,894,177)
	\$640	\$640	\$640	\$640	\$640
	(\$458,144)				(\$530,006)
(\$81,992,374)	(\$81,541,242)	(\$81,090,110)	(\$80,638,978)	(\$80,187,846)
\$	673,429,973	\$676,046,567	\$681,847,461	\$692,473,218	\$690,847,384
\$	673,429,973	\$676,046,567	\$681,847,461	\$692,473,218	\$690,847,384
		0100106	\$100.106	\$109,196	\$109,196
	\$109,196	\$109,196	\$109,196	\$109,190	\$107,170
	\$109,196 \$109,196	\$109,196 \$109,196	\$109,196 \$109,196	\$109,196 \$109,196	\$109,196
	ŕ	•	· ·	•	•

202103	202102	202101	202100	202012
(\$3,296,332)	(\$3,306,580)	(\$3,316,827)	(\$1,816,692)	(\$1,816,692)
\$3,296,332	\$3,306,580	\$3,316,827	\$1,816,692	\$1,816,692
\$676	\$676	\$676	\$676	\$676
(\$2,430,342)	(\$2,126,450)	(\$1,822,557)	(\$3,029,048)	(\$3,029,048)
\$2,430,342	\$2,126,450	\$1,822,557	\$3,029,048	\$3,029,048
\$3,063,114	\$3,063,176	\$3,063,190	\$3,063,212	\$3,063,212
\$1,317,439	\$1,315,329	\$1,318,767	\$1,341,314	\$1,341,314
\$85,467	\$111,240	\$121,828	\$135,000	\$135,000
\$630,875,400	\$630,875,339	\$630,875,325	\$630,875,303	\$630,875,303
(\$10,924)	(\$10,924)	(\$10,924)	(\$10,924)	(\$10,924)
(\$162,513)	(\$162,513)	(\$162,513)	(\$162,513)	(\$162,513)
(\$14,429,111)	(\$14,429,111)	(\$14,429,111)	(\$14,429,111)	(\$14,429,111)
(\$2,917,678)	(\$2,917,678)	(\$2,917,678)	(\$2,917,678)	(\$2,917,678)
(\$1,663,709)	(\$1,663,709)	(\$1,663,709)	(\$1,663,709)	(\$1,663,709)
(\$1,225,667)	(\$1,220,287)	(\$1,212,722)	(\$1,088,326)	(\$1,088,326)
\$15,821,551	\$15,821,551	\$15,821,551	\$15,821,551	\$15,821,551
\$17,921,455	\$17,926,952	\$17,932,449	\$19,518,049	\$19,518,049
(\$4,134,264)	(\$4,157,483)	(\$4,180,701)	(\$4,203,920)	(\$4,203,920)
(\$250,291)	(\$250,692)	(\$251,093)	(\$251,494)	(\$251,494)
\$2,283	\$2,302	\$2,322	\$2,341	\$2,341
	(\$345,044)	\$1,204,635	\$3,633,437	\$3,633,437
(\$507,469)	(\$253,734)			
\$7,804,184	\$14,296,806	\$15,647,634	\$9,416,517	\$9,416,517
(\$2,610,640)	(\$2,628,521)	(\$2,646,402)	(\$2,664,283)	(\$2,664,283)
	\$2,509,253	\$1,248,451	\$362,069	\$362,069
\$511,315,187	\$514,915,999	\$518,516,810	\$522,117,621	\$522,117,621
\$53,797,597	\$54,037,462	\$54,277,327	\$54,517,192	\$54,517,192
(\$3,590)	(\$3,590)	(\$3,590)	(\$3,590)	(\$3,590)
\$589,247	\$556,511	\$523,776	\$491,040	\$491,040
(\$4,520,520)	(\$4,387,711)	(\$4,254,902)	(\$4,123,773)	(\$4,123,773)
(\$511,315,187)	(\$514,915,999)	(\$518,516,810)	(\$522,117,621)	(\$522,117,621)
\$4,509	\$13,472	\$4,509	\$4,561	\$4,561
(\$1,357,660)	(\$1,355,116)	(\$1,352,572)	(\$1,350,028)	(\$1,350,028)
(\$29,108,415)	(\$29,762,931)	(\$30,417,447)	(\$32,652,066)	(\$32,652,066)
(\$56,098)	(\$56,049)	(\$56,000)	(\$55,951)	(\$55,951)
\$9,367,549	\$9,212,905	\$9,058,260	\$8,903,616	\$8,903,616
	(\$35,990)	(\$35,388)	(\$34,786)	(\$34,786)

\$704,543,945	\$704,543,945	\$711,223,529	\$710,639,845	\$703,611,864
\$109,196	\$109,196	\$109,196	\$109,196	\$109,196
\$109,196	\$109,196	\$109,196	\$109,196	\$109,196
\$109,196	\$109,196	\$109,196	\$109,196	\$109,196
5704,434,749	\$704,434,749	\$711,114,333	\$710,530,649	\$703,502,668
5704,434,749	\$704,434,749	\$711,114,333	\$710,530,649	\$703,502,668
(\$79,736,714)	(\$79,736,714)	(\$79,285,582)	(\$78,825,616)	(\$78,365,650)
				\$478,000
\$640	\$640	\$640	\$640	\$640
			(\$664,372)	(\$1,200,955)
\$95,695,200	\$95,695,200	\$95,725,611	\$95,756,022	\$95,786,433
			(\$57,483)	(\$115,303)
				(\$150,608)
(\$1,500,000)	(\$1,500,000)	(\$1,500,000)	(\$1,500,000)	(\$1,500,000)
\$8,332,745	\$8,332,745	\$9,518,055	\$10,581,766	\$11,777,901
(\$10,281)	(\$10,281)	(\$10,281)	(\$10,281)	(\$10,281)
(\$325,650)	(\$325,650)	(\$325,650)	(\$325,650)	(\$325,650)
\$325,650	\$325,650	\$325,650	\$325,650	\$325,650
(\$355,332)	(\$355,332)	(\$374,823)	(\$386,685)	(\$387,606)
(\$465,233)	(\$465,233)	(\$465,233)	(\$465,233)	(\$465,233)

202104	202105	202106	202107	202108
(\$3,286,084)	(\$3,275,836)	(\$3,265,588)	(\$4,769,485)	(\$4,754,718)
\$3,286,084	\$3,275,836	\$3,265,588	\$4,769,485	\$4,754,718
\$676	\$676	\$676	\$676	\$676
(\$2,734,234)	(\$3,038,127)	(\$3,307,609)	(\$2,075,919)	(\$2,362,894)
\$2,734,234	\$3,038,127	\$3,307,609	\$2,075,919	\$2,362,894
\$3,063,046	\$3,062,983	\$3,062,946	\$3,062,933	\$3,062,919
\$1,338,328	\$1,330,862	\$1,330,896	\$1,330,572	\$1,323,772
\$47,112	\$9,809	(\$39,147)	(\$69,218)	(\$108,639)
\$630,875,469	\$630,875,532	\$630,875,569	\$630,875,582	\$630,875,596
(\$10,924)	(\$10,924)	(\$10,924)	(\$10,924)	(\$10,924)
		(\$94,905)	(\$189,810)	(\$189,810)
(\$162,513)	(\$162,162)	(\$385,609)	(\$385,609)	(\$385,609)
(\$14,429,111)	(\$14,429,111)	(\$18,250,106)	(\$18,250,106)	(\$18,250,106)
(\$2,917,678)	(\$2,917,678)	(\$3,922,997)	(\$3,922,997)	(\$3,922,997)
(\$1,663,709)	(\$1,663,709)	(\$2,418,790)	(\$2,418,790)	(\$2,418,790)
(\$1,218,312)	(\$1,226,390)	(\$1,232,548)	(\$1,241,488)	(\$1,245,592)
\$15,821,551	\$15,821,551	\$15,821,551	\$15,821,551	\$15,821,551
\$17,915,958	\$17,910,461	\$20,596,076	\$20,553,513	\$20,510,949
(\$4,111,045)	(\$4,087,826)	(\$10,558,129)	(\$10,523,917)	(\$10,489,704)
(\$249,890)	(\$249,489)	(\$63,130)	(\$62,624)	(\$62,118)
\$2,264	\$2,245	\$2,225	\$2,206	\$2,187
ŕ	\$818,967	\$694,862	\$606,671	•
(\$761,523)	(\$1,015,364)	(\$1,269,205)	(\$1,523,046)	(\$1,776,887)
\$7,345,292	\$3,574,903			
(\$2,592,759)	(\$2,574,878)	(\$2,556,997)	(\$2,539,116)	(\$2,521,234)
\$1,695,479	\$2,857,775			
\$507,714,376	\$504,113,565	\$500,512,754	\$496,911,943	\$493,311,131
\$53,557,732	\$53,317,867	\$53,078,002	\$52,838,137	\$52,598,273
(\$3,590)	(\$3,590)	(\$3,590)	(\$3,590)	(\$3,590)
\$621,983	\$654,719	\$687,455	\$720,191	\$752,927
(\$4,653,329)	(\$4,786,138)	(\$4,918,947)	(\$5,051,756)	(\$5,184,565)
(\$507,714,376)	(\$504,113,565)	(\$500,512,754)	(\$496,911,943)	(\$493,311,131)
\$8,381	\$4,509	\$4,509	\$4,509	\$4,509
(\$1,360,204)	(\$1,362,748)	(\$1,365,292)	(\$1,367,836)	(\$1,370,380)
(\$28,453,900)	(\$27,799,384)	(\$29,975,626)	(\$29,330,592)	(\$28,685,559)
(\$56,148)	(\$56,197)	(\$56,246)	(\$56,295)	(\$56,344)
\$9,522,194	\$9,676,838	\$16,408,935	\$16,568,045	\$16,727,155
(\$37,194)	(\$37,796)	(\$235,819)	(\$236,369)	(\$236,920)
(457,177)	(457,750)	$(\Psi 233,017)$	(4230,307)	(4230,720)

	(\$465,233)	(\$465,233)	(\$465,233)	(\$465,233)	(\$465,233)
	(\$383,985)	(\$396,320)	(\$412,358)	(\$425,174)	(\$430,457)
	\$325,650	\$325,650	\$325,650	\$325,650	\$325,650
	(\$325,650)	(\$325,650)	(\$325,650)	(\$325,650)	(\$325,650)
	(\$10,281)	(\$10,281)	(\$10,281)	(\$10,281)	(\$10,281)
	\$12,825,185	\$13,542,881	\$15,592,680	\$16,840,294	\$18,101,324
	(\$1,500,000)	(\$1,500,000)	(\$1,500,000)	(\$1,500,000)	(\$1,500,000)
	(\$21,858)				(\$173,913)
	(\$550,374)	(\$585,381)	(\$654,562)	(\$745,723)	(\$784,683)
	\$95,816,844	\$95,847,255	\$95,877,666	\$95,908,077	\$95,938,488
	(\$1,185,016)	(\$1,319,887)	(\$1,910,245)	(\$2,664,539)	(\$3,611,596)
			(\$2,533,748)	(\$8,383,880)	(\$6,115,821)
	\$640	\$640	\$640	\$640	\$640
			(\$105,282)	(\$2,790,545)	(\$608,443)
	(\$77,905,684)	(\$77,445,718)	(\$76,985,752)	(\$76,525,786)	(\$76,065,820)
	\$705,753,875	\$705,204,270	\$692,099,220	\$684,438,353	\$689,034,950
	\$705,753,875	\$705,204,270	\$692,099,220	\$684,438,353	\$689,034,950
	\$109,196	\$109,196	\$109,196	\$109,196	\$109,196
	\$109,196	\$109,196	\$109,196	\$109,196	\$109,196
	\$109,196	\$109,196	\$109,196	\$109,196	\$109,196
Ī	\$705,863,071	\$705,313,466	\$692,208,416	\$684,547,549	\$689,144,146

202200	202112	202111	202110	202109
(\$4,695,647)	(\$4,695,647)	(\$4,710,415)	(\$4,725,183)	(\$4,739,950)
\$4,695,647	\$4,695,647	\$4,710,415	\$4,725,183	\$4,739,950
\$686	\$686	\$686	\$686	\$682
(\$3,492,101)	(\$3,492,101)	(\$3,206,684)	(\$2,936,843)	(\$2,649,868)
\$3,492,101	\$3,492,101	\$3,206,684	\$2,936,843	\$2,649,868
\$3,062,846	\$3,062,846	\$3,062,878	\$3,062,892	\$3,062,905
\$1,276,975	\$1,276,975	\$1,267,888	\$1,296,657	\$1,272,811
(\$235,330)	(\$235,330)	(\$206,740)	(\$178,633)	(\$148,441)
\$630,875,669	\$630,875,669	\$630,875,637	\$630,875,623	\$630,875,610
(\$10,924)	(\$10,924)	(\$10,924)	(\$10,924)	(\$10,924)
(\$189,810)	(\$189,810)	(\$189,810)	(\$189,810)	(\$189,810)
(\$385,609)	(\$385,609)	(\$385,609)	(\$385,609)	(\$385,609)
(\$18,250,106)	(\$18,250,106)	(\$18,250,106)	(\$18,250,106)	(\$18,250,106)
		(\$3,922,997)	(\$3,922,997)	(\$3,922,997)
(\$2,418,790)	(\$2,418,790)	(\$2,418,790)	(\$2,418,790)	(\$2,418,790)
(\$1,409,040)	(\$1,409,040)	(\$1,404,125)	(\$1,400,094)	(\$1,248,888)
\$15,821,551	\$15,821,551	\$15,821,551	\$15,821,551	\$15,821,551
(\$3,428,995)	(\$3,428,995)	\$20,383,259	\$20,425,823	\$20,468,386
(\$12,194,436)	(\$12,194,436)	(\$9,032,010)	(\$10,421,280)	(\$10,455,492)
(\$66,201)	(\$66,201)	(\$60,600)	(\$61,106)	(\$61,612)
\$8,558	\$8,558	\$2,129	\$2,148	\$2,168
(\$2,792,251)	(\$2,792,251)	(\$2,538,410)	(\$2,284,569)	(\$2,030,728)
			\$396,490	
(\$2,449,710)	(\$2,449,710)	(\$2,467,591)	(\$2,485,472)	(\$2,503,353) \$1,456,668
\$478,907,887	\$478,907,887	\$482,508,698	\$486,109,509	5489,710,320
\$51,638,813	\$51,638,813	\$51,878,678	\$52,118,543	\$52,358,408
(\$3,590)	(\$3,590)	(\$3,590)	(\$3,590)	(\$3,590)
\$883,871	\$883,871	\$851,135	\$818,399	\$785,663
(\$5,671,353)	(\$5,671,353)	(\$5,582,992)	(\$5,450,183)	(\$5,317,374)
(\$478,907,887)	(\$478,907,887)	(\$482,508,698)	(\$486,109,509)	\$489,710,320)
\$4,509	\$4,509	\$4,509	\$4,509	\$4,509
(\$1,380,556)	(\$1,380,556)	(\$1,378,012)	(\$1,375,468)	(\$1,372,924)
(\$2,335,731)	(\$2,335,731)	(\$26,750,458)	(\$27,395,491)	(\$28,040,525)
(\$52,964)	(\$52,964)	(\$56,492)	(\$56,443)	(\$56,393)
\$19,152,109	\$19,152,109	\$15,800,783	\$17,045,376	\$16,886,266
(\$233,014)	(\$233,014)	(\$238,571)	(\$238,020)	(\$237,470)

\$693,268,727	\$696,496,298	\$697,359,601	\$692,019,703	\$692,019,703
\$109,196	\$109,196	\$109,196	\$109,196	\$109,196
\$109,196	\$109,196	\$109,196	\$109,196	\$109,196
\$109,196	\$109,196	\$109,196	\$109,196	\$109,196
693,159,531	\$696,387,102	\$697,250,405	\$691,910,507	\$691,910,507
\$693,159,531	\$696,387,102	\$697,250,405	\$691,910,507	\$691,910,507
(\$75,605,854)	(\$75,145,888)	(\$74,685,922)	(\$74,390,058)	(\$74,390,058)
	(\$1,725,113)	(\$43,291)	(\$6,264,792)	(\$6,264,792)
\$640	\$640	\$640	\$640	\$640
(\$5,415,258)		(\$1,381,479)	(\$4,894,210)	(\$4,894,210)
(\$3,860,114)	(\$4,513,174)	(\$5,151,082)	(\$5,870,380)	(\$5,870,380)
\$95,968,899	\$95,999,310	\$96,029,721	\$96,060,132	\$96,060,132
(\$766,957)	(\$737,174)	(\$710,395)	(\$61,358)	(\$61,358)
(\$496,054)	(\$784,707)	(\$788,461)	(\$2,043,885)	(\$2,043,885)
(\$1,500,000)	(\$1,500,000)	(\$1,500,000)	(\$1,500,000)	(\$1,500,000)
\$19,404,990	\$20,365,288	\$21,343,370	\$22,567,882	\$22,567,882
(\$10,281)	(\$10,281)	(\$10,281)	(\$10,153)	(\$10,153)
(\$325,650)	(\$325,650)	(\$325,650)	(\$325,650)	(\$325,650)
\$325,650	\$325,650	\$325,650	\$325,650	\$325,650
(\$435,846)	(\$436,675)	(\$438,486)	(\$435,254)	(\$435,254)
(\$465,233)	(\$465,233)	(\$465,233)	(\$465,233)	(\$465,233)

202205	202204	202203	202202	202201
(\$6,404,958)	(\$6,404,958)	(\$6,424,867)	(\$6,444,775)	(\$6,464,683)
\$6,404,958	\$6,404,958	\$6,424,867	\$6,444,775	\$6,464,683
\$1,401	\$1,401	\$1,047	\$739	\$686
(\$3,131,317)	(\$3,131,317)	(\$2,774,277)	(\$2,417,236)	(\$2,060,196)
\$3,131,317	\$3,131,317	\$2,774,277	\$2,417,236	\$2,060,196
\$3,062,506	\$3,062,506	\$3,062,799	\$3,062,811	\$3,062,825
\$960,399	\$938,089	\$1,015,289	\$1,081,197	\$1,213,694
(\$405,336)	(\$405,336)	(\$338,562)	(\$287,380)	(\$253,099)
\$630,991,273	\$630,991,273	\$630,990,980	\$630,990,968	\$630,990,955
(\$10,924)	(\$10,924)	(\$10,924)	(\$10,924)	(\$10,924)
(\$189,810)	(\$189,810)	(\$189,810)	(\$189,810)	(\$145,230)
(\$385,609)	(\$385,609)	(\$385,609)	(\$385,609)	(\$385,609)
(\$18,250,106)	(\$18,250,106)	(\$18,250,106)	(\$18,250,106)	(\$18,250,106)
(\$2,418,790)	(\$2,418,790)	(\$2,418,790)	(\$2,418,790)	(\$2,418,790)
(\$1,480,367)	(\$1,480,367)	(\$1,473,929)	(\$1,466,731)	(\$1,459,484)
\$15,821,551	\$15,821,551	\$15,821,551	\$15,821,551	\$15,821,551
(\$3,428,995)	(\$3,428,995)	(\$3,428,995)	(\$3,428,995)	(\$3,428,995)
(\$12,194,436)	(\$12,194,436)	(\$12,194,436)	(\$12,194,436)	(\$12,194,436)
(\$64,063)	(\$64,063)	(\$64,597)	(\$65,132)	(\$65,667)
\$8,278	\$8,278	\$8,348	\$8,418	\$8,488
(\$3,807,615)	(\$3,807,615)	(\$3,553,774)	(\$3,299,933)	(\$3,046,092)
\$71,014	\$71,014	\$18,122		
(\$2,378,186)	(\$2,378,186)	(\$2,396,067)	(\$2,413,948)	(\$2,431,829)
\$464,504,642	\$464,504,642	\$468,105,453	\$471,706,264	\$475,307,076
\$50,679,353	\$50,679,353	\$50,919,218	\$51,159,083	\$51,398,948
(\$3,590)	(\$3,590)	(\$3,590)	(\$3,590)	(\$3,590)
\$10,315,554	\$1,014,815	\$982,080	\$834,079	\$801,342
(\$6,221,735)	(\$6,221,735)	(\$6,082,544)	(\$5,943,353)	(\$5,804,162)
(\$464,504,642)	(\$464,504,642)	(\$468,105,453)	(\$471,706,264)	\$475,307,076)
\$4,509	\$4,509	\$4,509	\$4,509	\$4,509
(\$1,390,732)	(\$1,390,732)	(\$1,388,188)	(\$1,385,644)	(\$1,383,100)
\$692,662	\$692,662	(\$64,436)	(\$821,534)	(\$1,578,633)
(\$53,268)	(\$53,268)	(\$53,192)	(\$53,116)	(\$53,040)
\$19,864,641	\$19,864,641	\$19,686,508	\$19,508,375	\$19,330,242
(\$235,559)	(\$235,559)	(\$234,923)	(\$234,286)	(\$233,650)

\$690,943,968	\$688,864,554	\$685,548,774	\$694,799,202	\$704,122,250
\$109,196	\$109,196	\$109,196	\$109,196	\$109,196
\$109,196	\$109,196	\$109,196	\$109,196	\$109,196
\$109,196	\$109,196	\$109,196	\$109,196	\$109,196
\$690,834,772	\$688,755,358	\$685,439,578	\$694,690,006	\$704,013,054
\$690,834,772	\$688,755,358	\$685,439,578	\$694,690,006	\$704,013,054
(\$73,930,092)	(\$73,446,560)	(\$72,963,028)	(\$72,479,496)	(\$72,479,496)
(\$3,821,327)	(\$2,150,043)	(\$7,879,425)	(\$6,029,165)	(\$6,029,165)
\$640	\$640	\$640	\$640	\$640
(\$2,157,773)	(\$9,882,992)	(\$11,363,272)	(\$9,006,935)	(\$9,006,935)
(\$6,183,755)	(\$6,386,170)	(\$5,842,149)	(\$4,124,029)	(\$4,124,029)
\$96,090,543	\$96,120,954	\$96,151,365	\$96,181,776	\$96,181,776
(\$80,705)	(\$2,697)			
(\$10,005,612)	(\$7,996,597)	(\$6,820,005)	(\$5,429,496)	(\$5,429,496)
(\$1,500,000)	(\$1,500,000)	(\$1,500,000)	(\$1,500,000)	(\$1,500,000)
\$23,987,002	\$25,463,530	\$26,749,450	\$27,911,338	\$27,911,338
(\$10,153)	(\$10,153)	(\$10,153)	(\$10,153)	(\$10,153)
(\$325,650)	(\$325,650)	(\$325,650)	(\$325,650)	(\$325,650)
\$325,650	\$325,650	\$325,650	\$325,650	\$325,650
(\$433,061)	(\$428,381)	(\$417,240)	(\$410,862)	(\$410,862)
(\$142,505)	(\$179,351)	(\$179,351)	(\$179,351)	(\$179,351)
(\$465,233)	(\$465,233)	(\$465,233)	(\$465,233)	(\$465,233)

Line #	Mechanism(s)	Category	Customer Class
1	RRA/SCRC/TCAM	Billed	Residential
2			Commercial
3			Industrial
4			Street Lighting
5			Billed Total
6		Unbilled	Residential
7		Chomed	Commercial
8			Industrial
9			Street Lighting
10			Unbilled Total
10			Onlined Total
11		Total	Residential
12			Commercial
13			Industrial
14			Street Lighting
15			Total (Billed + Change in Unbilled)
16	ES	Billed - Small	Residential
17			Commercial
18			Industrial
19			Street Lighting
20			Billed Subtotal - Small
21		Unbilled - Small	Residential
22		Chomed Sman	Commercial
23			Industrial
24			Street Lighting
25			Unbilled Subtotal - Small
23			Chomed Subtotal - Small
26		Total - Small	Residential
27			Commercial
28			Industrial
29			Street Lighting
30			Total (Billed + Change in Unbilled)
31		Billed - Large	Residential
32			Commercial

33		Industrial
34		Street Lighting
35		Billed Subtotal - Large
36	Unbilled - Large	Residential
37		Commercial
38		Industrial
39		Street Lighting
40		Unbilled Subtotal - Large
41	Total - Large	Residential
42		Commercial
43		Industrial
44		Street Lighting
45		Total (Billed + Change in Unbilled)
46	Billed - Total	Residential
47		Commercial
48		Commercial Industrial
48		Industrial
48 49	Unbilled - Total	Industrial Street Lighting
48 49 50	Unbilled - Total	Industrial Street Lighting Total Billed (Small + Large)
48 49 50 51	Unbilled - Total	Industrial Street Lighting Total Billed (Small + Large) Residential
48 49 50 51 52	Unbilled - Total	Industrial Street Lighting Total Billed (Small + Large) Residential Commercial Industrial
48 49 50 51 52 53	Unbilled - Total	Industrial Street Lighting Total Billed (Small + Large) Residential Commercial
48 49 50 51 52 53 54	Unbilled - Total ES Total	Industrial Street Lighting Total Billed (Small + Large) Residential Commercial Industrial Street Lighting
48 49 50 51 52 53 54 55		Industrial Street Lighting Total Billed (Small + Large) Residential Commercial Industrial Street Lighting Total Unbilled (Small + Large) Residential
48 49 50 51 52 53 54 55 56 57		Industrial Street Lighting Total Billed (Small + Large) Residential Commercial Industrial Street Lighting Total Unbilled (Small + Large) Residential Commercial
48 49 50 51 52 53 54 55 56 57 58		Industrial Street Lighting Total Billed (Small + Large) Residential Commercial Industrial Street Lighting Total Unbilled (Small + Large) Residential Commercial Industrial
48 49 50 51 52 53 54 55 56 57		Industrial Street Lighting Total Billed (Small + Large) Residential Commercial Industrial Street Lighting Total Unbilled (Small + Large) Residential Commercial

Dec-19	Jan-20	Feb-20	Mar-20	Apr-20	May-20
	307,162,388	279,370,982	254,300,055	256,188,435	249,538,224
	280,437,184	267,488,342	240,899,320	230,696,554	213,872,390
	101,363,167	105,565,404	100,652,071	102,548,180	98,600,359
	1,338,641	1,173,106	1,060,995	943,834	785,894
	690,301,379	653,597,834	596,912,441	590,377,003	562,796,867
173,620,963	173,308,349	149,328,338	155,160,046	143,371,179	153,532,007
162,682,915	158,229,351	142,976,873	146,983,037	129,105,114	131,588,086
62,065,449	57,191,518	56,426,427	61,412,413	57,389,216	60,665,299
67,581	66,932	58,655	53,050	47,192	39,295
398,436,909	388,796,149	348,790,293	363,608,546	329,912,701	345,824,687
-	306,849,773	255,390,971	260,131,763	244,399,568	259,699,051
_	275,983,619	252,235,864	244,905,484	212,818,631	216,355,363
-	96,489,235	104,800,313	105,638,057	98,524,983	101,876,442
-	1,337,992	1,164,829	1,055,389	937,976	777,997
	680,660,619	613,591,978	611,730,694	556,681,158	578,708,853
	243,949,483	223,279,431	203,420,575	204,942,668	199,627,884
	64,714,049	62,141,589	56,760,267	48,316,797	45,017,156
	2,993,154	3,123,619	2,885,614	2,736,956	2,586,070
	518,299	457,606	413,099	364,285	305,281
	312,174,985	289,002,245	263,479,555	256,360,706	247,536,391
137,032,425	137,642,119	119,346,490	124,116,158	114,692,422	122,823,947
35,032,687	36,513,211	33,215,691	34,632,024	27,039,613	27,697,457
1,688,730	1,688,809	1,669,625	1,760,645	1,531,687	1,591,117
26,319	25,915	22,880	20,655	18,214	15,264
173,780,161	175,870,054	154,254,687	160,529,481	143,281,936	152,127,786
_	244,559,177	204,983,802	208,190,243	195,518,932	207,759,410
-	66,194,573	58,844,069	58,176,600	40,724,386	45,675,000
-	2,993,232	3,104,435	2,976,633	2,507,999	2,645,500
<u> </u>	517,894	454,571	410,874	361,844	302,331
-	314,264,877	267,386,878	269,754,350	239,113,161	256,382,241
	-	-	-	-	-
	17,600,366	15,105,938	10,484,114	9,009,765	10,844,513

	2,836,521	2,752,586	2,456,817	2,638,573	2,630,813
	20,436,887	17,858,524	12,940,931	11,648,338	13,475,326
- 5,810,676	- 9,930,546	- 8,074,370	- 6,396,835	5,042,150	- 6,672,244
1,879,773	1,600,433	1,471,302	1,499,016	1,476,629	1,618,646
7,690,450	11,530,979	9,545,672	7,895,851	6,518,780	8,290,890
.,,) <u>)</u>	- , ,	.,,	- , ,	-,,
-	21,720,236	- 13,249,761	- 8,806,580	- 7,655,080	12,474,606
-	2,557,181	2,623,455	2,484,531	2,616,186	2,772,830
-	24,277,417	15,873,216	11,291,111	10,271,266	15,247,436
	243,949,483	223,279,431	203,420,575	204,942,668	199,627,884
	82,314,415	77,247,527	67,244,381	57,326,562	55,861,669
	5,829,675	5,876,205	5,342,431	5,375,529	5,216,883
	518,299	457,606	413,099	364,285	305,281
	332,611,872	306,860,769	276,420,486	268,009,044	261,011,717
137,032,425	137,642,119	119,346,490	124,116,158	114,692,422	122,823,947
40,843,363	46,443,757	41,290,061	41,028,860	32,081,764	34,369,701
3,568,504	3,289,242	3,140,927	3,259,660	3,008,317	3,209,763
26,319	25,915	22,880	20,655	18,214	15,264
181,470,611	187,401,033	163,800,359	168,425,333	149,800,716	160,418,675
-	244,559,177	204,983,802	208,190,243	195,518,932	207,759,410
-	87,914,809	72,093,830	66,983,180	48,379,466	58,149,607
-	5,550,413	5,727,890	5,461,164	5,124,185	5,418,329
	517,894	454,571	410,874	361,844	302,331
-	338,542,294	283,260,095	281,045,460	249,384,427	271,629,677

Public Service Company Bi Source: Unbundled and

Jun-20	Jul-20	Aug-20	Sep-20	Oct-20	Nov-20
264,031,819	346,990,473	364,713,419	278,678,808	235,455,749	240,345,369
231,112,225	281,940,671	277,048,962	265,075,274	238,769,042	224,832,635
105,886,222	115,832,087	117,666,429	121,543,846	112,245,133	106,778,654
762,281	789,120	887,697	1,007,635	1,141,980	1,194,452
601,792,547	745,552,351	760,316,506	666,305,562	587,611,904	573,151,110
174,654,101	205,051,107	189,362,611	140,666,840	135,094,171	150,638,329
152,878,157	166,610,473	143,846,407	133,800,275	136,995,193	140,915,602
70,042,554	68,450,000	61,093,508	61,350,874	64,401,329	66,924,352
38,114	39,456	44,385	50,382	57,099	59,723
397,612,926	440,151,036	394,346,912	335,868,371	336,547,792	358,538,005
285 152 012	277 287 470	240 024 022	220 082 026	229,883,080	255,889,527
285,153,913	377,387,479	349,024,923	229,983,036		
252,402,296	295,672,987	254,284,896	255,029,142	241,963,960	228,753,044
115,263,477	114,239,533	110,309,938	121,801,212	115,295,588	109,301,677
761,100	790,462	892,626	1,013,632	1,148,697	1,197,075
653,580,785	788,090,461	714,512,382	607,827,021	588,291,326	595,141,323
211,244,822	278,290,377	292,901,334	224,263,433	190,124,574	195,068,376
49,510,265	61,366,810	64,049,638	55,885,730	51,132,940	49,110,699
2,718,489	3,175,336	3,281,249	2,870,234	2,644,369	2,689,599
292,105	294,606	338,854	386,273	432,810	449,616
263,765,681	343,127,129	360,571,076	283,405,670	244,334,693	247,318,290
139,736,092	164,453,362	152,077,107	113,199,954	109,085,133	122,260,621
32,750,488	36,264,201	33,255,170	28,209,066	29,337,836	30,780,512
1,798,250	1,876,438	1,703,655	1,448,789	1,517,223	1,685,727
13,605	14,730	16,943	19,314	21,641	22,481
174,298,435	202,608,732	187,052,874	142,877,123	139,961,832	154,749,342
220.150.000	202 005 640	200 525 050	105 206 201	106000 772	200 242 064
228,156,966	303,007,648	280,525,079	185,386,281	186,009,753	208,243,864
54,563,295	64,880,524	61,040,607	50,839,627	52,261,709	50,553,376
2,925,622	3,253,524	3,108,466	2,615,367	2,712,803	2,858,103
290,446	295,731	341,067	388,644	435,136	450,456
285,936,330	371,437,426	345,015,218	239,229,920	241,419,402	262,105,800
- 9,421,113	9,580,818	- 9,478,519	9,032,697	- 8,629,756	- 8,841,475
,,. 21, 113	,,,,,,,,,,,,,,,,,,,,,,,,,,,,,,,,,,,,,,,	,,.,0,017	,,,,,,,,,,,,,,,,,,,,,,,,,,,,,,,,,,,,,,	0,020,700	0,011,170

3,246,380	3,180,434	2,985,619	3,044,708	3,644,809	3,718,448
12,667,493	12,761,252	12,464,138	12,077,405	12,274,565	12,559,923
-	-	-	-	-	-
6,231,961	5,661,704	4,921,336	4,559,374	4,951,375	5,541,463
2,147,444	1,879,451	1,550,161	1,536,857	2,091,231	2,330,566
9 270 405	7 5 4 1 1 5 5		(00(221	7.042.606	7,972,020
8,379,405	7,541,155	6,471,497	6,096,231	7,042,606	7,872,029
-	-	-	-	-	-
8,980,830	9,010,561	8,738,151	8,670,736	9,021,757	9,431,563
3,775,178	2,912,441	2,656,329	3,031,404	4,199,183	3,957,783
12,756,009	11,923,002	11,394,480	11,702,139	13,220,940	13,389,346
211,244,822	278,290,377	292,901,334	224,263,433	190,124,574	195,068,376
58,931,378	70,947,628	73,528,157	64,918,427	59,762,696	57,952,174
5,964,869	6,355,770	6,266,868	5,914,942	6,289,178	6,408,047
292,105	294,606	338,854	386,273	432,810	449,616
276,433,174	355,888,381	373,035,214	295,483,075	256,609,258	259,878,213
139,736,092	164,453,362	152,077,107	113,199,954	109,085,133	122,260,621
38,982,449	41,925,905	38,176,505	32,768,441	34,289,211	36,321,976
3,945,694	3,755,889	3,253,816	2,985,646	3,608,454	4,016,293
13,605	14,730	16,943	19,314	21,641	22,481
182,677,840	210,149,887	193,524,371	148,973,354	147,004,439	162,621,371
228,156,966	303,007,648	280,525,079	185,386,281	186,009,753	208,243,864
63,544,126	73,891,085	69,778,757	59,510,362	61,283,466	59,984,939
6,700,801	6,165,964	5,764,795	5,646,771	6,911,987	6,815,886
290,446	295,731	341,067	388,644	435,136	450,456
298,692,339	383,360,428	356,409,698	250,932,059	254,640,342	275,495,146

of New Hampshire d/b/a Eversource Energy lled and Unbilled kWh Unbilled Revenue Reports (Krystin Johnston)

Dec-20	Jan-21	Feb-21	Mar-21	Apr-21	May-21
296,616,899	329,347,416	302,668,602	297,592,295	253,694,292	216,512,264
251,498,260	264,593,780	242,257,471	251,141,113	236,564,823	216,648,158
105,553,762	102,437,912	100,170,521	107,535,417	107,790,145	104,616,631
1,315,114	1,205,294	1,005,982	642,432	768,780	753,144
654,984,035	697,584,403	646,102,576	656,911,257	598,818,040	538,530,196
176,898,666	176,346,909	169,692,813	154,130,840	125,686,943	137,900,579
149,990,466	141,675,000	135,822,981	130,072,557	117,200,545	137,987,132
62,950,964	54,849,707	56,161,153	55,695,408	53,402,123	66,632,225
65,756	60,265	50,299	26,597	31,827	31,180
389,905,852	372,931,881	361,727,246	339,925,402	296,321,438	342,551,117
322,877,236	328,795,659	296,014,506	282,030,322	225,250,395	228,725,900
260,573,124	256,278,315	236,405,451	245,390,689	223,692,811	237,434,745
101,580,374	94,336,655	101,481,967	107,069,672	105,496,860	117,846,733
1,321,147	1,199,803	996,016	618,729	774,011	752,496
686,351,881	680,610,432	634,897,941	635,109,413	555,214,077	584,759,875
241,341,208	269,154,830	248,830,602	245,579,371	209,237,892	178,431,914
56,126,936	59,799,315	58,355,598	59,948,283	53,563,280	47,590,646
2,935,539	2,866,930	2,979,174	3,024,300	2,859,867	2,408,790
483,090	377,678	316,385	20,500	191,446	262,961
300,886,773	332,198,753	310,481,758	308,572,454	265,852,485	228,694,310
143,932,925	144,117,185	139,508,243	127,191,985	103,662,052	113,646,515
33,473,414	32,019,150	32,717,386	31,048,785	26,536,683	30,311,344
1,750,719	1,535,079	1,670,290	1,566,364	1,416,855	1,534,202
24,155	18,884	15,819	849	7,926	10,887
179,181,212	177,690,297	173,911,739	159,807,983	131,623,515	145,502,947
263,013,511	269,339,090	244,221,660	233,263,113	185,707,959	188,416,376
58,819,837	58,345,051	59,053,834	58,279,681	49,051,177	51,365,307
3,000,531	2,651,290	3,114,385	2,920,374	2,710,358	2,526,137
484,764	372,407	313,320	5,529	198,523	265,922
325,318,644	330,707,838	306,703,200	294,468,698	237,668,016	242,573,742
-	-	-	-	-	-
11,918,527	10,822,395	10,023,745	11,033,224	10,282,564	9,201,228

3,433,537	4,780,725	2,935,335	2,808,953	2,821,310	2,804,547
15,352,064	15,603,120	12,959,080	13,842,177	13,103,874	12,005,775
7,108,063	5,794,780	5,619,868	5,714,396	5,094,257	5,860,429
2,047,719	2,559,808	1,645,712	1,454,830	1,397,752	1,786,267
9,155,782	8,354,588	7,265,579	7,169,226	6,492,010	7,646,695
-	-	-	-	-	_
13,485,127	9,509,113	9,848,832	11,127,752	9,662,426	9,967,399
3,150,690	5,292,814	2,021,239	2,618,072	2,764,232	3,193,061
16,635,817	14,801,926	11,870,071	13,745,824	12,426,658	13,160,460
241,341,208	269,154,830	248,830,602	245,579,371	209,237,892	178,431,914
68,045,463	70,621,710	68,379,343	70,981,507	63,845,844	56,791,874
6,369,076	7,647,655	5,914,509	5,833,253	5,681,177	5,213,337
483,090	377,678	316,385	20,500	191,446	262,961
316,238,837	347,801,873	323,440,838	322,414,631	278,956,359	240,700,085
143,932,925	144,117,185	139,508,243	127,191,985	103,662,052	113,646,515
40,581,476	37,813,930	38,337,254	36,763,181	31,630,940	36,171,772
3,798,439	4,094,887	3,316,002	3,021,194	2,814,607	3,320,469
24,155	18,884	15,819	849	7,926	10,887
188,336,994	186,044,885	181,177,318	166,977,209	138,115,525	153,149,642
263,013,511	269,339,090	244,221,660	233,263,113	185,707,959	188,416,376
72,304,964	67,854,164	68,902,666	69,407,433	58,713,603	61,332,706
6,151,221	7,944,103	5,135,624	5,538,446	5,474,590	5,719,199
484,764	372,407	313,320	5,529	198,523	265,922
341,954,460	345,509,764	318,573,271	308,214,522	250,094,675	255,734,202

_				_	
Jun-21	Jul-21	Aug-21	Sep-21	Oct-21	Nov-21
271,882,719	321,183,537	314,792,477	324,208,498	228,233,621	234,968,062
252,437,483	275,579,715	273,173,671	284,410,408	235,765,284	239,268,740
114,184,865	117,190,573	123,913,381	126,431,083	111,751,250	109,284,443
731,377	751,923	761,986	849,496	949,137	1,055,858
639,236,445	714,705,748	712,641,515	735,899,484	576,699,292	584,577,103
177,328,316	180,066,136	208,254,257	154,353,325	145,947,264	155,941,308
164,645,675	154,499,122	180,720,900	135,405,742	150,763,494	158,795,540
74,474,060	65,700,919	81,976,194	60,192,926	71,460,940	72,528,832
30,279	31,130	31,546	35,169	39,294	43,713
416,478,330	400,297,306	470,982,897	349,987,162	368,210,992	387,309,393
	.00,237,600	., 0,,, 0=,0,,	2 .2,2 0 . ,1 0 2	2 00,210,22	207,203,232
311,310,457	323,921,357	342,980,598	270,307,566	219,827,559	244,962,106
279,096,026	265,433,162	299,395,449	239,095,250	251,123,036	247,300,787
122,026,699	108,417,432	140,188,655	104,647,815	123,019,264	110,352,334
730,476	752,773	762,403	853,119	953,262	1,060,276
713,163,658	698,524,724	783,327,105	614,903,750	594,923,122	603,675,504
224,087,026	265,260,689	261,630,492	269,193,078	189,813,108	196,900,659
56,542,259	62,946,299	62,931,513	66,038,480	52,928,448	51,713,164
2,839,139	3,103,808	3,158,472	3,276,469	2,694,647	2,708,433
254,907	259,806	268,318	301,053	355,341	395,449
283,723,331	331,570,601	327,988,795	338,809,079	245,791,543	251,717,705
146,154,839	148,713,934	173,084,389	128,160,881	121,378,716	130,677,106
36,878,194	35,289,781	41,633,001	31,440,444	33,845,856	34,320,488
1,851,753	1,740,098	2,089,520	1,559,903	1,723,131	1,797,506
10,553	10,756	11,108	12,464	14,711	16,372
 -					•
184,895,339	185,754,569	216,818,019	161,173,692	156,962,413	166,811,472
256,595,350	267,819,783	286,000,948	224,269,569	183,030,942	206,199,050
63,109,109	61,357,886	69,274,732	55,845,923	55,333,860	52,187,796
3,156,690	2,992,152	3,507,895	2,746,852	2,857,874	2,782,809
254,574	260,009	268,670	302,408	357,588	397,109
323,115,723	332,429,831	359,052,245	283,164,752	241,580,265	261,566,764
10,429,525	13,172,618	- 12,608,698	13,551,093	- 14,170,661	- 13,104,947
10, 127,523	13,172,010	12,000,070	13,551,073	1 1,1 / 0,001	10,101,777

	3,462,748	4,139,374	5,089,687	5,008,903	3,282,491	3,296,643
	13,892,273	17,311,992	17,698,385	18,559,996	17,453,152	16,401,590
	-	-	-	-	-	-
	6,802,382	7,385,006	8,341,416	6,451,578	9,061,633	8,697,363
	2,258,486	2,320,670	3,367,136	2,384,703	2,099,036	2,187,884
	9,060,868	9,705,676	11,708,552	8,836,280	11,160,668	10,885,247
	<u>-</u>	<u>-</u>	<u>-</u>	<u>-</u>	<u>-</u>	-
	11,371,478	13,755,242	13,565,108	11,661,254	16,780,716	12,740,678
	3,934,967	4,201,558	6,136,152	4,026,470	2,996,824	3,385,491
	15,306,445	17,956,801	19,701,260	15,687,724	19,777,540	16,126,169
Ī	224,087,026	265,260,689	261,630,492	269,193,078	189,813,108	196,900,659
	66,971,784	76,118,917	75,540,211	79,589,573	67,099,109	64,818,111
	6,301,887	7,243,182	8,248,159	8,285,372	5,977,138	6,005,076
	254,907	259,806	268,318	301,053	355,341	395,449
	297,615,604	348,882,593	345,687,180	357,369,075	263,244,695	268,119,295
	146,154,839	148,713,934	173,084,389	128,160,881	121,378,716	130,677,106
	43,680,576	42,674,788	49,974,417	37,892,021	42,907,488	43,017,851
	4,110,239	4,060,768	5,456,656	3,944,606	3,822,167	3,985,390
	10,553	10,756	11,108	12,464	14,711	16,372
	193,956,207	195,460,245	228,526,571	170,009,972	168,123,081	177,696,719
	256,595,350	267,819,783	286,000,948	224,269,569	183,030,942	206,199,050
	74,480,587	75,113,129	82,839,840	67,507,177	72,114,576	64,928,474
	7,091,658	7,193,711	9,644,047	6,773,322	5,854,699	6,168,300
	254,574	260,009	268,670	302,408	357,588	397,109
	338,422,169	350,386,631	378,753,505	298,852,476	261,357,805	277,692,933

Dec-21	Jan-22	Feb-22	Mar-22	Apr-22	May-22
298,009,180	337,333,012	329,742,153	285,379,474	255,352,192	240,425,120
253,451,233	269,327,106	259,271,856	242,513,266	233,758,788	233,206,535
106,651,092	104,855,959	105,732,814	103,459,357	108,354,883	113,000,716
922,873	1,093,360	913,185	884,532	743,237	657,343
659,034,379	712,609,437	695,660,007	632,236,629	598,209,100	587,289,714
186,090,894	204,197,596	170,958,778	163,795,706	137,832,440	140,467,717
158,266,825	163,031,621	134,422,607	139,192,322	126,176,885	136,250,279
66,597,939	63,472,397	54,818,447	59,381,280	58,487,134	66,020,359
38,207	45,265	37,806	36,620	30,770	27,214
410,993,865	430,746,879	360,237,638	362,405,928	322,527,229	342,765,569
328,158,766	355,439,714	296,503,335	278,216,402	229,388,925	243,060,398
252,922,518	274,091,902	230,662,842	247,282,982	220,743,350	243,279,929
100,720,199	101,730,417	97,078,864	108,022,190	107,460,737	120,533,941
917,367	1,100,418	905,725	883,346	737,387	653,787
682,718,850	732,362,451	625,150,766	634,404,920	558,330,400	607,528,054
250,985,199	285,667,452	280,926,046	243,060,364	217,054,622	203,728,767
62,643,180	70,663,362	72,598,605	65,504,187	59,224,429	56,761,187
3,112,855	3,272,604	3,500,422	3,195,074	3,069,749	2,965,931
260,380	462,975	393,190	355,568	292,350	259,596
317,001,614	360,066,392	357,418,263	312,115,192	279,641,150	263,715,481
156,726,918	172,922,913	145,649,483	139,506,333	117,160,413	119,027,974
39,117,337	42,774,612	37,639,618	37,596,623	31,967,799	33,162,568
1,943,813	1,981,003	1,814,836	1,833,837	1,656,970	1,732,837
10,780	19,167	16,278	14,721	12,103	10,747
197,798,846	217,697,695	185,120,215	178,951,514	150,797,285	153,934,126
277,035,010	301,863,447	253,652,615	236,917,214	194,708,702	205,596,328
67 440 020	74,320,637	67,463,612	65,461,192	53,595,604	57,955,956
67,440,029			3,214,075	2,892,882	3,041,798
3,259,161	3,309,795	3,334,254	3,417,073	2,002,002	2,011,170
		3,334,254 390,301	354,011	289,733	258,240
3,259,161 254,788	3,309,795				258,240
3,259,161	3,309,795 471,362	390,301	354,011	289,733	

4,096,248	4,453,009	5,070,735	3,965,050	4,349,220	4,128,763
18,667,307	22,647,842	19,820,664	16,424,825	17,215,296	16,253,749
-	_	_	_	_	-
9,098,852	11,013,868	7,647,278	7,151,382	6,944,772	7,083,990
2,557,889	2,695,537	2,628,983	2,275,770	2,347,595	2,412,218
-	-	-	-	-	-
11,656,741	13,709,405	10,276,261	9,427,152	9,292,367	9,496,208
-	-	-	-	-	-
14,972,548	20,109,849	11,383,339	11,963,879	12,659,466	12,264,204
4,466,253	4,590,657	5,004,181	3,611,837	4,421,045	4,193,386
19,438,801	24,700,506	16,387,520	15,575,716	17,080,510	16,457,590
250,985,199	285,667,452	280,926,046	243,060,364	217,054,622	203,728,767
77,214,239	88,858,195	87,348,534	77,963,962	72,090,505	68,886,173
7,209,103	7,725,613	8,571,157	7,160,124	7,418,969	7,094,694
260,380	462,975	393,190	355,568	292,350	259,596
335,668,921	382,714,234	377,238,927	328,540,017	296,856,446	279,969,230
156,726,918	172,922,913	145,649,483	139,506,333	117,160,413	119,027,974
48,216,189	53,788,480	45,286,896	44,748,005	38,912,571	40,246,558
4,501,702	4,676,541	4,443,819	4,109,607	4,004,566	4,145,056
10,780	19,167	16,278	14,721	12,103	10,747
209,455,587	231,407,100	195,396,476	188,378,666	160,089,652	163,430,334
277,035,010	301,863,447	253,652,615	236,917,214	194,708,702	205,596,328
82,412,577	94,430,486	78,846,951	77,425,071	66,255,070	70,220,160
7,725,414	7,900,452	8,338,435	6,825,912	7,313,927	7,235,184
254,788	471,362	390,301	354,011	289,733	258,240
367,427,789	404,665,747	341,228,302	321,522,208	268,567,432	283,309,912

<u>Line</u>	Entity	Customer Class	<u>Tariff</u>
1	NH Electric	Residential	All Tariffs
2	NH Electric	Residential	CWH
3	NH Electric	Residential	LCS
4	NH Electric	Residential	OL
5	NH Electric	Residential	QR
6	NH Electric	Residential	R
7	NH Electric	Residential	ROTOD
8	NH Electric	Residential	NH Base
9	NH Electric	Residential	NH Rider
10	NH Electric	Commercial	All Tariffs
11	NH Electric	Commercial	B+115KV
12	NH Electric	Commercial	CWH
13	NH Electric	Commercial	G
14	NH Electric	Commercial	GOTOD
15	NH Electric	Commercial	GV
16	NH Electric	Commercial	GV-B-115KV
17	NH Electric	Commercial	LCS
18	NH Electric	Commercial	LG
19	NH Electric	Commercial	LG-B-115KV
20	NH Electric	Commercial	OL
21	NH Electric	Commercial	QR
			SBRK
22	NH Electric	Commercial	TSH
23	NH Electric	Commercial	NH Base
24	NH Electric	Commercial	NH Rider
25	NH Electric	Industrial	All Tariffs
26	NH Electric	Industrial	G
27	NH Electric	Industrial	GV
28	NH Electric	Industrial	GV-B-115KV
29	NH Electric	Industrial	LG
30	NH Electric	Industrial	LG-B-115KV
31	NH Electric	Industrial	OL
32	NH Electric	Industrial	QR
33	NH Electric	Industrial	TSH
34	NH Electric	Industrial	NH Base
35	NH Electric	Industrial	NH Rider
36	NH Electric	Street Lighting	All Tariffs
37	NH Electric	Street Lighting	EOL
38	NH Electric	Street Lighting	OL
39	NH Electric	Street Lighting	NH Base

40	NH Electric	Street Lighting	NH Rider
41			Rate
42			R
43			G
44			GV
45			LG
46			OL
47			Total
48			Source
49			Difference
50	NH Electric	Total	All Tariffs from above
51		check	

Source: Attachment per Rich Basister 11/16/2021 01:32 pm email

Rate R G GV LG OL

Total

Rates/Forecast Revenue calcul SCRC (average/unallocated Pa RGGI Rebate/Refund Ch. 340 Burgess PPA above N Net Metering Environmental Remediation

Actual kWh Sales variance (monthly) variance (cumulative)

2021	2021	2021	2022	2022
Oct-21	Nov-21	Dec-21 Jan-22		Feb-22
230,373,919	246,247,251	308,824,975	335,991,413	279,862,227
39,474	43,606	48,759	47,162	39,146
1,273,807	2,671,871	4,846,075	5,180,725	4,734,444
159,650	165,684	179,581	176,141	138,932
6,753,108	7,423,961	8,647,039	8,979,429	7,793,488
222,117,794	235,904,290	295,053,054	321,556,930	267,108,666
30,085	37,838	50,468	51,026.62	47,550.74
222,147,879	235,942,128	295,103,521	321,607,957	267,156,217
8,226,040	10,305,123	13,721,453	14,383,457	12,706,010
255,913,246	241,344,383	261,590,154	259,147,215	232,421,814
2,211,491	6,005,210	2,954,100	2,031,052	2,165,949
-	-	-	-	-
125,112,614	115,503,715	129,384,538	128,683,497	119,442,956
96,697	87,317	19,671	27,850	27,436
95,951,127	89,115,602			83,623,126
328,012	180,778			97,913
158,180	280,683	453,736	453,736 462,690	
29,049,997	27,219,986	27,248,153	24,340,369	21,518,971
1,214,912	1,109,849	1,030,482 4,049,557 1,361,472 1,353,159 277,793 281,060		3,140,249
1,331,298	1,293,191			1,124,462
241,389	248,033			270,770
-	-	-	-	-
217,528	300,019	522,461	565,164	555,558
253,964,851	239,222,457	258,974,692	256,485,141	230,016,600
1,948,396	2,121,926	2,615,462	2,662,074	2,405,214
109,725,417	102,631,417	92,648,764	93,529,708	105,699,724
5,969,378	5,752,309	5,767,118	5,629,831	6,450,667
36,164,163	34,170,745	30,869,517	32,050,136	35,719,600
54,290	53,459	49,512	56,620	55,067
67,314,289	62,430,790	55,708,657	55,719,096	63,399,446
171,660	167,034	195,236	10,178	10,341
36,493	38,247	36,348	38,061	36,405
9,375	12,616	16,160	13,107	6,717
5,771	6,217	6,215	12,681	21,482
109,673,779	102,574,337	92,590,040	93,465,860	105,635,120
51,638	57,080	58,724	63,848	64,604
	1,040,947	1,195,175	1,298,939	1,057,458
1,041,676		8,801 135,373 146,806		
1,041,676 118,992	128,801	·	•	119,378
1,041,676		135,373 1,059,802 135,373	146,806 1,152,133 146,806	119,378 938,080 119,378

922,684	912,145	1,059,802	1,152,133	938,080
<u>Oct-21</u>	<u>Nov-21</u>	<u>Dec-21</u>	<u>Jan-22</u>	<u>Feb-22</u>
230,214,269	246,081,567	308,645,393	335,815,272	279,723,295
131,810,931	122,190,909	136,447,692	135,675,880	127,230,010
132,497,593	123,520,584	129,256,777	129,459,572	119,495,706
99,962,349	96,932,869	87,136,628	86,150,252	90,234,955
2,569,117	2,538,069	2,772,576	2,866,300	2,357,257
597,054,258	591,263,998	664,259,067	689,967,275	619,041,224
597,054,258	591,263,998	664,259,067	689,967,275	619,041,224
· -	-	- -	- -	- -
597,054,258	591,263,998	664,259,067	689,967,275	619,041,224
-	-	-	-	-

			279,723,295
			127,230,010
			119,495,706
			90,234,955
			 2,357,257
			619,041,224
	DE 21-117	DE 22-0xx	
	Order No. 26,569	Order No. 26,xxx	
	Approved	Proposed	
	SCRC Rates	SCRC Rates	
lations	cents per kWh	cents per kWh	
arts 1 and 2 only)	0.588		\$ 3,638,238
• /	(0.335)	(0.535)	(2,073,788)
1 arket	(0.062)	-	\$ (383,806)
	0.117	0.223	\$ 724,278
	0.044	0.048	\$ 272,378
			\$ 2,177,301
			625,150,766
			6,109,542
			6,109,542
			0,100,512

2022	2022 2022 2022 2022		2022	2022
<u>Mar-22</u>	<u>Apr-22</u>	<u>Apr-22</u> <u>May-22</u> <u>Jun-22</u>		<u>Jul-22</u>
269,587,045	229,576,340	214,257,649	244,924,770	326,442,603
42,409	40,042	38,293	35,254	35,078
4,366,475	2,837,362	2,062,655	1,233,773	1,158,654
131,365	107,560	92,586	89,190	97,261
7,989,739	7,649,340	7,286,300	6,614,080	6,361,024
257,013,339	218,905,414	204,749,097	236,923,567	318,755,512
43,718.94	36,622.25	28,717.07	28,906.65	35,074.65
257,057,058	218,942,036	204,777,814	236,952,473	318,790,587
12,529,987	10,634,304	9,479,835	7,972,297	7,652,016
250,756,739	225,447,542	244,789,100	268,216,380	288,948,202
2,051,621	5,691,743	3,236,059	1,983,026	4,798,243
-	-	-	-	-
130,321,431	111,623,949	122,291,460	135,520,582	148,618,265
40,515	33,940	61,857	87,910	82,749
90,482,550	81,029,678	90,663,926	98,484,843	105,420,263
88,645	66,273	103,104	212,520	223,687
458,610	309,595	242,370	143,757	132,219
23,451,264	23,584,311	24,913,811	28,342,959	26,192,810
1,852,547	1,517,776	1,739,172	2,003,436	889,213
1,167,153	986,660	977,095	920,474	
302,752	274,539	298,020	261,814	
-	-	-	-	-
539,652	329,078	262,226	255,058	312,438
248,288,574	223,547,669	243,009,389	266,635,277	287,386,464
2,468,165	1,899,873	1,779,711	1,581,104	1,561,737
105,360,574	105,429,527	108,265,697	116,730,039	111,398,771
6,193,939	5,743,317	5,791,061	6,184,825	6,187,994
35,735,716	36,195,095	36,950,953	40,028,913	39,107,490
53,231	58,356	58,971	58,813	57,263
63,311,929	63,330,598	65,192,544	70,378,111	65,976,309
7,400	51,442	228,734	36,868	27,812
33,557	29,483	26,496	25,667	23,899
6,974	6,866	6,002	5,861	4,642
17,827	14,369	10,935	10,981	13,361
105,302,216	105,378,808	108,222,263	116,687,530	111,356,869
58,358	50,719	43,434	42,509	41,902
887,360	823,377	611,339	594,619	649,625
118,981	98,151 725,226	59,250	65,161	321,723
768,379	725,226	552,089 50.350	529,458	327,902
118,981	98,151	59,250	65,161	321,723

768,379	725,226	552,089	552,089 529,458		327,902
<u>Mar-22</u>	<u>Apr-22</u>	<u>May-22</u>		<u>Jun-22</u>	<u>Jul-22</u>
	·	·			
269,455,680	229,468,780	214,165,063		244,835,580	326,345,343
137,881,700	118,335,654	128,963,931		142,470,789	155,579,536
126,360,142	117,349,402	127,776,954		138,785,089	144,808,703
90,674,762	94,175,870	95,310,321		102,744,401	99,045,622
2,219,435	1,947,080	1,707,516		1,629,950	1,659,997
626,591,720	561,276,786	567,923,785		630,465,808	727,439,201
626,591,720	561,276,786	567,923,785		630,465,808	727,439,201
-	-	-		-	-
626,591,720	561,276,786	567,923,785		630,465,808	727,439,201
-	-	-		-	-
269,455,680	229,468,780	214,165,063		244,835,580	326,345,343
137,881,700	118,335,654	128,963,931		142,470,789	155,579,536
126,360,142	117,349,402	127,776,954		138,785,089	144,808,703
90,674,762	94,175,870	95,310,321		102,744,401	99,045,622
2,219,435	1,947,080	1,707,516		1,629,950	1,659,997
 626,591,720	 561,276,786	 567,923,785		630,465,808	 727,439,201
\$ 3,682,614	\$ 3,298,744	\$ 3,337,810	\$	3,705,383	\$ 4,275,316
\$ (2,099,082)	\$ (1,880,277)	\$ (1,902,545)	\$	(2,112,060)	\$ (2,436,921)
\$ (388,487)	\$ (347,992)	\$ (352,113)	\$	(390,889)	\$ (451,012)
\$ 733,112	\$ 656,694	\$ 664,471	\$	737,645	\$ 851,104
\$ 275,700	\$ 246,962	\$ 249,886	\$	277,405	\$ 320,073
\$ 2,203,857	\$ 1,974,131	\$ 1,997,510	\$	2,217,483	\$ 2,558,560
634,404,920	558,330,400				
7,813,200	(2,946,385)				
13,922,742	10,976,357				

2022	22 2022 2022 2022		2022	2022
<u>Aug-22</u>	<u>Sep-22</u>	Oct-22 Nov-22		<u>Dec-22</u>
307,315,523	238,974,646	235,176,773	253,649,805	321,034,964
29,892	27,124	38,200	42,084	47,181
1,859,796	845,164	1,313,514	2,438,316	4,455,376
95,458	93,996	153,193	165,264	180,188
5,418,297	4,796,799	6,791,144	7,587,021	8,722,581
299,874,224	233,183,313	226,847,667	243,379,611	307,580,062
37,855.34	28,249.47	33,053.88	37,509.35	49,577.51
299,912,079	233,211,562	226,880,721	243,417,120	307,629,639
7,403,444	5,763,083	8,296,051	10,232,685	13,405,325
280,891,141	252,423,667	243,761,839	235,718,052	261,187,991
1,801,042	1,458,986	1,780,584	1,389,770	2,268,075
-	-	-	-	-
146,874,475	126,074,122	120,364,474	116,574,084	130,510,846
138,375	86,273	115,170	90,192	17,808
102,801,101	93,217,032	90,355,035	89,057,147	97,270,865
217,449	455,586	242,210	128,955	134,383
120,971	99,673	99,673 134,921 237,162		400,827
26,201,757	28,555,916	28,555,916 27,759,453 24,923,361		26,763,288
1,294,806	1,117,755 1,319,308 1,468,76		1,468,769	1,638,194
922,499	936,464	1,263,593	1,320,524	1,408,434
210,797	190,747	231,598	249,545	282,723
-	-	-	-	-
307,868	231,114	195,492	278,543	492,548
279,329,006	250,965,669	241,936,236	233,632,278	258,603,460
1,562,135	1,457,998	1,825,604	2,085,774	2,584,531
122,136,117	111,967,495	116,104,805	105,458,417	99,744,047
6,649,275	5,747,706	6,018,864	5,611,369	5,941,397
42,923,098	38,311,029	38,890,800	35,210,630	33,751,925
55,124	51,692	59,626	54,895	52,305
72,434,996	67,775,464	70,680,264	64,336,262	59,713,929
30,446	34,794	401,510	189,855	223,504
23,165	30,102	38,312	38,860	38,757
5,240	4,065	7,349	7,694	11,264
14,773	12,643	8,080	8,852	10,967
122,092,939	111,920,685	116,051,064	105,403,012	99,683,059
43,178	46,810	53,741	55,405	60,988
670,818	815,525	1,047,541	1,047,314	1,203,723
316,384	371,498	113,903	113,194	130,904
354,434	444,027	933,638	934,120	1,072,819
316,384	371,498	113,903	113,194	130,904

354,434	444,027	933,638	934,120	1,072,819
<u>Aug-22</u>	<u>Sep-22</u>	Oct-22	<u>Nov-22</u>	<u>Dec-22</u>
307,220,065	238,880,650	235,023,580	253,484,542	320,854,777
154,321,774	132,446,343	127,075,948	123,057,441	137,668,380
145,996,772	132,035,339	129,547,671	124,451,629	131,209,478
101,763,047	98,942,915	101,941,120	92,308,016	90,606,990
1,711,941	1,876,087	2,502,639	2,571,962	2,831,101
711,013,599	604,181,334	596,090,958	595,873,589	683,170,726
711,013,599	604,181,334	596,090,958	595,873,589	683,170,726
-	· -	-	-	-
711,013,599	604,181,334	596,090,958	595,873,589	683,170,726
711,013,399	-	390,090,938	-	003,170,720
307,220,065	238,880,650	235,023,580	253,484,542	320,854,777
154,321,774	132,446,343	127,075,948	123,057,441	137,668,380
145,996,772	132,035,339	129,547,671	124,451,629	131,209,478
101,763,047	98,942,915	101,941,120	92,308,016	90,606,990
1,711,941	1,876,087	2,502,639	2,571,962	2,831,101
 711,013,599	604,181,334	 596,090,958	595,873,589	683,170,726
\$ 4,178,779	\$ 3,550,903	\$ 3,503,354	\$ 3,502,077	\$ 4,015,141
\$ (2,381,896)	\$ (2,024,007)	\$ (1,996,905)	\$ (1,996,177)	\$ (2,288,622)
\$ (440,828)	\$ (374,592)	\$ (369,576)	\$ (369,442)	\$ (423,566)
\$ 831,886	\$ 706,892	\$ 697,426	\$ 697,172	\$ 799,310
\$ 312,846	\$ 265,840	\$ 262,280	\$ 262,184	\$ 300,595
\$ 2,500,787	\$ 2,125,035	\$ 2,096,580	\$ 2,095,815	\$ 2,402,858

2022	022 2023 2023 2023		2023	2023
2022 YTD	<u>Jan-23</u>	<u>Feb-23</u>	<u>Mar-23</u>	<u>Apr-23</u>
3,256,793,760	336,401,334	279,801,700	269,346,700	233,619,613
461,863	47,219	39,137	42,371	40,747
32,486,255	5,187,045	4,733,420	4,362,582	2,887,333
1,521,134	176,356	138,902	131,248	109,454
85,989,242	8,990,384	7,791,802	7,982,616	7,784,060
3,135,877,403	321,949,240	267,050,897	256,784,203	222,760,752
457,862.46	51,089	47,540	43,680	37,267
3,136,335,266	322,000,329	267,098,437	256,827,883	222,798,019
120,458,495	14,401,005	12,703,262	12,518,816	10,821,594
3,043,709,683	258,779,892	233,782,439	252,060,068	237,165,756
30,656,151	2,028,174	2,178,629	2,062,285	5,767,436
-	-	-	-	-
1,536,900,142	128,501,097	120,142,189	130,998,788	113,108,403
810,076	27,810	27,597	40,726	34,391
1,119,644,732	97,101,335	84,112,665	90,952,841	82,107,268
2,084,377	113,491	98,486	89,105	67,154
3,197,218	462,034	457,085	460,993	313,712
306,548,269	24,305,868	21,644,946	23,573,154	23,897,952
23,192,016	4,043,817	3,158,632	1,862,176	1,537,961
13,269,731	1,351,241	1,131,045	1,173,219	999,781
3,082,233	280,662	272,355	304,325	278,190
-	-	-	-	8,720,054
4,324,739	564,363	558,810	542,456	333,455
3,019,835,762	256,121,592	231,363,144	249,579,075	226,520,563
23,873,921	2,658,300	2,419,295	2,480,994	10,645,193
1,301,824,921	91,126,802	102,861,249	102,494,876	102,761,505
72,150,244	5,485,193	6,277,440	6,025,470	5,597,976
444,875,385	31,226,724	34,760,381	34,763,742	35,279,134
671,963	55,165	53,589	51,783	56,879
782,248,949	54,287,596	61,696,908	61,589,911	61,727,940
1,252,885	9,916	10,063	7,199	50,140
382,763	37,083	35,427	32,644	28,737
85,782	12,770	6,537	6,785	6,692
156,951	12,355	20,905	17,342	14,006
1,301,199,425	91,064,595	102,798,380	102,438,106	102,712,070
625,496	62,208	62,869	56,771	49,435
10,707,638	1,276,477	1,038,974	871,762	809,873
1,975,332	144,267	117,291	116,890	96,541
8,732,306	1,132,210	921,683	754,873	713,332
1,975,332	144,267	117,291	116,890	96,541

8,732,306	1,132,210	921,683	921,683 754,873	
2022 YTD	<u>Jan-23</u>	<u>Feb-23</u>	<u>Mar-23</u>	<u>Apr-23</u>
3,255,272,626	336,224,977	279,662,798	269,215,451	233,510,159
1,620,707,384	135,346,284	127,762,917	138,396,886	119,686,825
1,567,276,456	128,496,715	119,025,121	125,857,471	117,510,435
1,143,898,270	84,675,371	88,689,178	89,094,725	101,701,482
25,881,266	2,841,158	2,344,348	2,208,874	1,947,845
7,613,036,003	687,584,505	617,484,362	624,773,407	574,356,746
7,613,036,003	687,584,505	617,484,362	624,773,407	574,356,746
-	-	-	-	-
7,613,036,003	687,584,505	617,484,362	624,773,407	574,356,746
, ,			, ,	,

- - - -

	Feb 22 to Jan 23	Aug 22 to Jan 23
336,224,977	3,255,682,332	1,691,688,591
135,346,284	1,620,377,789	809,916,169
128,496,715	1,566,313,599	791,737,604
84,675,371	1,142,423,389	570,237,458
2,841,158	25,856,124	14,334,889
687.584.505	7.610.653.233	3.877.914.709

\$ 4,041,082	\$ 44,729,440	\$ 22,791,336
\$ (2,303,408)	\$ (25,495,688)	\$ (12,991,014)
\$ (426,302)	\$ (4,718,605)	\$ (2,404,307)
\$ 804,474	\$ 8,904,464	\$ 4,537,160
\$ 302,537	\$ 3,348,687	\$ 1,706,282
\$ 2,418,382	\$ 26,768,299	\$ 13,639,457

2023	23 2023 2023 2023		2023	
<u>May-23</u>	<u>Jun-23</u>	<u>Jul-23</u> <u>Aug-23</u>		<u>Sep-23</u>
218,119,851	248,870,936	330,952,013	311,969,170	242,769,152
38,983	35,822	35,562	30,345	27,554
2,099,837	1,253,651	1,174,659	1,887,959	858,584
94,255	90,627	98,604	96,904	95,488
7,417,643	6,720,644	6,448,894	5,500,346	4,872,964
208,439,898	240,740,818	323,158,735	304,415,189	236,885,863
29,235	29,372	35,559	38,429	28,698
208,469,133	240,770,191	323,194,294	304,453,617	236,914,561
9,650,718	8,100,745	7,757,720	7,515,553	5,854,591
249,724,483	269,826,560	290,690,314	282,506,088	254,451,852
3,262,878	1,994,931	4,827,173	1,811,396	1,470,709
-	-	-	-	-
123,304,954	136,334,151	149,514,307	147,718,911	127,087,108
62,369	88,438	83,248	139,171	86,966
91,415,307	99,076,075	106,055,858	103,392,143	93,966,016
103,958	213,796	225,035	218,700	459,246
244,379	144,620	144,620 133,016		100,474
25,120,285	28,513,110	26,350,730	26,352,400	28,785,358
1,753,586	2,015,464	2,062,810	1,302,250	1,126,736
985,193	926,000	894,574	927,803	943,989
300,490	263,386	229,241	212,009	192,279
2,906,685	-	-	-	-
264,399	256,590	314,322	309,638	232,971
245,023,337	268,235,965	289,119,161	280,934,972	252,982,140
4,701,145	1,590,595	1,571,153	1,571,116	1,469,713
105,784,475	114,283,292	108,922,228	119,668,652	110,182,134
5,658,342	6,055,186	6,050,427	6,514,942	5,656,056
36,104,114	39,189,878	38,238,078	42,055,941	37,700,146
57,620	57,580	55,990	54,010	50,868
63,698,468	68,902,934	64,509,568	70,971,622	66,694,760
223,492	36,096	27,194	29,831	34,239
25,889	25,129	23,367	22,697	29,622
5,865	5,738	4,539	5,134	4,000
10,685	10,751	13,064	14,474	12,442
105,742,036	114,241,674	108,881,257	119,626,346	110,136,070
42,438	41,618	40,971	42,306	46,064
599,353	583,735	639,541	661,315	806,442
58,088	63,968	316,729	311,902	367,361
541,265	519,767	322,812	349,413	439,081
58,088	63,968	316,729	311,902	367,361

	541,265	519,767	322,812	349,413	439,081
<u>N</u>	<u> 1ay-23</u>	<u>Jun-23</u>	<u>Jul-23</u>	<u>Aug-23</u>	<u>Sep-23</u>
2	18,025,595	248,780,308	330,853,409	311,872,267	242,673,664
1	29,851,483	143,158,860	156,342,164	155,035,946	133,372,297
1	27,680,999	138,537,329	144,574,962	145,720,793	132,176,276
	96,965,394	101,462,534	97,777,474	100,467,500	98,111,802
	1,704,690	1,625,491	1,656,087	1,708,719	1,875,541
5	74,228,162	633,564,523	731,204,097	714,805,225	608,209,580
5	74,228,162	633,564,523	731,204,097	714,805,225	608,209,580
	-	-	-	-	-
5	74,228,162	633,564,523	731,204,097	714,805,225	608,209,580
	-	-	-	-	-

2023	2023	2023	2023
Oct-23	<u>Nov-23</u>	Dec-23	2023 YTD
239,570,217	258,193,799	325,653,122	3,295,267,605
38,914	42,838	47,859	467,352
1,338,053	2,481,998	4,519,468	32,784,589
156,055	168,224	182,780	1,538,898
6,918,013	7,722,938	8,848,057	86,998,361
231,085,512	247,739,619	312,004,667	3,173,015,393
33,671	38,181	50,291	463,013
231,119,184	247,777,801	312,054,958	3,173,478,406
8,451,034	10,415,998	13,598,164	121,789,200
245,420,091	237,420,801	262,900,515	3,074,728,861
1,792,697	1,399,809	2,282,946	30,879,061
-	-	-	-
121,183,284	117,416,176	131,366,563	1,546,675,933
115,954	90,844	17,925	815,439
90,969,699	89,700,467	97,908,639	1,126,758,312
243,858	129,887	135,264	2,097,981
135,839	238,875	403,455	3,216,148
27,948,294	25,103,399	26,938,766	308,534,262
1,328,283	1,479,379	1,648,936	23,320,027
1,272,189	1,330,063	1,417,668	13,352,766
233,174	251,347	284,577	3,102,036
-	-	-	11,626,739
196,822	280,555	495,777	4,350,158
243,582,068	235,319,960	260,299,038	3,039,081,015
1,838,023	2,100,841	2,601,477	35,647,846
114,597,941	104,119,305	98,588,645	1,275,391,104
5,940,748	5,540,116	5,872,573	70,674,470
38,386,056	34,763,526	33,360,954	435,828,674
58,852	54,198	51,699	658,233
69,762,942	63,519,319	59,022,222	766,384,192
396,299	187,444	220,915	1,232,829
37,815	38,366	38,308	375,085
7,254	7,596	11,134	84,043
7,975	8,739	10,840	153,578
114,544,898	104,064,603	98,528,364	1,274,778,398
53,044	54,702	60,281	612,706
1,038,763	1,038,758	1,195,328	10,560,322
112,948	112,269	129,991	1,948,245
925,815	926,489	1,065,337	8,612,077
112,948	112,269	129,991	1,948,245

925,815	926,489	1,065,337	8,612,077
Oct-23	<u>Nov-23</u>	<u>Dec-23</u>	2023 YTD
239,414,163	258,025,574	325,470,342	3,293,728,707
127,821,049	123,834,249	138,462,844	1,629,071,804
129,658,464	124,648,078	131,456,555	1,565,343,200
101,228,515	91,689,350	90,113,785	1,141,977,111
2,504,822	2,575,412	2,834,084	25,827,071
600,627,013	600,772,663	688,337,610	7,655,947,892
600,627,013	600,772,663	688,337,610	7,655,947,892
-	-	-	-
600,627,013	600,772,663	688,337,610	7,655,947,892
-	-	-	-

Line 2 + Line 3 + Line 5 + Line 6 + Line 7

Line 12 + Line 13 + Line 14 + Line 17 + Line 21 + Line 22 + Line 26 + Line 32 + Line 33

Line 15 + Line 16 + Line 27 + Line 28

Line 11 + Line 18 + Line 19 + Line + Line 29 + Line 30

Line 4 + Line 20 + Line 31 + Line 37 + Line 38

Line 42 + Line 43 + Line 44 + Line 45 + Line 46

Line 50 below

Line 47 - Line 48

LINE # CATEGORY/FWO	PROJECT NAME
Energy Expense	<u> </u>
1	Swans Falls Hydro
2	Milton Mills Hydro
3	Monadnock Paper Mills
4	Otter Lane Hydro
5	Pettyboro Hydro
6	Errol Hydro
7	Turnkey Rochester
8	Four Hills Landfill
9	Spaulding Pond Hydro
10	Lower Valley Hydro
11	UNH Turbine
12	Merrimack PV D1123
13	Wire Belt - PV N2123
14	Manch-Boston Airport PV
15	Favorite Foods
16	Portsmouth School - PV N5465
17	Portsmouth School - PV N5465A
18	Portsmouth DPW - PV N5466
19	Rochester - PV N5486
20	34 Cellu/Worthen - PV N5606
21	Briar Hydro
22	Pennacook Upper Falls
23	Subtotal: Non-Wood Purchases
24	OTHER QF PURCHASES (not included in totals above)
25	Lempster Wind
26	Lempster Wind
27	NHEC - Lempster
28	Subtotal: Lempster Purchases
29	Burgess BioPower, LLC
2)	
30	Total: LT Contracts
Capacity Expense	
31	Swans Falls Hydro
32	Milton Mills Hydro
33	Monadnock Paper Mills
34	Otter Lane Hydro

35	Pettyboro Hydro
36	Errol Hydro
37	Turnkey Rochester
38	Four Hills Landfill
39	Spaulding Pond Hydro
40	Lower Valley Hydro
41	UNH Turbine
42	Merrimack PV D1123
43	Wire Belt - PV N2123
44	Manch-Boston Airport PV
	Favorite Foods
45	
46	Portsmouth School - PV N5465
47	Portsmouth School - PV N5465A
48	Portsmouth DPW - PV N5466
49	Rochester - PV N5486
50	34 Cellu/Worthen - PV N5606
51	Briar Hydro
52	Pennacook Upper Falls
53	Subtotal: Non-Wood Purchases
54	OTHER QF PURCHASES (not included in totals above)
55	Lempster Wind
56	•
56	Lempster Wind
	•
56 57	Lempster Wind NHEC - Lempster
56 57 58	Lempster Wind NHEC - Lempster Subtotal: Lempster Purchases
56575859	Lempster Wind NHEC - Lempster Subtotal: Lempster Purchases Burgess BioPower, LLC
56575859	Lempster Wind NHEC - Lempster Subtotal: Lempster Purchases Burgess BioPower, LLC
5657585960	Lempster Wind NHEC - Lempster Subtotal: Lempster Purchases Burgess BioPower, LLC Total: LT Contracts
56 57 58 59 60 Adjustments	Lempster Wind NHEC - Lempster Subtotal: Lempster Purchases Burgess BioPower, LLC Total: LT Contracts Swans Falls Hydro
56 57 58 59 60 Adjustments 61 62	Lempster Wind NHEC - Lempster Subtotal: Lempster Purchases Burgess BioPower, LLC Total: LT Contracts Swans Falls Hydro Milton Mills Hydro
56 57 58 59 60 Adjustments 61 62 63	Lempster Wind NHEC - Lempster Subtotal: Lempster Purchases Burgess BioPower, LLC Total: LT Contracts Swans Falls Hydro Milton Mills Hydro Monadnock Paper Mills
56 57 58 59 60 Adjustments 61 62 63 64	Lempster Wind NHEC - Lempster Subtotal: Lempster Purchases Burgess BioPower, LLC Total: LT Contracts Swans Falls Hydro Milton Mills Hydro Monadnock Paper Mills Otter Lane Hydro
56 57 58 59 60 Adjustments 61 62 63 64 65	Lempster Wind NHEC - Lempster Subtotal: Lempster Purchases Burgess BioPower, LLC Total: LT Contracts Swans Falls Hydro Milton Mills Hydro Monadnock Paper Mills Otter Lane Hydro Pettyboro Hydro
56 57 58 59 60 Adjustments 61 62 63 64 65 66	Lempster Wind NHEC - Lempster Subtotal: Lempster Purchases Burgess BioPower, LLC Total: LT Contracts Swans Falls Hydro Milton Mills Hydro Monadnock Paper Mills Otter Lane Hydro Pettyboro Hydro Errol Hydro
56 57 58 59 60 Adjustments 61 62 63 64 65 66 67	Lempster Wind NHEC - Lempster Subtotal: Lempster Purchases Burgess BioPower, LLC Total: LT Contracts Swans Falls Hydro Milton Mills Hydro Monadnock Paper Mills Otter Lane Hydro Pettyboro Hydro Errol Hydro Turnkey Rochester
56 57 58 59 60 Adjustments 61 62 63 64 65 66 67 68	Lempster Wind NHEC - Lempster Subtotal: Lempster Purchases Burgess BioPower, LLC Total: LT Contracts Swans Falls Hydro Milton Mills Hydro Monadnock Paper Mills Otter Lane Hydro Pettyboro Hydro Errol Hydro Turnkey Rochester Four Hills Landfill
56 57 58 59 60 Adjustments 61 62 63 64 65 66 67 68 69	Lempster Wind NHEC - Lempster Subtotal: Lempster Purchases Burgess BioPower, LLC Total: LT Contracts Swans Falls Hydro Milton Mills Hydro Monadnock Paper Mills Otter Lane Hydro Pettyboro Hydro Errol Hydro Turnkey Rochester Four Hills Landfill Spaulding Pond Hydro
56 57 58 59 60 Adjustments 61 62 63 64 65 66 67 68 69 70	Lempster Wind NHEC - Lempster Subtotal: Lempster Purchases Burgess BioPower, LLC Total: LT Contracts Swans Falls Hydro Milton Mills Hydro Monadnock Paper Mills Otter Lane Hydro Pettyboro Hydro Errol Hydro Turnkey Rochester Four Hills Landfill Spaulding Pond Hydro Lower Valley Hydro
56 57 58 59 60 Adjustments 61 62 63 64 65 66 67 68 69 70 71	Lempster Wind NHEC - Lempster Subtotal: Lempster Purchases Burgess BioPower, LLC Total: LT Contracts Swans Falls Hydro Milton Mills Hydro Monadnock Paper Mills Otter Lane Hydro Pettyboro Hydro Errol Hydro Turnkey Rochester Four Hills Landfill Spaulding Pond Hydro Lower Valley Hydro UNH Turbine
56 57 58 59 60 Adjustments 61 62 63 64 65 66 67 68 69 70	Lempster Wind NHEC - Lempster Subtotal: Lempster Purchases Burgess BioPower, LLC Total: LT Contracts Swans Falls Hydro Milton Mills Hydro Monadnock Paper Mills Otter Lane Hydro Pettyboro Hydro Errol Hydro Turnkey Rochester Four Hills Landfill Spaulding Pond Hydro Lower Valley Hydro

74		Manch-Boston Airport PV
75		Favorite Foods
76		Portsmouth School - PV N5465
77		Portsmouth School - PV N5465A
78		Portsmouth DPW - PV N5466
79		Rochester - PV N5486
80		34 Cellu/Worthen - PV N5606
81		Briar Hydro
82		Pennacook Upper Falls
83		Subtotal: Non-Wood Purchases
84		OTHER QF PURCHASES (not included in totals above)
85	RECL0006	Lempster Wind
86	RECPR006	Lempster Wind
87		NHEC - Lempster
88		Subtotal: Lempster Purchases
89		Burgess BioPower, LLC
90		Total: LT Contracts
	Total Expense	
91	Total Expense	Swans Falls Hydro
91 92	Total Expense	Swans Falls Hydro Milton Mills Hydro
	Total Expense	· · · · · · · · · · · · · · · · · · ·
92	Total Expense	Milton Mills Hydro
92 93	Total Expense	Milton Mills Hydro Monadnock Paper Mills
92 93 94	Total Expense	Milton Mills Hydro Monadnock Paper Mills Otter Lane Hydro
92 93 94 95	Total Expense	Milton Mills Hydro Monadnock Paper Mills Otter Lane Hydro Pettyboro Hydro
92 93 94 95 96	Total Expense	Milton Mills Hydro Monadnock Paper Mills Otter Lane Hydro Pettyboro Hydro Errol Hydro
92 93 94 95 96 97	Total Expense	Milton Mills Hydro Monadnock Paper Mills Otter Lane Hydro Pettyboro Hydro Errol Hydro Turnkey Rochester
92 93 94 95 96 97 98	Total Expense	Milton Mills Hydro Monadnock Paper Mills Otter Lane Hydro Pettyboro Hydro Errol Hydro Turnkey Rochester Four Hills Landfill
92 93 94 95 96 97 98 99	Total Expense	Milton Mills Hydro Monadnock Paper Mills Otter Lane Hydro Pettyboro Hydro Errol Hydro Turnkey Rochester Four Hills Landfill Spaulding Pond Hydro
92 93 94 95 96 97 98 99 100	Total Expense	Milton Mills Hydro Monadnock Paper Mills Otter Lane Hydro Pettyboro Hydro Errol Hydro Turnkey Rochester Four Hills Landfill Spaulding Pond Hydro Lower Valley Hydro
92 93 94 95 96 97 98 99 100 101	Total Expense	Milton Mills Hydro Monadnock Paper Mills Otter Lane Hydro Pettyboro Hydro Errol Hydro Turnkey Rochester Four Hills Landfill Spaulding Pond Hydro Lower Valley Hydro UNH Turbine
92 93 94 95 96 97 98 99 100 101 102	Total Expense	Milton Mills Hydro Monadnock Paper Mills Otter Lane Hydro Pettyboro Hydro Errol Hydro Turnkey Rochester Four Hills Landfill Spaulding Pond Hydro Lower Valley Hydro UNH Turbine Merrimack PV D1123 Wire Belt - PV N2123 Manch-Boston Airport PV
92 93 94 95 96 97 98 99 100 101 102 103 104 105	Total Expense	Milton Mills Hydro Monadnock Paper Mills Otter Lane Hydro Pettyboro Hydro Errol Hydro Turnkey Rochester Four Hills Landfill Spaulding Pond Hydro Lower Valley Hydro UNH Turbine Merrimack PV D1123 Wire Belt - PV N2123 Manch-Boston Airport PV Favorite Foods
92 93 94 95 96 97 98 99 100 101 102 103 104 105 106	Total Expense	Milton Mills Hydro Monadnock Paper Mills Otter Lane Hydro Pettyboro Hydro Errol Hydro Turnkey Rochester Four Hills Landfill Spaulding Pond Hydro Lower Valley Hydro UNH Turbine Merrimack PV D1123 Wire Belt - PV N2123 Manch-Boston Airport PV Favorite Foods Portsmouth School - PV N5465
92 93 94 95 96 97 98 99 100 101 102 103 104 105 106	Total Expense	Milton Mills Hydro Monadnock Paper Mills Otter Lane Hydro Pettyboro Hydro Errol Hydro Turnkey Rochester Four Hills Landfill Spaulding Pond Hydro Lower Valley Hydro UNH Turbine Merrimack PV D1123 Wire Belt - PV N2123 Manch-Boston Airport PV Favorite Foods Portsmouth School - PV N5465 Portsmouth School - PV N5465A
92 93 94 95 96 97 98 99 100 101 102 103 104 105 106 107	Total Expense	Milton Mills Hydro Monadnock Paper Mills Otter Lane Hydro Pettyboro Hydro Errol Hydro Turnkey Rochester Four Hills Landfill Spaulding Pond Hydro Lower Valley Hydro UNH Turbine Merrimack PV D1123 Wire Belt - PV N2123 Manch-Boston Airport PV Favorite Foods Portsmouth School - PV N5465 Portsmouth DPW - PV N5466
92 93 94 95 96 97 98 99 100 101 102 103 104 105 106 107 108	Total Expense	Milton Mills Hydro Monadnock Paper Mills Otter Lane Hydro Pettyboro Hydro Errol Hydro Turnkey Rochester Four Hills Landfill Spaulding Pond Hydro Lower Valley Hydro UNH Turbine Merrimack PV D1123 Wire Belt - PV N2123 Manch-Boston Airport PV Favorite Foods Portsmouth School - PV N5465 Portsmouth DPW - PV N5466 Rochester - PV N5486
92 93 94 95 96 97 98 99 100 101 102 103 104 105 106 107	Total Expense	Milton Mills Hydro Monadnock Paper Mills Otter Lane Hydro Pettyboro Hydro Errol Hydro Turnkey Rochester Four Hills Landfill Spaulding Pond Hydro Lower Valley Hydro UNH Turbine Merrimack PV D1123 Wire Belt - PV N2123 Manch-Boston Airport PV Favorite Foods Portsmouth School - PV N5465 Portsmouth DPW - PV N5466

112	Pennacook Upper Falls
113	Subtotal: Non-Wood Purchases
114 115 116 117 118	OTHER QF PURCHASES (not included in totals above) Lempster Wind Lempster Wind NHEC - Lempster Subtotal: Lempster Purchases
119	Burgess BioPower, LLC
120	Total: LT Contracts
kWh Purchased 121 122 123 124 125 126 127 128 129 130 131 132 133 134 135 136 137 138 139 140	Swans Falls Hydro Milton Mills Hydro Monadnock Paper Mills Otter Lane Hydro Pettyboro Hydro Errol Hydro Turnkey Rochester Four Hills Landfill Spaulding Pond Hydro Lower Valley Hydro UNH Turbine Merrimack PV D1123 Wire Belt - PV N2123 Manch-Boston Airport PV Favorite Foods Portsmouth School - PV N5465 Portsmouth School - PV N5465 Rochester - PV N5486 34 Cellu/Worthen - PV N5606
141 142	Briar Hydro Pennacook Upper Falls
143	Subtotal: Non-Wood Purchases
144 145 146 147 148	OTHER QF PURCHASES (not included in totals above) Lempster Wind Lempster Wind NHEC - Lempster Subtotal: Lempster Purchases

149		Burgess BioPower, LLC
150		Total: LT Contracts
	MWh Purchased	
151	1VI VV II I urenuseu	Swans Falls Hydro
152		Milton Mills Hydro
153		Monadnock Paper Mills
154		Otter Lane Hydro
155		Pettyboro Hydro
156		Errol Hydro
157		Turnkey Rochester
158		Four Hills Landfill
159		Spaulding Pond Hydro
160		Lower Valley Hydro
161		UNH Turbine
162		Merrimack PV D1123
163		Wire Belt - PV N2123
164		Manch-Boston Airport PV
165		Favorite Foods
166		Portsmouth School - PV N5465
167		Portsmouth School - PV N5465A
168		Portsmouth DPW - PV N5466
169		Rochester - PV N5486
170		34 Cellu/Worthen - PV N5606
171		Briar Hydro
172		Pennacook Upper Falls
173		Subtotal: Non-Wood Purchases
174		OTHER QF PURCHASES (not included in totals above)
175		Lempster Wind
176		Lempster Wind
177		NHEC - Lempster
178		Subtotal: Lempster Purchases
179		Burgess BioPower, LLC
180		Total: LT Contracts
100		Total. L1 Contracts
	Energy Rate (cents per kWh)	
181		Swans Falls Hydro
182		Milton Mills Hydro

183		Monadnock Paper Mills
184		Otter Lane Hydro
185		Pettyboro Hydro
186		Errol Hydro
187		Turnkey Rochester
188		Four Hills Landfill
189		Spaulding Pond Hydro
190		Lower Valley Hydro
190		UNH Turbine
192		Merrimack PV D1123
193		Wire Belt - PV N2123
194		Manch-Boston Airport PV
195		Favorite Foods
196		Portsmouth School - PV N5465
197		Portsmouth School - PV N5465A
198		Portsmouth DPW - PV N5466
199		Rochester - PV N5486
200		34 Cellu/Worthen - PV N5606
201		Briar Hydro
202		Pennacook Upper Falls
202		1 childeook opper 1 ans
203		Subtotal: Non-Wood Purchases
203		Subtour. Non Wood Luteriuses
204		OTHER OF PURCHASES (not included in totals above)
204		OTHER QF PURCHASES (not included in totals above) Lempster Wind
205		Lempster Wind
205 206		Lempster Wind Lempster Wind
205206207		Lempster Wind Lempster Wind NHEC - Lempster
205 206		Lempster Wind Lempster Wind
205 206 207 208		Lempster Wind Lempster Wind NHEC - Lempster Subtotal: Lempster Purchases
205206207		Lempster Wind Lempster Wind NHEC - Lempster
205 206 207 208		Lempster Wind Lempster Wind NHEC - Lempster Subtotal: Lempster Purchases
205 206 207 208 209		Lempster Wind Lempster Wind NHEC - Lempster Subtotal: Lempster Purchases Burgess BioPower, LLC
205 206 207 208 209		Lempster Wind Lempster Wind NHEC - Lempster Subtotal: Lempster Purchases Burgess BioPower, LLC
205 206 207 208 209	Total Rate (cents per kWh)	Lempster Wind Lempster Wind NHEC - Lempster Subtotal: Lempster Purchases Burgess BioPower, LLC
205 206 207 208 209	Total Rate (cents per kWh)	Lempster Wind Lempster Wind NHEC - Lempster Subtotal: Lempster Purchases Burgess BioPower, LLC
205 206 207 208 209 210	Total Rate (cents per kWh)	Lempster Wind Lempster Wind NHEC - Lempster Subtotal: Lempster Purchases Burgess BioPower, LLC Total: LT Contracts
205 206 207 208 209 210	Total Rate (cents per kWh)	Lempster Wind Lempster Wind NHEC - Lempster Subtotal: Lempster Purchases Burgess BioPower, LLC Total: LT Contracts Swans Falls Hydro
205 206 207 208 209 210 211 212 213	Total Rate (cents per kWh)	Lempster Wind Lempster Wind NHEC - Lempster Subtotal: Lempster Purchases Burgess BioPower, LLC Total: LT Contracts Swans Falls Hydro Milton Mills Hydro Monadnock Paper Mills
205 206 207 208 209 210 211 212 213 214	Total Rate (cents per kWh)	Lempster Wind NHEC - Lempster Subtotal: Lempster Purchases Burgess BioPower, LLC Total: LT Contracts Swans Falls Hydro Milton Mills Hydro Monadnock Paper Mills Otter Lane Hydro
205 206 207 208 209 210 211 212 213 214 215	Total Rate (cents per kWh)	Lempster Wind Lempster Wind NHEC - Lempster Subtotal: Lempster Purchases Burgess BioPower, LLC Total: LT Contracts Swans Falls Hydro Milton Mills Hydro Monadnock Paper Mills Otter Lane Hydro Pettyboro Hydro
205 206 207 208 209 210 211 212 213 214 215 216	Total Rate (cents per kWh)	Lempster Wind NHEC - Lempster Subtotal: Lempster Purchases Burgess BioPower, LLC Total: LT Contracts Swans Falls Hydro Milton Mills Hydro Monadnock Paper Mills Otter Lane Hydro Pettyboro Hydro Errol Hydro
205 206 207 208 209 210 211 212 213 214 215 216 217	Total Rate (cents per kWh)	Lempster Wind NHEC - Lempster Subtotal: Lempster Purchases Burgess BioPower, LLC Total: LT Contracts Swans Falls Hydro Milton Mills Hydro Monadnock Paper Mills Otter Lane Hydro Pettyboro Hydro Errol Hydro Turnkey Rochester
205 206 207 208 209 210 211 212 213 214 215 216 217 218	Total Rate (cents per kWh)	Lempster Wind NHEC - Lempster Subtotal: Lempster Purchases Burgess BioPower, LLC Total: LT Contracts Swans Falls Hydro Milton Mills Hydro Monadnock Paper Mills Otter Lane Hydro Pettyboro Hydro Errol Hydro Turnkey Rochester Four Hills Landfill
205 206 207 208 209 210 211 212 213 214 215 216 217 218 219	Total Rate (cents per kWh)	Lempster Wind NHEC - Lempster Subtotal: Lempster Purchases Burgess BioPower, LLC Total: LT Contracts Swans Falls Hydro Milton Mills Hydro Monadnock Paper Mills Otter Lane Hydro Pettyboro Hydro Errol Hydro Turnkey Rochester Four Hills Landfill Spaulding Pond Hydro
205 206 207 208 209 210 211 212 213 214 215 216 217 218	Total Rate (cents per kWh)	Lempster Wind NHEC - Lempster Subtotal: Lempster Purchases Burgess BioPower, LLC Total: LT Contracts Swans Falls Hydro Milton Mills Hydro Monadnock Paper Mills Otter Lane Hydro Pettyboro Hydro Errol Hydro Turnkey Rochester Four Hills Landfill

222	Merrimack PV D1123
223	Wire Belt - PV N2123
224	Manch-Boston Airport PV
225	Favorite Foods
226	Portsmouth School - PV N5465
227	Portsmouth School - PV N5465A
228	Portsmouth DPW - PV N5466
229	Rochester - PV N5486
230	34 Cellu/Worthen - PV N5606
231	Briar Hydro
232	Pennacook Upper Falls
233	Subtotal: Non-Wood Purchases
234	OTHER QF PURCHASES (not included in totals above)
235	Lempster Wind
236	Lempster Wind
237	NHEC - Lempster
	Subtotal: Lempster Purchases
239	Burgess BioPower, LLC
240	Total: LT Contracts

Description			Jan-20		Feb-20		Mar-20		Apr-20		May-20
555000	AWO	IP	PCO206	IP	PPCO206	II	PPCO206		PPCO206	IP	PPCO206
		\$	7,029	\$	4,712	\$	5,042	\$	1,621	\$	-
			24,239		14,256		15,670		15,885		10,720
			5,255		1,333		4,482		5,651		2,941
			1,092		554		1,061		1,121		652
			-		-		-		-		-
LT Cntrct			36,744		24,841		14,199		11,574		14,937
			23,004		13,885		11,365		8,792		10,048
			32,647		25,387		21,912		22,399		23,583
			1,863		1,070		1,176		1,446		845
			_		_		5,221		9,581		5,310
			53,941		593		976		32,960		25,118
			-		-		_		-		
			22		57		126		164		300
			1		14		99		327		679
			0		0		16		34		42
			_		-		10		5		35
			1		3		14		30		38
			30		60		98		100		165
			12		31				283		433
							170				
			175		228		423		572		1,213
LT Cntrct			(7,605)		(3,990)		(5,980)		(6,240)		(3,704)
LT Cntrct			(4,908)		(2,825)		(520)		_		(1,155)
			())		())		()				
		\$	173,540	\$	80,208	\$	75,552	\$	106,307	\$	92,198
		ID	PWD006	ID	PWD006	II	PPWD006	TI	PPWD006	ID	PWD006
		\$	355,969	\$	277,117	\$		\$	353,157	\$	324,541
		Ф	333,909	Ф	2//,11/	Ф	380,390	Ф	333,137	Ф	324,341
			(17.410)		(15 402)		(25.709)		(22,000)		(22.949)
		ሰ	(17,410)	Φ	(15,493)	Φ	(25,798)	Φ	(23,009)	Φ	(22,848)
		\$	338,559	\$	261,624	\$	354,798	\$	330,147	\$	301,693
			PWD006		PWD006		PPWD006		PPWD006		PWD006
		\$ 2	2,750,820	\$	1,991,545	\$	(691,608)	\$	1,730,438	\$	499,247
		\$ 3	3,262,920	\$ 2	2,333,377	\$	(261,258)	\$	2,166,892	\$	893,139
			· · ·				, , ,				
555400	AWO				CO00006				PCO00006		CO00006
		\$	2,819	\$	2,819	\$	2,819	\$	2,819	\$	2,819
			5,765		5,765		5,765		5,765		5,765
			-		-		-		-		-
			229		229		229		229		229

			16		-		-		-		-
LT Cntrct			13,477		13,477		13,477		13,477		13,477
			5,674		5,674		5,674		5,674		5,674
			2,538		2,538		2,538		2,538		2,538
			1,048		1,048		1,048		1,048		1,048
			_		_		-		-		1,386
			14,060		14,060		14,060		14,060		14,060
			-		-		-		-		-
			-		-		-		-		-
			-		-		-		-		-
			-		-		-		-		_
			_		-		-		_		_
			_		_		_		_		_
			_		_		_		_		_
			-		-		-		-		-
LT Cntrct			(2.101)		(2.179)		(2.170)		(2.176)		(2.179)
LT Chirci LT Chirci			(2,181)		(2,178)		(2,178)		(2,176) (1,587)		(2,178)
L1 Chirci			(1,612)		(1,600)		(1,595)		(1,387)		(1,596)
		\$	41,832	\$	41,831	\$	41,836	\$	41,846	\$	43,221
		PP	CWD006	PР	CWD006	P	PCWD006	ΡĮ	PCWD006	ΡĪ	PCWD006
		\$	51,749	\$	51,749	\$		\$	51,749	\$	51,749
			-		-		-		-		-
		Φ	575	Φ	575	Φ	575	Φ	575	Φ.	575
		\$ DD	52,324	\$ D D	52,324	\$		\$ DI	52,324	\$ DT	52,324
			207.470	<u> </u>	CWD006		PCWD006		PCWD006		PCWD006
		\$	297,479	Þ	297,479	\$	297,479	\$	297,479	\$	297,479
		\$	391,634	\$	391,633	\$	391,639	\$	391,649	\$	393,023
575700	AWO	N.	XSD2006	N.	XSD2006	N	NXSD2006	N	XSD2006	N	XSD2006
		\$	(89)	\$	(74)	\$	(97)	\$	(29)	\$	-
			(292)		(221)		(296)		(279)		(218)
			(64)		(21)		(90)		(102)		(66)
			(14)		(8)		(20)		(19)		(13)
			-		-		-		-		-
LT Cntrct			-		(471)		(419)		(474)		(480)
			(548)		(215)		(219)		(154)		(183)
			(292)		(401)		(422)		(393)		(431)
			(403)		(17)		(23)		(25)		(18)
			(22)		-		(99)		(170)		(113)
			(620)		(7)		(21)		(585)		(460)
			(0)		(1)		(3)		(4)		(7)
			` '		` '		. ,		()		

		(0)		(0)		(2)		(7)		(1.4)
		(0)		(0)		(3)		(7)		(14)
		-		-		(0)		(1)		(1)
		(0)		(0)		(0) (0)		(0) (1)		(1) (1)
		(1)		(1)		(2)		(2)		$ \begin{pmatrix} 1 \\ 4 \end{pmatrix} $
		(0)		(1)		(5)		(6)		(9)
		(3)		$ \begin{array}{c} (1) \\ (5) \end{array} $		(12)		(12)		(26)
		(3)		(3)		(12)		(12)		(20)
LT Cntrct		-		-		-		-		-
LT Cntrct		-		-		-		-		-
	\$	(2,347)	\$	(1,443)	\$	(1,732)	\$	(2,263)	\$	(2,045)
	Ψ	(2,347)	Ψ	(1,443)	Ψ	(1,732)	Ψ	(2,203)	Ψ	(2,043)
				(40.450)						(. .
165RC0	\$	67,800	\$	(49,120)	\$	72,490	\$	67,270	\$	(34,720)
456020		-		(20,382)		-		-		(19,308)
	_	-			_		+	-	_	-
	\$	67,800	\$	(69,502)	\$		\$	67,270	\$	(54,028)
		RGD006		JRGD006		URGD006		URGD006		URGD006
555000	\$	-	\$	-	\$	4,341,666	\$	2,365,086	\$	3,253,422
	\$	65,453	\$	(70,945)	\$	4,412,424	\$	2,430,093	\$	3,197,349
	\$	9,759	\$	7,458	\$	7,765	\$	4,411	\$	2,819
	Ψ	29,711	Ψ	19,799	Ψ	21,138	Ψ	21,370	Ψ	16,266
		5,191		1,312		4,392		5,548		2,875
		1,308		775		1,271		1,331		868
		1,506		-		1,2/1		1,331		-
LT Cntrct		50,220		37,846		27,257		24,576		27,933
Li Chilet		28,130		19,344		16,820		14,312		15,539
		34,894		27,524		24,028		24,544		
		34,094						24.344		25,690
		2.507								1 075
		2,507		2,101		2,201		2,469		1,875
		(22)		2,101		2,201 5,122		2,469 9,412		6,583
						2,201		2,469		6,583 38,718
		(22)		2,101		2,201 5,122		2,469 9,412		6,583
		(22) 67,381		2,101 - 14,647 -		2,201 5,122 15,015		2,469 9,412 46,435		6,583 38,718
		(22) 67,381 - 22 1		2,101 - 14,647 - 55 14		2,201 5,122 15,015 - 123 97		2,469 9,412 46,435 - 160 320		6,583 38,718 - 294 664
		(22) 67,381 - 22		2,101 - 14,647 - 55		2,201 5,122 15,015 - 123 97 16		2,469 9,412 46,435 - 160 320 34		6,583 38,718 - 294 664 41
		(22) 67,381 - 22 1		2,101 - 14,647 - 55 14 0		2,201 5,122 15,015 - 123 97 16 1		2,469 9,412 46,435 - 160 320 34 5		6,583 38,718 - 294 664 41 34
		(22) 67,381 - 22 1 0 -		2,101 - 14,647 - 55 14 0 -		2,201 5,122 15,015 - 123 97 16 1		2,469 9,412 46,435 - 160 320 34 5		6,583 38,718 - 294 664 41 34 37
		(22) 67,381 - 22 1 0 - 1 29		2,101 - 14,647 - 55 14 0 - 3 59		2,201 5,122 15,015 - 123 97 16 1 13 96		2,469 9,412 46,435 - 160 320 34 5 30 98		6,583 38,718 - 294 664 41 34 37 161
		(22) 67,381 - 22 1 0 -		2,101 - 14,647 - 55 14 0 -		2,201 5,122 15,015 - 123 97 16 1		2,469 9,412 46,435 - 160 320 34 5		6,583 38,718 - 294 664 41 34 37
LT Cntrct		(22) 67,381 - 22 1 0 - 1 29 11		2,101 - 14,647 - 55 14 0 - 3 59 30		2,201 5,122 15,015 - 123 97 16 1 13 96 165		2,469 9,412 46,435 - 160 320 34 5 30 98 278		6,583 38,718 - 294 664 41 34 37 161 424

LT Cntrct		(6,521)		(4,425)		(2,115)		(1,587)		(2,752)
	\$	213,025	\$	120,597	\$	115,657	\$	145,890	\$	133,374
	\$	475,518	\$	279,745	\$	504,834	\$	472,175	\$	341,570
		-		(20,382)						(19,308)
		(16,835)		(14,918)		(25,223)		(22,434)		(22,273)
	\$	458,683	\$	244,445	\$	479,611	\$	449,741	\$	299,989
	•	3,048,299	¢ ′	2,289,024	•	2 047 526	•	4,393,003	\$	4,050,148
	φ.	3,040,299	Φ 4	2,209,024	Ф	3,947,536	Ф	4,393,003	Φ	4,030,146
	\$.	3,720,007	\$ 2	2,654,066	\$	4,542,805	\$	4,988,633	\$	4,483,511
AWO	O II	PPCO206	IF	PPCO206	I	PPCO206	I	PPCO206	Ι	PPCO206
		274,766		228,365		299,850		89,286		-
		903,305		685,288		917,574		862,496		675,903
		197,374		64,434		279,956		316,745		205,164
		41,904		25,694		60,637		59,722		39,914
		_		_						
LT Cntrct		1,696,894		1,457,388		1,297,888		1,467,250		1,486,632
		902,503		665,607		678,711		477,208		564,950
		1,247,570		1,240,942		1,305,355		1,216,575		1,334,098
		67,755		51,528		69,986		77,635		55,500
		-		-		304,860		525,335		350,470
		1,917,604		20,260		64,959		1,811,759		1,423,915
		-		-		-		-		-
		1,517		3,570		10,626		11,219		20,618
		39		873		7,872		21,386		44,771
		11		13		1,394		2,279		3,062
		-		-		86		374		2,198
		81		205		1,333		2,236		2,795
		1,590		3,649		7,688		6,519		11,477
		712		1,737		14,052		18,053		27,647
		9,682		14,454		37,355		38,159		80,360
LT Cntrct		_		_		_		_		_
LT Cntrct		-		-		-		-		-
	,	7,263,307		4,464,007		5,360,182		7,004,236		6,329,474
		1,203,307		T, TOT, OO /		2,200,102		7,007,230		0,327,777
	IP	PPWD006	IP	PWD006	I	PPWD006	I	PPWD006	I	PPWD006
		6,780,370	4	5,278,413		7,249,442		6,726,793		6,181,738
		-		-		-		-		-
		6,780,370	4	5,278,413		7,249,442		6,726,793		6,181,738
	'	0,700,570		J,270,71J		,,2 17,7772		0,120,173		0,101,730

		IPPWD006	IPPWD006	IPPWD006	IPPWD006	IPPWD006
		47,745,672	38,103,348	46,353,468	35,462,664	47,890,116
		(1.700.240	47.045.760	50.062.002	40 102 (02	(0.401.220
		61,789,349	47,845,768	58,963,092	49,193,693	60,401,328
	AWO	IPPCO206	IPPCO206	IPPCO206	IPPCO206	IPPCO206
		275	228	300	89	_
		903	685	918	862	676
		197	64	280	317	205
		42	26	61	60	40
		42	20	01	00	40
LT Cntrct		1,697	1,457	1,298	1,467	1,487
		903	666	679	477	565
		1,248	1,241	1,305	1,217	1,334
		•	-		•	
		68	52	70	78 525	56
		-	-	305	525	350
		1,918	20	65	1,812	1,424
		-	-	-	-	-
		2	4	11	11	21
		0	1	8	21	45
		0	0	1	2	3
		-	_	0	0	2
		0	0	1	2	3
		2	4	8	7	11
		1	2	14	18	28
		10	14	37	38	80
		10	14	37	36	80
LT Cntrct		_	-	-	-	-
LT Cntrct		_	_	_	_	_
		7,263	4,464	5,360	7,004	6,329
		IPPWD006	IPPWD006	IPPWD006	IPPWD006	IPPWD006
		6,780	5,278	7,249	6,727	6,182
		-	-	-	-	-
		6,780	5,278	7,249	6,727	6,182
		IPPWD006	1PPWD006	IPPWD006	IPPWD006	IPPWD006
		47,746	38,103	46,353	35,463	47,890
		.,,,,,	20,102	10,555	35,105	.,,,,,,
		61,789	47,846	58,963	49,194	60,401
		2.56 2.68	2.06 2.08	1.68 1.71	1.82 1.84	- 1.59

	2.66	2.07	1.60	1.78	1.43
	2.61	2.16	1.75	1.88	1.63
	-	-	-	-	-
LT Cntrct	2.17	1.70	1.09	0.79	1.00
L1 Chuct	2.55	2.09	1.67	1.84	1.78
	2.62	2.05	1.68	1.84	1.77
	2.75	2.08	1.68	1.86	1.52
	-	-	1.71	1.82	1.52
	2.81	2.93	1.50	1.82	1.76
	- 1.45	- 1.59	- 1.19	- 1.46	- 1.46
		1.59	1.26	1.53	
	1.92				1.52
	1.82	1.62	1.15	1.51	1.37
	-	<u>-</u>	0.83	1.24	1.58
	1.60	1.47	1.02	1.36	1.37
	1.87	1.65	1.28	1.54	1.44
	1.63	1.76	1.21	1.57	1.57
	1.80	1.58	1.13	1.50	1.51
LT Cntrct	_	_	_	_	-
	-	-	-	_	-
LT Cntrct	-	-	-	-	-
	2.39	1.80	1.41	1.52	1.46
	5.25	5.25	5.25	5.25	5.25
	-	-	-	-	-
	4.99	4.96	4.89	4.91	4.88
	4.55	4.20	4.09	7.71	4.00
	5.76	5.23	(1.49)	4.88	1.04
	5.28	1 88	(0.44)	4.40	1 /1
	5.28	4.88	(0.44)	4.40	1.48
	5.28	4.88	(0.44)	4.40	1.48
	3.55	3.27	2.59	4.94	-
	3.55 3.29	3.27 2.89	2.59 2.30	4.94 2.48	- 2.41
	3.55 3.29 2.63	3.27 2.89 2.04	2.59 2.30 1.57	4.94 2.48 1.75	- 2.41 1.40
	3.55 3.29 2.63 3.12	3.27 2.89 2.04 3.02	2.59 2.30 1.57 2.10	4.94 2.48 1.75 2.23	2.41 1.40 2.17
I.T. Control	3.55 3.29 2.63 3.12	3.27 2.89 2.04 3.02	2.59 2.30 1.57 2.10	4.94 2.48 1.75 2.23	- 2.41 1.40 2.17
LT Cntrct	3.55 3.29 2.63 3.12 - 2.96	3.27 2.89 2.04 3.02 - 2.60	2.59 2.30 1.57 2.10	4.94 2.48 1.75 2.23	2.41 1.40 2.17 -
LT Cntrct	3.55 3.29 2.63 3.12 - 2.96 3.12	3.27 2.89 2.04 3.02 - 2.60 2.91	2.59 2.30 1.57 2.10 - 2.10 2.48	4.94 2.48 1.75 2.23 - 1.67 3.00	2.41 1.40 2.17 - 1.88 2.75
LT Cntrct	3.55 3.29 2.63 3.12 - 2.96 3.12 2.80	3.27 2.89 2.04 3.02 - 2.60 2.91 2.22	2.59 2.30 1.57 2.10 - 2.10 2.48 1.84	4.94 2.48 1.75 2.23 - 1.67 3.00 2.02	2.41 1.40 2.17 - 1.88 2.75 1.93
LT Cntrct	3.55 3.29 2.63 3.12 - 2.96 3.12	3.27 2.89 2.04 3.02 - 2.60 2.91	2.59 2.30 1.57 2.10 - 2.10 2.48	4.94 2.48 1.75 2.23 - 1.67 3.00	2.41 1.40 2.17 - 1.88 2.75
LT Cntrct	3.55 3.29 2.63 3.12 - 2.96 3.12 2.80	3.27 2.89 2.04 3.02 - 2.60 2.91 2.22	2.59 2.30 1.57 2.10 - 2.10 2.48 1.84	4.94 2.48 1.75 2.23 - 1.67 3.00 2.02	2.41 1.40 2.17 - 1.88 2.75 1.93

	-	-	-	-	-
	1.42	1.55	1.16	1.43	1.42
	1.90	1.56	1.23	1.50	1.48
	1.82	1.62	1.11	1.48	1.34
	_	-	0.79	1.21	1.55
	1.57	1.44	0.98	1.33	1.34
	1.84	1.62	1.24	1.51	1.40
	1.60	1.73	1.17	1.54	1.53
	1.77	1.54	1.10	1.47	1.48
LT Cntrct	_	-	-	-	_
LT Cntrct	_	-	-	-	-
	2.93	2.70	2.16	2.08	2.11
	7.01	5.30	6.96	7.02	5.53
	-	-	-	-	-
	-	-	-	-	-
	6.76	4.63	6.62	6.69	4.85
	6.38	6.01	8.52	12.39	8.46
	6.02	5.55	7.70	10.14	7.42

Public Service Company of New Hamp

	Jun-20		Jul-20	A	Aug-20		Sep-20		Oct-20		Nov-20		Dec-20
IP	PCO206	I	PPCO206	IP.	PCO206	IP	PCO206	I	PPCO206	H	PPCO206	H	PPCO206
\$	-	\$	-	\$	-	\$	-	\$	-	\$	2,313	\$	12,385
	1,348		3,648		225		-		11,333		16,150		29,553
	-		418		-		-		0		-		8,016
	0		24		32		-		22		203		1,770
	-		-		-		-		-		-		-
	17,532		33,721		23,479		11,277		30,258		21,168		54,664
	9,972		12,475		11,322		9,616		16,195		11,939		22,036
	27,897		30,954		33,232		27,797		39,362		33,165		55,155
	10		122		-		-		1		-		1,443
	-		-		-		-		-		-		-
	41,204		40,746		37,261		30,020		45,722		30,103		75,419
	302		239		218		124		78		- 54		13
	903		9		0		121		-		0		-
	12		5		6		9		8		5		0
	41		40		31		27		7		2		_
	28		33		37		22		8		4		3
	70		60		20		100		67		42		11
	447		416		391		129		110		61		23
	1,019		1,335		1,463		713		360		283		100
	1,017		1,555		1,403		713		300		203		100
	(306)		(747)		_		_		(1,281)		(1,980)		(10,313)
	(325)		(692)		-		-		(965)		(1,510)		(6,387)
\$	100,154	\$	122,808	\$	107,718	\$	79,833	\$	141,284	\$	112,002	\$	243,890
	PWD006		PPWD006		PWD006		PWD006		PPWD006		PWD006		PWD006
\$	160,150	\$	163,013	\$	170,605	\$	268,415	\$	301,896	\$	412,635	\$	397,179
	- (10.10.4)		(0.501)		-		- (1.7.000)		- (1 6 220)		(10.02.4)		(10 205)
	(10,104)	Φ.	(8,581)	Φ.	(9,029)	Φ.	(17,238)	Φ	(16,320)	Φ.	(19,934)	Φ.	(12,305)
\$	150,046	\$	154,432	\$	161,576	\$	251,177	\$	285,577	\$	392,700	\$	384,874
	PWD006		PPWD006		PWD006		PWD006		PPWD006		PWD006		PWD006
\$	913,343	\$	1,024,520	\$ 1	,144,707	\$	388,924	\$	665,568	\$	1,022,370	\$	1,497,370
\$ 1	,163,543	\$	1,301,760	\$ 1	,414,001	\$	719,934	\$	1,092,429	\$	1,527,072	\$	2,126,133
PP	CO00006	ΡI	PCO00006	PP	CO00006	PP	CO00006	Pl	PCO00006	PF	PCO00006	PF	PCO00006
\$	1,775	\$	1,775	\$	1,775	\$	1,775	\$	2,013	\$	2,013	\$	2,013
*	1,573	+	1,573	*	1,573	*	1,573	*	4,386	*	4,386	*	4,386
	- 42		- 40		- 42		- 40		-		100		100
	42		42		42		42		180		180		180

	_		_		_		_		_		_		_
	8,948		8,948		8,948		8,948		9,740		9,740		9,740
	3,443		3,443		3,443		3,443		4,132		4,132		4,132
	3,014		3,014		3,014		3,014		2,177		2,177		2,177
	127		127		127		127		911		911		911
	10,594		10,594		10,594		10,594		10,594		10,594		10,594
	-		_		_		_		-		-		-
	_		_		_		_		_		_		_
	_		_		_		_		_		_		_
	_		_		_		_		_		_		_
	_		_		_		_		_		_		_
	_		_		_		_		_		_		_
	_		_		_		_		_		_		_
	_				- -		-		- -				_
	_		- -		- -		- -		- -		- -		_
	_		-		-		-		-		-		_
	(513)		(513)		(513)		(513)		(1,537)		(1,539)		(1,539)
	(519)		(519)		(519)		(519)		(1,141)		(1,143)		(1,142)
	(015)		(02)		(01)		(01)		(1)1 (1)		(1)1 (0)		(1)1 .=,
\$	28,485	\$	28,485	\$	28,485	\$	28,485	\$	31,454	\$	31,450	\$	31,451
PP <i>(</i>	CWD006	ΡI	PCWD006	DΙ	PCWD006	ΡI	PCWD006	ΡI	PCWD006	ΡI	PCWD006	рp	CWD006
\$ \$	11,923	\$	11,923	\$	11,923	\$	11,923	\$	39,878	\$	39,878	\$	39,878
Þ	11,923	Φ	11,923	Φ	11,923	Φ	11,923	Φ	39,070	Φ	39,070	Φ	39,070
	132		132		132		132		443		443		443
\$	12,056	\$	12,056	\$	12,056	\$	12,056	\$	40,322	\$	40,322	\$	40,322
•	CWD006		PCWD006		PCWD006		PCWD006		PCWD006		PCWD006		CWD006
<u> </u>		\$		\$		\$	297,479	\$	297,479	\$		\$	
D	297,479	Ф	297,479	Ф	297,479	Ф	297,479	Ф	297,479	Ф	297,479	Ф	307,286
\$	338,020	\$	338,020	\$	338,020	\$	338,020	\$	369,254	\$	369,250	\$	379,059
NX	SD2006	N	XSD2006	N	XSD2006	N	XSD2006	N	XSD2006	N	XSD2006	N.	XSD2006
\$	-	\$	_	\$	-	\$	-	\$	-	\$	(34)	\$	(88)
	(22)		(53)		(3)		-		(119)		(209)		(224)
	-		(6)		-		_		-		-		(66)
	(0)		(0)		(1)		_		(0)		(3)		(13)
	-		-		-		_		-		-		-
	(344)		(561)		(348)		(217)		(402)		(347)		(504)
	(149)		(175)		(148)		(152)		(186)		(153)		(173)
	(421)		(444)		(444)		(459)		(471)		(420)		(429)
	(0)		(1)		-		-		(0)		-		(10)
	-		- (1)		_		_		-		_		(10)
	(630)		(599)		(497)		(484)		(556)		(444)		(616)
	(030)		(3)))		(777)		(+0+)		(330)		(111)		(010)
			_		_						_		
	(4)		(4)		(3)		(3)		(2)		(1)		(0)

	(14)		(0)		(0)		_		_		_		_
	(0)		(0)		(0)		(0)		(0)		(0)		_
	(1)		(1)		(0)		(1)		(0)		(0)		_
	(0)		(1)		(0)		(1)		(0)		(0)		(0)
	(1)		(1)		(0)		(2)		(1)		(1)		(0)
	(6)		(5)		(5)		(3)		(2)		(1)		(0)
	(14)		(19)		(18)		(14)		(8)		(5)		(1)
	(14)		(17)		(10)		(14)		(0)		(3)		(1)
	-		-		-		-		-		-		-
	-		-		-		-		-		-		-
\$	(1,607)	\$	(1,871)	\$	(1,467)	\$	(1,334)	\$	(1,747)	\$	(1,619)	\$	(2,126)
\$	30,500	\$	31,050	\$	(47,300)	\$	51,130	\$	57,500	\$	21,260	\$	75,650
Ψ	-	Ψ	-	Ψ	(15,960)	Ψ	-	Ψ	-	Ψ	(11,468)	4	-
	_		_		(12,500)		_		_		-		_
\$	30,500	\$	31,050	\$	(63,260)	\$	51,130	\$	57,500	\$	9,792	\$	75,650
	JRGD006		RGD006		URGD006		URGD006		URGD006		URGD006		URGD006
	2,892,366		2,275,646		2,655,323		2,514,264		1,310,099		2,157,873		1,726,270
Ψ	<u> </u>	Ψ	2,270,010	Ψ	2,000,020	Ψ	2,811,201	Ψ	1,510,000	Ψ	2,107,070	Ψ	1,720,270
\$:	2,921,259	\$ 2	2,304,825	\$	2,590,596	\$	2,564,060	\$	1,365,852	\$	2,166,046	\$	1,799,795
\$	1,775	\$	1,775	\$	1,775	\$	1,775	\$	2,013	\$	4,292	\$	14,310
	2,899		5,168		1,796		1,573		15,600		20,327		33,715
	-		413		_		_		0		-		7,950
	43		66		73		42		202		380		1,937
	-		-		-		-		-		-		-
	26,136		42,108		32,080		20,008		39,596		30,560		63,899
	13,266		15,743		14,617		12,907		20,141		15,918		25,995
	30,490		33,524		35,801		30,352		41,068		34,921		56,903
	136		248		127		127		912		911		2,344
	-		_		_		_		_		-		_
	51,168		50,741		47,358		40,130		55,760		40,253		85,397
	-		-		-		-		-		-		-
	297		235		215		122		76		53		13
	890		9		0		-		-		0		-
	12		5		6		8		8		5		0
	40				21		26		7		2		-
			40		31								
	28		32		37		21		8		4		3
	28 69		32 59		37 20		21 98		66		4 42		10
	28 69 441		32 59 411		37 20 386		21 98 127		66 108		4 42 60		10 23
	28 69		32 59		37 20		21 98		66		4 42		10

	(844)		(1,210)		(519)		(519)		(2,106)		(2,653)		(7,530)
\$	127,032	\$	149,422	\$	134,736	\$	106,985	\$	170,991	\$	141,833	\$	273,215
	·				· · · · · · · · · · · · · · · · · · ·		•		•		•		•
\$	202,573	\$	205,986	\$	135,228	\$	331,468	\$	399,275	\$	473,773	\$	512,707
	(0.074)		- (0.440)		(15,960)		-		-		(11,468)		- (4.4.0.00)
Φ.	(9,971)	Φ	(8,449)	Φ	(8,897)	Φ	(17,105)	Φ	(15,877)	Φ	(19,491)	Φ	(11,862)
\$	192,602	\$	197,538	\$	110,372	\$	314,363	\$	383,398	\$	442,814	\$	500,846
•	4,103,188	•	3,597,645	•	4,097,509	•	3,200,667	•	2,273,146	•	3,477,722	¢	3,530,926
Ψ	4,103,100	φ	3,397,043	φ	4,097,309	φ	3,200,007	φ	2,273,140	Φ	3,477,722	φ	3,330,920
\$	4,422,822	\$	3,944,604	\$	4,342,616	\$	3,622,014	\$	2,827,535	\$	4,062,368	\$	4,304,987
	DDG Q & Q &	Į	DD COAA	Į	DD CO A A C	Į	DD COAAC	Į	DD COAAC	Ų	DD COAAC		DD COAAC
1.	PPCO206	1	PPCO206	I.	PPCO206	I	PPCO206	L	PPCO206	I	PPCO206	L	PPCO206
	-		165.054		-		-		260.250		103,944		272,466
	68,200		165,074		7,772		-		368,358		647,244		693,860
	-		17,108		-		-		2		-		204,364
	16		1,155		1,711		-		485		9,092		39,235
	1,064,880		1,736,374		1,076,500		670,214		1,243,430		1,073,670		1,561,124
	460,828		541,507		458,041		469,215		575,739		474,660		535,139
	1,303,566		1,373,548		1,375,441		1,419,705		1,457,505		1,300,711		1,328,296
	601		4,358		-		-		21		-		30,961
	-		-		_		_		_		_		-
	1,949,030		1,854,378		1,538,757		1,497,454		1,721,399		1,374,946		1,907,805
	-		-		-		-		-,,		-		-
	13,429		11,977		9,094		7,994		5,292		3,406		421
	43,030		510		28		_		1		2		_
	629		320		356		656		461		263		9
	1,877		2,185		1,282		1,984		542		106		_
	1,227		1,780		1,449		1,623		604		205		100
	3,618		3,022		951		5,786		3,667		2,196		361
	18,478		16,990		14,072		8,154		6,171		3,441		877
	43,696		60,190		55,881		44,393		24,048		16,276		3,487
	-		-		-		-		-		-		-
	-		-		-		-		-		-		-
	4,973,105		5,790,476		4,541,335		4,127,178		5,407,725		5,010,162		6,578,505
	.,,,,,,,,,,,,,,,,,,,,,,,,,,,,,,,,,,,,,,		2,770,170		1,0 11,000		.,,		2,101,120		2,010,102		3,070,000
I	PPWD006		PPWD006	IJ	PPWD006	I	PPWD006		PPWD006	I	PPWD006	IJ	PPWD006
	3,050,479		3,105,017		3,249,622		5,112,666		5,750,408		7,859,705		7,565,309
	-		-		-		-		-		-		-
	2.050.450		2 105 015		- 2.040, 600						-		-
	3,050,479		3,105,017		3,249,622		5,112,666		5,750,408		7,859,705		7,565,309

IPPWD006	IPPWD006	IPPWD006	IPPWD006	IPPWD006	IPPWD006	IPPWD006
48,566,988	43,722,384	50,344,860	38,463,006	27,595,812	44,421,142	49,983,516
56,590,572	52,617,877	58,135,817	47,702,850	38,753,945	57,291,009	64,127,330
30,390,372	32,017,877	30,133,017	47,702,830	36,733,943	37,291,009	04,127,330
IPPCO206	IPPCO206	IPPCO206	IPPCO206	IPPCO206	IPPCO206	IPPCO206
-	-	-	-	-	104	272
68	165	8	-	368	647	694
-	17	-	-	0	-	204
0	1	2	-	0	9	39
1,065	1,736	1,077	670	1,243	1,074	1,561
461	542	458	469	576	475	535
1,304	1,374	1,375	1,420	1,458	1,301	1,328
1	4	-	-	0	-	31
-	-	-	-	-	-	-
1,949	1,854	1,539	1,497	1,721	1,375	1,908
13	12	- 9	- 8	5	3	- 0
43	12	0	8	0	0	U
1	0	0	- 1	0	0	0
2	2	1	2	1	0	-
1	2	1	2	1	0	0
4	3	1	6	4	2	0
18	17	14	8	6	3	1
44	60	56	44	24	16	3
-	-	-	-	-	-	-
-	-	-	-	-	-	-
4,973	5,790	4,541	4,127	5,408	5,010	6,579
IPPWD006	IPPWD006	IPPWD006	IPPWD006	IPPWD006	IPPWD006	IPPWD006
3,050	3,105	3,250	5,113	5,750	7,860	7,565
-	-	-	-	-	-	<u>-</u>
3,050	3,105	3,250	5,113	5,750	7,860	7,565
IPPWD006	IPPWD006	IPPWD006	IPPWD006	IPPWD006	IPPWD006	IPPWD006
48,567	43,722	50,345	38,463	27,596	44,421	49,984
EC 501	50 (10	E0 126	47 702	20.754	57.001	(4.107
56,591	52,618	58,136	47,703	38,754	57,291	64,127
					2.25	
1.00	-	-	-	-	2.23	4.55
1.98	2.21	2.89	-	3.08	2.50	4.26

_	2.44	_		1.50		3.92
1.69	2.09	1.85	_	4.45	2.23	4.51
-	-	-	_	- -	-	-
1.65	1.94	2.18	1.68	2.43	1.97	3.50
2.16	2.30	2.47	2.05	2.81	2.52	4.12
2.14	2.25	2.42	1.96	2.70	2.55	4.15
1.59	2.81	-	-	4.48	-	4.66
-	2. 01	_	_	-	_	-
2.11	2.20	2.42	2.00	2.66	2.19	3.95
-	-	-	-	-	-	-
2.25	2.00	2.40	1.55	1.47	1.59	3.03
2.10	1.75	1.64	-	-	6.00	-
1.88	1.61	1.71	1.32	1.67	2.05	2.67
2.17	1.85	2.45	1.35	1.25	1.60	-
2.30	1.85	2.59	1.35	1.33	1.80	2.88
1.93	1.98	2.14	1.72	1.83	1.93	2.91
2.42	2.45	2.78	1.58	1.78	1.78	2.68
2.33	2.22	2.62	1.61	1.50	1.74	2.86
-	-	-	-	-	-	-
-	-	-	-	-	-	-
-						
2.01	2.12	2.37	1.93	2.61	2.24	3.71
5.05	5.05	5.05	C 25	5.25	5.25	5.05
5.25	5.25	5.25	5.25	5.25	5.25	5.25
-	-	-	-	-	-	-
4.92	4.97	4.97	4.91	4.97	5.00	5.09
T.)2	т.) /	7.71	7.71	7.77	3.00	3.07
1.88	2.34	2.27	1.01	2.41	2.30	3.00
2.06	2.47	2.43	1.51	2.82	2.67	3.32
-	-	-	-	-	4.13	5.25
4.25	3.13	23.10	-	4.24	3.14	4.86
-	2.41	-	-	1.50	-	3.89
266.50	5.72	4.29	-	41.55	4.18	4.94
2.45	2.43	- 2.98	- 2.99	3.18	2.85	- 4.09
2.43	2.43 2.91	2.98 3.19	2.75	3.18	3.35	4.09 4.86
2.88	2.91	2.60	2.73		3.33 2.68	
2.34 22.71				2.82		4.28 7.57
∠∠. / I	5.60					
_	5.69	-	-	4,342.90	-	
2.63	5.69 - 2.74	3.08	- 2.68	4,342.90 - 3.24	- 2.93	- 4.48

-	-	-	-	-	-	-
2.21	1.96	2.36	1.52	1.44	1.56	3.00
2.07	1.72	1.61	-	-	6.00	-
1.85	1.58	1.67	1.29	1.64	2.02	2.67
2.14	1.82	2.41	1.32	1.22	1.58	-
2.27	1.82	2.55	1.31	1.29	1.76	2.85
1.90	1.95	2.11	1.69	1.80	1.90	2.88
2.39	2.42	2.74	1.55	1.74	1.75	2.64
2.30	2.19	2.58	1.57	1.47	1.70	2.82
-	-	-	-	-	-	-
-	-	-	-	-	-	-
 2.55	2.58	2.97	2.59	3.16	2.83	4.15
6.64	((2	4.16	C 49	6.04	(02	(70
6.64	6.63	4.16	6.48	6.94	6.03	6.78
-	-	-	-	-	-	-
 6.31	6.36	3.40	6.15	6.67	5.63	6.62
 0.51	0.30	3.40	0.13	0.07	3.03	0.02
 8.45	8.23	8.14	8.32	8.24	7.83	7.06
 0.15	0.25	0.11	0.52	0.2 !	7.05	7.00
7.82	7.50	7.47	7.59	7.30	7.09	6.71

oshire d/b/a Eversource Energy

Jan-21	Feb-21	Mar-21	Apr-21	May-21	Jun-21	Jul-21
IPPCO206	IPPCO206	IPPCO206	IPPCO206	IPPCO206	IPPCO206	IPPCO206
\$ 13,299	\$ 13,963	\$ 8,642	\$ 12,243	\$ 10,378	\$ 3,156	\$ 7,109
(19,390)	-	-	_	-	_	-
5,584	1,703	4,699	6,471	3,419	117	377
1,453	1,116	1,243	1,478	805	33	-
-	-	-	-	-	-	-
57,484	73,927	26,902	21,981	19,574	17,036	21,115
30,829	56,831	19,735	17,884	18,026	26,514	22,935
54,350	74,052	39,380	27,312	26,495	41,053	45,485
2,039	426	948	679	379	1	149
-	-	-	-	-	-	-
65,592	(0)	3,121	58,626	45,491	70,365	86,626
-	-	-	-	-	-	-
56	10	197	155	162	238	220
-	307	7	10	22	-	-
-	0	50	2	0	0	-
0	-	0	0	2	12	34
15	0	33	25	26	56	29
26	143	168	77	138	160	110
77	15	262	193	258	434	367
298	80	664	1,015	864	1,745	1,326
(9,848)	(8,416)	(7,714)	(7,005)	(4,384)	(1,335)	(8,732)
(6,670)	(6,192)	(5,185)	(4,821)	(3,223)	(1,179)	(7,255)
\$ 195,194	\$ 207,967	\$ 93,153	\$ 136,328	\$ 118,433	\$ 158,406	\$ 169,896
IPPWD006	IPPWD006	IPPWD006	IPPLW006	IPPLW006	IPPLW006	IPPLW006
\$ 282,460	\$ 286,028	\$ 424,066	\$ 325,085	\$ 253,912	\$ 215,459	\$ 173,016
ψ 202, 1 00	ψ 200,020 -	Ψ 424,000	ψ <i>323</i> ,003	Ψ 233,712	Ψ 213,437	φ 175,010
(1,364)	3,178	(12,778)	(16,481)	(13,259)	(5,406)	(5,512)
\$ 281,096	\$ 289,207	\$ 411,288	\$ 308,604	\$ 240,653	\$ 210,053	\$ 167,504
IPPWD006	IPPWD006	IPPWD006	IPPBB006	IPPBB006	IPPBB006	IPPBB006
\$ 1,601,154	\$ 2,812,627	\$ 1,494,887	\$ 805,375	\$ 1,129,791	\$ 1,732,473	\$ 1,833,439
\$ 2,077,444	\$ 3,309,800	\$ 1,999,327	\$ 1,250,308	\$ 1,488,877	\$ 2,100,932	\$ 2,170,839
, year	÷	+)===)===	+ ,	+ , ::,::	+) :: ;; :	, , , , , , , , , , , , , , , , , , ,
PPCO00006	PPCO00006	PPCO00006	PPCO00006	PPCO00006	PPCO00006	PPCO00006
\$ 2,013	\$ 2,013	\$ 2,013	\$ 2,013	\$ 2,013	\$ 1,352	\$ 1,352
-	-	-	-	-	-	-
-	-	-	-	-	-	-
180	180	180	180	180	37	37

	_		_		-		-		_		_		-
	9,740		9,740		9,740		9,740		9,740		7,586		7,586
	4,132		4,132		4,132		4,132		4,132		3,121		3,121
	2,177		2,177		2,177		2,177		2,177		4,047		4,047
	911		911		911		911		911		93		93
	911		911		911		911		911		93		93
	10,594		10,594		10,594		10,594		10,594		9,262		9,262
	-		-		-		-		-		-		-
	-		_		_		_		_		_		-
	_		-		_		_		_		_		_
	_		-		_		_		_		_		_
	_		_		_		_		_		_		_
	_		_		_		_		_		_		_
	_		_		_		_		_		_		_
	_		_		_		_		_		_		_
	-		-		-		-		-		-		-
	(1,552)		(1,560)		(1,528)		(1,530)		(1,541)		(401)		(401)
	(1,156)		(1,163)		(1,132)		(1,134)		(1,145)		(336)		(336)
	(-,)		(-,- ••)		(-,)		(-,)		(-,- :-)		(000)		(000)
\$	27,038	\$	27,023	\$	27,086	\$	27,083	\$	27,061	\$	24,761	\$	24,761
PPO	CWD006	PF	PCWD006	ΡI	PCWD006	P	PCLW006	P	PCLW006	ΡF	PCLW006	PF	CLW006
\$	39,878	\$	39,878	\$	39,878	\$	39,878	\$		\$	11,070	\$	11,070
•	_	,	-	•	_	,	_	•	-	•	-	•	_
	443		443		443		443		443		123		123
\$	40,322	\$	40,322	\$	40,322	\$	40,322	\$		\$	11,193	\$	11,193
	CWD006	_	PCWD006		PCWD006		PCBB006		PCBB006		PCBB006		PCBB006
\$	307,286	\$	307,286	\$	307,286	\$	307,286	\$		\$	307,286	\$	307,286
\$	374,645	\$	374,630	\$	374,693	\$	374,691	\$	374,669	\$	343,240	\$	343,240
	SD2006		XSD2006		XSD2006		XSD2006		NXSD2006		XSD2006		XSD2006
\$	(111)	\$	(66)	\$	(87)	\$	(169)	\$	(145)	\$	(31)	\$	(68)
	120		-		-		-		-		-		-
	(57)		(11)		(64)		(82)		(64)		(2)		(4)
	(12)		(5)		(15)		(20)		(12)		(0)		-
	(567)		(423)		(357)		(409)		(400)		(205)		(237)
	(225)		(269)		(194)		(252)		(258)		(253)		(235)
	(447)		(376)		(421)		(377)		(394)		(408)		(452)
	(18)		(2)		(12)		(9)		(7)		(0)		(1)
	-		-		-		-		-		-		_
	(604)		_		(58)		(800)		(701)		(709)		(879)
	-		_		-		-		-		-		-
	(0)		(0)		(4)		(3)		(3)		(3)		(2)
	(0)		(0)		(4)		(3)		(3)		(3)		(2)

	_		(5)		(0)		(0)		(0)		-		_
	-		(0)		(1)		(0)		(0)		-		-
	(0)		-		(0)		(0)		(0)		(0)		(0)
	(0)		-		(1)		(1)		(1)		(1)		(0)
	(0)		(1)		(3)		(1)		(2)		(2)		(1)
	(1)		(0)		(4)		(4)		(4)		(4)		(3)
	(4)		(1)		(14)		(18)		(16)		(18)		(13)
	-		-		-		-		-		-		-
	-		-		-		-		-		-		-
			(4.4.54)	_			(2.1.1)	_	(2.000)			_	<u> </u>
\$	(1,927)	\$	(1,161)	\$	(1,234)	\$	(2,144)	\$	(2,009)	\$	(1,637)	\$	(1,898)
\$	53,800	\$	(52.290)	\$	80,780	\$	61.500	\$	(45 690)	¢	41,040	\$	22.060
Ф	33,800	Ф	(52,380)	Ф	80,780	Ф	61,500 84	Ф	(45,680)	Ф	41,040	Ф	32,960
	-		(21,176)		-		04		(18,808)		-		-
\$	53,800	\$	(73,556)	\$	80,780	\$	61,584	\$	(64,488)	\$	41,040	\$	32,960
	URGD006		JRGD006		URGD006		URGD006		URGD006		URGD006	_	URGD006
	1,692,667	\$	127,626		1,894,738		1,761,891		2,394,696		1,612,709		1,767,391
Ψ	1,072,007	Ψ	127,020	Ψ	1,071,750	Ψ	1,701,001	Ψ	2,371,070	Ψ	1,012,707	Ψ	1,707,371
\$	1,744,540	\$	52,909	\$	1,974,284	\$	1,821,331	\$	2,328,200	\$	1,652,112	\$	1,798,454
\$	15,200	\$	15,909	\$	10,567	\$	14,087	\$	12,246	\$	4,477	\$	8,394
	(19,269)		-		-		-		-		-		-
	5,527		1,692		4,635		6,389		3,354		115		373
	1,621		1,291		1,408		1,639		973		69		37
	-		-		-		-		-		-		-
	66,657		83,244		36,285		31,312		28,914		24,417		28,464
	34,736		60,694		23,672		21,763		21,900		29,383		25,821
	56,081		75,853		41,136		29,112		28,278		44,693		49,081
	2,931		1,336		1,847		1,582		1,284		93		240
	-		-		-		-		-		-		-
	75,582		10,594		13,657		68,420		55,384		78,918		95,009
	-		-		-		-		-		-		-
	55		10		193		152		159		235		217
	-		302		7		10		22		-		-
	-		0		50		2		0		0		-
	0		-		0		0		1		12		34
	14		0		32		24		25		55		28
	26		142		166		76		135		158		109
	76		15		258		190		254		430		364
	294		79		650		996		848		1,727		1,312
	(11,400)		(9,976)		(9,242)		(8,534)		(5,925)		(1,737)		(9,133)

	(7,826)		(7,355)		(6,318)		(5,955)		(4,368)		(1,514)		(7,590)
\$	220,305	\$	233,829	\$	119,004	\$	161,267	\$	143,486	\$	181,531	\$	192,759
	· · · · · · · · · · · · · · · · · · ·		· · · · · · · · · · · · · · · · · · ·		· · · · · · · · · · · · · · · · · · ·		· · · · · · · · · · · · · · · · · · ·		· · · · · · · · · · · · · · · · · · ·		· · · · · · · · · · · · · · · · · · ·		· · · · · · · · · · · · · · · · · · ·
\$	376,138	\$	273,527	\$	544,725	\$	426,464	\$	248,111	\$	267,568	\$	217,045
	-		(21,176)		-		84		(18,808)		-		-
	(921)		3,621		(12,335)		(16,038)		(12,816)		(5,283)		(5,389)
\$	375,217	\$	255,972	\$	532,390	\$	410,510	\$	216,487	\$	262,286	\$	211,657
		_		_		_		_		_		_	
\$	3,601,107	\$	3,247,539	\$	3,696,910	\$	2,874,553	\$	3,831,773	\$	3,652,468	\$	3,908,117
\$	4,196,629	\$	3,737,340	\$	4,348,304	\$	3,446,329	\$	4,191,746	\$	4,096,285	\$	4,312,533
Ψ	1,120,022	Ψ	2,727,210	Ψ	1,5 10,5 0 1	Ψ	5,110,525	Ψ	1,121,710	Ψ	1,000,200	Ψ	1,512,555
I	PPCO206	I	PPCO206	I	PPCO206	Ι	PPCO206	I	PPCO206	Ι	PPCO206	I	PPCO206
	312,768		186,874		245,597		475,879		409,674		87,999		190,526
	(372,916)		-		-		-		-		-		-
	161,562		31,762		180,503		229,730		180,845		6,352		12,052
	34,070		14,450		41,328		54,936		34,307		1,238		-
	1,594,518		1,189,022		1,003,852		1,150,392		1,123,690		575,074		665,898
	631,548		755,596		545,930		709,046		726,904		711,505		661,132
	1,256,593		1,058,506		1,183,150		1,060,028		1,108,282		1,146,525		1,271,125
	51,565		5,594		34,600		24,050		18,380		108		3,769
	_		-		-		-		-		-		-
	1,698,614		2		163,051		2,248,320		1,971,249		1,993,486		2,472,629
	-		-		-		-		-		-		-
	1,016		264		9,950		8,576		9,112		8,498		6,462
	-		15,645		187		409		1,042		-		-
	-		37		1,732		122		88		1		-
	19		-		19		37		103		393		828
	523		8		1,996		1,523		1,880		2,085		739
	851		4,267		7,063		3,891		6,798		5,818		3,097
	2,310		1,196		12,086		10,129		12,562		12,380		9,768
	10,873		3,209		39,252		51,764		45,945		50,876		37,484
	-		-		-		-		-		-		-
	-		-		-		-		-		-		-
	5,383,914		3,266,432		3,470,296		6,028,832		5,650,861		4,602,338		5,335,509
	-,,- 1		- ,=,		-, V, 2 V		-,,- -		-,,		-,,		- , , ,-
I	PPWD006	I	PPWD006	I	PPWD006	I	PPLW006	I	PPLW006	I	PPLW006	I	PPLW006
	5,380,190		5,266,156		8,077,454		6,192,102		4,836,428		4,103,972		3,295,534
	-		-		-		-		-		-		-
	-		-		-		-		-		-		-
	5,380,190		5,266,156		8,077,454		6,192,102		4,836,428		4,103,972		3,295,534

50,236,830 45,368,694 46,670,400 36,203,046 49,701,564 47,173,050 50,412,738 61,000,934 53,901,282 58,218,150 48,423,980 60,188,853 55,879,360 59,043,781 IPPCO206 IPPCO206 IPPCO206 IPPCO206 IPPCO206 IPPCO206 313 187 246 476 410 88 191 (373) - - - - - - 162 32 181 230 181 6 12 34 14 41 55 34 1 - 1,595 1,189 1,004 1,150 1,124 575 666 632 756 546 709 727 712 661 1,257 1,059 1,183 1,060 1,108 1,147 1,271 52 6 35 24 18 0 4 - - - - - - - 1,699 <t< th=""></t<>
IPPCO206 IPPCO206
IPPCO206 IPPCO206
313 187 246 476 410 88 191 (373) - - - - - - 162 32 181 230 181 6 12 34 14 41 55 34 1 - 1,595 1,189 1,004 1,150 1,124 575 666 632 756 546 709 727 712 661 1,257 1,059 1,183 1,060 1,108 1,147 1,271 52 6 35 24 18 0 4 - - - - - - - -
313 187 246 476 410 88 191 (373) - - - - - - 162 32 181 230 181 6 12 34 14 41 55 34 1 - 1,595 1,189 1,004 1,150 1,124 575 666 632 756 546 709 727 712 661 1,257 1,059 1,183 1,060 1,108 1,147 1,271 52 6 35 24 18 0 4 - - - - - - - -
313 187 246 476 410 88 191 (373) - - - - - - 162 32 181 230 181 6 12 34 14 41 55 34 1 - 1,595 1,189 1,004 1,150 1,124 575 666 632 756 546 709 727 712 661 1,257 1,059 1,183 1,060 1,108 1,147 1,271 52 6 35 24 18 0 4 - - - - - - - -
(373) - - - - - - 162 32 181 230 181 6 12 34 14 41 55 34 1 - 1,595 1,189 1,004 1,150 1,124 575 666 632 756 546 709 727 712 661 1,257 1,059 1,183 1,060 1,108 1,147 1,271 52 6 35 24 18 0 4 - - - - - - -
162 32 181 230 181 6 12 34 14 41 55 34 1 - 1,595 1,189 1,004 1,150 1,124 575 666 632 756 546 709 727 712 661 1,257 1,059 1,183 1,060 1,108 1,147 1,271 52 6 35 24 18 0 4 - - - - - - -
1,595 1,189 1,004 1,150 1,124 575 666 632 756 546 709 727 712 661 1,257 1,059 1,183 1,060 1,108 1,147 1,271 52 6 35 24 18 0 4 - - - - - - -
632 756 546 709 727 712 661 1,257 1,059 1,183 1,060 1,108 1,147 1,271 52 6 35 24 18 0 4 - - - - - - -
632 756 546 709 727 712 661 1,257 1,059 1,183 1,060 1,108 1,147 1,271 52 6 35 24 18 0 4 - - - - - - -
1,257 1,059 1,183 1,060 1,108 1,147 1,271 52 6 35 24 18 0 4 - - - - - - - -
52 6 35 24 18 0 4
1,699 0 163 2,248 1,971 1,993 2,473
1,699 0 163 2,248 1,971 1,993 2,473
1 0 10 9 9 8 6
- 16 0 0 1
- 0 2 0 0 -
0 - 0 0 0 1
1 0 2 2 2 2 1
1 4 7 4 7 6 3
2 1 12 10 13 12 10
11 3 39 52 46 51 37
5,384 3,266 3,470 6,029 5,651 4,602 5,336
IPPWD006 IPPWD006 IPPWD006 IPPLW006 IPPLW006 IPPLW006 IPPLW006
5,380 5,266 8,077 6,192 4,836 4,104 3,296
5 2 2 2 2 2 2 2 2 2 2 2 2 2 2 2 2 2 2 2
5,380 5,266 8,077 6,192 4,836 4,104 3,296
<u>IPPWD006 IPPWD006 IPPWD006 IPPBB006 IP</u>
50,237 45,369 46,670 36,203 49,702 47,173 50,413
61,001 53,901 58,218 48,424 60,189 55,879 59,044
, 22,52 22,522 25,571
4.25 7.47 3.52 2.57 2.53 3.59 3.73

3.46	5.36	2.60	2.82	1.89	1.85	3.13
4.26	7.72	3.01	2.69	2.35	2.65	-
						_
- 2.61	-	-	- 1.01	- 1.74	-	2 17
3.61	6.22	2.68	1.91	1.74	2.96	3.17
4.88	7.52	3.61	2.52	2.48	3.73	3.47
4.33	7.00	3.33	2.58	2.39	3.58	3.58
3.95	7.62	2.74	2.82	2.06	0.69	3.95
-	-	-	-	-	-	-
3.86	(0.50)	1.91	2.61	2.31	3.53	3.50
_	-	_	_	-	_	_
5.47	3.73	1.98	1.81	1.78	2.80	3.40
-	1.96	3.70	2.45	2.11	-	-
_	0.49	2.90	1.85	0.40	2.00	_
2.11	-	1.63	1.08	1.49	3.10	4.14
2.78	5.88	1.66	1.63	1.38	2.69	3.86
3.11	3.36	2.38	1.98	2.03	2.75	3.55
3.34	1.28	2.17	1.91	2.06	3.51	3.76
2.74	2.50	1.69	1.96	1.88	3.43	3.54
-	-	-	-	-	-	-
-	-	-	-	-	-	-
3.63	6.37	2.68	2.26	2.10	3.44	3.18
•						_
5.25	5.43	5.25	5.25	5.25	5.25	5.25
3.23	-	-	-	-	-	-
5.22	5.49	5.09	4.98	4.98	5.12	5.08
3.22	3.49	3.09	4.90	4.90	3.12	3.08
2.10	(20	2.20	2.22	2.27	2.67	2.64
3.19	6.20	3.20	2.22	2.27	3.67	3.64
3.41	6.14	3.43	2.58	2.47	3.76	3.68
3.41	0.14	3.43	2.30	2.47	3.70	3.08
	0 = 4		• • •	• • •		
4.86	8.51	4.30	2.96	2.99	5.09	4.41
-	-	-	-	-	-	-
3.42	5.33	2.57	2.78	1.85	1.81	3.09
4.76	8.94	3.41	2.98	2.84	5.61	-
_	-	-	-	-	-	-
4.18	7.00	3.61	2.72	2.57	4.25	4.27
5.50	8.03	4.34	3.07	3.01	4.13	3.91
4.46	7.17	3.48	2.75	2.55	3.90	3.86
5.68	23.87	5.34	6.58	6.98	86.41	6.37
5.00	23.07	J.J- T			00.71	
1 15	520 600 50	0 20	2.04	- 2 01	2.06	2 9 1
4.45	529,699.50	8.38	3.04	2.81	3.96	3.84

-	-	-	-	-	-	-
5.43	3.69	1.94	1.77	1.74	2.76	3.36
-	1.93	3.66	2.42	2.08	-	-
-	0.46	2.86	1.82	0.36	2.00	-
2.05	-	1.58	1.05	1.45	3.06	4.11
2.74	5.88	1.62	1.59	1.35	2.65	3.83
3.07	3.32	2.35	1.95	1.99	2.71	3.52
3.30	1.25	2.13	1.87	2.02	3.47	3.72
2.70	2.47	1.66	1.92	1.85	3.39	3.50
-	-	-	-	-	-	-
-	-	-	-	-	-	-
4.09	7.16	3.43	2.67	2.54	3.94	3.61
6.99	5.19	6.74	6.89	5.13	6.52	6.59
-	-	-	-	-	-	-
-	-	-	-	-	-	
 6.97	4.86	6.59	6.63	4.48	6.39	6.42
 7.17	7.16	7.92	7.94	7.71	7.74	7.75
(00	6.02	7.47	7.12	(0 (7.22	7.20
6.88	6.93	7.47	7.12	6.96	7.33	7.30

Aug-21	Sep-21	Oct-21	Nov-21	Dec-21	Jan-22
IPPCO206	IPPCO20	6 IPPCO206	IPPCO206	IPPCO206	IPPCO206
\$ 1,964	\$ 2,82	24 \$ -	\$ (53)	9,105	\$ 44,078
-	-	-	-	-	-
2,978	7,93	6,12	1 10,161	13,426	9,505
0	76	55 31°	7 1,740	704	-
-	-	-	-	-	-
24,705	23,29	-	18,931	54,003	137,530
41,857	45,19	55,33	5 46,192	52,506	155,881
64,302	62,61	76,288	8 74,726	77,343	187,865
49	37	58:	5 313	2,879	7,352
-	-	-	-	-	-
98,925	114,08	36 145,804	103,986	49,079	3
-	-	-	-	-	-
205		159	9 89	12	117
2	-	-	-	-	-
-	-	-	6	5	1
0		_	1 0	-	-
43		15 2:		2	15
196				12	100
408	26	53 163	3 166	30	136
1,681	1,64	1,40	1,034	312	1,879
(10,157	(3,84	16) (11,512	2) (15,485)	(15,614)	(27,414)
(7,042	(5,89	90) (5,168	8) (10,227)	(10,981)	-
\$ 220,116	\$ 249,75	56 \$ 269,670	0 \$ 231,732	\$ 232,823	\$ 517,046
IPPLW006	IPPLW00	6 IPPLW000	6 IPPLW006	IPPLW006	IPPLW006
\$ 135,452	\$ 211,63	31 \$ 258,03	1 \$ 307,879	\$ 386,849	\$ 968,346
-	-	-	-	-	-
(953) (1,93	34) 2,85	1,812	4,298	10,759
\$ 134,499				\$ 391,148	\$ 979,105
IPPBB006	IPPBB00			IPPBB006	IPPBB006
\$ 2,381,146	\$ 2,285,57	77 \$ 625,229	9 \$ 1,611,274	\$ 2,504,556	\$ 5,308,575
\$ 2,735,760	\$ 2,745,03	30 \$ 1,155,78	1 \$ 2,152,697	\$ 3,128,527	\$ 6,804,726
DDCC00000	DDCC000	OC DROOM	(DDCCOAAA	DDCC00000	DDCC00000
			6 PPCO00006		PPCO00006
\$ 1,352	\$ 1,35	52 \$ 1,774	4 \$ 1,774	\$ 1,774	\$ 1,774
-	-	-	_	-	-
37	3	- 37 148	148	148	148

	-		-		-		-		-		-
	7,586		7,586		8,265		8,265		8,265		8,265
	3,121		3,121		3,080		3,080		3,080		3,080
	4,047		4,047		2,399		2,399		2,399		2,399
	93		93		797		797		797		797
	_		_		_		_		_		_
	9,262		9,262		9,262		9,262		9,262		9,262
	-		-		-		-		-		-,===
	_		_		_		_		_		_
	_		_		_		_		_		_
	_		_		_		_		_		_
	_		_		_		_		_		_
	_		_		_		_		_		_
	_		_		_		_		_		_
	-		-		-		-		-		-
	-		-		-		-		-		-
	-		-		-		-		-		-
	(401)		(401)		(1.460)		(1.460)		(1.420)		(1.202)
	(401)		(401)		(1,469)		(1,469)		(1,436)		(1,382)
	(336)		(336)		(941)		(941)		(941)		-
\$	24,761	\$	24,761	\$	23,315	\$	23,315	\$	23,347	\$	24,342
											_
PP	PCLW006	PP	CLW006	PP	PCLW006	PF	PCLW006	PP	CLW006	P	PCLW006
\$	11,070	\$	11,070	\$	34,323	\$	34,323	\$	34,323	\$	34,323
	-		-		-		-		-		-
	123		123		381		381		381		381
\$	11,193	\$	11,193	\$	34,704	\$	34,704	\$	34,704	\$	34,704
PI	PCBB006	PI	PCBB006	PI	PCBB006	Pl	PCBB006	Pl	PCBB006	F	PPCBB006
\$	307,286	\$	307,286	\$		-		-			
			307,200	Φ	307,286	\$	307,286	\$	317,093	\$	317,093
\$									·		
Ψ	343,240	\$	343,240	\$	307,286	\$ \$	307,286 365,305	\$ \$	317,093 375,144	\$	317,093
Ψ	343,240	\$							·		
			343,240	\$	365,305	\$	365,305	\$	375,144	\$	376,139
N.	XSD2006	N.	343,240 XSD2006	\$ N		\$ N.	365,305 XSD2006	\$ N	375,144 XSD2006	\$ N	376,139 NXSD2006
		N.	343,240	\$ N	365,305	\$	365,305	\$	375,144	\$ N	376,139
N.	XSD2006 (21) -	N.	343,240 XSD2006 (21)	\$ N	365,305 XSD2006	\$ N.	365,305 XSD2006 0	\$ N	375,144 XSD2006 (45)	\$ N	376,139 NXSD2006 (104)
N.	XSD2006	N.	343,240 XSD2006 (21) - (69)	\$ N	365,305 XSD2006 - - (38)	\$ N.	365,305 XSD2006 0 - (57)	\$ N	375,144 XSD2006 (45) - (88)	\$ N	376,139 NXSD2006
N.	XSD2006 (21) -	N.	343,240 XSD2006 (21)	\$ N	365,305 XSD2006	\$ N.	365,305 XSD2006 0	\$ N	375,144 XSD2006 (45)	\$ N	376,139 NXSD2006 (104)
N.	XSD2006 (21) - (30) - -	N.	343,240 XSD2006 (21) - (69) (6)	\$ N	365,305 XSD2006 - - (38)	\$ N.	365,305 XSD2006 0 - (57) (11)	\$ N	375,144 XSD2006 (45) - (88) (4)	\$ N	376,139 NXSD2006 (104) - (36) -
N.	(21) - (30) - - (185)	N.	343,240 XSD2006 (21) - (69) (6) - (204)	\$ N	365,305 XSD2006 - (38) (2) -	\$ N.	365,305 XSD2006 0 - (57) (11) - (121)	\$ N	375,144 XSD2006 (45) - (88) (4) - (377)	\$ N	376,139 NXSD2006 (104) - (36) - (386)
N.	XSD2006 (21) - (30) - (185) (291)	N.	343,240 XSD2006 (21) - (69) (6) - (204) (340)	\$ N	365,305 XSD2006 - (38) (2) - (348)	\$ N.	365,305 XSD2006 0 - (57) (11) - (121) (282)	\$ N	375,144 XSD2006 (45) - (88) (4) - (377) (318)	\$ N	376,139 NXSD2006 (104) - (36) - (386) (377)
N.	(21) - (30) - (185) (291) (463)	N.	343,240 XSD2006 (21) - (69) (6) - (204) (340) (477)	\$ N	365,305 XSD2006 - (38) (2) - (348) (483)	\$ N.	365,305 XSD2006 0 - (57) (11) - (121) (282) (451)	\$ N	375,144 XSD2006 (45) - (88) (4) - (377) (318) (461)	\$ N	376,139 NXSD2006 (104) - (36) - (386) (377) (457)
N.	XSD2006 (21) - (30) - (185) (291)	N.	343,240 XSD2006 (21) - (69) (6) - (204) (340)	\$ N	365,305 XSD2006 - (38) (2) - (348)	\$ N.	365,305 XSD2006 0 - (57) (11) - (121) (282)	\$ N	375,144 XSD2006 (45) - (88) (4) - (377) (318)	\$ N	376,139 NXSD2006 (104) - (36) - (386) (377)
N.	(21) - (30) - (185) (291) (463) (1) -	N.	343,240 XSD2006 (21) - (69) (6) - (204) (340) (477) (3) -	\$ N	365,305 XSD2006 - (38) (2) - (348) (483) (3) -	\$ N.	365,305 XSD2006 0 - (57) (11) - (121) (282) (451) (1) -	\$ N	375,144 XSD2006 (45) - (88) (4) - (377) (318) (461) (18)	\$ N	376,139 NXSD2006 (104) - (36) - (386) (377) (457) (19) -
N.	(21) - (30) - (185) (291) (463)	N.	343,240 XSD2006 (21) - (69) (6) - (204) (340) (477)	\$ N	365,305 XSD2006 - (38) (2) - (348) (483)	\$ N.	365,305 XSD2006 0 - (57) (11) - (121) (282) (451)	\$ N	375,144 XSD2006 (45) - (88) (4) - (377) (318) (461)	\$ N	376,139 NXSD2006 (104) - (36) - (386) (377) (457)
N.	(21) - (30) - (185) (291) (463) (1) - (771)	N.	343,240 XSD2006 (21) - (69) (6) - (204) (340) (477) (3) - (862) -	\$ N	365,305 XSD2006 - (38) (2) - (348) (483) (3) - (919) -	\$ N.	365,305 XSD2006 0 - (57) (11) - (121) (282) (451) (1) - (612) -	\$ N	375,144 XSD2006 (45) - (88) (4) - (377) (318) (461) (18) - (324)	\$ N	376,139 NXSD2006 (104) - (36) - (386) (377) (457) (19) - (0)
N.	(21) - (30) - (185) (291) (463) (1) -	N.	343,240 XSD2006 (21) - (69) (6) - (204) (340) (477) (3) -	\$ N	365,305 XSD2006 - (38) (2) - (348) (483) (3) -	\$ N.	365,305 XSD2006 0 - (57) (11) - (121) (282) (451) (1) -	\$ N	375,144 XSD2006 (45) - (88) (4) - (377) (318) (461) (18)	\$ N	376,139 NXSD2006 (104) - (36) - (386) (377) (457) (19) -

	(0)		_		_		_		_		_
	-		_		_		(0)		(0)		_
	_		(0)		(0)		-		-		_
	(0)		(0)		(0)		(0)		(0)		(0)
	(1)		(2)		(1)		(1)		(0)		(0)
	(3)		(3)		(1)		(1)		(0)		(0)
	(12)		(16)		(10)		(8)		(3)		(5)
	-		-		-		-		-		-
	-		-		-		-		-		-
\$	(1,780)	\$	(2,004)	\$	(1,808)	\$	(1,545)	\$	(1,639)	\$	(1,384)
	(-,, -,)	<u> </u>	(=,***)		(-,000)		(-,- :-)		(-,)	_	(-,)
\$	(49,860)	\$	40,310	\$	49,150	\$	9,100	\$	72,470	\$	71,980
	(15,132)		-		-		(9,908)		-		-
_	-		-		-	_	-		-		
\$	(64,992)	\$	40,310	\$		\$	(808)	\$	72,470	\$	71,980
	URGD006		JRGD006		URGD006		URGD006		JRGD006		SURGD006
\$	1,153,457	\$	1,195,095	\$	1,184,365	\$	1,491,590	\$	438,523	\$	(2,892,361)
\$	1,086,686	\$	1,233,401	\$	1,231,707	\$	1,489,236	\$	509,354	\$	(2,821,764)
Ψ	1,000,000	Ψ	1,200, 101	Ψ	1,201,707	Ψ	1, 109,200	Ψ	2 03 ,22 .	Ψ	(=,==1,, = 1)
		_		_		_		_		_	
\$	3,295	\$	4,156	\$	1,774	\$	1,721	\$	10,834	\$	45,748
\$	-	\$	-	\$	-	\$	-	\$	-	\$	-
\$	2,948	\$	7,863	\$	6,083	\$	- 10,104	\$	13,338	\$	9,469
\$	-	\$	-	\$	-	\$	-	\$	-	\$	-
\$	2,948 37	\$	7,863 796	\$	6,083 463	\$	10,104 1,877	\$	13,338 848	\$	9,469 148
\$	2,948	\$	7,863 796 - 30,673	\$	6,083 463 - 8,265	\$	- 10,104	\$	13,338 848 - 61,891	\$	9,469 148 - 145,408
\$	2,948 37 - 32,106 44,687	\$	7,863 796	\$	6,083 463	\$	10,104 1,877 - 27,075 48,990	\$	13,338 848	\$	9,469 148 - 145,408 158,583
\$	2,948 37 - 32,106	\$	7,863 796 - 30,673 47,976	\$	6,083 463 - 8,265 58,067	\$	10,104 1,877 - 27,075	\$	13,338 848 - 61,891 55,267	\$	9,469 148 - 145,408
\$	2,948 37 - 32,106 44,687 67,886	\$	7,863 796 - 30,673 47,976 66,186	\$	6,083 463 - 8,265 58,067 78,204	\$	10,104 1,877 - 27,075 48,990 76,674	\$	13,338 848 - 61,891 55,267 79,280	\$	9,469 148 - 145,408 158,583 189,807
\$	2,948 37 - 32,106 44,687 67,886	\$	7,863 796 - 30,673 47,976 66,186	\$	6,083 463 - 8,265 58,067 78,204	\$	10,104 1,877 - 27,075 48,990 76,674	\$	13,338 848 - 61,891 55,267 79,280	\$	9,469 148 - 145,408 158,583 189,807
\$	2,948 37 - 32,106 44,687 67,886 142 - 107,416	\$	7,863 796 - 30,673 47,976 66,186 466 - 122,486	\$	6,083 463 - 8,265 58,067 78,204 1,378 - 154,147	\$	10,104 1,877 - 27,075 48,990 76,674 1,108 - 112,636	\$	13,338 848 - 61,891 55,267 79,280 3,658 - 58,017	\$	9,469 148 - 145,408 158,583 189,807 8,130 - 9,265
\$	2,948 37 - 32,106 44,687 67,886 142 - 107,416 - 203	\$	7,863 796 - 30,673 47,976 66,186 466	\$	6,083 463 - 8,265 58,067 78,204 1,378	\$	10,104 1,877 - 27,075 48,990 76,674 1,108	\$	13,338 848 - 61,891 55,267 79,280 3,658	\$	9,469 148 - 145,408 158,583 189,807 8,130
\$	2,948 37 - 32,106 44,687 67,886 142 - 107,416	\$	7,863 796 - 30,673 47,976 66,186 466 - 122,486	\$	6,083 463 - 8,265 58,067 78,204 1,378 - 154,147	\$	10,104 1,877 - 27,075 48,990 76,674 1,108 - 112,636 - 88	\$	13,338 848 - 61,891 55,267 79,280 3,658 - 58,017 - 12	\$	9,469 148 - 145,408 158,583 189,807 8,130 - 9,265 - 117
\$	2,948 37 - 32,106 44,687 67,886 142 - 107,416 - 203 2	\$	7,863 796 - 30,673 47,976 66,186 466 - 122,486 - 237	\$	6,083 463 - 8,265 58,067 78,204 1,378 - 154,147 - 158 -	\$	10,104 1,877 - 27,075 48,990 76,674 1,108 - 112,636 - 88 -	\$	13,338 848 - 61,891 55,267 79,280 3,658 - 58,017	\$	9,469 148 - 145,408 158,583 189,807 8,130 - 9,265
\$	2,948 37 - 32,106 44,687 67,886 142 - 107,416 - 203 2	\$	7,863 796 - 30,673 47,976 66,186 466 - 122,486 - 237 - 8	\$	- 6,083 463 - 8,265 58,067 78,204 1,378 - 154,147 - 158 - 1	\$	10,104 1,877 - 27,075 48,990 76,674 1,108 - 112,636 - 88 -	\$	13,338 848 - 61,891 55,267 79,280 3,658 - 58,017 - 12 - 5	\$	9,469 148 - 145,408 158,583 189,807 8,130 - 9,265 - 117 -
\$	2,948 37 - 32,106 44,687 67,886 142 - 107,416 - 203 2 - 0 43	\$	7,863 796 - 30,673 47,976 66,186 466 - 122,486 - 237 - 8 44	\$	- 6,083 463 - 8,265 58,067 78,204 1,378 - 154,147 - 158 - 1 23	\$	10,104 1,877 - 27,075 48,990 76,674 1,108 - 112,636 - 88 - 6 0 32	\$	13,338 848 - 61,891 55,267 79,280 3,658 - 58,017 - 12 - 5	\$	9,469 148 - 145,408 158,583 189,807 8,130 - 9,265 - 117 - 1
\$	2,948 37 - 32,106 44,687 67,886 142 - 107,416 - 203 2 - 0 43 194	\$	7,863 796 - 30,673 47,976 66,186 466 - 122,486 - 237 - 8 44 207	\$	- 6,083 463 - 8,265 58,067 78,204 1,378 - 154,147 - 158 - 1 23 151	\$	10,104 1,877 - 27,075 48,990 76,674 1,108 - 112,636 - 88 - 6 0 32 120	\$	13,338 848 - 61,891 55,267 79,280 3,658 - 58,017 - 12 - 5	\$	9,469 148 - 145,408 158,583 189,807 8,130 - 9,265 - 117 - 1
\$	2,948 37 - 32,106 44,687 67,886 142 - 107,416 - 203 2 - 0 43 194 405	\$	7,863 796 - 30,673 47,976 66,186 466 - 122,486 - 237 - 8 44 207 260	\$	- 6,083 463 - 8,265 58,067 78,204 1,378 - 154,147 - 158 - 1 23 151 161	\$	10,104 1,877 - 27,075 48,990 76,674 1,108 - 112,636 - 88 - 6 0 32 120 165	\$	13,338 848 - 61,891 55,267 79,280 3,658 - 58,017 - 12 - 5 - 2 12 29	\$	9,469 148 - 145,408 158,583 189,807 8,130 - 9,265 - 117 - 1 - 15 99 135
\$	2,948 37 - 32,106 44,687 67,886 142 - 107,416 - 203 2 - 0 43 194	\$	7,863 796 - 30,673 47,976 66,186 466 - 122,486 - 237 - 8 44 207	\$	- 6,083 463 - 8,265 58,067 78,204 1,378 - 154,147 - 158 - 1 23 151	\$	10,104 1,877 - 27,075 48,990 76,674 1,108 - 112,636 - 88 - 6 0 32 120	\$	13,338 848 - 61,891 55,267 79,280 3,658 - 58,017 - 12 - 5	\$	9,469 148 - 145,408 158,583 189,807 8,130 - 9,265 - 117 - 1
\$	2,948 37 - 32,106 44,687 67,886 142 - 107,416 - 203 2 - 0 43 194 405	\$	7,863 796 - 30,673 47,976 66,186 466 - 122,486 - 237 - 8 44 207 260	\$	- 6,083 463 - 8,265 58,067 78,204 1,378 - 154,147 - 158 - 1 23 151 161	\$	10,104 1,877 - 27,075 48,990 76,674 1,108 - 112,636 - 88 - 6 0 32 120 165	\$	13,338 848 - 61,891 55,267 79,280 3,658 - 58,017 - 12 - 5 - 2 12 29	\$	9,469 148 - 145,408 158,583 189,807 8,130 - 9,265 - 117 - 1 - 15 99 135

	(7,378)		(6,226)		(6,109)		(11,168)		(11,921)		-
\$	243,097	\$	272,514	\$	291,177	\$	253,501	\$	254,531	\$	540,004
	· · · · · · · · · · · · · · · · · · ·				·		·		•		· · · · · · · · · · · · · · · · · · ·
.	0.6.668	Φ.	0.60.044	Φ.	244 504	_	2.54.202	_	100 610	Φ.	4.074.640
\$	96,662	\$	263,011	\$	341,504	\$	351,302	\$	493,642	\$	1,074,648
	(15,132) (830)		(1.911)		2 222		(9,908) 2,194		4,680		- 11,141
\$	80,700	\$	(1,811) 261,200	\$	3,232 344,736	\$	343,588	\$	498,322	\$	1,085,789
Ψ	00,700	Ψ	201,200	Ψ	344,730	Ψ	343,300	Ψ	470,322	Ψ	1,005,707
\$	3,841,889	\$	3,787,958	\$	2,116,880	\$	3,410,149	\$	3,260,172	\$	2,733,307
\$	4,165,686	\$	4,321,672	\$	2,752,793	\$	4,007,238	\$	4,013,025	\$	4,359,101
I	PPCO206	I	PPCO206	I	PPCO206	I	PPCO206	I	PPCO206	I	PPCO206
	58,473	_	58,861	_	-	_	(1,077)	_	125,900	_	287,911
	-		-		-		-		-		-
	83,373		193,644		107,660		158,995		247,807		99,364
	2		16,289		5,385		30,540		11,618		-
	520,238		572,684		-		339,746		1,060,944		1,072,122
	818,579		955,242		978,016		792,879		893,625		1,045,912
	1,301,759		1,340,994		1,357,911		1,267,576		1,297,536		1,266,985
	1,545		8,128		9,788		3,618		49,214		51,877
	-		-		-		-		-		-
	2,168,304		2,423,985		2,584,928		1,721,446		910,948		20
	- 5 202		- 6 790		2 920		1 022		274		929
	5,283 65		6,780		3,839		1,932		374		838
	03		-		-		91		118		4
	6		223		35		5		110		-
	1,034		1,268		624		748		73		109
	4,025		5,341		3,291		2,500		312		734
	8,511		7,033		3,809		3,547		698		993
	32,494		43,841		28,908		21,816		8,148		12,747
	32,474		43,041		20,700		21,010		0,140		12,747
	_		-		-		-		-		-
	-		-		-		-		-		-
	5,003,691		5,634,313		5,084,194		4,344,362		4,607,315		3,839,616
TI	PPLW006	T	PPLW006	T	PPLW006	T	PPLW006	T	PPLW006	T	PPLW006
1.1	2,580,032	1	4,031,067	1.	4,914,882	1.	5,864,370	1.	7,247,276	1.	7,196,769
	-,500,052		-				-		T T O		-
	_		_		_		_		_		_
	2,580,032		4,031,067		4,914,882		5,864,370		7,247,276		7,196,769
			· · · · · · · · · · · · · · · · · · ·		· · · · ·		<u> </u>		* * *		

IPPBB006	IPPBB006	IPPBB006	IPPBB006	IPPBB006	IPPBB006
49,485,528	48,730,482	25,335,582	43,442,258	47,821,818	39,866,532
		2.7.22.1.6.7.2			
57,069,251	58,395,862	35,334,658	53,650,990	59,676,409	50,902,917
IPPCO206	IPPCO206	IPPCO206	IPPCO206	IPPCO206	IPPCO206
58	59	-	(1)	126	288
-	-	-	-	-	-
83	194	108	159	248	99
0	16	5	31	12	-
520	570		2.10	1.061	1.072
520	573	-	340	1,061	1,072
819	955	978	793	894	1,046
1,302	1,341	1,358	1,268	1,298	1,267
2	8	10	4	49	52
-	-	-	-	-	-
2,168	2,424	2,585	1,721	911	0
-	-	-	-	-	-
5	7	4	2	0	1
0	-	-	-	-	-
-	-	-	0	0	0
0	0	0	0	-	-
1	1	1	1	0	0
4	5	3	3	0	1
9	7	4	4	1	1
32	44	29	22	8	13
-	-	-	-	-	-
-	-	-	-	-	-
	7.624	7.004	1 2 4 4	4.607	2.040
5,004	5,634	5,084	4,344	4,607	3,840
IPPLW006	IPPLW006	IPPLW006	IPPLW006	IPPLW006	IPPLW006
2,580	4,031	4,915	5,864	7,247	7,197
2,500	-	-	-	- 7,217	-
_	_	_	_	_	_
2,580	4,031	4,915	5,864	7,247	7,197
IPPBB006	IPPBB006	IPPBB006	IPPBB006	IPPBB006	IPPBB006
49,486	48,730	25,336	43,442	47,822	39,867
12,100	10,750	22,230	15,112	.,,022	57,001
57,069	58,396	35,335	53,651	59,676	50,903
3.36	4.80	-	-	7.23	15.31
	-	-	-	-	-
_					

3.5	7 4.10	5.69	6.39	5.42	9.57
4.50		5.89	5.70	6.06	7.51
					_
-	-	-	-	-	10.02
4.73		-	5.57	5.09	12.83
5.1		5.66	5.83	5.88	14.90
4.94		5.62	5.90	5.96	14.83
3.20	0 4.63	5.98	8.64	5.85	14.17
-	-	-	-	-	-
4.50	6 4.71	5.64	6.04	5.39	14.10
_	-	_	_	_	-
3.8	7 3.53	4.15	4.60	3.29	13.97
2.72		-	-	-	-
	_	_	6.77	4.55	17.25
3.50	0 3.50	2.94	3.80	-	-
4.19		3.71	4.36	2.75	13.84
4.80		4.64	4.83	3.74	13.57
4.80		4.27	4.69	4.25	13.65
5.1	7 3.75	4.85	4.74	3.83	14.74
-	-	-	-	-	-
_	-	-	-	-	-
4.40	0 4.43	5.30	5.33	5.05	13.47
					_
5.23	5 5.25	5.25	5.25	5.34	13.46
3.2.	3.23	3.23	3.23	3.34	13.40
_	_	_	_	_	_
<u> </u>	1 5.20	5.21	- 5.20	5.40	12.60
5.2	1 5.20	5.31	5.28	5.40	13.60
	1.60				12.22
4.8	1 4.69	2.47	3.71	5.24	13.32
4.79	9 4.70	3.27	4.01	5.24	13.37
					_
5.64	7.06	-	-	8.61	15.89
_	-	_	-	-	-
3.54	4.06	5.65	6.35	5.38	9.53
1,857.00		8.61	6.15	7.30	_
-,02,.00	-	-	-	-	_
6.1		_	7.97	5.83	13.56
		5.94			15.16
5.40			6.18	6.18	
5.2		5.76	6.05	6.11	14.98
9.10	5.74	14.08	30.62	7.43	15.67
-	-	-	-	-	-
4.9:	5.05	5.96	6.54	6.37	46,324.05

-	-	-	-	-	-
3.84	3.49	4.12	4.57	3.25	13.94
2.69	-	-	-	-	-
-	-	-	6.74	4.52	17.25
3.50	3.46	2.91	3.80	-	-
4.15	3.48	3.67	4.33	2.71	13.81
4.83	3.87	4.60	4.80	3.70	13.54
4.76	3.70	4.23	4.66	4.21	13.62
5.14	3.72	4.81	4.70	3.79	14.71
-	-	-	-	-	-
-	-	-	-	-	-
 4.86	4.84	5.73	5.84	5.52	14.06
3.75	6.52	6.95	5.99	6.81	14.93
-	-	-	-	-	-
 -	-	-	-	-	
 3.13	6.48	7.01	5.86	6.88	15.09
 7.76	7.77	8.36	7.85	6.82	6.86
7.30	7.40	7.79	7.47	6.72	8.56

	Feb-22		Mar-22		Apr-22		May-22		Total
II	PPCO206	I	PPCO206	I	PPCO206	I	PPCO206		_
\$	22,598	\$	12,848	\$	18,016	\$	14,191	\$	227,465
	-		-		-		-		123,636
	23,330		9,873		10,688		2,205		146,684
	52		-		-		-		16,236
	-		-		-		-		-
	67,240		63,518		64,244		106,224		1,092,099
	102,834		65,896		52,711		76,605		1,048,413
	89,313		_		25,744		90,677		1,430,488
	5,295		4,400		3,530		1,165		38,543
	_		_		_		_		20,112
	(282)		2,727		_		_		1,258,213
	-		_		_		_		-
	72		175		297		569		4,668
	_		_		_		_		2,381
	1		4		2		1		211
	_		_		23		44		314
	9		37		59		145		816
	83		252		270		559		3,599
	191		384		506		794		7,155
	387		1,394		2,008		3,769		29,385
	207		1,35		2,000		2,709		-
	(29,153)		(23,855)		(18,552)		(13,554)		(258,722)
	(2),133)		(23,033)		(10,332)		(13,551)		(93,120)
									(55,120)
\$	281,968	\$	137,655	\$	159,546	\$	283,393	\$	5,098,575
II	PPLW006	T	PPLW006	T	PPLW006	T	PPLW006		
\$	551,554	\$	497,776	\$	413,600	\$	262,310	\$	9,518,728
Φ	331,334	Φ	497,770	Φ	413,000	Φ	202,310	Φ	9,510,720
	5 007		- 5 521		4 5 06		2 000		(212 922)
\$	5,997 557,551	\$	5,531	\$	4,596 418,195	\$	2,909 265,219	\$	(213,823) 9,304,905
	PPBB006		PPBB006		PPBB006		PPBB006		9,304,903
\$	4,131,677	\$	2,776,086	\$	1,498,383	\$	3,577,911	\$	51,047,403
Ψ	4,131,077	φ	2,770,080	φ	1,470,303	φ	3,377,911	Ψ	31,047,403
\$	4,971,196	\$	3,417,047	\$	2,076,124	\$	4,126,524	\$	65,450,883
DI	2000000	D	DCC00000C	D	DCC0000C	D	DCC00000C		
	PCO00006		PCO00006		PCO00006		PCO00006	Φ	56 001
\$	1,774	\$	1,774	\$	1,774	\$	1,774	\$	56,894
	-		-		-		_		48,274
	1.40		1.40		1.40		1.40		4 000
	148		148		148		148		4,090

	-		-		-		-		16
	8,265		8,265		8,265		8,265		277,554
	3,080		3,080		3,080		3,080		112,319
	2,399		2,399		2,399		2,399		77,543
	797		797		797		797		19,778
	_		_		-		-		1,386
	9,262		9,262		9,262		9,262		308,572
	-		-		-		-		_
	_		-		-		-		-
	_		_		-		-		_
	_		_		-		-		-
	_		_		-		-		_
	_		_		-		-		-
	_		_		-		-		_
	_		_		-		-		-
	-		-		-		-		-
									-
	(1,443)		(1,355)		(1,328)		(1,328)		(38,081)
	-		-		-		-		(23,386)
\$	24,281	\$	24,369	\$	24,396	\$	24,396	\$	844,958
рр	CLW006	рp	CLW006	рр	CLW006	p	PCLW006		
\$	34,323	\$	34,323	\$	34,323	\$	34,323	\$	944,324
Ψ	JT,JZJ -	Ψ	J 1 ,J2J	Ψ	JT,JZJ -	Ψ	J 1 ,525	Ψ	744,524
	381		381		381		381		10,492
\$	34,704	\$	34,704	\$	34,704	\$	34,704	\$	954,816
	PCBB006		CBB006		PCBB006		PPCBB006	Ψ	<i>ye</i> .,ere
\$	317,093	\$	317,093	\$	317,093	\$	317,093	\$	8,862,259
	· · · · · · · · · · · · · · · · · · ·				· · · · · · · · · · · · · · · · · · ·				
\$	376,078	\$	376,166	\$	376,193	\$	376,193	\$	10,662,033
N	XSD2006	NΣ	XSD2006	N	XSD2006	N	NXSD2006		
\$	(76)	\$	(75)	\$	(113)	\$	(68)	\$	(1,610)
	_		-		-		-		(1,817)
	(71)		(60)		(69)		(10)		(1,228)
	(0)		-		- 1		-		(178)
	_		-		-		-		
	(270)		(0.00)		(525)		(622)		(10,246)
	(2/0)		(393)		(323)				
	(334)		(393)		(323) (323)		(371)		(7,490)
							· · · · · · · · · · · · · · · · · · ·		(7,490) (11,542)
	(334) (263)		(365)		(323) (146)		(371) (439)		(11,542)
	(334)				(323)		(371)		(11,542) (659)
	(334) (263)		(365) - (24) -		(323) (146)		(371) (439)		(11,542) (659) (403)
	(334) (263) (18)		(365)		(323) (146)		(371) (439)		(11,542) (659)
	(334) (263) (18)		(365) - (24) -		(323) (146)		(371) (439)		(11,542) (659) (403)

	- (0)	- (0)	- (0)	-	(44)
	(0)	(0)	(0)	(0)	(4)
	- (0)	- (0)	(0)	(0)	(5)
	(0)	(0)	(1)	(1)	(11)
	(1)	(2)	(2)	(4)	(42)
	(1)	(3)	(4)	(5)	(86)
	(4)	(11)	(18)	(24)	(333)
	-	-	-	-	-
Φ.	(1.02 <i>T</i>)	(0.50) Ф	(1.225)	φ (1.772)	Φ (40.540)
\$	(1,035) \$	(959) \$	(1,225)	\$ (1,552)	\$ (48,540)
\$	(25,750) \$	78,320 \$	73,670	\$ (69,170)	\$ 765,750
	(18,026)	-	-	(21,462)	(171,546)
Φ.	- (42.77()	- 70.220	- 72 (70	- (00 (22)	- - - 504 204
\$ DI	(43,776) \$	78,320 \$		\$ (90,632)	\$ 594,204
			URGD006	BURGD006 \$ 352,874	\$ 39,989,589
\$ (1,576,416) \$	822,341 \$	1,076,388	\$ 352,874	\$ 39,989,389
\$ (1,621,228) \$	899,702 \$	1,148,833	\$ 260,690	\$ 40,535,253
\$	24,295 \$	14,546 \$	19,677	\$ 15,897	\$ 282,749
	_	_	_	_	170,093
	23,259	9,813	10,619	2,195	145,456
	199	148	148	148	20,148
	_	_	_	_	16
	75,235	71 200			
		71,390	71,984	113,867	
	105,579	71,390 68,610	71,984 55,467	113,867 79,314	1,359,406
	105,579 91,449	68,610	55,467	79,314	1,359,406 1,153,241
	91,449	68,610 2,399	55,467 27,997	79,314 92,636	1,359,406 1,153,241 1,496,489
		68,610	55,467	79,314	1,359,406 1,153,241 1,496,489 57,663
	91,449 6,074	68,610 2,399 5,173	55,467 27,997 4,306	79,314 92,636 1,956	1,359,406 1,153,241 1,496,489 57,663 21,095
	91,449 6,074	68,610 2,399 5,173	55,467 27,997	79,314 92,636	1,359,406 1,153,241 1,496,489 57,663
	91,449 6,074	68,610 2,399 5,173	55,467 27,997 4,306	79,314 92,636 1,956	1,359,406 1,153,241 1,496,489 57,663 21,095
	91,449 6,074 - 8,982	68,610 2,399 5,173 - 11,964	55,467 27,997 4,306 - 9,262	79,314 92,636 1,956 - 9,262	1,359,406 1,153,241 1,496,489 57,663 21,095 1,554,003
	91,449 6,074 - 8,982	68,610 2,399 5,173 - 11,964	55,467 27,997 4,306 - 9,262	79,314 92,636 1,956 - 9,262	1,359,406 1,153,241 1,496,489 57,663 21,095 1,554,003
	91,449 6,074 - 8,982 - 71	68,610 2,399 5,173 - 11,964 - 173	55,467 27,997 4,306 - 9,262 - 294	79,314 92,636 1,956 - 9,262 - 565	1,359,406 1,153,241 1,496,489 57,663 21,095 1,554,003 - 4,605 2,337
	91,449 6,074 - 8,982 - 71	68,610 2,399 5,173 - 11,964 - 173	55,467 27,997 4,306 - 9,262 - 294 -	79,314 92,636 1,956 - 9,262 - 565 -	1,359,406 1,153,241 1,496,489 57,663 21,095 1,554,003 - 4,605 2,337 207
	91,449 6,074 - 8,982 - 71 - 1	68,610 2,399 5,173 - 11,964 - 173 - 4	55,467 27,997 4,306 - 9,262 - 294 - 2 23	79,314 92,636 1,956 - 9,262 - 565 - 1 44	1,359,406 1,153,241 1,496,489 57,663 21,095 1,554,003 - 4,605 2,337 207 310
	91,449 6,074 - 8,982 - 71 - 1	68,610 2,399 5,173 - 11,964 - 173 - 4 - 37	55,467 27,997 4,306 - 9,262 - 294 - 2 23 59	79,314 92,636 1,956 - 9,262 - 565 - 1 44 144	1,359,406 1,153,241 1,496,489 57,663 21,095 1,554,003 - 4,605 2,337 207 310 805
	91,449 6,074 - 8,982 - 71 - 1 - 8 82	68,610 2,399 5,173 - 11,964 - 173 - 4 - 37 251	55,467 27,997 4,306 - 9,262 - 294 - 2 23 59 268	79,314 92,636 1,956 - 9,262 - 565 - 1 44 144 555	1,359,406 1,153,241 1,496,489 57,663 21,095 1,554,003 - 4,605 2,337 207 310 805 3,558

- - - (116,507)

	-		-		-		-		(116,507)
\$	305,213	\$	161,064	\$	182,717	\$	306,237	\$	5,894,993
\$	560,127	\$	610,419	\$	521,592	\$	227,463	\$	11,228,802
	(18,026)		-		-		(21,462)		(171,546)
	6,379		5,912		4,977		3,291		(203,331)
\$	548,479	\$	616,331	\$	526,569	\$	209,291	\$	10,853,925
\$	2,872,354	\$	3,915,520	\$	2,891,864	\$	4,247,878	\$	99,899,251
								·	
\$	3,726,046	\$	4,692,915	\$	3,601,150	\$	4,763,407	\$	116,648,169
I	PPCO206	I	PPCO206	I	PPCO206	I	PPCO206		
	211,931		209,057		312,226		187,726		4,629,002
	-		-		-		-		5,622,158
	196,937		167,802		190,562		28,270		3,562,367
	1,225		-		-		-		524,953
					-		-		-
	749,122		1,089,430		1,456,434		1,724,890		31,720,300
	927,436		1,014,268		896,941		1,029,079		20,897,746
	729,001		-		404,281		1,219,252		34,172,816
	50,366		65,549		58,878		14,177		809,551
	-		-		-		-		1,180,665
	(7,585)		68,394		-		-		37,500,057
	-		-		-		-		-
	924		3,810		8,070		10,642		185,533
	-		-		-		-		135,860
	27		69		65		11		11,818
	-		-		620		798		13,720
	162		732		1,655		2,596		31,393
	1,540		5,354		6,385		9,826		121,617
	3,563		8,196		12,230		14,346		253,741
	9,657		30,019		51,312		65,965		972,291
	-		-		-		-		-
	-		-		-		-		-
	2,874,306		2,662,680		3,399,659		4,307,578		142,345,588
		T		Ţ	DDI WAAZ	10.1			
L	PPLW006	1	PPLW006		PPLW006		PPLW006		160 257 602
	6,523,009		7,831,956		7,281,492.0	-	3,824,951.0		162,357,602
	-		_		_		-		-
	6 522 000		7 921 056		7 201 402		2 924 051		162 257 602
	6,523,009		7,831,956		7,281,492		3,824,951		162,357,602

IPPBB006	IPPBB006	IPPBB006	IPPBB006	
41,785,662	49,659,504	32,962,548	50,322,426	518,652,976
51 192 077	60,154,140	43,643,699	58,454,955	922 256 166
51,182,977	00,134,140	43,043,099	38,434,933	823,356,166
IPPCO206	IPPCO206	IPPCO206	IPPCO206	
212	209	312	188	4,629
-	-	-	-	5,622
197	168	191	28	3,562
1	-	-	-	525
749	1,089	1,456	1,725	31,720
927	1,014	897	1,029	20,898
729	-	404	1,219	34,173
50	66	59	14	810
-	-	-	-	1,181
(8)	68	-	-	37,500
-	-	-	-	-
1	4	8	11	186
-	-	-	-	136
0	0	0	0	12
-	- 1	1	1 3	14
$0 \\ 2$	1 5	2 6	10	31 122
4	8	12	14	254
10	30	51	66	972
10	30			7 · -
-	-	-	-	-
-	-	-	-	-
2,874	2,663	3,400	4,308	142,346
2,071	2,003	3,100	1,500	112,510
IPPLW006	IPPLW006	IPPLW006	IPPLW006	
6,523	7,832	7,281	3,825	162,358
-	-	-	-	-
6,523	7,832	7,281	3,825	162,358
IPPBB006	IPPBB006	IPPBB006	IPPBB006	102,336
41,786	49,660	32,963	50,322	1,273,832
	,	,	,	, ,
51,183	60,154	43,644	58,455	1,578,535
10.66	6.15	5.77	7.56	4.91
-	-	-	-	2.20

11.85	5.88	5.61	7.80	4.12
4.22	-	-	-	3.09
				3.07
- 0.00	5 92	4.41	6 16	2.44
8.98	5.83	4.41	6.16	3.44
11.09	6.50	5.88	7.44	5.02
12.25	-	6.37	7.44	4.19
10.51	6.71	6.00	8.22	4.76
-	-	-	-	1.70
-	3.99	-	-	3.36
-	_	-	-	-
7.76	4.58	3.68	5.35	2.52
-	-	_	-	1.75
3.41	5.99	3.15	4.55	1.78
-	-	3.78	5.53	2.29
5.28	5.11	3.59	5.57	2.60
5.37	4.72	4.23	5.69	2.96
5.37	4.69	4.14	5.54	2.82
4.01	4.64	3.91	5.71	3.02
-	-	-	-	-
-	_	-	-	_
 9.81	5.17	4.69	6.58	3.58
 7.01	J.17		0.00	2.20
9 16	6.26	5 60	6.96	5 06
8.46	6.36	5.68	6.86	5.86
-	-	-	-	-
 -	-	<u>-</u>	-	-
8.55	6.43	5.74	6.93	5.73
 9.89	5.59	4.55	7.11	9.84
9.71	5.68	4.76	7.06	7.95
11.46	6.96	6.30	8.47	6.11
11.40	-	-	0.47	3.03
11 01			7.76	
11.81	5.85	5.57	7.76	4.08
16.28	-	-	-	3.84
-	-	-	-	
10.04	6.55	4.94	6.60	4.29
11.38	6.76	6.18	7.71	5.52
12.54	-	6.93	7.60	4.38
12.06	7.89	7.31	13.80	7.12
	,	7.51		
-	-	-	-	
-	- 17.49	-	-	1.79 4.14

-	-	-	-	_
7.73	4.55	3.65	5.31	2.48
-	-	-	-	1.72
3.37	5.96	3.12	4.55	1.75
-	-	3.75	5.49	2.26
5.24	5.08	3.55	5.53	2.56
5.34	4.68	4.20	5.65	2.93
5.34	4.65	4.11	5.50	2.79
3.97	4.61	3.88	5.68	2.99
-	-	-	-	-
-	-	-	-	-
 10.62	6.05	5.37	7.11	4.14
8.59	7.79	7.16	5.95	6.92
-	-	-	-	-
 -	-	-	-	-
8.41	7.87	7.23	5.47	6.69
 				10.25
 6.87	7.88	8.77	8.44	19.26
7.20	7.00	0.25	0.15	1417
7.28	7.80	8.25	8.15	14.17

1 Part 1 - Rate Reduction Bonds (February 2022 to January 2023) 2 Part 2 - Ongoing SCRC Costs (February 2022 to January 2023) 3 January 31, 2022 SCRC under/(over) Recovery 4 **Total SCRC Cost** 5 Forecasted Retail MWh Sales (February 2022 to January 2023) 6 Average SCRC Rates - cents/kWh 7 Ch. 340 Adder Rate - cents per kWh 8 Proposed SCRC Rate Including Ch. 340 Adder - cents per kWh 9 RGGI Refund Rate - cents per kWh 10 Proposed SCRC Rate Including RGGI Refund - cents per kWh 11 Environmental Remediation Adder Rate - cents per kWh 12 Proposed SCRC Rate Including Environmental Remediation Adder - cents p 13 Net Metering Adder Rate - cents per kWh

Proposed SCRC Rate Including Net Metering Adder - cents per kWh

Description

Line

14

PUBLIC SERVICE COMPANY OF NEW HAMPSHIRE D/B. FEBRUARY 1, 2022 STRANDED COST RECOVERY C FORECAST FOR THE PERIOD ENDING JAN (\$ in 000's)

	Total Stranded Cost	Rate R @ 48.75% Stranded Cost	Allocat Rate G @ 25.00% Stranded Cost		
\$	61,796	\$ 30,747	\$	15,223	
	(8,006)	(3,903)		(2,001)	
	(9,061)	(4,417)		(2,265)	
\$	44,729	\$ 22,427	\$	10,957	
	7,610,653	3,255,682		1,620,378	
		0.689		0.676	
		(0.062)		(0.062)	
		0.627		0.614	
		(0.335)		(0.335)	
		0.292		0.279	
		0.044		0.044	
er kV	Vh	0.336		0.323	
		0.117		0.117	
		0.453		0.440	

/A EVERSOURCE ENERGY HARGE RATE SETTING UARY 31, 2023

tion Per Docket No. DE 14-238

 Rate GV @ 20.00% Stranded Cost	Rate LG @ 5.75% Stranded Cost	Rate OL @ 0.50% Stranded Cost		
\$ 12,102 \$	3,402 \$	321		
(1,601)	(460)	(40)		
(1,812)	(521)	(45)		
\$ 8,689 \$	2,421 \$	236		
1,566,314	1,142,423	25,856		
0.555	0.212	0.913		
(0.062)	(0.062)	(0.062)		
0.493	0.150	0.851		
(0.335)	(0.335)	(0.335)		
0.158	(0.185)	0.516		
0.044	0.044	0.044		
0.202	(0.141)	0.560		
0.117	0.117	0.117		
0.319	(0.024)	0.677		

Docket No. DE 21-117 Dated: 01/10/2022 Attachment ELM-1 Page 1 of 7

Attachment/Source

ELM-1, Page 3

ELM-1, Page 2, Line 2 * Allocation percentage

ELM-2, Page 1, Line 6 * Allocation percentage

Line 1 + Line 2 + Line 3

Company forecast

(Line 4 / Line 5) * 100

ELM-5, Page 1, Line 6

Line 6 + Line 7

ELM-3, Page 1, Line 6

Line 8 + Line 9

ELM-7, Page 1, Line 6

Line 10 + Line 11

ELM-9, Page 1, Line 6

Line 12 + Line 13

Line	Description	Estimate Feb-22
1	SCRC Part 1 Costs	\$ 4,983
2	SCRC Part 2 Costs	(2,656)
3	01/31/2022 SCRC Under/(Over) Recovery	 (9,061)
4	Total SCRC Cost	\$ (6,734)
5	Total SCRC Revenues	 3,638
6	Total SCRC under/(over) Recovery	\$ (10,372)
7	Retail MWh Sales	619,041

8 Amounts shown above may not add due to rounding.

PUBLIC SERVICE COMPANY OF NEW HAMPSHIRE D/B/A EVERS FEBRUARY 1, 2022 STRANDED COST RECOVERY CHARGE R FORECAST FOR THE PERIOD ENDING JANUARY 31, (\$ in 000's)

Estimate Mar-22		Estimate Apr-22		Estimate May-22		Estimate Jun-22		Estimate Jul-22		Estimate Aug-22	
\$ 5,127	\$	5,182	\$	4,549	\$	4,585	\$	5,115	\$	6,058	
(3,260)		145		(2,275)		(2,354)		4,616		(2,579)	
 _		_		_		_		_			
\$ 1,866	\$	5,328	\$	2,274	\$	2,232	\$	9,732	\$	3,480	
 3,683		3,299		3,338		3,705		4,275		4,179	
\$ (1,816)	\$	2,029	\$	(1,064)	\$	(1,474)	\$	5,456	\$	(699)	
626,592		561,277		567,924		630,466		727,439		711,014	

OURCE ENERGY LATE SETTING 2023

 Estimate Sep-22	Estimate Oct-22	Estimate Nov-22			Estimate Dec-22	Estimate Jan-23		
\$ 5,881	\$ 4,902	\$	4,811	\$	4,883	\$	5,719	
(2,297)	4,257		(2,430)		(2,707)		3,533	
 -	_		-		_			
\$ 3,584	\$ 9,159	\$	2,381	\$	2,176	\$	9,252	
 3,551	3,503		3,502		4,015		4,041	
\$ 33	\$ 5,656	\$	(1,121)	\$	(1,839)	\$	5,211	
604,181	596,091		595,874		683,171		687,585	

Docket No. DE 21-117 Dated: 01/10/2022 Attachment ELM-1 Page 2 of 7

12 Month Total	Attachment/Source
\$ 61,796	ELM-1, Pg 3
(8,006)	ELM-1, Pg 5
(9,061)	ELM-2, Pg 1
\$ 44,729	Line 1 + Line 2 + Line 3
44,729	Company forecast
\$ 0	Line 4 - Line 5
7,610,653	Company forecast

Line	SCRC Part 2 (Ongoing Costs) Description	Estimate Feb-22	Estimate Mar-22	Estimate Apr-22
	Ongoing Costs			
1	Non-Wood IPP Ongoing costs:			
2	IPP Cost - Energy	879	646	431
3	less: IPP at Market - Energy	921	673	450
4	IPP Cost - Energy (net)	(42)	(27)	(19)
5	IPP Cost - Capacity	43	43	43
6	less: IPP at Market - Capacity	46	46	46
7	IPP Cost - Capacity (net)	(2)	(2)	(2)
8	IPP Cost - Energy + Capacity	923	689	474
9	<u>less:</u> IPP at Market - Energy + Capacity	967	718	496
10	Above/(Below) Market IPP - Energy + Capacity	(44)	(29)	(21)
11	Burgess Above/(Below) Market Cost	14	14	2,445
12	Lempster Above/(Below) Market Cost	(97)	(70)	88
13	Energy Service REC Revenues Transfer	(1,166)	(1,136)	(976)
14	REC Sales Proceeds/RPS True Up	(214)	(250)	(234)
15	ISO-NE/Other Costs	2	2	2
16	Residual Generation O&M	(615)	(615)	(615)
17	NEIL credits	-	(633)	-
18	Excess Deferred Income Taxes (EDIT)	(490)	(490)	(490)
19	Generation Divestiture Costs not Securitized	-	-	-

Ongoing Costs - Return

- 21 Return on Yankee Decommissioning
- 22 Obligations, net of deferred taxes

(2) (2)

23 Return on SCRC deferred balance

(43) (51) (50)

24 Total Part 2 Return

\$ (45) \$ (54) \$ (53)

25 Total Part 2 Ongoing Costs and Return

- \$ (2,656) \$ (3,260) \$ 145
- Amounts shown above may not add due to rounding.

TCE COMPANY OF NEW HAMPSHIRE D/B/A EVERSOURCE ENERGY Y 1, 2022 STRANDED COST RECOVERY CHARGE RATE SETTING ORECAST FOR THE PERIOD ENDING JANUARY 31, 2023 (\$ in 000's)

Estimate May-22	Estimate Jun-22	Estimate Jul-22	Estimate Aug-22	Estimate Sep-22	Estimate Oct-22	Estimate Nov-22	Estimate Dec-22	Estimate Jan-23
313	245	230	192	150	186	361	591	597
326	256	241	200	157	194	377	615	613
(14)	(11)	(10)	(8)	(7)	(9)	(16)	(25)	(17)
43	26	26	26	26	35	35	35	27
46	27	27	27	27	37	37	37	28
(2)	(1)	(1)	(1)	(1)	(2)	(2)	(2)	(1)
356	271	256	218	176	221	396	626	623
372	283	268	227	184	231	414	652	641
(16)	(12)	(11)	(9)	(8)	(10)	(18)	(26)	(17)
14	69	7,228	69	69	6,515	69	78	6,085
66	40	91	8	49	129	(30)	(42)	(11)
(975)	(1,107)	(1,375)	(1,343)	(1,071)	(1,026)	(1,102)	(1,354)	(1,214)
(211)	(183)	(168)	(168)	(198)	(228)	(239)	(245)	(200)
2	2	2	2	2	2	2	2	2
(615)	(615)	(615)	(615)	(615)	(615)	(615)	(615)	(615)
-	-	-	-	-	-	-	-	-
(490)	(490)	(490)	(490)	(490)	(490)	(490)	(490)	(490)
-	-	-	-	-	-	-	-	-

(2)	(2)	(2)	(2)	(2)	(2)		(2)	(2)	(2)
 (48)	(54)	(43)	(30)	(32)	(16)		(4)	(12)	(3)
\$ (50)	\$ (56)	\$ (45)	\$ (33)	\$ (34)	\$ (19)	\$	(7)	\$ (14)	\$ (5)
\$ (2,275)	\$ (2,354)	\$ 4,616	\$ (2,579)	\$ (2,297)	\$ 4,257	\$ ((2,430)	\$ (2,707)	\$ 3,533

Docket No. DE 21-117 Dated: 01/10/2022 Attachment ELM-1 Page 5 of 7

12 Month

Total

Attachment/Source

4,820	Company forecast
5,024	Company forecast
(205)	Line 2 - Line 3
410	Company forecast
429	Company forecast
(19)	Line 5 - Line 6
, ,	
5,229	Line 2 + Line 5
5,453	Line 3 + Line 6
(224)	Line 8 - Line 9
,	
22,669	ELM-1, Page 6, Line 19
,	, 8 - ,
221	ELM-1, Page 6, Line 31
	22.11 1, 1 0.80 0, 2.110 0 1
(13 844)	ELM-1, Page 6, Line 36
(13,011)	ELM 1, 1 age 0, Eme 30
(2.538)	ELM-1, Page 6, Line 37 + Line 38
(2,330)	ELIVI-1, 1 age 0, Line 37 Line 30
25	Company forecast
23	Company forceast
(7.382)	Company forecast
(7,302)	Company forceast
(622)	Company forecast
(033)	Company forecast
(F 005)	Commonwerformer
(5,885)	Company forecast

- DE 20-005 Settlement recovery completed 1/31/22

(28) Company forecast

(387) ELM-1, Page 7, Line 10

\$ (415) Line 22 + Line 23

\$ (8,006) Line 20 + Line 25

Line	Description	Actual Feb-21	Actual Mar-21
1	SCRC Part 1 Costs	\$ 6,867	\$ 5,126
2	SCRC Part 2 Costs	(1,779)	(3,526)
3	01/31/2021 SCRC Under/(Over) Recovery	 (2,982)	<u>-</u>
4	Total SCRC Cost	\$ 2,106	\$ 1,600
5	Total SCRC Part 1 and Part 2 Revenues	 5,371	6,971
6	Total SCRC under/(over) Recovery	\$ (3,266)	\$ (5,371)
7	Retail MWh Sales	634,898	635,109

⁸ Amounts shown above may not add due to rounding.

PUBLIC SERVICE COMPANY OF NEW HAMPSHIRE D/B/A EVE FEBRUARY 1, 2022 STRANDED COST RECOVERY CHARGE FORECAST FOR THE PERIOD ENDING JANUARY: (\$ in 000's)

Actual Apr-21		Actual May-21		Actual Jun-21			Actual Jul-21	Actual Aug-21	Actual Sep-21		
\$	4,658	\$	4,287	\$	4,043	\$	4,499	\$ 5,054	\$	5,039	
	1,607		(1,803)		(2,005)		(2,531)	3,807		(1,399)	
	-		-		-		_	-			
\$	6,264	\$	2,484	\$	2,038	\$	1,968	\$ 8,861	\$	3,640	
	6,191		5,317		7,025		6,890	5,837		1,632	
\$	73	\$	(2,833)	\$	(4,988)	\$	(4,922)	\$ 3,024	\$	2,008	
	555,214		584,760		713,164		698,525	783,327		614,904	

RSOURCE ENERGY RATE SETTING 31, 2022

Actual Oct-21	Actual Nov-21	Estimate Dec-21	Estimate Jan-22	12 Month Total		
\$ 4,931	\$ 3,843	\$ 4,013	\$ 4,691	\$ 57,051		
5,479	(1,213)	(1,485)	2,465	(2,383)		
-	-	-	-	(2,982)		
\$ 10,410	\$ 2,630	\$ 2,528	\$ 7,157	\$ 51,685		
3,825	3,496	4,009	4,181	60,746		
\$ 6,585	\$ (866)	\$ (1,482)	\$ 2,975	\$ (9,061)		
594,923	603,676	664,259	689,967	7,772,726		

Docket No. DE 21-117 Dated: 01/10/2022 Attachment ELM-2 Page 2 of 7

Attachment/Source

ELM-2, Pg 3

ELM-2, Pg 5

DE 21-117 6/17/2021 Filing, ELM-1, Pg 2 revised

Line 1 + Line 2 + Line 3

Company actuals/forecast

Line 4 - Line 5

Company actuals/forecast

		Balance	Actual
Line	Description	1/31/2021**	Feb-21
1	Part 1 Costs - Rate Recovery Bonds		6,867
2	Part 2 Costs + Yankee Obligations Return		(1,767)
3	Total Part 1 + Part 2 SCRC Costs		5,100
4	Net SCRC Revenue (Part 1 and Part 2 only)		5,371
5	Monthly (Over)/Under Recovery	_	(271)
6	Beginning Monthly Balance		(2,023)
7	Ending Monthly Balance	(2,023)	(2,295)
8	Average Monthly Balance		(2,159)
9	Stipulated Rate of Return %		0.5588%
10	Monthly Carrying Charge	(992)	(12)
11	(Over)/Under Recovery plus Carrying Charge	(3,016)	(2,307)

^{12 *}Stipulated Rate from DE 14-238 (ROE 8% after tax, equity ratio of 40%, weighted cost of PSNH's no

^{13 ** 1/31/21} Balance from DE 21-117 6/17/21 filing (Revised)

PUBLIC SERVICE COMPANY OF NEW HAMPSHIRE I FEBRUARY 1, 2022 STRANDED COST RECOVERY FORECAST FOR THE PERIOD ENDING J (\$ in 000's)

Actual Mar-21	Actual Apr-21	Actual May-21	Actual Jun-21	Actual Jul-21	Actual Aug-21
5,126	4,658	4,287	4,043	4,499	5,054
(3,498)	1,649	(1,753)	(1,933)	(2,436)	3,906
1,628	6,307	2,534	2,109	2,063	8,961
6,971	6,191	5,317	7,025	6,890	5,837
(5,343)	116	(2,783)	(4,916)	(4,827)	3,124
(2,295)	(7,637)	(7,522)	(10,305)	(15,221)	(20,048)
(7,637)	(7,522)	(10,305)	(15,221)	(20,048)	(16,924)
(4,966)	(7,579)	(8,913)	(12,763)	(17,634)	(18,486)
0.5588%	0.5624%	0.5624%	0.5624%	0.5397%	0.5397%
(28)	(43)	(50)	(72)	(95)	(100)
(E. C.C.)	(5.5.6.1)	(10.055)	(15,000)	(20.1.46)	(15.00.1)
(7,665)	(7,564)	(10,355)	(15,293)	(20,143)	(17,024)

on-securitized long-term debt)

D/B/A EVERSOURCE ENERGY CHARGE RATE SETTING ANUARY 31, 2022

Actual Sep-21	Actual Oct-21	Actual Nov-21	Estimate Dec-21	Estimate Jan-22	12 Month Total
 5,039	4,931	3,843	4,013	4,691	57,051
(1,314)	5,541	(1,167)	(1,433)	2,513	(1,691)
3,725	10,472	2,676	2,580	7,204	55,360
1,632	3,825	3,496	4,009	4,181	60,746
2,094	6,647	(820)	(1,430)	3,023	(5,386)
(16,924)	(14,830)	(8,183)	(9,003)	(10,432)	
(14,830)	(8,183)	(9,003)	(10,432)	(7,409)	(7,409)
(15,877)	(11,507)	(8,593)	(9,718)	(8,921)	
0.5397%	0.5354%	0.5354%	0.5354%	0.5354%	
(86)	(62)	(46)	(52)	(48)	(1,684)
(14,916)	(8,245)	(9,049)	(10,484)	(7,457)	(9,094)

Docket No. DE 21-117

Dated: 01/10/2022

Attachment ELM-2

Page 7 of 7

Attachment/Source

ELM-2, Page 2 ELM-2, Page 5, Line 21+23 Line 1 + Line 2

ELM-2, Page 2

Line 3 - Line 4

Prev Mo Line 7 Line 5 + Line 6

(Line 6 + Line 7) / 2 Stipulated Rate* Line 8 x Line 9

Line 7 + Line 10

RGGI Refund

Auction Results

- 1 RGGI Auction Number
- 2 Allowances Sold (in 000's)
- 3 Clearing Price
- 4 Total RGGI Proceeds

RGGI Proceeds Allocation to Eversource

- 5 RGGI Auction Number
- 6 All Core EE Programs (First \$1 of RGGI Proceeds)
- 7 All Utilities (Remaining)
- 8 Eversource Non-Core Program Share 1
- 9 Total RGGI Refund Amount to Customers
- 10 Monthly RGGI Refund Amount (Over)/Under
- 11 Beginning Monthly Balance
- 12 Ending Monthly Balance
- 13 Average Monthly Balance
- 14 Carrying Charge (Prime Rate)
- 15 Monthly Carrying Charge
- 16 RGGI Refund Amount (Over)/Under plus Carrying Charge
- 17 RGGI auction results link:

- 18 (1) For estimating Non-Core RGGI proceeds allocated to Eversource, the most rece
- 19 Eversource Share of RGGI Proceeds

PUBLIC SERVICE COMPANY OF NEW HAN FEBRUARY 1, 2022 RGGI RI FORECAST FOR THE PERIOD (\$ in 00

Balance 1/31/22	Estimate Feb-22		Estimate Mar-22		Estimate Apr-22		Estimate May-22		Estimate Jun-22	
-				55						56
		-		865		-		-		865
	<u>\$</u> \$		\$	9.47	\$		<u>\$</u> \$		\$	9.47
	\$	-	\$	8,193	\$	-	\$	-	\$	8,193
						55				
•	\$	-	\$	-	\$	(865) (7,327)	\$	-	\$	-
						(5,268)				
	\$	(2,074)	\$	(2,099)	\$	(1,880)	\$	(1,903)	\$	(2,112)
	\$	2,074	\$	2,099	\$	(3,388)	\$	1,903	\$	2,112
	\$	(4,406)	\$	(2,333)	\$	(234)	\$	(3,622)	\$	(1,719)
\$ (4,406)	\$	(2,333)	\$	(234)	\$	(3,622)	\$	(1,719)	\$	393
	\$	(3,370) 0.2708%	\$	(1,283) 0.2708%	\$	(1,928) 0.2708%	\$	(2,670) 0.2708%	\$	(663) 0.2708%
\$ (32)	\$	(9)	\$	(3)	\$	(5)	\$	(7)	\$	(2)

(4,439)

ent auction rebate allocation percentage to Eversource is used - Auction No. 54 (December 202 71.90%

1PSHIRE D/B/A EVERSOURCE ENERGY EFUND RATE SETTING ENDING JANUARY 31, 2023 0's)

Estimate Jul-22		Estimate Aug-22			Estimate Sep-22]	Estimate Oct-22	Estimate Nov-22	Estimate Dec-22
					57				58
	-		-		865		-	-	865
\$	-	\$	-	\$	9.47	\$	-	\$ -	\$ 9.47
<u>\$</u>	-	\$	-	<u>\$</u> \$	8,193	\$	-	\$ -	\$ 8,193
	56						57		
\$	(865) (7,327)	\$	-	\$	-	\$	(865) (7,327)	\$ - -	\$ -
	(5,268)			_			(5,268)	 	
\$	(2,437)	\$	(2,382)	\$	(2,024)	\$	(1,997)	\$ (1,996)	\$ (2,289)
\$	(2,831)	\$	2,382	\$	2,024	\$	(3,271)	\$ 1,996	\$ 2,289
\$	393	\$	(2,438)	\$	(56)	\$	1,968	\$ (1,304)	\$ 692
\$	(2,438)	\$	(56)	\$	1,968	\$	(1,304)	\$ 692	\$ 2,981
\$	(1,023) 0.2708%	\$	(1,247) 0.2708%	\$	956 0.2708%	\$	332 0.2708%	\$ (306) 0.2708%	\$ 1,837 0.2708%
\$	(3)	\$	(3)	\$	3	\$	1	\$ (1)	\$ 5

		Total	Attachment/Source
¢	-	3,461	RGGI auction forecast based on average of ELM-4, Page 2 quarterly auction results RGGI auction forecast based on average of ELM-4, Page 2 quarterly auction results
\$ \$	<u> </u>	\$ 32,771	Line 2 * Line 3
	58		
\$	(865)	\$ (3,461)	- Line 2
	(7,327)	(29,309)	- Line 4 - Line 6
	(5,268)	 (21,073)	Line 7 * 71.90% (1)
\$	(2,303)	\$ (25,496)	Company Actuals/Forecast
\$	(2,965)	\$ 4,423	Line 8 - Line 9
\$	2,981		Previous Month Line 12
\$	16	16	Line 10 + Line 11
\$	1,499		(Line 11 + Line 12) / 2
0	.2708%		Prime Rate
\$	4	(53)	Line 13 x Line 14

(37) Line 12 + Line 15

RGGI Refund

Auction Results

- 1 RGGI Auction Number
- 2 Allowances Sold (in 000's)
- 3 Clearing Price
- 4 Total RGGI Proceeds

RGGI Proceeds Allocation to Eversource

- 5 RGGI Auction Number
- 6 All Core EE Programs (First \$1 of RGGI Proceeds)
- 7 All Utilities (Remaining)
- 8 Eversource Non-Core Program Share¹
- 9 Total RGGI Refund Amount to Customers
- 10 Monthly RGGI Refund Amount (Over)/Under
- 11 Beginning Monthly Balance
- 12 Ending Monthly Balance
- 13 Average Monthly Balance
- 14 Carrying Charge (Prime Rate)
- 15 Monthly Carrying Charge
- 16 RGGI Refund Amount (Over)/Under plus Carrying Charge
- 17 RGGI auction results link:

- 18 (1) For estimating Non-Core RGGI proceeds allocated to Eversource, the most rece
- 19 Eversource Share of RGGI Proceeds
- 20 ** 1/31/21 Balance from DE 21-117 6/17/21 filing

PUBLIC SERVICE COMPANY OF NEW HAN FEBRUARY 1, 2022 RGGI RI FORECAST FOR THE PERIOD (\$ in 00

Balance 31/2021**	Actual Feb-21		Actual Mar-21	Actual Apr-21		Actual May-21	Actual Jun-21
			51				52
	-		898	-		-	811
	\$ -	\$	7.60	\$ _	\$	-	\$ 7.97
	\$ -	\$	6,825	\$ -	<u>\$</u> \$	-	\$ 6,466
				51			
	\$ -	\$	-	\$ (898) (5,927)	\$	-	\$ -
	 	_		 (4,261)			
	\$ (1,257)	\$	(1,258)	\$ (1,099)	\$	(1,158)	\$ (1,412)
	\$ 1,257	\$	1,258	\$ (3,162)	\$	1,158	\$ 1,412
	\$ (2,056)	\$	(799)	\$ 459	\$	(2,703)	\$ (1,546)
\$ (2,056)	\$ (799)	\$	459	\$ (2,703)	\$	(1,546)	\$ (134)
	\$ (1,428) 0.2708%	\$	(170) 0.2708%	\$ (1,122) 0.2708%	\$	(2,125) 0.2708%	\$ (840) 0.2708%
\$ (5)	\$ (4)	\$	(0)	\$ (3)	\$	(6)	\$ (2)

(2,061)

https://www.rggi.org/auctions/auction-results

ent auction rebate allocation percentage to Eversource is used - Auction No. 54 (December 202 71.90%

1PSHIRE D/B/A EVERSOURCE ENERGY EFUND RATE SETTING ENDING JANUARY 31, 2022 0's)

	Actual Jul-21		Actual Aug-21	Actual Sep-21			Actual Oct-21	Actual Nov-21	Estimate Dec-21		
					53					54	
	-		-		811		-	-		941	
\$		\$		\$	9.30	\$	-	\$ 	\$	13.00	
<u>\$</u>	-	\$	-	<u>\$</u> \$	7,545	\$	-	\$ -	\$	12,231	
	52						53				
\$	(811)	\$	-	\$	-	\$	(811)	\$ -	\$	-	
	(5,654)		-		-		(6,733)	-		-	
	(4,065)				345		(4,841)	 		-	
\$	(1,383)	\$	(2,185)	\$	(1,716)	\$	(1,660)	\$ (1,684)	\$	(1,853)	
\$	(2,682)	\$	2,185	\$	2,061	\$	(3,181)	\$ 1,684	\$	1,853	
\$	(134)	\$	(2,816)	\$	(630)	\$	1,430	\$ (1,751)	\$	(67)	
\$	(2,816)		(630)		1,430	\$	(1,751)	\$ (67)		1,786	
\$	(1,475)	\$	(1,723)	\$	400	\$	(161)	\$ (909)	\$	860	
	0.2708%		0.2708%		0.2708%		0.2708%	0.2708%		0.2708%	
\$	(4)	\$	(5)	\$	1	\$	(0)	\$ (2)	\$	2	

	Estimate	12 Month	
	Jan-22	Total	Attachment/Source
\$	-	3,461	RGGI auction results/Forecast using latest auction results RGGI auction results/Forecast using latest auction results
<u>\$</u> \$	-	\$ 33,067	Line 2 * Line 3
	54		
\$	(941)	\$ (3,461)	- Line 2
	(11,291)	(29,605)	- Line 4 - Line 6
_	(8,118)	 (20,941)	Line 7 * 71.90% (1)
\$	(1,925)	\$ (18,590)	Company Actual/Forecast
\$	(6,193)		Line 8 - Line 9
·	(-,)		
\$	1,786		Previous Month Line 12
\$	(4,406)	(4,406)	Line 10 + Line 11
\$	(1,310)		(Line 11 + Line 12) / 2
~	0.2708%		Prime Rate
\$	(4)	(32)	Line 13 x Line 14

(4,439) Line 12 + Line 15

Line	Description	alance /2021**	Actual Feb-21
1	Ch. 340 Revenues	 	\$ 1,689
2	Burgess Operating Year 6 CRF Reduction		\$ -
3	Total Ch. 340 Above/(Below) Market Energy		\$ 128
4	Total Ch. 340 Expense		\$ 128
5	Monthly (Over)/Under Recovery		\$ (1,561)
6	Beginning Monthly Balance		\$ (1,870)
7	Ending Monthly Balance	\$ (1,870)	\$ (3,431)
8	Average Monthly Balance		\$ (2,651)
9	Carrying Charge (Stipulated Rate)		0.5588%
10	Monthly Carrying Charge	\$ 358	\$ (15)
11	(Over)/Under Recovery plus Carrying Charge	\$ (1,512)	

12 ** 1/31/21 Balance from DE 21-117 6/17/21 filing (Revised)

PUBLIC SERVICE COMPANY OF NEW HAMPSHIRE D/B/A EVERS FEBRUARY 1, 2022 CH. 340 ADDER RATE SETTIN FORECAST FOR THE PERIOD ENDING JANUARY 31 (\$ in 000's)

 Actual Mar-21	Actual Apr-21	Actual May-21	Actual Jun-21	Actual Jul-21	Actual Aug-21
\$ 1,689	\$ 1,477	\$ 1,555	\$ 1,897	\$ 1,858	\$ 1,935
\$ -	\$ -	\$ -	\$ -	\$ -	\$ -
\$ 1,895	\$ 1,762	\$ 2,395	\$ 1,613	\$ 1,767	\$ 1,153
\$ 1,895	\$ 1,762	\$ 2,395	\$ 1,613	\$ 1,767	\$ 1,153
\$ 205	\$ 285	\$ 839	\$ (284)	\$ (91)	\$ (781)
\$ (3,431)	\$ (3,226)	\$ (2,941)	\$ (2,102)	\$ (2,386)	\$ (2,477)
\$ (3,226)	\$ (2,941)	\$ (2,102)	\$ (2,386)	\$ (2,477)	\$ (3,258)
\$ (3,328)	\$ (3,083)	\$ (2,521)	\$ (2,244)	\$ (2,431)	\$ (2,867)
0.5588%	0.5624%	0.5624%	0.5624%	0.5397%	0.5397%
\$ (19)	\$ (17)	\$ (14)	\$ (13)	\$ (13)	\$ (15)

SOURCE ENERGY |G , 2022

 Actual Sep-21	Actual Oct-21	Actual Nov-21	Estimate Dec-21	Estimate Jan-22	1	2 Month Total
\$ 1,519	\$ 1,469	\$ 1,491	\$ 1,641	\$ 1,704	\$	19,925
\$ -	\$ -	\$ -	\$ -	\$ -	\$	-
\$ 1,195	\$ 1,184	\$ 1,492	\$ (1,249)	\$ (2,946)	\$	10,388
\$ 1,195	\$ 1,184	\$ 1,492	\$ (1,249)	\$ (2,946)	\$	10,388
\$ (324)	\$ (285)	\$ 1	\$ (2,890)	\$ (4,650)		
\$ (3,258)	\$ (3,582)	\$ (3,867)	\$ (3,866)	\$ (6,756)		
\$ (3,582)	\$ (3,867)	\$ (3,866)	\$ (6,756)	\$ (11,406)	\$	(11,406)
\$ (3,420)	\$ (3,724)	\$ (3,866)	\$ (5,311)	\$ (9,081)		
0.5397%	0.5354%	0.5354%	0.5354%	0.5354%		
\$ (18)	\$ (20)	\$ (21)	\$ (28)	\$ (49)	\$	115

\$ (11,291)

Docket No. DE 21-117 Dated: 01/10/2022 Attachment ELM-6 Page 2 of 2

Attachment/Source

Company Records

ELM-2, Page 6, Line 11 ELM-2, Page 6, Line 10 Line 2 + Line 3

Line 4 - Line 1

Previous month Line 7 Line 5 + Line 6

(Line 6 + Line 7) / 2 Docket No. DE 14-238 Line 8 x Line 9

Line 7 + Line 10

Line	Description		alance 31/2021
1	Environmental Remediation Adder Revenues		
2 3 4	Environmental Remediation Amortization - 48 Months Environmental Remediation Ongoing Estimate Total Environmental Remediation Adder		
5	Monthly (Over)/Under Recovery		
6 7	Beginning Monthly (Over)/Under Recovery Balance Ending Monthly (Over)/Under Recovery Balance	\$	-
8	Average (Over)/Under Recovery Balance		
9 10	Beginning Unamortized Environmental Remediation Balance Ending Unamortized Environmental Remediation Balance	\$	12,184
11	Average Unamortized Environmental Remediation Balance		
12	Carrying Charge (Stipulated Rate)		
13	Monthly Carrying Charge	\$	-
14	(Over)/Under Recovery plus Carrying Charge	\$	-
15 16	Stipulated Rate from DE 14-238 (ROE 8% after tax equity ratio 40%, w 1/31/21 Balance from DE 21-117 6/17/21 filing	eight	ed cost of
(A)	Account 182EL0 Balance @ 1/31/2021 Amortization Recovery Period (# of Years)	\$	12,184 4
	Amortization Recovery of 1/31/2021 Balance (Annual)	\$	3,046
	Amortization Recovery Period (# of Months)	Φ	48
	Amortization Recovery of 1/31/2021 Balance (Monthly)	\$	254

PUBLIC SERVICE COMPANY OF NEW HAMPSHIRE D/B/A EVE FEBRUARY 1, 2022 ENVIRONMENTAL REMEDIATION ADDE FORECAST FOR THE PERIOD ENDING JANUARY: (\$ in 000's)

Actual Feb-21	Actual Mar-21	Actual Apr-21	Actual May-21	Actual Jun-21	Actual Jul-21		1 Jul-21		Actual Aug-21	
\$ 311	\$ 311	\$ 272	\$ 287	\$ 349	\$	342	\$ 290			
\$ 254	\$ 254	\$ 254	\$ 254	\$ 254	\$	254	\$ 254			
\$ -	\$ -	\$ (387)	\$ -	\$ -	\$	-	\$ (116)			
\$ 254	\$ 254	\$ (133)	\$ 254	\$ 254	\$	254	\$ 138			
\$ (57)	\$ (57)	\$ (405)	\$ (33)	\$ (96)	\$	(88)	\$ (152)			
\$ -	\$ (57)	\$ (115)	\$ (520)	\$ (553)	\$	(648)	\$ (737)			
\$ (57)	\$ (115)	\$ (520)	\$ (553)	\$ (648)	\$	(737)	\$ (889)			
\$ (29)	\$ (86)	\$ (317)	\$ (536)	\$ (600)	\$	(692)	\$ (813)			
\$ 12,184	\$ 11,931	\$ 11,677	\$ 11,423	\$ 11,169	\$	10,915	\$ 10,661			
\$ 11,931	\$ 11,677	\$ 11,423	\$ 11,169	\$ 10,915	\$	10,661	\$ 10,407			
\$ 12,057	\$ 11,804	\$ 11,550	\$ 11,296	\$ 11,042	\$	10,788	\$ 10,534			
0.5588%	0.5588%	0.5624%	0.5624%	0.5624%		0.5397%	0.5397%			
\$ 67	\$ 65	\$ 63	\$ 61	\$ 59	\$	54	\$ 52			

PSNH's non-securitized long-term debt)

RSOURCE ENERGY R RATE SETTING 31, 2022

Actual Sep-21	Actual Oct-21	Actual Nov-21		stimate Dec-21	Estimate Jan-22	12 Month Total
\$ 228	\$ 220	\$ 223	\$	246	\$ 255	\$ 3,335
\$ 254	\$ 254	\$ 254	\$	254	\$ 254	\$ 3,046
\$ -	\$ -	\$ 17	\$	-	\$ -	\$ (486)
\$ 254	\$ 254	\$ 271	\$	254	\$ 254	\$ 2,561
\$ 26	\$ 34	\$ 48	\$	8	\$ (1)	
\$ (889)	\$ (862)	\$ (828)	\$	(781)	\$ (772)	
\$ (862)	\$ (828)	\$ (781)	\$	(772)	\$ (774)	\$ (774)
\$ (875)	\$ (845)	\$ (805)	\$	(777)	\$ (773)	
\$ 10,407	\$ 10,154	\$ 9,900	\$	9,646	\$ 9,392	
\$ 10,154	\$ 9,900	\$ 9,646	\$	9,392	\$ 9,138	
\$ 10,281	\$ 10,027	\$ 9,773	\$	9,519	\$ 9,265	
0.5397%	0.5354%	0.5354%	C	0.5354%	0.5354%	
\$ 51	\$ 49	\$ 48	\$	47	\$ 45	\$ 662
						\$ (112)

Docket No. DE 21-117 Dated: 01/10/2022 Attachment ELM-8 Page 2 of 2

Attachment/Source

Company Records

DE 19-057 Settlement (per footnote (A)) Company Records Line 2 + Line 3

Line 4 - Line 1

Previous month Line 7 Line 5 + Line 6

(Line 6 + Line 7) / 2

Previous month Line 10 Line 9 - Line 2

(Line 9 + Line 10) / 2

Docket No. DE 14-238 (Line 8 + Line 11) x Line 12

Line 7 + Line 13

		В	alance	F	Estimate	I	Estimate
Line	Description	1	/31/22		Feb-22		Mar-22
1	Net Metering Adder Revenues			\$	724	\$	733
2	Net Metering Expense **			\$	1,003	\$	1,003
3	Net Metering Market Revenues			\$	609	\$	497
4	Total Net Metering Cost to be recovered			\$	394	\$	506
5	Monthly (Over)/Under Recovery			\$	(331)	\$	(227)
6	Beginning Monthly Balance			\$	322	\$	(9)
7	Ending Monthly Balance	\$	322	\$	(9)	\$	(236)
8	Average Monthly Balance			\$	157	\$	(122)
9	Carrying Charge (Prime Rate)				0.2708%		0.2708%
10	Monthly Carrying Charge	\$	262	\$	0	\$	(0)
11	(Over)/Under Recovery plus Carrying Charge	\$	584				

^{12 **}Note: Net Metering Expense estimates based on 12 month average of actual Net Metering Exp

IC SERVICE COMPANY OF NEW HAMPSHIRE D/B/A EVERSOURCE ENERGY FEBRUARY 1, 2022 NET METERING ADDER RATE SETTING FORECAST FOR THE PERIOD ENDING JANUARY 31, 2023 (\$ in 000's)

F	Estimate	F	Estimate		Estimate		Estimate	Estimate			Estimate	Estimate		
	Apr-22]	May-22		Jun-22		Jul-22		Aug-22		Sep-22		Oct-22	
\$	657	\$	664	\$	738	\$	851	\$	832	\$	707	\$	697	
\$	1,003	\$	1,003	\$	1,003	\$	1,003	\$	1,003	\$	1,003	\$	1,003	
\$	322	\$	242	\$	175	\$	171	\$	150	\$	108	\$	143	
\$	680	\$	761	\$	827	\$	832	\$	853	\$	894	\$	860	
\$	24	\$	96	\$	90	\$	(19)	\$	21	\$	187	\$	162	
\$	(236)	\$	(212)	\$	(116)	\$	(26)	\$	(45)	\$	(24)	\$	163	
\$	(212)	\$	(116)	\$	(26)	\$	(45)	\$	(24)	\$	163	\$	326	
\$	(224) 0.2708%	\$	(164) 0.2708%	\$	(71) 0.2708%	\$	(36) 0.2708%	\$	(35) 0.2708%	\$	70 0.2708%	\$	245 0.2708%	
\$	(1)	\$	(0)	\$	(0)	\$	(0)	\$	(0)	\$	0	\$	1	

ense (Nov 2020 to Oct 2021)

Docket No. DE 21-117 Dated: 01/10/2022 Attachment ELM-9 Page 2 of 2

	Estimate Nov-22		Estimate Dec-22		Estimate Jan-23	1	2 Month Total	Attachment/Source
\$	697	\$	799	\$	804	\$	8,904	
\$	1,003	\$	1,003	\$	1,003	\$	12,033	Company Estimate
\$	267	\$	450	\$	541	\$	3,677	Company Estimate
\$	736	\$	552	\$	461	\$	8,356	Line 2 - Line 3
\$	38	\$	(247)	\$	(343)			Line 4 - Line 1
\$	326	\$	364	\$	117			Previous month Line 7
\$	364	\$	117	\$	(226)	\$	(226)	Line 5 + Line 6
\$	345 0.2708%	\$	241 0.2708%	\$	(54) 0.2708% (0)	\$	263	(Line 6 + Line 7) / 2 Prime Rate Line 8 x Line 9
Ф	1	Φ	1	Φ	(0)	Φ	203	- Line 6 x Line 9

\$

37 Line 7 + Line 10

Line	Description		lance 2021**	Actual Feb-21
1	Net Metering Adder Revenues			\$ 1,340
2	Net Metering Expense *			\$ 673
3	Net Metering Market Revenues			\$ 243
4	Total Net Metering Cost to be recovered	-		\$ 430
5	Monthly (Over)/Under Recovery			\$ (910)
6	Beginning Monthly Balance			\$ 8,272
7	Ending Monthly Balance	\$	8,272	\$ 7,363
8 9	Average Monthly Balance Carrying Charge (Prime Rate)			\$ 7,818 0.2708%
10	Monthly Carrying Charge	\$	106	\$ 21
11	(Over)/Under Recovery plus Carrying Charge	\$	8,379	

^{*} Note: Net Metering Expense estimates based on 12 month average of actual Net Mete **1/31/21 Balance from DE 21-117 6/17/21 filing

PUBLIC SERVICE COMPANY OF NEW HAMPSHIRE D/B/A EVERS FEBRUARY 1, 2022 NET METERING ADDER RATE SET FORECAST FOR THE PERIOD ENDING JANUARY 31, (\$ in 000's)

Actual	Actual	Actual	Actual	Actual	Actual
 Mar-21	Apr-21	May-21	Jun-21	Jul-21	Aug-21
\$ 1,340	\$ 1,172	\$ 1,234	\$ 1,505	\$ 1,474	\$ 1,786
\$ 809	\$ 1,287	\$ 1,103	\$ 909	\$ 918	\$ 1,369
\$ 199	\$ 146	\$ 153	\$ 116	\$ 194	\$ 236
\$ 610	\$ 1,140	\$ 950	\$ 793	\$ 724	\$ 1,133
\$ (730)	\$ (31)	\$ (284)	\$ (711)	\$ (750)	\$ (653)
\$ 7,363	\$ 6,633	\$ 6,602	\$ 6,318	\$ 5,607	\$ 4,857
\$ 6,633	\$ 6,602	\$ 6,318	\$ 5,607	\$ 4,857	\$ 4,204
\$ 6,998 0.2708%	\$ 6,617 0.2708%	\$ 6,460 0.2708%	\$ 5,962 0.2708%	\$ 5,232 0.2708%	\$ 4,530 0.2708%
\$ 19	\$ 18	\$ 17	\$ 16	\$ 14	\$ 12

ering Expense (Dec 2020 to Nov 2021)

OURCE ENERGY TING 2022

Actual Actual Sep-21 Oct-21			Actual Nov-21	Estimate Dec-21	Estimate Jan-22	12 Month Total		
\$ 1,402	\$	1,356	\$ 1,376	\$ 1,515	\$ 1,573	\$	17,072	
\$ 1,388	\$	955	\$ 1,072	\$ 1,003	\$ 1,003	\$	12,489	
\$ 217	\$	210	\$ 292	\$ 620	\$ 741	\$	3,368	
\$ 1,172	\$	745	\$ 780	\$ 383	\$ 262	\$	9,122	
\$ (230)	\$	(612)	\$ (597)	\$ (1,132)	\$ (1,311)			
\$ 4,204	\$	3,973	\$ 3,362	\$ 2,765	\$ 1,633			
\$ 3,973	\$	3,362	\$ 2,765	\$ 1,633	\$ 322	\$	322	
\$ 4,089	\$	3,668	\$ 3,063	\$ 2,199	\$ 978			
0.2708%		0.2708%	0.2708%	0.2708%	0.2708%			
\$ 11	\$	10	\$ 8	\$ 6	\$ 3	\$	262	

\$

584

Docket No. DE 21-117 Dated: 01/10/2022 Attachment ELM-10 Page 2 of 2

Attachment/Source

Company Records

Company Records Company Records Line 2 - Line 3

Line 4 - Line 1

Previous month Line 7 Line 5 + Line 6

(Line 6 + Line 7) / 2 Prime Rate Line 8 x Line 9

Line 7 + Line 10

1 Part 1 - Rate Reduction Bonds (February 2021 to January 2022) 2 Part 2 - Ongoing SCRC Costs (February 2021 to January 2022) 3 January 31, 2021 SCRC under/(over) Recovery Total Updated SCRC Cost 5 Total Updated SCRC Revenues (February 2021 to January 2022) 6 Total SCRC Under/(Over) Recovery 7 Forecasted Retail MWh Sales (August 2021 to January 2022) 8 Average SCRC Rates - cents/kWh Current Average SCRC Rates approved in DE 20-095 - cents/kWh 10 Updated Average SCRC Rates - cents/kWh 11 Updated Ch. 340 Adder Rate - cents per kWh Updated SCRC Rate Including Ch. 340 Adder - cents per kWh 13 Updated RGGI Rebate Rate - cents per kWh Updated SCRC Rate Including RGGI Rebate - cents per kWh 14 15 Updated Environmental Remediation Adder Rate - cents per kWh 16 Updated Average SCRC Rate Including Environmental Remediation Adder -

Description

Line

- 17 Updated Net Metering Adder Rate cents per kWh
- 18 Updated Average SCRC Rate Including Net Metering Adder cents per kWł

PUBLIC SERVICE COMPANY OF NEW HAMPSHIRE D/B. AUGUST 1, 2021 STRANDED COST RECOVERY CH FORECAST FOR THE PERIOD ENDED JANI (\$ in 000's)

	Total Stranded Cos	st	Rate R @ 48.75% Stranded Cost	Allocat Rate G @ 25.00% Stranded Cost
\$	50	6,737	\$ 27,122	\$ 14,548
	!	5,521	2,692	1,380
	(2	2,372)	(1,156)	(593)
\$	59	9,886	\$ 28,657	\$ 15,335
\$	7	4,164	\$ 36,155	\$ 18,541
\$	(14	4,278)	\$ (7,498)	\$ (3,206)
	3,869	9,550	1,678,774	819,016
			(0.447)	(0.391)
		_	1.103	1.148
			0.656	0.757
			0.247	0.247
		=	0.903	1.004
			(0.279)	(0.279)
		=	0.624	0.725
			0.037	0.037
- cen	its per kWh	=	0.661	0.762

0.228	0.228
0.889	0.990

/A EVERSOURCE ENERGY IARGE RATE SETTING UARY 31, 2022

tion Per Docket No. DE 14-238

F	r Docket No. DE Rate GV @ 20.00% randed Cost	 Rate LG @ 5.75% Stranded Cost	Rate OL @ 0.50% Stranded Cost
\$	11,612	\$ 3,292	\$ 163
	1,104	317	28
	(474)	(136)	(12)
\$	12,242	\$ 3,474	\$ 179
\$	14,833	\$ 4,264	\$ 371
\$	(2,591)	\$ (791)	\$ (192)
	787,994	569,328	14,438
	(0.329)	(0.139)	(1.329)
	0.917	0.349	1.648
	0.588	0.210	0.319
	0.247	0.247	0.247
	0.835	0.457	0.566
	(0.279)	(0.279)	(0.279)
	0.556	0.178	0.287
	0.037	0.037	0.037
	0.593	0.215	0.324

0.228	0.228	0.228
0.821	0.443	0.552

Docket No. DE 21-117 Dated: 06/17/2021 Attachment ELM-1 Page 1 of 7

Attachment/Source

ELM-1, Page 3

ELM-1, Page 2, Line 2 * Allocation percentage

ELM-2, Page 1, Line 6 * Allocation percentage

Line 1 + Line 2 + Line 3

ELM-1, Page 2, Line 5 * Allocation percentage

Line 4 - Line 5

Company forecast

(Line 6 / Line 7) * 100

DE 20-095, ELM-1, Page 1, Line 6

Line 8 + Line 9

ELM-5, Page 1, Line 7

Line 10 + Line 11

ELM-3, Page 1, Line 7

Line 12 + Line 13

ELM-7, Page 1, Line 7

Line 14 + Line 15

ELM-8, Page 1, Line 7

Line 16 + Line 17

Line	SCRC Part 2 (Ongoing Costs) Description	Actual February 2021		
1 2	Ongoing Costs Amortization and return on IPP Buydown/Buyout Savings	\$	-	
3 4 5 6	Non-Wood IPP Ongoing costs: IPP Cost <u>less:</u> IPP at Market Cost Above/(Below) Market IPP Cost		235 299 (64)	
7	Burgess Above/(Below) Market Cost		(395)	
8	Lempster Above/(Below) Market Cost		(34)	
9	Energy Service REC Revenues Transfer		(1,157)	
10	REC Sales Proceeds/RPS True Up		(21)	
11	ISO-NE/Other Costs		38	
12	Residual Generation O&M		(604)	
13	Seabrook costs / (credits)		-	

14	Excess Deferred Income Taxes (EDIT)	(490)
15	Generation Divestiture Costs not Securitized	1,001
16	Total Part 2 Costs	\$ (1,728)
	Ongoing Costs - Return	
17 18	Return on Yankee Decommissioning Obligations, net of deferred taxes	(2)
19	Return on SCRC deferred balance	(9)
20	Total Part 2 Return	\$ (11)
21	Total Part 2 Ongoing Costs and Return	\$ (1,739)
22	Amounts shown above may not add due to rounding.	

PUBLIC SERVICE COMPANY OF NEW HAMPSHIRE D/B/A E AUGUST 1, 2021 STRANDED COST RECOVERY CHAR(FORECAST FOR THE PERIOD ENDED JANUAR (\$ in 000's)

 Actual March 2021	Actual April 2021	Actual May 2021	•	timate June 2021	stimate July 2021
\$ -	\$ -	\$ -	\$	-	\$
120 155	163 195	139 167		227 240	206 218
(35)	(33)	(28)		(14)	(12)
(34)	2,180	(22)		5	7,039
111	173	215		80	138
(1,153)	(998)	(861)		(996)	(1,231)
(1,700)	0	(889)		-	-
32	(8)	5		5	5
(595)	(631)	(577)		(455)	(455)
(179)	-	-		-	-

(490)	(490)	(490)	(490)	(490)
1,001	1,001	1,001	1,001	1,001
\$ (3,042) \$	1,193 \$	(1,647) \$	(865) \$	5,994

(2) (3) (1) (1) (1) (23) (37) (45) (61) (59) \$ (25) \$ (40) \$ (46) \$ (62) \$ (61) (3,068) \$ (1,693) \$ 5,933 \$ 1,154 \$ (927) \$

EVERSOURCE ENERGY SE RATE SETTING LY 31, 2022

stimate August 2021	Sep	Estimate September 2021		Estimate October 2021		stimate vember 2021	Estimate December 2021	
\$ -	\$	-	\$	-	\$	-	\$	-
172 182		156 166		198 211		327 348		472 500
(10)		(9)		(12)		(20)		(27)
5		5		6,338		5		14
59		88		202		78		(12)
(1,150)		(951)		(902)		(964)		(1,164)
-		-		-		-		-
5		5		5		5		5
(455)		(455)		(455)		(455)		(455)
-		_		-		_		-

(490)	(490)	(490)	(490)	(490)
1,001	1,001	1,001	1,001	1,001
\$ (1,036) \$	(808) \$	5,686 \$	(841) \$	(1,129)

(1) (1) (1) (1) (1) (58) (70) (63) (58) (74) (59) \$ (71) \$ (64) \$ (59) \$ \$ (76) \$ (1,095) \$ (879) \$ 5,623 \$ (900) \$ (1,205)

Estimate January 2022

Total for the 12 Month period ended 01/31/22

-	\$ - \$	\$
2,833	417	
3,119	439	
(286)	(22)	
20,766	5,629	
1,123	26	
(12,821)	(1,295)	
(2,610)	-	
106	5	
(6,048)	(455)	
(179)	-	

(490) (5,885) 1,001 12,007 \$ 4,397 \$ 6,174

 (1)
 (19)

 (78)
 (634)

 \$ (79) \$ (653)

 \$ 4,318 \$ 5,521

Docket No. DE 21-117

Dated: 06/17/2021 Attachment ELM-1

Page 5 of 7

Attachment/Source

Company forecast

Company forecast Company forecast Line 4 - Line 5

ELM-1, Page 6, Line 18

ELM-1, Page 6, Line 28

ELM-1, Page 6, Line 33

ELM-1, Page 6, Line 34

Company records

Company records

Company forecast

Company forecast

DE 20-005 Settlement, Attachment 1, Page 1

Sum of Lines 2, 6, 7, 8, 9, 10, 11, 12, 13, 14, 15

Company forecast

ELM-1, Page 7, Line 12

Line 18 + Line 19

Line 16 + Line 20

Line

Description

- 1 Part 1 Rate Reduction Bonds (February 2021 to January 2022)
- 2 Part 2 Ongoing SCRC Costs (February 2021 to January 2022)
- 3 Estimated January 31, 2021 SCRC under/(over) Recovery
- 4 Total Updated SCRC Cost
- 5 Forecasted Retail MWh Sales (February 2021 to January 2022)
- 6 Average SCRC Rates cents/kWh
- 7 Ch. 340 Adder Rate cents per kWh
- 8 Proposed SCRC Rate Including Ch. 340 Adder cents per kWh
- 9 RGGI Refund Rate cents per kWh
- 10 Proposed SCRC Rate Including RGGI Refund cents per kWh
- 11 Environmental Remediation Adder Rate cents per kWh
- 12 Proposed Average SCRC Rate Including Environmental Remediation Adder
- 13 Net Metering Adder Rate cents per kWh
- 14 Proposed Average SCRC Rate Including Net Metering Adder cents per kW

PUBLIC SERVICE COMPANY OF NEW HAMPSHIRE D/B. FEBRUARY 1, 2021 STRANDED COST RECOVE FORECAST FOR THE PERIOD ENDED JANI (\$ in 000's)

	Total Stranded Cost	Rate R @ 48.75% Stranded Cost	Allocat Rate G @ 25.00% Stranded Cost
\$	55,972	\$ 26,516	\$ 14,691
	18,337	8,939	4,584
	(845)	(412)	(211)
\$	73,464	\$ 35,044	\$ 19,064
	7,699,179	3,177,134	1,660,832
	0.954	1.103	1.148
		0.266	0.266
		1.369	1.414
		(0.198)	(0.198)
		1.171	1.216
		0.049	0.049
- ce	ents per kWh	1.220	1.265
		0.211	0.211
/h		1.431	1.476

/A EVERSOURCE ENERGY RY RATE SETTING UARY 31, 2022

tion Per Docket No. DE 14-238

 Rate GV @ 20.00% Stranded Cost	Rate LG @ 5.75% Stranded Cost	Rate OL @ 0.50% Stranded Cost
\$ 11,232	\$ 3,304	\$ 228
3,667	1,054	92
 (169)	(49)	(4)
\$ 14,730	\$ 4,310	\$ 316
1,605,515	1,236,551	19,147
0.917	0.349	1.648
0.266	0.266	0.266
1.183	0.615	1.914
(0.198)	(0.198)	(0.198)
0.985	0.417	1.716
0.049	0.049	0.049
1.034	0.466	1.765
0.211	0.211	0.211
1.245	0.677	1.976

Docket No. DE 20-095 Dated: 01/08/2021 Attachment ELM-1 Page 1 of 7

Attachment/Source

ELM-1, Page 3

ELM-1, Page 2, Line 2 * Allocation percentage

ELM-2, Page 1, Line 6 * Allocation percentage

Line 1 + Line 2 + Line 3

Company forecast

(Line 4 / Line 5) * 100

ELM-5, Page 1

Line 6 + Line 7

ELM-3, Page 1

Line 8 + Line 9

ELM-7, Page 1/DE 19-057 Settlement

Line 10 + Line 11

ELM-8, Page 1/DE 20-136 Settlement

Line 12 + Line 13

Line	SCRC Part 2 (Ongoing Costs) Description	Estimate February 2021
	·	
	Ongoing Costs	
1	Amortization and return on IPP	
2	Buydown/Buyout Savings	_ \$
3	Non-Wood IPP Ongoing costs:	
4	IPP Energy and Capacity Cost at Contract	670
5	less: IPP Energy and Capacity Cost at Market	458
6	Above/(Below) Market IPP Cost	212
7	Burgess Above/(Below) Market Cost	(39)
8	Lempster Above/(Below) Market Cost	3
9	Energy Service REC Revenues Transfer	(1,064)
10	REC Sales Proceeds/RPS True Up	-
11	ISO-NE/Other Costs	-
12	Residual Generation O&M	-
13	Seabrook costs / (credits)	-

14	Excess Deferred Income Taxes (EDIT)	(482)	
15	Generation Divestiture Costs not Securitized	1,001	
16	Total Part 2 Costs	\$ (369)	
	Ongoing Costs - Return		
17 18	Return on Yankee Decommissioning Obligations, net of deferred taxes	(2)	
19	Return on SCRC deferred balance	 (2)	
20	Total Part 2 Return	\$ (4)	
21	Total Part 2 Ongoing Costs and Return	\$ (373)	
22	Amounts shown above may not add due to rounding.		

PUBLIC SERVICE COMPANY OF NEW HAMPSHIRE D/B/A E FEBRUARY 1, 2021 STRANDED COST RECOVERY | FORECAST FOR THE PERIOD ENDED JANUAR (\$ in 000's)

Estimate March 2021	Estimate April 2021	Estimate May 2021	Estimate June 2021	Estimate July 2021
\$ _	\$ -	\$ -	\$ -	\$ -
672	693	647		
400 272	370 324	322 326		
(39)	2,360	(39	9)	5 7,039
66	204	122	2 8	0 138
(1,103)	(908)	(863	3) (99	6) (1,231)
-	-		-	
-	-		-	
-	-		-	
-	-		-	

(482)	(482)	(482)	(482)	(482)
1,001	1,001	1,001	1,001	1,001
\$ (285) \$	2,499 \$	65 \$	(157) \$	6,647

(2) (2) (2) (2) (2) (15) (26) (35) (54) (59) \$ (17) \$ (28) \$ (37) \$ (56) \$ (61) \$ (302) \$ \$ 2,471 \$ 28 (213) \$ 6,586

EVERSOURCE ENERGY RATE SETTING LY 31, 2022

Estimate August 2021		Sep	timate tember 2021	0	stimate ctober 2021	No	timate vember 2021	stimate cember 2021
\$	-	\$	_	\$	_	- \$		\$ _
	346 182		308 166		384 211		589 348	782 500
	164		142		173		242	282
	5		5		6,338		5	14
	59		88		202		78	(12)
	(1,150)		(951)		(902)		(964)	(1,164)
	-		-		-		-	-
	-		-		-		-	-
	-		-		-		-	-
	-		-		-		-	-

(482)	(482)	(482)	(482)	(482)
1,001	1,001	1,001	1,001	1,001
\$ (403) \$	(198) \$	6,331 \$	(121) \$	(360)

(2) (2) (2) (2) (2) (64) (81) (79) (78) (99) (66) \$ (84) \$ (81) \$ (80) \$ \$ (102) \$ (469) \$ (281) \$ 6,250 \$ (201) \$ (462)

Estimate January 2022

Total for the 12 Month period ended 01/31/22

\$ -	\$ -
688	6,654
439	3,852
249	2,802
5,916	21,568
26	1,054
(1,295)	(12,591)
-	-
-	-
-	-

 (482)
 (5,779)

 1,001
 12,007

 \$ 5,414 \$
 19,062

 (2)
 (26)

 (108)
 (699)

 \$ (110) \$ (725)

 \$ 5,304 \$ 18,337

Docket No. DE 20-095

Dated: 01/08/2021 Attachment ELM-1

Page 5 of 7

Attachment/Source

Company forecast

Company forecast Company forecast Line 4 - Lline 5

ELM-1, Page 6, Line 18

ELM-1, Page 6, Line 28

ELM-1, Page 6, Line 33

ELM-1, Page 6, Line 34

Company records

Company records

Company forecast

Company forecast

DE 20-005 Settlement, Attachment 1, Page 1

Sum of Lines 2, 6, 7, 8, 9, 10, 11, 12, 13, 14, 15

Company forecast

ELM-1, Page 7, Line 12

Line 18 + Line 19

Line 16 + Line 20

Docket No. DE 20-005 Settlement Agreement Attachment 1 Page 1 of 2

PUBLIC SERVICE COMPANY OF NEW HAMPSHIRE D/B/A EVERSOURCE ENERGY COSTS ELIGIBLE FOR SECURITIZATION SUMMARY

		(A)	(B)	(C) = (B) - (A)		(D)	(E	E) = (B) - (D)
Line	Description of items securitized (\$ millions)	Actual Balance as of 10/31/2019	Revised Balance per Settlement	Variance		Estimated Amount Securitized	Rec	Amount to cover through art 2 SCRC
1	Net book value of generating assets and inventory	\$ 718,156,425	\$ 718,156,425	\$ -	\$	713,843,704	\$	4,312,720
2	Sale proceeds	(196,321,399)	(196,321,399)	Ψ -	Ψ	(215,857,987)	Ψ	19,536,588
3	Plant-related stranded costs	\$ 521,835,026	\$ 521,835,026	\$ -	\$	497,985,717	\$	23,849,308
4	Scrubber deferral	98,213,258	98,213,258	-		98,213,258		-
5	Non-scrubber deferral	-	-	=		=		-
6	Reduction for deferred equity return per settlement agreement	(25,000,000)	(25,000,000)			(25,000,000)		
7	Net deferral	\$ 73,213,258	\$ 73,213,258	\$ -	\$	73,213,258	\$	-
8	Regulatory assets and liabilities	44,071,225	41,578,284	(2,492,941)		47,265,107		(5,686,823)
9	JP Morgan auction advisor fees	3,125,000	3,125,000	-		3,362,870		(237,870)
10	Employee separation costs	6,280,508	6,280,508	=		6,963,000		(682,492)
11	Environmental liability insurance premiums	943,062	935,062	(8,000)		940,021		(4,959)
12	Stranded administrative and general expenses	5,459,403	2,729,701	(2,729,702)		10,500,000		(7,770,299)
13	Schiller mercury boiler remediation project	48,433,022	47,726,042	(706,980)		44,000,000		3,726,042
14	Other divestiture costs	7,929,353	7,869,006	(60,347)		7,652,156		216,850
15	Transaction-related costs	\$ 116,241,574	\$ 110,243,604	\$ (5,997,970)	\$	120,683,154	\$	(10,439,550)
16	Subtotal of costs eligible to be securitized	\$ 711,289,858	\$ 705,291,888	\$ (5,997,970)	\$	691,882,129	\$	13,409,759
17	Less: Net present value of tax benefits	(64,050,569)	(64,222,574)	(172,005)	\$	(62,963,244)	\$	(1,259,329)
18	Plus: Issuance costs	6,807,520	6,600,740	(206,780)	\$	6,744,281	\$	(143,541)
19	Total Costs Eligible for Securitization	\$ 654,046,809	\$ 647,670,054	\$ (6,376,755)	\$	635,663,166	\$	12,006,888
20	Rounding - for securitization	\$ -	\$ -	\$ -	\$	34	\$	(34)
21	Total Costs Eligible for Securitization (rounded)	\$ 654,046,809	\$ 647,670,054	\$ (6,376,755)	\$	635,663,200	\$	12,006,854

Market Revenues, Incl. Clas	ss I RECs Transfer to ES	Contract Payments	Net Revenues
67.5 89.0% 1.50% Energy Capacity 11/5/21	1.50% Class RECs Net at Market Total	Initial Wood Price	\$(000) Credits to PSNH
Year Month MW \$/kW-mo \$(000) MWh Peak O-P Price Ratio \$(000) Product	ted RECs \$/REC RECs \$/REC Xfer to ES SCRC Total \$(000)	Wood Price	\$(000) Capacity Energy RECs Total Excess MWh Adj. PPA Amendment
2018 Jan 65.38 6.995 457 44,696 80.0 64.9 3,219 44,696 Mar 65.38 6.982 456 40.370 76.4 63.1 2.801 40.376 Apr 65.38 6.982 456 40.370 76.4 65.2 42.4 2.116 37.6 Apr 65.38 6.955 455 28,836 34.1 26.8 870 28,836 Jul 65.38 6.951 624 44,696 29.5 21.2 1,122 44,696 Jul 65.38 9.541 624 44,696 29.5 21.2 73% 824 43.254 Jul 65.38 9.549 624 43,254 29.9 23.1 73% 824 43,254 Jul 65.38 9.529 623 44,696 39.7 25.0 89% 1258 44,696 Sep 65.38 9.517 622 44,696 36.0 23.6 88% 1,171 44,696 Sep 65.38 9.505 621 34,254 34.5 23.5 76% 923 19,365 Oct 65.38 9.494 621 30,278 39.0 29.1 84% 862 0 Nov 65.38 9.324 610 43,314 42.5 31.5 85% 13,355 Dec 65.38 9.324 610 43,314 42.5 31.5 85% 13,55 5	0	4.25 278 27.50 65.8 2,941 80.0% 68.96 55.17 2,466 5,685 4.25 278 27.50 65.8 2,941 80.0% 68.96 55.17 2,227 5,161 4.25 278 27.50 65.8 2,941 80.0% 68.96 55.17 2,227 5,161 4.25 278 27.50 65.8 1,897 80.0% 68.96 55.17 1,591 3,766 4.25 278 30.80 71.1 3,074 80.0% 68.96 55.17 2,386 5,739 4.25 278 32.20 73.3 3,277 80.0% 68.96 55.17 2,466 6,021 4,25 278 32.20 73.3 3,277 80.0% 68.96 55.17 2,466 6,021 4,25 278 32.20 73.3 3,277 80.0% 68.96 55.17 2,666 6,021 4,25 278 30.94 71.3 2,159 80.0% 68.96 55.17 0,066	179 278 (1,371) (913) (915) (179 145 (1,288) (915) (179 145 (1,288) (915) (177 (1,028) (918) (1,769) (1,769) (1,489) (1,769) (1,489) (
2019 Jan 65.38 9.323 610 44.696 65.5 58.3 86% 2.402 50.201 Feb 65.38 9.323 610 40.370 71.5 60.3 82% 2.169 43.374 Apr 65.38 9.323 610 44.636 58.3 47.9 80% 1.884 543.374 Apr 65.38 9.323 610 28.836 42.3 32.6 80% 857 36.885 May 65.38 9.323 610 28.836 42.3 32.6 80% 857 50.381 Jul 65.38 7.030 460 44.696 27.1 21.7 53% 575 50.381 Jul 65.38 7.030 460 43.254 33.9 30.7 76% 1.055 48.33 Aug 65.38 7.030 460 44.696 33.4 22.5 91% 1.123 46.016 Aug 65.38 7.030 460 44.696 34.0 23.3 86% 1.091 32.931 Oct 65.38 7.030 460 43.254 30.8 21.3 65% 716 0 Oct 65.38 7.030 460 43.254 30.8 21.3 65% 716 0 Nov 65.38 7.030 460 43.254 30.8 21.3 85% 716 0 Dec 65.38 7.030 460 43.254 30.8 21.3 85% 176 0 Dec 65.38 7.030 460 43.354 37.2 29.6 79% 1.130 0 Dec 65.38 7.030 460 43.354 37.2 29.6 79% 1.130 0 Dec 65.38 7.030 460 44.696 46.2 36.7 88% 1.662 50.055	2 2 25.875 10.50 29.50 272 3.050 5 21,182 10.50 29.50 248 2,743 1 19,449 10.50 29.50 20.21 1,689 2 19,353 10.50 29.50 20.24 1,388 6 24,438 10.50 65.553 29.50 2.190 3.773 2 7,800 19,75 29.50 549 2.099 2 2,173 19,75 29.50 438 1,614 18,191 19,75 29.50 381 0 381 1,970	4.40 288 31.02 71.4 3.193 80.0% 70.45 56.36 2,829 6,310 4.40 288 31.02 71.4 2,884 80.0% 70.45 56.36 2,563 5,735 4.40 288 31.02 71.4 3,188 80.0% 70.45 56.36 2,679 4,660 4.40 288 36.09 79.5 3,555 80.0% 70.45 56.36 2,079 4,660 4.40 288 36.09 79.5 3,555 80.0% 70.45 56.36 2,752 6.480 4.40 288 33.99 76.2 3,405 80.0% 70.45 56.36 2,593 6,886 4.40 288 33.99 76.2 3,405 80.0% 70.45 56.36 1,856 5,549 4.40 288 33.99 76.2 3,405 80.0% 70.45 56.36 1,856 5,549 4.40 288 34.99 <	322 (791) (1,843) (2,312) 322 (715) (2,292) (2,685) 322 (1,302) (2,197) (3,177) 322 (1,436) (1,856) (2,971) 322 (2,981) (2,635) (5,294) 172 (2,386) (2,549) (4,763) 172 (2,282) (403) (2,513) 172 (2,314) (1,307) (3,449) 172 (2,579) 438 (1,989) 172 (1,658) 359 (1,127) 172 (2,177) 381 (1,624) 162 (1,750,356) (708) (2,296) 570 439
2020 Jan 65.38 7.030 460 44.696 29.6 23.6 85% 1,108 47,746 Feb 65.38 7.030 460 41,812 25.1 21.4 83% 768 38,103 Apr 65.38 7.030 460 28,836 20.1 16.7 77% 414 35,465 Jun 65.38 7.030 460 28,836 20.1 16.7 77% 414 35,465 Jun 65.38 5.297 346 44,696 18.2 15.2 52% 499 47,898 Jul 65.38 5.297 346 43,254 22.4 17.4 76% 913 48,565 Aug 65.38 5.297 346 44,696 28,9 19.6 92% 1,145 42,102 Sep 65.38 5.297 346 43,254 24,24 17.4 76% 913 48,565 Sep 65.38 5.297 346 43,024 24,816,7 59% 399 1,145 42,102 Cott 65.38 5.297 346 43,024 24,816,7 59% 399 1,145 42,102 Dec 65.38 5.297 346 43,314 30.1 21.2 78% 10,022 Dec 65.38 5.297 346 43,314 30.1 21.2 78% 10,022 Dec 65.38 5.297 346 43,314 30.1 21.2 78% 10,022 Dec 65.38 5.297 346 43,936 43,314 30.1 21.2 78% 10,022 Dec 65.38 5.297 346 43,314 30.1 21.2 78% 10,022 Dec 65.38 5.297 346 43,936 43,314 30.1 21.2 78% 10,022 Dec 65.38 5.297 346 43,936 43,314 30.1 21.2 78% 10,022 Dec 65.38 5.297 346 43,936 43,314 30.1 21.2 78% 10,022 Dec 65.38 5.297 346 44,966 43,3 37.6 67% 1,852 49,986 44,996 43,3 37.6	6 29,582 24,75 6,805 43,43 732 296 1,028 2,955 3 27,292 42,00 6,805 43,43 1,146 296 1,442 2,670 3 24,586 42,00 6,805 43,43 1,001 296 1,297 2,413 3 23,837 42,00 6,805 43,43 975 296 1,271 2,229 7 24,586 42,00 6,805 43,43 1,033 296 1,328 2,588 2 33,165 42,00 6,805 43,43 1,329 296 1,625 2,996 2 33,178 40,75 6,805 43,43 1,329 296 1,626 2,996 2 28,23 40,75 6,805 43,43 1,071 296 1,868 2,102 2,823 40,75 6,805 43,43 30 296 1,268 2,102 2,2823 40,75 6,805	4.55 297 35.59 78.7 3,520 80.0% 71.58 57.26 2,734 6,551 4.55 297 35.59 78.7 3,292 80.0% 71.58 57.26 2,182 5,772 4.55 297 35.59 78.7 3,515 80.0% 71.58 57.26 2,684 6,467 4.55 297 35.35 78.4 2,260 80.0% 71.58 57.26 2,031 4,588 4.55 297 35.35 78.4 3,389 80.0% 71.58 57.26 2,781 6,468 4.55 297 33.55 75.5 3,374 80.0% 71.58 57.26 2,781 6,468 4.55 297 33.55 75.5 3,374 80.0% 71.58 57.26 2,811 6,68 4.55 297 33.55 75.5 3,374 80.0% 71.58 57.26 2,181 6,68 4.55 297 33.55 <td< td=""><td>162 (2,411.448) (1,706) (3,956) 570 439 162 (2,524.304) (740) (3,102) 570 439 162 (2,889.734) (1,326) (4,054) 439 162 (1,845.821) (734) (2,418) 439 162 (3,003) (1,472) (4,313) 439 49 (2,476) (1,453) (3,880) 439 49 (2,249) (763) (2,943) 439 49 (2,229) (763) (2,943) 439 49 (2,2876) 1,366 (1,461) 439 49 (2,276) 1,226 (228) 439 49 (2,176) 1,226 (228) 439 49 (2,176) 1,227 (792) 439 39 (1,348) (1,242) (2,250) 2,328</td></td<>	162 (2,411.448) (1,706) (3,956) 570 439 162 (2,524.304) (740) (3,102) 570 439 162 (2,889.734) (1,326) (4,054) 439 162 (1,845.821) (734) (2,418) 439 162 (3,003) (1,472) (4,313) 439 49 (2,476) (1,453) (3,880) 439 49 (2,249) (763) (2,943) 439 49 (2,229) (763) (2,943) 439 49 (2,2876) 1,366 (1,461) 439 49 (2,276) 1,226 (228) 439 49 (2,176) 1,226 (228) 439 49 (2,176) 1,227 (792) 439 39 (1,348) (1,242) (2,250) 2,328
2021 Jan 65.38 5.297 346 44.696 44.7 41.2 88% 1,956 50,237 Mar 65.38 5.297 346 44.696 38.2 31.7 85% 1,495 46.671 Apr 65.38 5.297 346 44.696 38.2 31.7 85% 1,495 46.671 Apr 65.38 5.297 346 28.836 28.1 24.3 76% 805 36.2 Jun 65.38 4.631 303 43.254 45.1 29.4 94% 1,732 47,173 Apr 65.38 4.631 303 44.696 59.8 40.2 92% 2,381 24.256 Apr 65.38 4.631 303 44.696 59.8 40.2 92% 2,381 24.256 Apr 65.38 4.631 303 30.278 53.9 42.8 81% 1,172 Apr 65.38 4.631 303 43.254 53.9 42.8 81% 1,172 Apr 65.38 4.631 303 43.254 53.9 42.8 81% 1,172 Apr 65.38 4.631 303 43.254 53.9 42.8 81% 1,172 Apr 65.38 4.631 303 43.254 53.9 42.8 81% 1,172 Apr 65.38 4.631 303 43.254 53.9 42.8 81% 1,172 Apr 65.38 4.631 303 4.631 20.1 68.8 78% 2.477 Apr 65.38 4.631 303 4.696 121.5 108.0 37% 4.442 44.696	8 31 (0.31) 37 (25) 3,204 38.50 1,156 123 1,279 4,793 3 3,093 37 (25) 3,204 38.50 1,152 123 1,276 3,117 3 26,763 37 (25) 3,204 38.50 997 123 1,120 2,272 2 23,093 37 (25) 3,204 38.50 1,064 123 1,187 3,222 2 3,472 37 (25) 3,204 38.50 1,247 123 1,370 3,506 3,4,286 38.00 3,204 38.50 1,260 123 1,384 4,068 4,433 38.00 3,204 38.50 928 123 1,426 4,015 26,002 38.00 3,204 38.50 928 123 1,426 4,015 26,002 38.00 3,204 38.50 988 123 1,426 4,015 26,002 38.00 3,204 38.50 988	4.70 307 31.77 72.6 3.246 75.0% 72.51 54.38 2.732 6.286 4.70 307 31.77 72.6 2.932 75.0% 72.51 54.38 2.487 5.707 4.70 307 30.70 70.9 2.045 75.0% 72.51 54.38 2.588 6.087 4.70 307 30.70 70.9 2.045 75.0% 72.51 54.38 2.703 6.180 4.70 307 30.70 70.9 3.0% 75.0% 72.51 54.38 2.703 6.180 4.70 307 30.70 70.9 3.088 75.0% 72.51 54.38 2.703 6.180 4.70 307 31.02 71.4 3.193 75.0% 72.51 54.38 2.565 5.940 4.70 307 31.02 71.4 3.193 75.0% 72.51 54.38 1.319 4.819 4.70 307 31.02 <t< td=""><td> 39</td></t<>	39
2022 Jan 65.38 4.631 303 44.696 171.6 145.7 88% 6.173 44.696 Mar 65.38 4.631 303 44.636 102.5 89.6 85% 3.637 44.636 Mar 65.38 4.631 303 44.636 102.5 89.6 85% 3.637 44.636 May 65.38 4.631 303 28.836 58.8 46.1 76% 1,140 28.935 Jun 65.38 3.800 248 44.696 43.9 33.9 77% 1,325 Jul 65.38 3.800 248 44.696 65.3 40.6 99% 2,193 44.696 Sep 65.38 3.800 248 44.696 56.3 40.6 99% 2,193 44.696 Cot 65.38 3.800 248 30.278 47.5 32.7 72% 1,225 19.425 Nov 65.38 3.800 248 43.314 65.3 49.8 78% 1,935 Dec 65.38 3.800 248 44.696 92.5 75.3 87% 3.216 Total 72% 72	0 30,677 38.80 2.956 38.60 1,184 114 1,288 6.865 28.897 38.00 2,956 38.60 1,154 114 1,268 6.208 6 28.897 38.00 2,956 38.60 992 114 1,106 2,548 6 25.683 38.60 992 114 1,105 2,784 4 29.122 38.60 2,956 38.60 991 114 1,105 2,784 4 29.122 38.60 2,956 38.60 1,124 114 1,258 3,114 3,145 36.17 3,788 20 2,956 38.60 1,343 114 1,510 3,895 27,744 38.60 2,956 38.60 1,343 114 1,457 3,788 27,743 38.60 2,956 38.60 1,1071 114 1,145 2,259 26.582 38.60 2,956 38.60 1,1026 114 1,141 2,274 3,508 35.60 35.60 35.60 35.60 35.60 1,102 114 1,217 3,400 35.60 35.60 35.60 35.60 1,354 114 1,468 4,952	4.85 317 31.50 72.2 3.227 75.0% 73.60 55.20 2.467 6.011 4.85 317 31.50 72.2 2.215 75.0% 73.60 55.20 2.246 6.004 4.85 317 31.50 72.2 2.223 75.0% 73.60 55.20 2.2464 6.004 4.85 317 31.50 72.2 2.022 75.0% 73.60 55.20 2.2467 6.011 4.85 317 31.50 72.2 3.227 75.0% 73.60 55.20 2.2467 6.011 4.85 317 31.50 72.2 3.227 75.0% 73.60 55.20 2.2467 6.011 4.85 317 31.50 72.2 3.227 75.0% 73.60 55.20 2.2467 6.011 4.85 317 31.50 72.2 3.227 75.0% 73.60 55.20 2.2467 6.011 4.85 317 31.50	(14) 2.946 (1,109) 1,823 1,112 (14) 2.350 (930) 1,405 1,112 (14) 415 (1,196) (795) 1,112 (14) (942) (486) (1,443) 1,112 (14) (1,901) (1,502) (3,277) 1,112 (69) (1,991) (957) (2,174) 1,112 (69) (1,144) (1,011) (2,223) 1,112 (69) (1,388) 13 (1,854) 1,112 (69) (1,192) 1,217 (44) 1,112 (78) (11) (999) (1,089) 1,112
2023 Jan 65.38 3.800 248 44.696 122.1 108.7 88% 4.501 44.696 Mar 65.38 3.800 248 44.636 69.0 55.5 85% 2.357 44.636 Mar 65.38 3.800 248 44.696 37.1 26.8 57.5 85% 2.357 44.636 May 65.38 3.800 248 44.696 37.1 26.8 77% 1.092 44.696 Jun 65.38 2.001 131 43.254 39.1 28.0 94% 1.361 43.254 Aug 65.38 2.001 131 44.696 50.5 34.7 96% 1.708 44.696 Sep 65.38 2.001 131 44.696 50.5 34.7 97.7 27.5 99% 1.708 44.696 Nov 65.38 2.001 131 43.254 39.1 22.3 96% 1.708 44.696 Nov 65.38 2.001 131 43.254 39.1 23.3 96% 1.708 44.696 Nov 65.38 2.001 131 44.696 50.5 34.7 97.7 27.5 994 19.422 Dec 65.38 2.001 131 44.696 60.5 64.8 87% 2.770 44.696 105.3 96.2 87% 2.770 44.696 105.3 96.2 87% 2.770 44.696 105.3 96.2 87% 2.770 10.5 87% 10.5 87% 2.770 10.5 87% 10.5 87% 2.770 10.5 87% 10.5 8	0 32,680 33.00 2,956 33.00 1,078 98 1,176 5,335 6 31.83 6 33.00 3,05 6 33.00 3,05 6 33.00 3,05 6 33.00 3,05 6 33.00 3,05 6 33.00 912 98 1,148 3,75 6 27,650 33.00 2,956 33.00 910 98 1,007 2,348 4 31,254 33.00 2,956 33.00 910 98 1,007 2,348 6 38,834 33.00 2,956 33.00 1,031 98 1,259 2,621 6 38,834 33.00 2,956 33.00 1,282 98 1,379 3,286 6 37,342 33.00 2,956 33.00 1,282 98 1,379 3,286 37,342 33.00 2,956 33.00 1,232 98 1,379 3,286	5.00 327 32.00 73.0 3.263 75.0% 74.70 56.03 2.504 6.094 5.00 327 32.00 73.0 2.947 75.0% 74.70 56.03 2.501 6.086 5.00 327 32.00 73.0 3.258 75.0% 74.70 56.03 2.501 6.086 5.00 327 32.00 73.0 3.263 75.0% 74.70 56.03 2.501 6.086 5.00 327 32.00 73.0 3.263 75.0% 74.70 56.03 2.504 6.094 5.00 327 32.00 73.0 3.263 75.0% 74.70 56.03 2.504 6.094 5.00 327 32.00 73.0 3.263 75.0% 74.70 56.03 2.504 6.094 5.00 327 32.00 73.0 3.268 75.0% 74.70 56.03 2.504 6.094 5.00 327 32.00 <	(78) 1,238 (1,193) (33) 1,112 (78) 964 (1,086) (201) 1,112 (78) (901) (1,353) (2,332) 1,112 (78) (1,267) (606) (1,951) 1,112 (78) (2,170) (1,497) (3,746) 1,112 (196) (1,796) (1,294) (3,287) 1,112 (196) (1,487) (1,125) (2,808) 1,112 (196) (1,555) (1,174) (2,925) 1,112 (196) (1,264) (6) (2,367) 1,112 (196) (1,474) 1,041 (629) 1,112 (196) (1,528) 1,112 (611) 1,112 (206) (493) (1,161) (1,860) 1,112

Market Revenues Contract Payments Net Revenues

			<u>(</u>	Capacity					Ener	gy			REC	s			Capacity	Ener Mkt	gy Floor	Ī		RECs							
			90.0%				90.0%	90.0%	11/5/21			90.0%	(After		Incl.	Total		90.0%	52.5			Buybacl	k Option		Total	-	\$(000))	
		FCA	(Net NHEC)			Gen	(Net NHEC)	(Net NHEC)	7x24	Lemp-Hub		(Net NHEC)	Option)		Premium	Revenue	90%	Contract					Premium		Payments				
Year	Month	MW	MW		\$(000)	MWh/Hr	MWh/Hr	MWh	\$/MWh	Price Ratio	\$(000)	RECs	RECs	\$/REC	\$(000)	\$(000)	\$(000)	\$/MWh			\$/REC	Amount	\$/REC	\$(000)	\$(000)	Capacity		RECs	Total
	Nov	8.235	7.41	4.631	34	9.4	8.5	6,131	72.9	100%	446	6,131	3,065	38.50	124	605	31	65.7	403	3,065	10.00	50.0%	2.00	31	464	3	44	93	141
	Dec	8.235	7.41	4.631	34	9.6	8.7	6,447	114.7	97%	720	6,447	3,223	38.50	131	885	31	103.2	665	3,223	10.00	50.0%	2.00	32	728	3	55	98	157
2022	Jan	8.235	7.41	4.631	34	8.8	7.9	5,880	157.4	98%	909	5,880	2,940	38.60	119	1,062	31	141.6	833	2,940	10.00	50.0%	2.00	29	893	3	76	90	169
	Feb	8.235	7.41	4.631	34	8.2	7.3	4,934	145.7	103%	741	4,934	2,467	38.60	100	875	31	131.2	647	2,467	10.00	50.0%	2.00	25	703	3	94	75	173
	Mar	8.235	7.41	4.631	34	10.0	9.0	6,671	96.0	100%	642	6,671	3,335	38.60	135	812	31	86.4	576	3,335	10.00	50.0%	2.00	33	640	3	66	102	172
	Apr	8.235	7.41	4.631	34	9.1	8.2	5,898	52.0	101%	309	5,898	2,949	38.60	120	463	31	52.5	310	2,949	10.00	50.0%	2.00	29	370	3	(0)	90	93
	May	8.235	7.41	4.631	34	7.1	6.4	4,783	38.4	99%	182	4,783	2,391	38.60	97	313	31	52.5	251	2,391	10.00	50.0%	2.00	24	306	3	(69)	73	7
	Jun	2.824	2.54	3.800	10	5.2	4.7	3,395	40.0	101%	138	3,395	1,697	38.60	69	216	9	52.5	178	1,697	10.00	50.0%	2.00	17	204	1	(41)	52	12
	Jul	2.824	2.54	3.800	10	4.0	3.6	2,651	49.9	102%	134	2,651	1,325	38.60	54	198	9	52.5	139	1,325	10.00	50.0%	2.00	13	161	1	(5)	41	37
	Aug	2.824	2.54	3.800	10	3.9	3.5	2,635	48.4	102%	130	2,635	1,318	38.60	54	193	9	52.5	138	1,318	10.00	50.0%	2.00	13	160	1	(8)	40	33
	Sep	2.824	2.54	3.800	10	6.4	5.7	4,136	39.6	102%	167	4,136	2,068	38.60	84	261	9	52.5	217	2,068	10.00	50.0%	2.00	21	247	1	(50)	63	14
	Oct	8.233	7.41	3.800	28	8.4	7.6	5,630	41.0	101%	234	5,630	2,815	38.60	114	377	25	52.5	296	2,815	10.00	50.0%	2.00	28	349	3	(61)	86	27
	Nov	8.233	7.41	3.800	28	9.4	8.5	6,131	57.0	100%	349	6,131	3,065	38.60	124	501	25	52.5	322	3,065	10.00	50.0%	2.00	31	378	3	27	94	123
	Dec	8.233	7.41	3.800	28	9.6	8.7	6,447	83.0	97%	521	6,447	3,223	38.60	131	681	25	74.7	482	3,223	10.00	50.0%	2.00	32	539	3	40	99	141
2023	Jan	8.233	7.41	3.800	28	8.8	7.9	5,880	114.7	98%	663	5,880	2,940	33.00	103	794	25	103.3	607	2,940	10.00	50.0%	2.00	29	662	3	55	74	132
	Feb	8.233	7.41	3.800	28	8.2	7.3	4,934	108.3	103%	550	4,934	2,467	33.00	86	665	25	97.4	481	2,467	10.00	50.0%	2.00	25	531	3	70	62	134
	Mar	8.233	7.41	3.800	28	10.0	9.0	6,671	62.2	100%	416	6,671	3,335	33.00	117	561	25	56.0	373	3,335	10.00	50.0%	2.00	33	432	3	43	83	129
	Apr	8.233	7.41	3.800	28	9.1	8.2	5,898	38.3	101%	227	5,898	2,949	33.00	103	359	25	52.5	310	2,949	10.00	50.0%	2.00	29	364	3	(82)	74	(6)
	May	8.233	7.41	3.800	28	7.1	6.4	4,783	31.6	99%	150	4,783	2,391	33.00	84	262	25	52.5	251	2,391	10.00	50.0%	2.00	24	300	3	(101)	60	(39)
	Jun	2.582	2.32	2.001	5	5.2	4.7	3,395	33.4	101%	115	3,395	1,697	33.00	59	179	4	52.5	178	1,697	10.00	50.0%	2.00	17	199	0	(63)	42	(20)
	Jul	2.582	2.32	2.001	5	4.0	3.6	2,651	41.5	102%	112	2,651	1,325	33.00	46	163	4	52.5	139	1,325	10.00	50.0%	2.00	13	157	0	(27)	33	6
	Aug	2.582	2.32	2.001	5	3.9	3.5	2,635	39.7	102%	107	2,635	1,318	33.00	46	157	4	52.5	138	1,318	10.00	50.0%	2.00	13	156	Ü	(32)	33	2
	Sep	2.582	2.32	2.001	5	6.4	5.7	4,136	32.1	102%	135	4,136	2,068	33.00	72	213	4	52.5	217	2,068	10.00	50.0%	2.00	21	242	Ü	(82)	52	(30)
	Oct	8.177	7.36	2.001	15	8.4	7.6	5,630	34.1	101%	195	5,630	2,815	33.00	99	308	13	52.5	296	2,815	10.00	50.0%	2.00	28	337	1	(101)	70	(29)
	Nov	8.177	7.36	2.001	15	9.4	8.5	6,131	48.1 71.5	100% 97%	294 449	6,131	3,065	33.00	107	417	13 13	52.5	322	3,065	10.00	50.0%	2.00	31	366	1	(27) 34	77	51
	Dec	8.177	7.36	2.001	15	9.6	8.7	6,447	71.5	97%	449	6,447	3,223	33.00	113	577	13	64.4	415	3,223	10.00	50.0%	2.00	32	460	1	34	81	116

100.5

		Market Revenues	Contract Payments	Net Revenues	
	Capacity	Energy	Short-Term Long-Term	Then-Cu Fwd Energ	y Prcs
Year Month	FCA MW ST ST GH LT \$/kW-m		Assumed apacity Energy Total apacity ES Rate \$(000) Capacity Energy Payments \$(000) c/kWh Mkt GH \$(000) \$/MWh \$(000) \$(000)	nents <u>ST</u> <u>ST GH</u> <u>LT</u> <u>Check</u> (frm FBV	W-3)
Nov Dec	5.081 3.888 6.798 4.631 5.081 3.888 6.798 4.631		24 8.826 274 392 28 65.65 264 981 24 8.826 509 463 28 103.21 430 1,455	1 (17) 297 297 0 342 392 (50) 325 293 33 964 981 (17) 0 42.8	
2022 Jan Feb Mar Apr May Jun Jul Aug Sep Oct Nov	5.081 3.888 4.767 4.631 5.081 3.888 4.767 4.631 5.081 3.888 4.767 4.631 5.081 3.888 4.767 4.631 5.081 3.888 4.767 4.631 5.081 3.889 4.767 4.631 5.081 3.889 4.767 4.631 4.246 1.807 2.853 3.800 4.246 1.807 2.853 3.800 4.246 1.807 2.853 3.800 5.202 3.793 4.377 3.800 5.202 3.793 4.377 3.800 5.202 3.793 4.377 3.800	34	24 8.826 612 405 20 141.63 470 1.530 24 11.019 500 447 20 131.16 379 13.72 24 11.019 405 550 20 86.37 241 1.239 24 11.019 190 642 20 48.63 173 111.23 24 11.019 190 642 20 34.58 123 998 16 11.019 193 362 10 34.92 22 618 16 11.019 121 325 10 44.92 22 618 16 11.019 180 6283 10 35.62 64 459 20 11.019 190 346 15 36.90 77 56 20 11.019 190 486 15 36.90 77 56 20 11.019 399 578 15 74.74	70 206 524 524 0 609 447 162 443 399 44 1,576 1,370 206 0 99 (24) 429 429 0 697 5053) 290 261 29 1,215 1,239 (24) (0) 199 (301) 281 281 0 322 645 (322) 215 193 21 818 1,119 (301) 0 88 (385) 213 213 0 242 642 (400) 159 143 16 614 986 (385) 0 66 (277) 159 159 0 175 465 (289) 125 112 12 459 736 (277) 0 88 (180) 155 155 0 171 362 (191) 113 101 11 438 618 (180) 0 9 (166) 102 102 0 108 283 (174) 82 74 8 292 450 (166) 0 9 (166) 102 102 103 243 40 (203) 102 92 10 374 566 (192) 0 6 (192) 129 129 12 127 487 487 487 48 6 (192) 0 6 (192) 2 243 4 0 267 489 (222) 100 162 18 681 88 (204) 0	
2023 Jan Feb Mar Apr May Jun Jul Aug Sep Oct Nov Dec	5.201 3.783 1.955 3.800 5.202 3.783 1.955 3.800 5.203 3.783 1.955 3.800 5.203 3.783 1.955 3.800 5.203 3.783 1.955 3.800 5.820 3.783 1.955 3.800 5.837 1.520 1.862 2.001 5.837 1.520 1.862 2.001 5.837 1.520 1.862 2.001 5.837 1.520 1.862 2.001 7.445 3.914 1.955 2.001 7.445 3.914 1.955 2.001 7.445 3.914 1.955 2.001 7.445 3.914 1.955 2.001	42	20 11.019 446 500 7 103.27 151 1,130 20 8.190 372 332 7 97.43 124 854 20 8.190 183 400 7 437 69 767 73 74 44 58 767 72 72 74 74 74 74 75 75 72 74 74 75	4 136 392 392 0 454 332 121 145 130 14 990 854 136 0 7 (76) 283 283 0 355 409 (84) 84 75 8 691 767 (76) 0 18 (234) 210 210 0 238 479 (241) 70 63 7 518 751 (234) 0 5 (273) 176 176 0 199 477 (729) 57 51 6 432 70 (273) 0 7 (197) 131 131 0 144 345 (201) 46 41 5 320 517 (197) 0 3 (126) 127 127 0 139 299 (130) 41 37 4 307 433 (126) 0 1 (118) 111 111 0 120 242 (122) 32 29 3 263 381 (118) 0 8 (122) 81 81 0 85 210 (125) 29 26 3 196 318 (122) 0 4 (139) 105 105 0 115 257 (142) 35 32 4 255 394 (139) 0 7 (136) 196 196 0 221 333 (142) 65 58 6 481 617 (136) 0	

2.001

https://puc.nh.gov/Sustainable%20Energy/Renewable_Portfolio_Standard_Program.htm

The RPS requirement increases from 4% in 2008 to 25.2% in 2025 and thereafter. The RPS obligations by class and year are as follows:

Renewable Portfolio Standard Obligations											
Calendar Year	Total RPS Requirement	Class I Non- Thermal*	Class I Thermal	Total Class I	Class II	Class III	Class IV				
2008	4.00%	0.00%	0.00%	0.00%	0.00%	3.50%	0.50%				
2009	6.00%	0.50%	0.00%	0.50%	0.00%	4.50%	1.00%				
2010	7.54%	1.00%	0.00%	1.00%	0.04%	5.50%	1.00%				
2011	9.58%	2.00%	0.00%	2.00%	0.08%	6.50%	1.00%				
2012	5.55%	3.00%	0.00%	3.00%	0.15%	1.40%	1.00%				
2013	5.80%	3.80%	0.00%	3.80%	0.20%	0.50%	1.30%				
2014	7.20%	4.60%	0.40%	5.00%	0.30%	0.50%	1.40%				
2015	8.30%	5.40%	0.60%	6.00%	0.30%	0.50%	1.50%				
2016	8.50%	5.60%	0.60%	6.20%	0.30%	0.50%	1.50%				
2017	17.60%	6.80%	1.00%	7.80%	0.30%	8.00%	1.50%				
2018	18.70%	7.50%	1.20%	8.70%	0.50%	8.00%	1.50%				
2019	19.70%	8.20%	1.40%	9.60%	0.60%	8.00%	1.50%				
2020	20.70%	8.90%	1.60%	10.50%	0.70%	8.00%	1.50%				
2021	21.60%	9.60%	1.80%	11.40%	0.70%	8.00%	1.50%				
2022	22.50%	10.30%	2.00%	12.30%	0.70%	8.00%	1.50%				
2023	23.40%	11.00%	2.20%	13.20%	0.70%	8.00%	1.50%				
2024	24.30%	11.90%	2.20%	14.10%	0.70%	8.00%	1.50%				
2025 and thereafter	25.20%	12.80%	2.20%	15.00%	0.70%	8.00%	1.50%				

^{*} Beginning January 1, 2018, a provider of electricity may use certificates issued based on the production of biodiesel in New Hampshire to meet up to 12.5% of the provider's Non-Thermal Class I portfolio standard requirements in any given year.

If the electricity providers are not able to meet the RPS requirements by purchasing or acquiring renewable energy certificates, they must pay alternative compliance payments (ACPs). The alternative compliance payment prices by class are:

Inflation Adjusted Alternative Compliance Payment Rate (\$ per Megawatt Hour)										
	2018	2019	2020	2021	2022					
Class I (Non-Thermal)	\$56.54	\$57.15	\$57.61	\$57.99	\$59.12					
Class I Thermal	\$25.69	\$25.97	\$26.18	\$26.35	\$26.86					
Class II	\$56.54	\$57.15	\$57.61	\$57.99	\$59.12					
Class III	\$55.00	\$55.00	\$34.54	\$34.99	\$36.36					
Class IV	\$28.00	\$28.60	\$29.06	\$29.44	\$30.59					

In accordance with RSA 362-F:10, III. (a), the ACPs for Class IV are adjusted by the Consumer Price Index and for Classes I and II by ½ of the Consumer Price Index. In accordance with RSA 362-F:10, III. (b), the Class III ACP is \$45 for 2015, and 2016; and \$55 for 2017, 2018, and 2019.

Class I - New Renewable Energy. Sources producing electricity or "useful thermal energy" (i.e., Class I Thermal) generated by any of the following resources, provided the generator began operation after January 1, 2006, except as noted below:

- Wind energy;
- Hydrogen derived from biomass fuels or methane gas;
- Ocean thermal, wave, current, or tidal energy;
- Methane gas;
- Eligible biomass fuels (including the biomass share of certain generators co-fired with fossil fuels);
- Solar-electric energy not used to satisfy the minimum Class II obligation;
- The incremental new production of electricity in any year from an eligible biomass, eligible methane source, or hydroelectric generating facility of any capacity, over its historical generation baseline;
 - The production of electricity from Class III or IV sources that have been restored through significant investment.

Class I Thermal- Useful Thermal Energy. Class I Thermal resources must be used to meet a set percentage of the total Class I RPS obligation as outlined in RSA 362-F:3. Eligible Class I Thermal sources include the following technologies that began operation after January 1, 2013 except as noted below:

- $\bullet \text{Geothermal systems that began producing thermal energy; } \\$
- $\bullet \textbf{Solar-thermal systems that produce useful thermal energy only;} \\$
- Eligible biomass generators that meet emissions criteria;
- The production of useful thermal energy from certain biomass thermal sources which began operation prior to January 1, 2013 and have been upgraded or replaced through significant investment.
- Class II New Solar- Solar technologies; provided the electric generator began operation after January 1, 2006.

Class III - Existing Biomass/Methane. Eligible biomass systems of 25 megawatts (MW) or less, and methane gas, provided the generator began operation before January 1, 2006. Methane gas sources which began operation prior to 2006 and exceed an aggregated gross nameplate capacity of 10 MW at any single landfill site are not eligible.

Class IV - Existing Small Hydroelectric. Hydro facilities up to 5 MW, provided the generator began operation before January 1, 2006, and complies with certain environmental protection criteria; and hydroelectric facilities up to 1 MW that are interconnected to the distribution grid in New Hampshire. Please note that the Commission has issued an Order waiving the PUC's administrative rule requiring certain Class IV facilities to have installed upstream and downstream diadromous fish passages. See Order 25,394.

Line #	Docket No. Filing	Date	Attachment/Source	RPS Component		1	Forecast Period	i	Reference
1 2			FBW-4, Bates Page 47	Forecast Sales - MWh D82/INITIAL%20FILING%20-%20PE		84,038	Jan, 2020 321,588	Aug'19 - Jan''. 1,705,6	26 Attachment/Source input
3	ingo://www.poo.iii.g	Omroge	indici yi Bookotbig Ed 10/10	REC Requirements					
4 5				Class I - Thermal		3,491 19,377	28,621 5,145	142,1 24,5	
6				Class II		8,304	2,251	10,5	55 Line 2 x RPS Obligation %age
7 8				Class III Class IV		10,723 20,761	25,727 4,824	136,4: 25,5	
9				REC Inventory					
10				Class I		-	-		
11 12				Class I - Thermal Class II		-	-		
13				Class III		-	-	-	
14				Class IV		-	-	-	
15				REC Inventory Cost (\$/REC)					
16 17				Class I - Thermal				s - s -	
18 19				Class III				\$ - \$ -	
20				Class IV				\$ -	
21				REC Cost					
22				Class I			\$ 708,378	\$ 2,949,83	
23 24				Class I - Thermal Class II)3,209 15,324	\$ 136,302 \$ 50,650	\$ 639,5 \$ 195,9	
25 26				Class III Class IV		52,114 55,345	\$ 1,029,082 \$ 125,419	\$ 5,181,19 \$ 680,76	
27				Class IV		07,441	\$ 2,049,831	\$ 9,647,2	
20				Comment Manhot Poisson 6/DEC					
28 29				Current Market Prices - \$/REC Class I	\$		\$ 24.75	\$ 20.	
30 31				Class I - Thermal Class II			\$ 26.49 \$ 22.50	\$ 26.0 \$ 18.:	
32				Class III	\$	37.50	\$ 40.00	\$ 37.5	O7 Attachment/Source input
33				Class IV	\$	26.75	\$ 26.00	\$ 26.0	Attachment/Source input
34				RPS Rate Adder - c/kWh					
35 36				Class I - Thermal		0.162	0.220 0.042	0.1	
37 38				Class II Class III		0.011	0.016 0.320	0.0	
39				Class IV		0.040	0.039	0.0	
40				Total RPS Adder - c/kWh		0.549	0.637	0.5	57 Sum of Lines 35 to 39
41 42	DE 19-082 12/5/2	2019	FBW-4, Bates Page 26	Forecast Sales - MWh				Feb-Jul, 202 1,628,9	0 81 Attachment/Source input
43				082/TESTIMONY/19-082 2019-12-0	5_EVERSO	URCE A	TT TESTIMON		•
44				REC Requirements Class I				144,9	
45 46				Class I - Thermal Class II				26,0 11,4	
47				Class III				130,3	8 Line 42 x RPS Obligation %age
48				Class IV				24,4	Line 42 x RPS Obligation %age
49 50				REC Inventory Class I					
51				Class I - Thermal				-	
52 53				Class III				-	
54				Class IV				-	
55				REC Inventory Cost (\$/REC)					
56				Class I				s -	
57 58				Class I - Thermal Class II				s - s -	
59 60				Class III Class IV				\$ - \$ -	
61 62				REC Cost Class I				\$ 6,089,13	1 Line 44 x Line 69
63 64				Class I - Thermal Class II				\$ 683,6	51 Line 45 x Line 70
65				Class III				\$ 393,39 \$ 4,886,94	13 Line 47 x Line 72
66				Class IV				\$ 635,30 \$ 12,688,4	
67								\$ 12,688,43	26 Sum of Lines 62 to 66
68 69				Current Market Prices - \$/REC Class I				\$ 42.0	00 Attachment/Source input
70				Class I - Thermal				\$ 26.3	23 Attachment/Source input
71 72				Class II Class III				\$ 34.: \$ 37.:	
73				Class IV				\$ 26.0	
74				RPS Rate Adder - c/kWh					
75 76				Class I - Thermal				0.3	
77				Class II				0.02	24 Line 64 / Line 42 / 10
78 79				Class III Class IV				0.30	
80				Total RPS Adder - c/kWh				0.7	9 Sum of Lines 75 to 79
						262			
81 82	DE 20-054 6/11/2	2020	FBW-4, Bates Page 25	Forecast Sales - MWh	Aug-Dec	19,057	Jan, 2021 335,310	Aug'20 - Jan'. 1,754,3	
				054/INITIAL%20FILING%20-%20PE					
83 84				REC Requirements Class I		26,296	32,190	158,4	Line 82 x RPS Obligation %age
85 86				Class I - Thermal Class II		22,705 9,933	6,036 2,347	28,74 12,23	40 Line 82 x RPS Obligation %age
87				Class III	11	3,525	26,825	140,3	19 Line 82 x RPS Obligation %age
88				Class IV	2	21,286	5,030	26,3	6 Line 82 x RPS Obligation %age
89				REC Inventory					
90 91				Class I Class I - Thermal		-	-	-	
92 93				Class II Class III		-	-	-	
94				Class IV		-	-	-	
95				REC Inventory Cost (\$/REC)					
96				Class I	\$	-	s -	\$ -	

97 98							
99		Class II - Thermal Class II Class III	S - S -	\$ - \$ - \$ -	S - S -		
100		Class IV	š -	\$ -	\$ -		
101 102 103		REC Cost Class I Class I - Thermal	\$ 5,146,565 \$ 594,415	\$ 1,142,736 \$ 159,279	\$ 6,289,301 \$ 753,694	Line 84 x Line 109 Line 85 x Line 110	
104 105		Class II Class III	\$ 342,702 \$ 3,973,360	\$ 82,268 \$ 958,987	\$ 424,971 \$ 4,932,346	Line 86 x Line 111 Line 87 x Line 112	
106 107		Class IV	\$ 457,646 \$ 10,514,687	\$ 119,454 \$ 2,462,725	\$ 577,100 \$ 12,977,412	Line 88 x Line 113 Sum of Lines 102 to 106	
108 109		Current Market Prices - \$/REC Class I	\$ 40.75	\$ 35.50	\$ 39.68	Attachment/Source input	
110 111		Class I - Thermal Class II	\$ 26.18 \$ 34.50	\$ 26.39 \$ 35.05	\$ 26.22 \$ 34.61	Attachment/Source input Attachment/Source input	
112 113		Class III Class IV		\$ 35.75 \$ 23.75	\$ 35.14 \$ 21.93	Attachment/Source input Attachment/Source input	
114 115		RPS Rate Adder - c/kWh Class I	0.363	0.341	0.358	Line 102 / Line 82 / 10	
116 117 118		Class II - Thermal Class II Class III	0.042 0.024 0.280	0.048 0.025 0.286	0.043 0.024 0.281	Line 103 / Line 82 / 10 Line 104 / Line 82 / 10 Line 105 / Line 82 / 10	
119 120		Class IV Total RPS Adder - c/kWh	0.032	0.036	0.033	Line 105 / Line 82 / 10 Sum of Lines 115 to 119	
121					E-b b-1 2021		
122	DE 20-054 12/10/2020 FBW-4, Bates Page 26 https://www.puc.nh.gov/Regulatory/Docketbk/2020/20-	054/MOTIONS-OBJECTIONS/20-05	4 2020-12-10 EVE	RSOURCE ATT	Feb-Jul, 2021 1,723,966 TESTIMONY WHI		
123 124 125		REC Requirements Class I Class I - Thermal			165,501 31,031	Line 122 x RPS Obligation %age Line 122 x RPS Obligation %age	
126 127		Class III			12,068 137,917	Line 122 x RPS Obligation %age Line 122 x RPS Obligation %age	
128		Class IV REC Inventory			25,859	Line 122 x RPS Obligation %age	
129 130 131		REC Inventory Class I Class I - Thermal					
132 133		Class III Class IV					
134 135		Class IV REC Inventory Cost (\$/REC)			-		
136 137 138		Class I - Thermal Class II			\$ - \$ - \$ -		
139 140		Class III Class IV			s - s -		
141 142		REC Cost Class I			\$ 6,164,903	Line 124 x Line 149	
143 144		Class I - Thermal Class II			\$ 817,367 \$ 360,102	Line 125 x Line 150 Line 126 x Line 151	
145 146		Class III Class IV			\$ 4,930,543 \$ 614,163	Line 127 x Line 152 Line 128 x Line 153	
147 148		Current Market Prices - \$/REC			\$ 12,887,078	Sum of Lines 142 to 146	
149 150		Class I Class I - Thermal			\$ 37.25 \$ 26.34	Attachment/Source input Attachment/Source input	
151		Class III			\$ 29.84 \$ 35.75 \$ 23.75	Attachment/Source input Attachment/Source input Attachment/Source input	
152 153		Class IV					
153 154		RPS Rate Adder - c/kWh					
153 154 155 156					0.358 0.047	Line 142 / Line 122 / 10 Line 143 / Line 122 / 10	
153 154 155 156 157 158 159		RPS Rate Adder - c/kWh Class I Class I - Thermal Class II Class III Class IV			0.358 0.047 0.021 0.286 0.036	Line 142 / Line 122 / 10 Line 143 / Line 122 / 10 Line 144 / Line 122 / 10 Line 145 / Line 122 / 10 Line 146 / Line 122 / 10	
153 154 155 156 157 158		RPS Rate Adder - c/kWh Class I Class I - Thermal Class II Class III			0.358 0.047 0.021 0.286	Line 142 / Line 122 / 10 Line 143 / Line 122 / 10 Line 144 / Line 122 / 10 Line 145 / Line 122 / 10	
153 154 155 156 157 158 159	DE 21-077 6/17/2021 FBW-4, Bates Page 24	RPS Rate Adder - c/kWh Class I Class I - Thermal Class II Class III Class III Class IV Total RPS Adder - c/kWh Forecast Sales - MWh	Aug-Dec, 2021 1,434,380	<u>Jan, 2022</u> 336,096	0.358 0.047 0.021 0.286 0.036 0.748 Aug21 - Jan22 1,770,476	Line 142 / Line 122 / 10 Line 143 / Line 122 / 10 Line 144 / Line 122 / 10 Line 145 / Line 122 / 10 Line 146 / Line 122 / 10 Sum of Lines 155 to 159 Attachment/Source input	ACP - 2021
153 154 155 156 157 158 159 160	DE 21-077 6/17/2021 FBW-4, Bates Page 24 https://www.puc.nh.gov/Regulatory/Dockethi/2021/21-1	RPS Rate Adder - c/kWh Class I Class I - Thermal Class II Class III Class III Class IV Total RPS Adder - c/kWh Forecast Sales - MWh	1,434,380	336,096	0.358 0.047 0.021 0.286 0.036 0.748 Aug21 - Jan22 1,770,476	Line 142 / Line 122 / 10 Line 143 / Line 122 / 10 Line 144 / Line 122 / 10 Line 145 / Line 122 / 10 Line 146 / Line 122 / 10 Sum of Lines 155 to 159 Attachment/Source input	<u>ACP - 2021</u>
153 154 155 156 157 158 159 160 161 162 163 164 165 166		RPS Rate Adder - c/kWh Class I Class II Class III Class III Class III Class III Total RPS Adder - c/kWh Total RPS Adder - c/kWh Forecast Sales - MWh 777/NINTIAL 920FLING\$520-\$20PE REC Requirements Class I Class I - Thermal Class II	1,434,380 TITION/21-077 202 137,701 25,819 10,041	336,096 1-06-17 EVERS 34,618 6,722 2,353	0.358 0.047 0.021 0.286 0.036 0.748 Aug21 - Jan22 1,770,476 OURCE ATT TEST 172,318 32,541 12,393	Line 142 / Line 122 / 10 Line 143 / Line 122 / 10 Line 144 / Line 122 / 10 Line 145 / Line 122 / 10 Line 146 / Line 122 / 10 Sum of Lines 155 to 159 Attachment/Source input TIMONY WHITE PDF Line 162 x RPS Obligation %age Line 162 x RPS Obligation %age Line 162 x RPS Obligation %age Line 162 x RPS Obligation %age Line 162 x RPS Obligation %age	<u>ACP - 2021</u>
153 154 155 156 157 158 159 160 161 162 163 164 165		RPS Rate Adder - c/kWh Class I Class I - Thermal Class II Class II Class II Class III Total RPS Adder - c/kWh Forecast Sales - MWh FORECAST - C/kWh REC REQUIREMENTS Class I Class I - Thermal	1,434,380 TITION/21-077 202 137,701 25,819	336,096 1-06-17 EVERS 34,618 6,722	0.358 0.047 0.021 0.286 0.036 0.748 Aug21 - Jan22 1,770,476 OURCE ATT TES' 172,318 32,541	Line 142 / Line 122 / 10 Line 143 / Line 122 / 10 Line 144 / Line 122 / 10 Line 144 / Line 122 / 10 Line 145 / Line 122 / 10 Line 146 / Line 122 / 10 Sum of Lines 155 to 159 Attachment/Source input DIMONY WHITE PDF Line 162 x RPS Obligation %age Line 162 x RPS Obligation %age	<u>ACP - 2021</u>
153 154 155 156 157 158 159 160 161 162 163 164 165 166 167 168		RPS Rate Adder - c/kWh Class I Class II - Thermal Class III Class III Class III Forecast Sales - MWh 77/INITIAL 820FILING\$820-820PE REC Requirements Class II Class III	1,434,380 TITION/21-077 202 137,701 25,819 10,041 114,750 21,516	336,096 1-06-17 EVERS 34,618 6,722 2,353 26,888	0.358 0.047 0.021 0.286 0.036 0.748 Aug21 - Jan22 1,770.476 OURCE ATT EST 172.318 32.541 12.393 141.638	Line 142 / Line 122 / 10 Line 143 / Line 122 / 10 Line 144 / Line 122 / 10 Line 145 / Line 122 / 10 Line 146 / Line 122 / 10 Sum of Lines 155 to 159 Attachment/Source input TIMONY WHITE FOF Line 162 x RPS Obligation %age Line 162 x RPS Obligation %age Line 162 x RPS Obligation %age Line 162 x RPS Obligation %age Line 162 x RPS Obligation %age Line 162 x RPS Obligation %age Line 162 x RPS Obligation %age Line 162 x RPS Obligation %age Line 162 x RPS Obligation %age	<u>ACP - 2021</u>
153 154 1555 156 157 158 159 160 161 162 163 164 165 166 167 168 169 170 171		RPS Rate Adder - c/kWh Class I Class I - Thermal Class II Class III Class III Forecast Sales - MWh Forecast Sales - MWh Forecast Sales - MWh Forecast Sales - MWh Forecast Sales - MWh Forecast Sales - MWh Class I - Thermal Class II Class II Class III Class	1,434,380 TITION/21-077 202 137,701 25,819 10,041 114,750 21,516	336,096 1-06-17 EVERS 34,618 6,722 2,353 26,888	0.358 0.047 0.021 0.286 0.036 0.748 Aug'21 - Jan'22 1,770,476 OURCE ATT TES' 172,318 32,541 12,393 141,638 26,557	Line 142 / Line 122 / 10 Line 143 / Line 122 / 10 Line 144 / Line 122 / 10 Line 145 / Line 122 / 10 Line 146 / Line 122 / 10 Sum of Lines 155 to 159 Attachment/Source input TIMONY WHITE FOF Line 162 x RPS Obligation %age Line 162 x RPS Obligation %age Line 162 x RPS Obligation %age Line 162 x RPS Obligation %age Line 162 x RPS Obligation %age Line 162 x RPS Obligation %age Line 162 x RPS Obligation %age Line 162 x RPS Obligation %age Line 162 x RPS Obligation %age	ACP - 2021
153 154 155 156 157 158 159 160 161 162 163 164 165 166 167 168 169 170 171 172 173 174		RPS Rate Adder - c/kWh Class I Class II - Thermal Class III Class III Forecast Sales - MWh CTIVITIAL S20FILINGS 120-820-820PE REC Requirements Class III	1,434,380 TITION/21-077 202 137,701 25,819 10,041 114,750 21,516	336,096 1-06-17 EVERS 34,618 6,722 2,353 26,888	0.358 0.047 0.021 0.286 0.036 0.748 Aug21 - Jan22 1,770.476 OURCE ATT TES' 172,318 32,541 12,993 141,638 26,557	Line 142 / Line 122 / 10 Line 143 / Line 122 / 10 Line 144 / Line 122 / 10 Line 145 / Line 122 / 10 Line 146 / Line 122 / 10 Sum of Lines 155 to 159 Attachment/Source input TIMONY WHITE FOF Line 162 x RPS Obligation %age Line 162 x RPS Obligation %age Line 162 x RPS Obligation %age Line 162 x RPS Obligation %age Line 162 x RPS Obligation %age Line 162 x RPS Obligation %age Line 162 x RPS Obligation %age Line 162 x RPS Obligation %age Line 162 x RPS Obligation %age	ACP - 2021
153 154 155 156 157 158 159 160 161 162 163 164 165 166 167 168		RPS Rate Adder - c/kWh Class I Class I - Thermal Class II Class III Class III Total RPS Adder - c/kWh Forecast Sales - MWh 777/MTHAL-SOFILINGSV20-%20PE REC Requirements Class I Class II Class IV REC Inventory Class I - Thermal Class II Class II Class IV Class I - Thermal Class II	1,434,380 TITION/21-077 202 137,701 25,819 10,041 114,750 21,516	336,096 1-06-17 EVERS 34,618 6,722 2,353 26,888	0.358 0.047 0.021 0.286 0.036 0.748 Aug'21 - Jan'22 1,770,476 OURCE ATT TES' 172,318 32,541 12,393 141,638 26,557	Line 142 / Line 122 / 10 Line 143 / Line 122 / 10 Line 144 / Line 122 / 10 Line 145 / Line 122 / 10 Line 146 / Line 122 / 10 Sum of Lines 155 to 159 Attachment/Source input TIMONY WHITE FOF Line 162 x RPS Obligation %age Line 162 x RPS Obligation %age Line 162 x RPS Obligation %age Line 162 x RPS Obligation %age Line 162 x RPS Obligation %age Line 162 x RPS Obligation %age Line 162 x RPS Obligation %age Line 162 x RPS Obligation %age Line 162 x RPS Obligation %age	ACP - 2021 \$57,99 \$26,35
153 154 155 156 157 158 159 160 161 162 163 164 165 166 167 168 169 170 171 172 173 174 175 176 177 178 179		RPS Rate Adder - c/kWh Class I Class II Class III Class III Class III Total RPS Adder - c/kWh Forecast Sales - MWh Forecast Sales - MWh Forecast Sales - MWh FORECAST - C/kWh FORECAST - C/kWh FORECAST - C/kWh Class II Class II Class II Class IV REC Inventory Class I Class II Class IV REC Inventory Class II Class IV REC Inventory Class II Class IV REC Inventory Cost (S/REC) Class III Class II Class III Class II Class II Class II Class III Clas	1,434,380 1,434,380 137,701 137,701 25,819 10,041 114,750 21,516 278 5,388 - \$ - \$ 44,04 \$ 53,399	336,096 34,618 6,772 2,353 26,888 5,041	0.358 0.047 0.021 0.286 0.036 0.748 Aug21 - Jan22 1,770.476 OURCE ATT TEST 172,318 32,541 12,393 141,638 26,557 - - 278 5,388 - \$	Line 142 / Line 122 / 10 Line 143 / Line 122 / 10 Line 144 / Line 122 / 10 Line 145 / Line 122 / 10 Line 146 / Line 122 / 10 Sum of Lines 155 to 159 Attachment/Source input TIMONY WHITE FOF Line 162 x RPS Obligation %age Line 162 x RPS Obligation %age Line 162 x RPS Obligation %age Line 162 x RPS Obligation %age Line 162 x RPS Obligation %age Line 162 x RPS Obligation %age Line 162 x RPS Obligation %age Line 162 x RPS Obligation %age Line 162 x RPS Obligation %age	\$57.99 \$26.35 \$57.99 \$34.99
153 154 155 156 157 158 159 160 161 162 163 164 165 166 167 170 171 172 173 174 175 176 177 178 179 180		RPS Rate Adder - c/kWh Class I Class II Class III Class III Class III Class III Total RPS Adder - c/kWh Forecast Sales - MWh 777/MTHAL-SOFILINGS/SO-%ZOPE REC Requirements Class II Class III Class IV REC Inventory Class I Class III Class III	1,434,380 1170N21-077 202 137,701 25,819 10,041 114,750 21,516 278 5,388 - \$ \$ - \$ 4,04	336,096 34,618 6,722 2,353 26,888 5,041	0.358 0.047 0.021 0.286 0.036 0.748 Aug21 - Jan22 1,770,476 OURCE ATT TES1 172,318 32,541 12,393 141,638 26,557	Line 142 / Line 122 / 10 Line 143 / Line 122 / 10 Line 144 / Line 122 / 10 Line 145 / Line 122 / 10 Line 146 / Line 122 / 10 Sum of Lines 155 to 159 Attachment/Source input TIMONY WHITE FOF Line 162 x RPS Obligation %age Line 162 x RPS Obligation %age Line 162 x RPS Obligation %age Line 162 x RPS Obligation %age Line 162 x RPS Obligation %age Line 162 x RPS Obligation %age Line 162 x RPS Obligation %age Line 162 x RPS Obligation %age Line 162 x RPS Obligation %age	\$57.99 \$26.35 \$57.99
153 154 155 156 157 158 159 160 161 162 163 164 165 166 167 168 169 170 171 172 173 174 175 176 177 178 179		RPS Rate Adder - c/kWh Class I Class II Class III Class III Class III Total RPS Adder - c/kWh Forecast Sales - MWh Forecast Sales - MWh Forecast Sales - MWh FORECAST - C/kWh FORECAST - C/kWh FORECAST - C/kWh Class II Class II Class II Class IV REC Inventory Class I Class II Class IV REC Inventory Class II Class IV REC Inventory Class II Class IV REC Inventory Cost (S/REC) Class III Class II Class III Class II Class II Class II Class III Clas	1,434,380 1,434,380 1,434,380 1,434,380 1,437,701 25,819 10,041 114,750 21,516 278 5,388 - \$ - \$ - \$ 4,44,44 \$ \$ 53,39 \$ -	336,096 34,618 6,772 2,353 26,888 5,041	0.358 0.047 0.047 0.021 0.286 0.036 0.748 Aug'21 - Jan'22 1,770,476 0URCE ATT TESI 172,393 141,638 26,557 - 278 5,388 - \$ - \$ - \$ - \$ - \$ - \$ - \$ - \$ - \$ -	Line 142 / Line 122 / 10 Line 143 / Line 122 / 10 Line 144 / Line 122 / 10 Line 145 / Line 122 / 10 Line 146 / Line 122 / 10 Sum of Lines 155 to 159 Attachment/Source input FIMONY WHITE PDF Line 162 x RPS Obligation %age Line 162 x RPS Obligation %age Line 162 x RPS Obligation %age Line 162 x RPS Obligation %age Line 162 x RPS Obligation %age Line 162 x RPS Obligation %age Line 162 x RPS Obligation %age Line 162 x RPS Obligation %age Line 162 x RPS Obligation %age Line 162 x RPS Obligation %age Line 162 x RPS Obligation %age Line 162 x RPS Obligation %age Line 162 x RPS Obligation %age Line 162 x RPS Obligation %age Line 162 x RPS Obligation %age Line 162 x RPS Obligation %age Line 162 x RPS Obligation %age Line 163 x RPS Obligation %age Line 164 x RPS Obligation %age Line 165 x RPS Obligation %age Line 165 x RPS Obligation %age Line 165 x RPS Obligation %age Line 165 x RPS Obligation %age Line 165 x RPS Obligation %age Line 166 x RPS Obligation %age Line 167 x RPS Obligation %age Line 168 x RPS Obligation %age Line 169 x RPS Obligation %age Line 160 x RPS Obligation	\$57.99 \$26.35 \$57.99 \$34.99
153 154 155 156 157 158 159 160 161 162 163 164 165 166 167 170 171 172 173 174 175 176 177 178 179 180 181		RPS Rate Adder - c/kWh Class I Class II Class II Class III Class III Class III Total RPS Adder - c/kWh Forecast Sales - MWh 7777MTHA-SC/FILINGSV2-820PE REC Requirements Class II Class III Class IV REC Inventory Class I - Thermal Class III Class III Class III Class IV REC Inventory Class I - Thermal Class III Class IV REC Inventory Cost (\$/REC) Class I Class II Class III	1,434,380 1,434,380 1,434,380 137,701 25,819 10,041 114,750 21,516 278 5,388 - \$ - \$ 44,04 \$ \$ 53,39 \$ -	336,096 34618 6,722 2,353 26,888 5,041	0.358 0.047 0.021 0.286 0.036 0.748 Aug21 - Jan22 1,770,476 OURCE ATT TEST 172,318 32,541 12,393 141,638 26,557 - 278 5.388 - \$\$ - \$\$ -	Line 142 / Line 122 / 10 Line 143 / Line 122 / 10 Line 144 / Line 122 / 10 Line 145 / Line 122 / 10 Line 146 / Line 122 / 10 Sum of Lines 155 to 159 Attachment/Source input FIMONY WHITE PDF. Line 162 x RPS Obligation %age Line 162 x RPS Obligation %age Line 162 x RPS Obligation %age Line 162 x RPS Obligation %age Line 162 x RPS Obligation %age Line 162 x RPS Obligation %age Line 162 x RPS Obligation %age Line 162 x RPS Obligation %age Line 162 x RPS Obligation %age Line 162 x RPS Obligation %age Line 162 x RPS Obligation %age Line 162 x RPS Obligation %age Line 162 x RPS Obligation %age Line 162 x RPS Obligation %age Line 163 x RPS Obligation %age Line 164 - Line 170 * Line 189) + (Line 164 - Line 170 * Line 189) + (Line 165 - Line 171 * Line 189) + (Line 165 - Line 171 * Line 189) + (Line 167 - Line 171 * Line 179)	\$57.99 \$26.35 \$57.99 \$34.99
153 154 155 156 157 158 159 160 161 162 163 164 165 166 167 168 170 171 172 173 174 175 176 177 178 179 180 181 182 183		RPS Rate Adder - c/kWh Class I Class II Class III Class III Class III Forecast Sales - MWh TOTAL RPS Adder - c/kWh Forecast Sales - MWh TOTAL RPS Adder - c/kWh Forecast Sales - MWh TOTAL RPS Adder - c/kWh Forecast Sales - MWh TOTAL RPS Adder - c/kWh Forecast Sales - MWh TOTAL RPS Adder - c/kWh Forecast Sales - MWh TOTAL RPS Adder - c/kWh TOTAL RPS Adder - c/kWh Forecast Sales - MWh TOTAL REC REC REC REC REC REC REC REC REC REC	1,434,380 1,434,380 137,701 25,819 10,041 114,750 21,516 278 5,388 \$ - \$ - \$ 44,04 \$ 53,39 \$ - \$ 44,04 \$ 53,39 \$ - \$ 34,410	336,096 346,18 6,722 2,353 26,888 5,041 \$	0.358 0.047 0.021 0.286 0.036 0.748 Aug'21 - Jan'22 1,770,476 0URCE ATT TESI 172,318 32,541 12,393 141,638 26,557 278 5,388 - \$ - \$ - \$ - \$ - \$ - \$ \$ - \$ \$ - \$ \$ - \$ \$ - \$ \$ - \$ \$ - \$ \$ - \$ \$ - \$ \$ - \$ \$ - \$ - \$ \$ - \$ \$ - \$ \$ - \$ \$ - \$ \$ - \$ \$ - \$ \$ - \$ \$ - \$ \$ - \$ \$ - \$ - \$ \$ - \$ \$ - \$ \$ - \$ \$ - \$ \$ - \$ \$ - \$ \$ - \$ \$ - \$ \$ - \$ \$ - \$ - \$ \$ - \$	Line 142 / Line 122 / 10 Line 143 / Line 122 / 10 Line 144 / Line 122 / 10 Line 145 / Line 122 / 10 Line 146 / Line 122 / 10 Sum of Lines 155 to 159 Attachment/Source input ITMONY WHITE POF Line 162 x RPS Obligation %age Line 162 x RPS Obligation	\$57.99 \$26.35 \$57.99 \$34.99
153 154 155 156 157 158 159 160 161 162 163 164 165 166 167 168 169 170 171 172 173 174 175 176 177 178 179 180 181 182 183 184 185		RPS Rate Adder - c/kWh Class I Class II Class III	1,434,380 1,434,380 137,701 25,819 10,041 114,750 21,516 278 5,388 \$ \$ 44,04 \$ 53,39 \$ \$ 5,232,620 \$ 680,327 \$ 334,410 \$ 4,197,363	336,096 34,618 6,722 2,353 26,888 5,041 \$	0.358 0.047 0.021 0.286 0.036 0.748 Aug'21 - Jan'22 1,770,476 0URCE ATT TEST 172,318 32,541 12,393 141,638 26,557 278 5,388 - \$ - \$ - \$ - \$ - \$ - \$ - \$ \$ - \$ \$ - \$ \$ - \$ \$ - \$ \$ - \$ \$ - \$ \$ - \$ \$ - \$ \$ - \$ \$ - \$	Line 142 / Line 122 / 10 Line 143 / Line 122 / 10 Line 144 / Line 122 / 10 Line 144 / Line 122 / 10 Line 145 / Line 122 / 10 Sum of Lines 155 to 159 Attachment/Source input DIMONY WHITE PDF Line 162 x RPS Obligation %age Line 162 x RPS Obligation %age Line 162 x RPS Obligation %age Line 162 x RPS Obligation %age Line 162 x RPS Obligation %age Line 162 x RPS Obligation %age Line 162 x RPS Obligation %age Line 162 x LPS Obligation %age Line 162 x LPS Obligation %age Line 162 x LPS Obligation %age Line 162 x LPS Obligation %age Line 162 x LPS Obligation %age Line 164 - Line 170 * Line 170	\$57.99 \$26.35 \$57.99 \$34.99
153 154 155 156 157 158 159 160 161 162 163 164 165 166 167 168 170 171 172 173 174 175 176 177 178 179 180 181 182 183		RPS Rate Adder - c/kWh Class I Class II Class III Class III Class III Forecast Sales - MWh TOTAL RPS Adder - c/kWh Forecast Sales - MWh TOTAL RPS Adder - c/kWh Forecast Sales - MWh TOTAL RPS Adder - c/kWh Forecast Sales - MWh TOTAL RPS Adder - c/kWh Forecast Sales - MWh TOTAL RPS Adder - c/kWh Forecast Sales - MWh TOTAL RPS Adder - c/kWh TOTAL RPS Adder - c/kWh Forecast Sales - MWh TOTAL REC REC REC REC REC REC REC REC REC REC	1,434,380 1,434,380 137,701 25,819 10,041 114,750 21,516 278 5,388 \$ - \$ - \$ 44,04 \$ 53,39 \$ - \$ 44,04 \$ 53,39 \$ - \$ 34,410	336,096 346,18 6,722 2,353 26,888 5,041 \$	0.358 0.047 0.021 0.286 0.036 0.748 Aug'21 - Jan'22 1,770,476 0URCE ATT TESI 172,318 32,541 12,393 141,638 26,557 278 5,388 - \$ - \$ - \$ - \$ - \$ - \$ \$ - \$ \$ - \$ \$ - \$ \$ - \$ \$ - \$ \$ - \$ \$ - \$ \$ - \$ \$ - \$ \$ - \$ - \$ \$ - \$ \$ - \$ \$ - \$ \$ - \$ \$ - \$ \$ - \$ \$ - \$ \$ - \$ \$ - \$ \$ - \$ - \$ \$ - \$ \$ - \$ \$ - \$ \$ - \$ \$ - \$ \$ - \$ \$ - \$ \$ - \$ \$ - \$ \$ - \$ - \$ \$ - \$	Line 142 / Line 122 / 10 Line 143 / Line 122 / 10 Line 144 / Line 122 / 10 Line 145 / Line 122 / 10 Line 146 / Line 122 / 10 Sum of Lines 155 to 159 Attachment/Source input ITIMONY WHITE PDF Line 162 x RPS Obligation %age Line 162 x RPS Obligation %age Line 162 x RPS Obligation %age Line 162 x RPS Obligation %age Line 162 x RPS Obligation %age Line 162 x RPS Obligation %age Line 162 x RPS Obligation %age Line 162 x RPS Obligation %age Line 162 x RPS Obligation %age Line 162 x RPS Obligation %age Line 162 x RPS Obligation %age Line 162 x RPS Obligation %age Line 162 x RPS Obligation %age Line 162 x RPS Obligation %age Line 162 x RPS Obligation %age Line 162 x RPS Obligation %age Line 164 - Line 174 * Line 179) (Line 167 - Line 173 * Line 191) + (Line 173 * Line 179) (Line 168 - Line 174 * Line 193)	\$57.99 \$26.35 \$57.99 \$34.99
153 154 155 156 157 158 159 160 161 162 163 164 165 166 167 170 171 172 173 174 175 177 178 179 180 181 182 183 184 185		RPS Rate Adder - c/kWh Class I Class II Class III	1,434,380 1110N/21-077 202 137,701 25,819 10,041 114,750 21,516 278 5,388 - \$ - \$ - \$ 5, 44,04 \$ 53,39 \$ - \$ \$ 5,232,620 \$ 680,327 \$ 334,410 \$ 4,197,363 \$ 5,64,787	34,618 34,618 6,722 2,353 26,888 5,041 - - - - - - - - - - - - -	0.358 0.047 0.021 0.286 0.036 0.748 Aug'21 - Jan'22 1,770,476 0URCE ATT TESI 172,318 32,541 12,393 141,638 26,557 278 5,388 - \$ - \$ - \$ - \$ - \$ - \$ - \$ \$ - \$ \$ - \$ \$ - \$ \$ - \$ \$ - \$ \$ - \$ \$ - \$ \$ - \$ \$ - \$ \$ - \$ - \$ - \$	Line 142 / Line 122 / 10 Line 143 / Line 122 / 10 Line 144 / Line 122 / 10 Line 144 / Line 122 / 10 Line 145 / Line 122 / 10 Sum of Lines 155 to 159 Attachment/Source input TIMONY WHITE FDE Line 162 x RPS Obligation %age Line 162 x RPS Obligation %age Line 162 x RPS Obligation %age Line 162 x RPS Obligation %age Line 162 x RPS Obligation %age Line 162 x RPS Obligation %age Line 162 x RPS Obligation %age Line 162 x RPS Obligation %age Line 162 x RPS Obligation %age Line 162 x RPS Obligation %age Line 162 x RPS Obligation %age Line 162 x RPS Obligation %age Line 162 x RPS Obligation %age Line 162 x RPS Obligation %age Line 162 x RPS Obligation %age Line 162 x RPS Obligation %age Line 162 x RPS Obligation %age Line 162 x RPS Obligation %age Line 162 x RPS Obligation %age Line 174 * Line 179 Line 173 * Line 179 Line 174 * Line 180)	\$57.99 \$26.35 \$57.99 \$34.99

191 192 193				Class II Class III Class IV	\$ \$ \$	33.00 35.75 26.25	\$	33.66 36.47 26.78	\$	33.37 36.56 26.35	Attachment/Source input Attachment/Source input Attachment/Source input	\$57.99 \$34.99 \$29.44
194 195 196 197 198 199 200				RPS Rate Adder - c/kWh Class I Class I - Thermal Class II Class III Class IV Total RPS Adder - c/kWh	_	0.365 0.047 0.023 0.293 0.039 0.768	_	0.371 0.053 0.024 0.292 0.040 0.779	_	0.366 0.049 0.023 0.292 0.040	Line 182 / Line 162 / 10 Line 183 / Line 162 / 10 Line 184 / Line 162 / 10 Line 185 / Line 162 / 10 Line 186 / Line 162 / 10 Sum of Lines 195 to 199	
201 202	DE 21-077	12/9/2021	FBW-4, Bates Page 25	Forecast Sales - MWh					Fe	b-Jul, 2022 1,720,641	Attachment/Source input	ACP - 2022
203 204 205 206 207 208				2077/MOTIONS-OBJECTIONS/21-07 REC Requirements Class I Class I - Thermal Class II Class III Class III Class IV	7_202	21-12-09_EVER	RSOU	RCE_ATT-	TEST			
209 210 211 212 213 214				REC Inventory Class I Class I - Thermal Class II Class III Class III						-		
215 216 217 218 219 220				REC Inventory Cost (\$/REC) Class I Class I - Thermal Class II Class III Class IV					\$ \$ \$ \$	-		
221 222 223 224 225 226 227				REC Cost Class I Class I Thermal Class II Class III Class IV					\$ \$ \$ \$ \$	6,734,589 920,380 487,802 4,817,795 696,860 13,657,425	Line 204 x Line 229 Line 205 x Line 230 Line 206 x Line 231 Line 207 x Line 232 Line 208 x Line 233 Sum of Lines 222 to 226	
228 229 230 231 232 233				Current Market Prices - \$/REC Class I Class I - Thermal Class II Class III Class IV					\$ \$ \$ \$	38.00 26.75 40.50 35.00 27.00	Attachment/Source input Attachment/Source input Attachment/Source input Attachment/Source input Attachment/Source input	\$59.12 \$26.86 \$59.12 \$36.36 \$30.59
234 235 236 237 238 239 240				RPS Rate Adder - c/kWh Class I Class II Class II Class III Class IIV Total RPS Adder - c/kWh					_	0.391 0.053 0.028 0.280 0.041 0.794	Line 222 / Line 202 / 10 Line 223 / Line 202 / 10 Line 224 / Line 202 / 10 Line 225 / Line 202 / 10 Line 226 / Line 202 / 10 Sum of Lines 235 to 239	
241					Au	g-Dec, 2022	<u>Ja</u>	n, 2023	Au	g'22 - Jan'23		ACP - 2022 ACP - 20
243 244 245 246 247 248	DE 22-021	6/16/2022	LJL-3, Bates Page xx	Forecast Sales - MWh REC Requirements Class I Class I - Thermal Class II Class III Class IV		1,548,914 159,538 30,978 10,842 123,913 23,234		39,144 7,829 2,491 28,469 5,338		1,904,771 198,682 38,807 13,333 152,382 28,572	Attachment/Source input Line 242 x RPS Obligation %age Line 242 x RPS Obligation %age Line 242 x RPS Obligation %age Line 242 x RPS Obligation %age Line 242 x RPS Obligation %age	link to be updated after filing
249 250 251 252 253 254				REC Inventory Class I Class I - Thermal Class II Class III Class IV		- - - 725		-		- - - 725		
255 256 257 258 259 260				REC Inventory Cost (\$/REC) Class I Class I - Thermal Class II Class III Class IV	\$ \$ \$ \$	53.39	\$ \$ \$ \$		\$ \$ \$ \$			\$59.12 \$26.86 \$59.12 \$36.36 \$30.59
261 262				REC Cost Class I	s	6,083,191	\$ 1	,428,764	\$	7,511,955	(Line 244 - Line 250 * Line 269) + (Line 250 * Line 256)	
263				Class I - Thermal	\$	832,077				1,045,491	(Line 245 - Line 251 * Line 270) + (Line 251 * Line 257) (Line 246 - Line 252 * Line 271)	
264 265				Class III	s s	417,432 4,350,293		94,658		512,090 5,376,583	+ (Line 252 * Line 258) (Line 247 - Line 253 * Line 272) + (Line 253 * Line 259)	
266 267				Class IV	s s		\$	144,122 ,907,248	\$	794,666 15,240,785	(Line 248 - Line 254 * Line 273) + (Line 254 * Line 260) Sum of Lines 262 to 266	
268 269 270 271 272 273				Current Market Prices - \$/REC Class I Class I - Thermal Class III Class III	\$ \$ \$ \$	38.13 26.86 38.50		36.50 27.26 38.00 36.05		37.81 26.94 38.41 35.28 27.81	Attachment/Source input Attachment/Source input Attachment/Source input Attachment/Source input Attachment/Source input	\$59.12 \$26.86 \$59.12 \$36.36 \$30.59
274 275				RPS Rate Adder - c/kWh Class I Class I - Thermal Class II		0.393 0.054 0.027		0.402 0.060 0.027		0.394 0.055 0.027	Line 262 / Line 242 / 10 Line 263 / Line 242 / 10 Line 264 / Line 242 / 10	

Energy Service RPS Expense Estimate

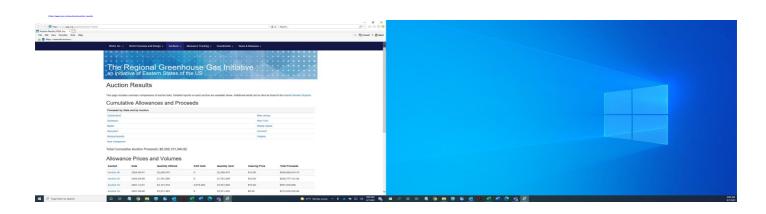
- Files	Requirement	Total REC's RPS Adder Rate	Rate Effective	Jan 2020	Feb 2020	M 2020	A 2020	M 2020	l 2020	1-1 2020	A 2020	f== 2020	0+3030	Nov. 2020	Dec 2020	RPS Expense Jan 2020	
DE 19-082 Filed 6/6/2019 Sales Forecast (Att ELM-1 Bates 15 & 16)	Requirement	Total REC'S RPS Adder Rate	Jan 1, 2020 to Jan 31, 2020	332.612	Feb 2020	Mar 2020	Apr 2020	May 2020	Jun 2020	Jul 2020	Aug 2020	Sep 2020	Oct 2020	NOV 2020	Dec 2020	332.612	
Class 1 (Att FBW-4 Bates 47)	8.90%	28,621 0.173	24.75	\$ 732,650												\$ 732,650	
Class 1 - Thermal (Att FBW-4 Bates 47) Class 2 (Att FBW-4 Bates 47)	1.60%	5,145 0.037 2,251 0.011	26.49 22.50	140,980 52,380												140,980 52,380	
Class 3 (Att FBW-4 Bates 47) Class 4 (Att FBW-4 Bates 47)	8.00% 1.50%	25,727 0.304 4.824 0.040	40.00 26.00	1,064,360 129,714	-			-		-	-	-		-	-	1,064,360 129,714	
Total RPS Expense Estimate	1.30%	0.566	26.00	\$ 2,120,083												\$ 2,120,083	
Files	DDF Descriptions	t Total REC's RPS Adder Rate	Rate Effective	Jan 2020	Feb 2020	Mar 2020	Apr 2020	May 2020	Jun 2020	Jul 2020	Aug 2020	Sep 2020	Oct 2020	Nov 2020	Dec 2020	RPS Expense Feb to Jul 2020	
DE 19-082 Filed 12/05/2019 Sales Forecast (Att ELM-1, Pg1 Line 3 + Pg 2 Line 3 Bates 151 & 152)	KPS Requirement	t Total KEC'S KPS Adder Kate	Feb 1, 2020 to Jul 31, 2020) Jan 2020	306.861	276,420	268,009	261,012	276,433	355,888	Aug 2020	Sep 2020	Oct 2020	NOV 2020	Dec 2020	1,744,624	
				-											-		
Class 1 (Att FBW-4 Bates 26) Class 1 - Thermal (Att FBW-4 Bates 26)	8.90% 1.60% 0.70%	144,979 0.374 26,064 0.042	42.00 26.23		128,789	\$ 1,033,242 116,015	\$ 1,001,826 112,474	109,536	\$ 1,033,326 116,015	\$ 1,330,308 149,354					:	\$ 6,521,424 732,184	
Class 2 (Att FBW-4 Bates 26) Class 3 (Att FBW-4 Bates 26) Class 4 (Att FBW-4 Bates 26)	0.70% 8.00% 1.50%	11,403 0.024 130.318 0.300 24,435 0.039	34.50 37.50 26.00	:	74,106 920.588	66,758 829.275	64,722 804.038	63,032 783.038	66,758 829.313	85,940 1.067.663						421,314 5.233.913	
Class 4 (Att FBW-4 Bates 2b) Total RPS Expense Estimate	1.50%	24,435 0.039 0.779	26.00	-	119,678 \$ 2,390,223	107,796 \$ 2,153,086	104,520 \$ 2,087,580	101,790 \$ 2,033,055	107,796 \$ 2,153,207	138,788 \$ 2,772,052	-	-	-	-	-	\$ 13,589,203	
DE 20-054 Filed 06/11/2020	RPS Requirement	t Total REC's RPS Adder Rate	Rate Effective Aug 1, 2020 to Dec 31, 202	Jan 2020	Feb 2020	Mar 2020	Apr 2020	May 2020	Jun 2020	Jul 2020	Aug 2020	Sep 2020	Oct 2020	Nov 2020	Dec 2020	Aug to Dec 2020	Jan - Dec 2020
Sales Forecast (Att ELM-1, Pg1 Line 3 + Pg 2 Line 3)											373,035	295,483	256,609	259,878	316,239	1,501,245	3,578,480
Class 1 (Att FBW-4 Bates 26) Class 1 - Thermal (Att FBW-4 Bates 26)	8.90% 1.60%	126,296 0.358 22.705 0.043	40.75 26.18	\$ -	\$ -	\$ -	\$ -	\$ -	\$ -	s -	\$ 1,352,900 156.268	\$ 1,071,644 123,779	\$ 930,649 107.495	\$ 942,507 108.856	\$ 1,146,909 132,471	\$ 5,444,608 628.870	\$ 12,698,681 1.502.034
Class 2 (Att FBW-4 Bates 26) Class 3 (Att FBW-4 Bates 26)	0.70% 8.00%	9,933 0.024 113.525 0.281	34.50 35.00				1				90,080 1.044,505	71,346 827.365	61,962 718.515	62,756 727.650	76,383 885.465	362,526 4.203.500	836,220 10.501,773
Class 4 (Att FBW-4 Bates 26) Total RPS Expense Estimate	1.50%	21.286 0.033 0.740	21.50			\$.	\$.				120.314	95.288 2.189.421.54	82.754 1.901.374.08	83.807 1.925.575.69	101.996	484.159 \$ 11,123,662	1.294.241
				•		•	•	•	•	•	2,121,221.2	2,233,1233	2,522,211112	5,522,5550	2,010,220.00		,,,
Filing DE 20-054 Filed 06/11/2020	Requirement	Total REC's RPS Adder Rate	Rate Effective	Jan 2021	Feb 2021	Mar 2021	Apr 2021	May 2021	Jun 2021	Jul 2021	Aug 2021	Sep 2021	Oct 2021	Nov 2021	Dec 2021	Jan 2021	
Sales Forecast (Att ELM-1. Pg1 Line 3 + Pg 2 Line 3)				347.802					-	-			-		-	347.802	
Class 1 (Att FBW-4 Bates 47) Class 1 - Thermal (Att FBW-4 Bates 47)	9.60%	32,190 0.358 6.036 0.043	35.50 26.39	\$ 1,185,310 165,201				-		-	-	-	-	-	-	\$ 1,185,310 165,201	
Class 2 (Att FBW-4 Bates 47) Class 3 (Att FBW-4 Bates 47)	0.70%	2,347 0.024 26.825 0.281	35.05 35.75	85,347 994 708			1								-	85,347 994 708	
Class 3 (Att FBW-4 Bates 47) Class 4 (Att FBW-4 Bates 47) Total RPS Expense Estimate	1.50%	5,030 0.033 0.740	23.75	123,904 \$ 2,554,469												123,904 \$ 2,554,469	
Total RPS Expense Estimate		0.740		\$ 2,554,469				•	•	•	•	•	•	•		\$ 2,554,469	
Filing DE 20-054 Filed 12/10/2020	RPS Requirement	t Total REC's RPS Adder Rate	Rate Effective	Jan 2021	Feb 2021	Mar 2021	Apr 2021	May 2021	Jun 2021	Jul 2021	Aug 2021	Sep 2021	Oct 2021	Nov 2021	Dec 2021	Feb to Jul 2021	
Sales Forecast (Att ELM-1, Pg1 Line 3 + Pg 2 Line 3 Bates 151 & 152)			Feb 1, 2021 to Jul 31, 2021		323,441	322,415	278,956	240,700	297,616	348,883						1,812,010	
Class 1 (Att FBW-4 Bates 26)	9.60%	- 0.358	37.25	-		\$ 1,152,962	\$ 997,555	\$ 860,736	\$ 1,064,270	\$ 1,247,614					-	\$ 6,479,749	
Class 1 - Thermal (Att FBW-4 Bates 26) Class 2 (Att FBW-4 Bates 26)	1.80% 0.70%	- 0.047 - 0.021	26.34 29.84	:	153,351 67.558	152,851 67.349	132,253 58.278	114,131 50.280	141,103 62.157	165,415 72.869						859,105 378.491	
Class 3 (Att FBW-4 Bates 26) Class 4 (Att FBW-4 Bates 26)	8.00% 1.50%	- 0.286 - 0.036	35.75 23.75		925.031 115,235	922.100 114,855	797.833 99,370	688.402 85,761	851.172 106,020	997.818 124,284	:	:	:	:		5.182.356 645,525	
Total RPS Expense Estimate		0.748		•	\$ 2,417,788	\$ 2,410,117	\$ 2,085,288	\$ 1,799,311	\$ 2,224,722	\$ 2,608,001			•	•		\$ 13,545,226	
Filing	RPS Requirement	t Total REC's RPS Adder Rate	Rate Effective	Jan-21	Feb-21	Mar-21	Apr-21	May-21	Jun-21	Jul-21	Aug-21	Sep-21	Oct-21	Nov-21	Dec-21	Aug to Dec 2021	Jan - Dec 2021
DE 21-077 Filed 06/17/2021 Sales Forecast (Att ELM-1, Pg1 Line 3 + Pg 2 Line 3)			Aug 1, 2021 to Dec 31, 202	-	-			-		-	345,687	357,369	263,245	268,119	335,669	1,570,089	3,729,901
Class 1 (Att FBW-4 Bates 24)	9.60%	137,701 0.366	38.00	\$ -	\$ -	\$ -	\$ -	\$ -	\$ -	s -	\$ 1,261,068	\$ 1,303,666	\$ 960,298	\$ 978,082	\$ 1,224,512		\$ 13,392,685
Class 1 - Thermal (Att FBW-4 Bates 24) Class 2 (Att FBW-4 Bates 24)	1.80% 0.70%	25,819 0.049 10,041 0.023	26.35 33.00				1				163,950 79,860	169,510 82,566	124,846 60,819	127,165 61,941	159,207 77,550	744,677 362,736	1,768,984 826,573
Class 3 (Att FBW-4 Bates 24) Class 4 (Att FBW-4 Bates 24) Total RPS Expense Estimate	8.00% 1.50%	114,750 0.292 21.516 0.040	35.75 26.25								988,666 136.106	1,022,093 140.726	752,895 103.661	766,838 105.578	960,031 132.169	4,490,522 618.240	10,667,586 1.387.669
Total RPS Expense Estimate		0.770		\$ -	\$ -	\$ -	5 -	\$ -	\$ -	\$ -	\$ 2,629,650	\$ 2,718,560	\$ 2,002,520	\$ 2,039,603	\$ 2,553,468	\$ 11,943,801	\$ 28,043,497
Filing	Requirement	Total REC's RPS Adder Rate	Rate Effective	Jan-22	Feb-22	Mar-22	Apr-22	May-22	Jun-22	Jul-22	Aug-22	Sep-22	Oct-22	Nov-22	Dec-22	Jan-22	
DE 21-077 Filed 06/17/2021 Sales Forecast (Att ELM-1. Pg 1 Line 3 + Pg 2 Line 3)			Jan 1. 2022 to Jan 31. 2023	382.714												382.714	
Class 1 (Att FBW-4 Bates 24)	10.30%	34,618 0.366	36.00	\$ 1,419,120	\$ -	s -	\$ -	s -	s -	ş -	ş -	ş -	ş -	s -	s -	\$ 1,419,120	
Class 1 - Thermal (Att FBW-4 Bates 24) Class 2 (Att FBW-4 Bates 24)	2.00% 0.70%	6,722 0.049 2,353 0.023	26.61 33.66	203,700 90,175			1	- 1								203,700 90,175	
Class 3 (Att FBW-4 Bates 24) Class 4 (Att FBW-4 Bates 24)	8.00% 1.50%	26,888 0.292 5,041 0.040	36.47 26.78	1,116,449 153,715	- 1			1			1	1			1	1,116,449 153,715	
Total RPS Expense Estimate		0.770		\$ 2,983,159	\$ -	\$ -	\$ -	\$ -	\$ -	\$ -	\$ -	\$ -	\$ -	\$ -	\$ -	\$ 2,983,159	
Filing	RPS Requirement	t Total REC's RPS Adder Rate	Rate Effective	Jan-22	Feb-22	Mar-22	Apr-22	May-22	Jun-22	Jul-22	Aug-22	Sep-22	Oct-22	Nov-22	Dec-22	Feb to Jul 2022	
DE 21-077 Filed 12/9/2021 Sales Forecast (Att ELM-1, Pg1 Line 3 + Pg 2 Line 3 Bates 151 & 152)			Feb 1, 2022 to Jul 31, 2022	-	377,239	328,540	296,856	279,969	282,740	351,214						1,916,559	
Class 1 (Att FBW-4 Bates 26)	10.30%	177,226 0.391	38.00		\$ 1,476,528	\$ 1,285,920	\$ 1,161,888	\$ 1,095,806	\$ 1,106,636	\$ 1,374,650						\$ 7,501,428	
Class 1 - Thermal (Att FBW-4 Bates 26) Class 2 (Att FBW-4 Bates 26) Class 3 (Att FBW-4 Bates 26)	2.00% 0.70% 8.00%	34,413 0.053 12.044 0.028	26.75 40.50	:	201,793 106.961	175,743 93.150	158,787 84.159	149,747 79.380	151,244 80.150	187,859 99.590	:	:				1,025,172 543.389	
Class 4 (Att FBW-4 Bates 26)	8.00% 1.50%	137,651 0.280 25,810 0.041	35.00 27.00		1,056,265 152,793	919,905 133,056	831,215 120,231	783,930 113,400	791,665 114,507	983,395 142,236					- :	5,366,375 776,223	
Total RPS Expense Estimate		0.794			\$ 2,994,339	\$ 2,607,774	\$ 2,356,280	\$ 2,222,263	\$ 2,244,202	\$ 2,787,729						\$ 15,212,587	
Filing	RPS Requirement	t Total REC's RPS Adder Rate	Rate Effective	Jan-22	Feb-22	Mar-22	Apr-22	May-22	Jun-22	Jul-22	Aug-22	Sep-22	Oct-22	Nov-22	Dec-22	Aug to Dec 2022	Jan - Dec 2022
DE 22-021 Filed 06/16/2022 Sales Forecast (Att MBP-1, Pg1 Line 3 + Pg 2 Line 3)			Aug 1, 2022 to Dec 31, 202	-							348,379	278,048	273,097	293,120	356,271	1,548,914	3,848,188
Class 1 (Att FBW-4 Bates 24)	10.30%	159,538 0.394	38.13	s -	\$ -	s -	s -	s -	s -	s -	\$ 1,368,219	\$ 1,092,005	\$ 1,072,559	\$ 1,151,183	\$ 1,399,218	\$ 6,083,184	\$ 15,003,732
Class 1 - Thermal (Att FBW-4 Bates 24) Class 2 (Att FBW-4 Bates 24)	2.00% 0.70%	30,978 0.055 10,842 0.027	26.86 38.50	:			1				187,160 93,902	149,368 74,921	146,709 73,612	157,453 79,002	191,378 96,019	832,069 417,456	2,060,941 1,051,019
Class 3 (Att FBW-4 Bates 24) Class 4 (Att FBW-4 Bates 24)	8.00% 1.50%	123,913 0.282 23.234 0.042	35.00 28.00				1				975,450 146.328	778,540 116.788	764,680 114.688	820,750 123,116	997,570 149.632	4,336,990 650,552	10,819,814 1.580.490
Class 4 (Att FBW-4 Bates 24) Total RPS Expense Estimate		23.234 0.042 0.800		\$ -	\$ -	\$ -	\$ -	\$ -	\$ -	\$ -	\$ 2,771,059	\$ 2,211,623	\$ 2,172,248	123.116 \$ 2,331,504	\$ 2,833,817	650.552 \$ 12,320,251	\$ 30,515,996
Filing	Requirement	Total REC's RPS Adder Rate	Rate Effective	Jan-23	Feb-23	Mar-23	Apr-23	May-23	Jun-23	Jul-23	Aug-23	Sep-23	Oct-23	Nov-23	Dec-23	Jan-23	
DE 22-021 Filed 06/16/2022 Sales Forecast (Att MBP-1, Pg1 Line 3 + Pg 2 Line 3)	Kequirenient	. Turnice a nes Auger nate	Jan 1. 2023 to Jan 31. 2023	3 355 857			- Apr. 43	muy'23	Jun/23	741-23	Aug. 23	July 23		.104/23	54023	355.857	
Class 1 (Att FRW-4 Rates 24)	11 00%	39 144 0 394	36.50	\$ 1.428.756					c							\$ 1.428.756	
Class 1 (ATT FBW-4 Bates 24) Class 1 - Thermal (Att FBW-4 Bates 24) Class 2 (Att FBW-4 Bates 24)	2 20%	7,829 0.055 2,491 0.027	27.26 38.00	5 1,428,756 213,419 94.658	•		•	Ť :	•		•	•	•	•		213,419 94.658	
Class 3 (Att FBW-4 Bates 24) Class 4 (Att FBW-4 Bates 24)	0.70% 8.00% 1.50%	28,469 0.282 5,338 0.042	36.05 27.00	1,026,307 144,126		1		-			- :	-	- :			1,026,307 144,126	

NH Electric Calendar Monthly Default Service Load 2022 Budget MWh Class I RECs Req Ld Wt Factors ES Sales ES Load Loss Factors Total PSNH Sales Total PSNH Load Total Retail

		Large	Total	NH	Total	% Load	Total Retail	Combined	Check Load v					(Agrees w/ Budget								(Diff. Loss			Prior					
	Small Default	Default	Default	Electric	Competitive	Supplier	Combined	Load	Budget					Frest Incl. Sbrk	Check Sales							Factors than			Migratio	Chg in				
Month	Service	Service	Service	Serves	Supply	s Serve	Load	w/ Sbrk	w/ Sbrk	Assumed DE	Small	Large	Combined	Sales)	v Budget	Migration	Check	Small Large	Small	Large	Combined	Budget)	Migration	Check	n	Migr	% RECs	Small	Large	
Nov-21	268,598	13,252	281,850	45.8%	333,409	54.2%	615,259	615,259	0.000	0.961000	258,123	12,735	270,858	591,264	0.000	54.2%	0.00%	7.75% 5.90%	278,128	13,486	291,614	636,573	54.2%	0.000000			9.60% 26,002			
Dec-21	321,937	15,883	337,821	48.9%	353,396	51.1%	691,217	691,217	0.000	0.961000	309,382	15,264	324,646	664,259	0.000			7.75% 5.90%		16,164	349,523	715,161	51.1%	0.000000			9.60% 31,166			
Jan-22	390,700	23,049	413,749	57.6%	304,219	42.4%	717.968	717,968	0.000	0.961000	375,463	22,150	397.612	689,967	0.000	42.4%	0.00%	7.75% 5.90%	404,561	23,457	428,018	742,729	42.4%	0.000000			10.30% 40.954			
							,						,-	-					. ,											
Feb-22	325,264	19,323	344,587	53.5%		46.5%	644,164	644,164	0.000	0.961000	312,579	18,570	331,148	619,041	0.000			7.75% 5.90%	336,804	19,665	356,469	666,375	46.5%	0.000000			10.30% 34,108			
Mar-22	313,143	19,823	332,966	51.1%		48.9%	652,021	652,021	0.000	0.961000	300,931	19,050	319,980	626,592	0.000			7.75% 5.90%		20,174	344,426	674,462	48.9%	0.000000			10.30% 32,958			
Apr-22	253,120	14,806	267,926	45.9%		54.1%	584,055	584,055	0.000	0.961000	243,248	14,229	257,477	561,277	0.000			7.75% 5.90%	262,100	15,068	277,168	604,202	54.1%	0.000000			10.30% 26,520			
May-22	252,846	14,790	267,636	45.3%		54.7%	590,972	590,972	0.000	0.961000	242,985	14,213	257,198	567,924	0.000			7.75% 5.90%		15,052	276,868	611,357	54.7%	0.000000			10.30% 26,491 10.30% 30.357			
Jun-22 Jul-22	289,744 356,003	16,948 20,824	306,692 376,827	46.7% 49.8%		53.3% 50.2%	656,052 756,961	656,052 756,961	0.000	0.961000 0.961000	278,444 342,118	16,287 20,012	294,731 362,130	630,466 727,439	0.000			7.75% 5.90% 7.75% 5.90%		17,248 21,193	317,272 389,825	678,682 783,072	53.3% 50.2%	0.000000			10.30% 30,357			
																			·											
Aug-22	342,483	20,033	362,517	49.0%		51.0%	739,868	739,868	0.000	0.961000	329,127	19,252	348,379	711,014	0.000			7.76% 5.93%		20,394	375,061	765,471	51.0%	0.000000	52.5%		10.30% 35,883		0.182898	
Sep-22	273,343	15,989	289,332	46.0%	339,369	54.0%	628,701	628,701	0.000	0.961000	262,682	15,365	278,048	604,181	0.000			7.76% 5.93%		16,277	299,344	650,456	54.0%	0.000000	55.4%		10.30% 28,639		0.145974	
Oct-22	268,476	15,704	284,180	45.8%		54.2%	620,282	620,282	0.000	0.961000	258,005	15,092	273,097	596,091	0.000			7.76% 5.93%		15,987	294,014	641,746	54.2%	0.000000	56.7%		10.30% 28,129		0.143375	
Nov-22	288,159	16,856	305,015	49.2%		50.8%	620,056	620,056	0.000	0.961000	276,921	16,198	293,120	595,874	0.000			7.76% 5.93%		17,159	315,570	641,512	50.8%	0.000000	53.5%		10.30% 30,191		0.153887	
Dec-22	350,243	20,487	370,730	52.1%	340,166	47.9%	710,896	710,896	0.000	0.961000	336,583	19,688	356,271	683,171	0.000	47.9%	0.00%	7.76% 5.93%	362,702	20,856	383,558	735,495	47.9%	0.000000	50.2%	-2.3%	10.30% 36,696	0.18/042	0.187042	0.000000
Jan-23	349,835	20,463	370,298	51.8%	345,190	48.2%	715,489	715,489	0.000	0.961000	336,191	19,665	355,857	687,585	0.000	48.2%	0.00%	7.76% 5.93%	362,280	20,832	383,112	740,247	48.2%	0.000000	51.4%	-3.1%	11.00% 39,144	0.186824	0.186824	0.000000
Feb-23	309,992	18,133	328,125	51.1%	314,418	48.9%	642,544	642,544	0.000	0.961000	297,903	17,426	315,328	617,484	0.000	48.9%	0.00%	7.76% 5.93%	321,020	18,460	339,480	664,778	48.9%	0.000000			11.00% 34,686			
Mar-23	306,996	17,958	324,953	50.0%	325,175	50.0%	650,128	650,128	0.000	0.961000	295,023	17,257	312,280	624,773	0.000	50.0%	0.00%	7.76% 5.93%	317,917	18,281	336,198	672,625	50.0%	0.000000			11.00% 34,351			
Apr-23	255,086	14,921	270,007	45.9%	318,585	54.1%	588,592	597,666	0.000	0.961000	245,137	14,339	259,477	574,357	0.000	54.8%	0.70%	7.76% 5.93%	264,160	15,190	279,350	618,347	54.8%	0.006965			11.00% 28,542			
May-23	254,359	14,879	269,237	45.3%	325,270	54.7%	594,507	597,532	0.000	0.961000	244,439	14,298	258,737	574,228	0.000	54.9%	0.23%	7.76% 5.93%	263,407	15,147	278,554	618,209	54.9%	0.002292			11.00% 28,461			
Jun-23	291,168	17,032	308,200	46.7%	351,077	53.3%	659,276	659,276	0.000	0.961000	279,812	16,367	296,180	633,565	0.000	53.3%	0.00%	7.76% 5.93%	301,526	17,339	318,864	682,090	53.3%	0.000000			11.00% 32,580			
Jul-23	357,845	20,932	378,777	49.8%	382,101	50.2%	760,878	760,878	0.000	0.961000	343,889	20,116	364,005	731,204	0.000	50.2%	0.00%	7.76% 5.93%	370,575	21,309	391,884	787,207	50.2%	0.000000			11.00% 40,041			
Aug-23	344,310	20,140	364,450	49.0%	379,364	51.0%	743,814	743,814	0.000	0.961000	330,882	19,355	350,236	714,805	0.000	51.0%	0.00%	7.76% 5.93%	356,558	20,503	377,061	769,553	51.0%	0.000000			11.00% 38,526			
Sep-23	275,165	16,096	291,261	46.0%	341,632	54.0%	632,892	632,892	0.000	0.961000	264,434	15,468	279,902	608,210	0.000	54.0%	0.00%	7.76% 5.93%	284,954	16,386	301,340	654,793	54.0%	0.000000			11.00% 30,789			
Oct-23	270,519	15,824	286,343	45.8%	338,660	54.2%	625,002	625,002	0.000	0.961000	259,968	15,207	275,175	600,627	0.000	54.2%	0.00%	7.76% 5.93%	280,142	16,109	296,251	646,629	54.2%	0.000000			11.00% 30,269			
Nov-23	290,529	16,994	307,523	49.2%		50.8%	625,154	625,154	0.000	0.961000	279,198	16,331	295,529	600,773	0.000			7.76% 5.93%		17,301	318,164	646,786	50.8%	0.000000			11.00% 32,508			
Dec-23	352,892	20,642	373,534	52.1%	342,739	47.9%	716,272	716,272	0.000	0.961000	339,129	19,837	358,966	688,338	0.000	47.9%	0.00%	7.76% 5.93%	365,445	21,014	386,459	741,058	47.9%	0.000000			11.00% 39,486			
Note: Fore	cast excludes Seab	rook																												
	ist sales volumes f						ad figures.																							
	served by 3rd part		ply and belor	ngs in non-	bypassable loa	ad - not ES.				Aug'22-Jan'23	1,799,510	105,261	1,904,771	3,877,915		50.9%			1,939,152	111,507	2,050,659	4,174,927	50.9%							
Seabrook	is currently on bac	ckup Rate B.											0.928858																	
										Aug'22-Dec'22		85,596	1,548,914						1,576,872	90,675	1,667,547									
										Jan'23	336,191	19,665	355,857						362,280	20,832	383,112									
Deltas: I	December Filing									Aug'22-Jul'23	3,505,713	205,064	3,710,777																	
	_	0.000	0.000	0.0%	0.000	0.09/	0.000	0.000	0.000	0.000	0.000	0.000	0.000	0.000	0.000	0.09/	0.00/	0.00/ 0.00/	0.000	0.000	0.000	0.000	0.00/							
Nov-21 Dec-21	0.000	0.000	0.000	0.0%	0.000	0.0%	0.000	0.000	0.000	0.000	0.000	0.000	0.000	0.000	0.000	0.0%	0.0%	0.0% 0.0% 0.0% 0.0%	0.000	0.000	0.000	0.000	0.0%							
Jan-22	59,168.766		64,565.959		(64,565.959	,	0.000	0.000	0.000	0.000	56,861.184	.,		0.000	0.000			0.0% 0.0%				(65.815)	-9.0%							
Feb-22	31,008.112		34,664.400				0.000	0.000	0.000	0.000	29,798.796			0.000	0.000	-5.4%		0.0% 0.0%				(63.278)	-5.4%							
Mar-22	26,367.005		30,921.080		(30,921.080		0.000	0.000	0.000	0.000	25,338.692			0.000	0.000	-4.7%		0.0% 0.0%				(104.129)	-4.7%							
Apr-22	6,689.935		8,375.531				0.000	0.000	0.000	0.000	6,429.027			0.000	0.000	-1.4%		0.0% 0.0%				(48.918)	-1.4%							
May-22	6,682.703		8,366.477				0.000	0.000	0.000	0.000	6,422.078			0.000	0.000	-1.4% -1.9%		0.0% 0.0%				(49.497) (54.948)	-1.4% -1.9%							
Jun-22	10,402.073	2,075.593	12,4//.005	1.9%	(12,477.665	ı -1.9%	0.000	0.000	0.000	0.000	9,990.392	1,334.644	11,991.037	0.000	0.000	-1.9%	0.0%	0.0% 0.0%	10,//1.112	2,112.329	12,003.441	(34.348)	-1.9%							

											Jan'23	336,191	19,665	355,857							362,280	20,832	383,112		
											Aug'22-Jul'23	3,505,713	205,064	3,710,777											
D	eltas: De	cember Filing																							
N	ov-21	0.000	0.000	0.000	0.0%	0.000	0.0%	0.000	0.000	0.000	0.000	0.000	0.000	0.000	0.000	0.000	0.0%	0.0%	0.0%	0.0%	0.000	0.000	0.000	0.000	0.0%
D	ec-21	0.000	0.000	0.000	0.0%	0.000	0.0%	0.000	0.000	0.000	0.000	0.000	0.000	0.000	0.000	0.000	0.0%	0.0%	0.0%	0.0%	0.000	0.000	0.000	0.000	0.0%
J	an-22	59,168.766	5,397.194	64,565.959	9.0%	(64,565.959)	-9.0%	0.000	0.000	0.000	0.000	56,861.184	5,186.703	62,047.887	0.000	0.000	-9.0%	0.0%	0.0%	0.0%	61,267.925	5,492.719	66,760.644	(65.815)	-9.0%
F	eb-22	31,008.112	3,656.288	34,664.400	5.4%	(34,664.400)	-5.4%	0.000	0.000	0.000	0.000	29,798.796	3,513.692	33,312.488	0.000	0.000	-5.4%	0.0%	0.0%	0.0%	32,108.202	3,721.000	35,829.203	(63.278)	-5.4%
N	lar-22	26,367.005	4,554.075	30,921.080	4.7%	(30,921.080)	-4.7%	0.000	0.000	0.000	0.000	25,338.692	4,376.466	29,715.158	0.000	0.000	-4.7%	0.0%	0.0%	0.0%	27,302.441	4,634.678	31,937.118	(104.129)	-4.7%
Α	pr-22	6,689.935	1,685.596	8,375.531	1.4%	(8,375.531)	-1.4%	0.000	0.000	0.000	0.000	6,429.027	1,619.857	8,048.885	0.000	0.000	-1.4%	0.0%	0.0%	0.0%	6,927.277	1,715.429	8,642.706	(48.918)	-1.4%
M	lay-22	6,682.703	1,683.774	8,366.477	1.4%	(8,366.477)	-1.4%	0.000	0.000	0.000	0.000	6,422.078	1,618.106	8,040.184	0.000	0.000	-1.4%	0.0%	0.0%	0.0%	6,919.789	1,713.575	8,633.363	(49.497)	-1.4%
Ji	un-22	10,402.073	2,075.593	12,477.665	1.9%	(12,477.665)	-1.9%	0.000	0.000	0.000	0.000	9,996.392	1,994.644	11,991.037	0.000	0.000	-1.9%	0.0%	0.0%	0.0%	10,771.112	2,112.329	12,883.441	(54.948)	-1.9%
J	ul-22	9,009.741	2,349.459	11,359.200	1.5%	(11,359.200)	-1.5%	0.000	0.000	0.000	0.000	8,658.361	2,257.830	10,916.191	0.000	0.000	-1.5%	0.0%	0.0%	0.0%	9,329.384	2,391.042	11,720.426	(63.399)	-1.5%
А	ug-22	8,873.206	2,271.186	11,144.392	1.5%	(11,144.392)	-1.5%	0.000	0.000	0.000	0.000	8,527.151	2,182.610	10,709.760	0.000	0.000	-1.5%	0.0%	0.0%	0.0%	9,188.005	2,317.833	11,505.838	(48.805)	-1.5%
S	ep-22	7,224.157	1,820.253	9,044.410	1.4%	(9,044.410)	-1.4%	0.000	0.000	0.000	0.000	6,942.415	1,749.263	8,691.678	0.000	0.000	-1.4%	0.0%	0.0%	0.0%	7,480.452	1,857.617	9,338.069	(41.472)	-1.4%
C	ct-22	13,504.503	2,129.070	15,633.573	2.5%	(15,633.573)	-2.5%	0.000	0.000	0.000	0.000	12,977.827	2,046.037	15,023.864	0.000	0.000	-2.5%	0.0%	0.0%	0.0%	13,983.609	2,171.809	16,155.417	(40.916)	-2.5%
N	ov-22	14,191.169	2,269.011	16,460.180	2.7%	(16,460.180)	-2.7%	0.000	0.000	0.000	0.000	13,637.714	2,180.520	15,818.233	0.000	0.000	-2.7%	0.0%	0.0%	0.0%	14,694.637	2,314.597	17,009.233	(40.902)	-2.7%
D	ec-22	13,868.466	2,577.896	16,446.362	2.3%	(16,446.362)	-2.3%	0.000	0.000	0.000	0.000	13,327.596	2,477.358	15,804.954	0.000	0.000	-2.3%	0.0%	0.0%	0.0%	14,360.485	2,630.118	16,990.603	(46.894)	-2.3%
J	an-23	19,448.537	2,872.850	22,321.387	3.1%	(22,321.387)	-3.1%	0.000	0.000	0.000	0.000	18,690.044	2,760.809	21,450.853	0.000	0.000	-3.1%	0.0%	0.0%	0.0%	20,138.523	2,930.284	23,068.807	(47.197)	-3.1%
F	eb-23	16,476.379	2,505.350	18,981.729	3.0%	(18,981.729)	-3.0%	0.000	0.000	0.000	0.000	15,833.800	2,407.641	18,241.441	0.000	0.000	-3.0%	0.0%	0.0%	0.0%	17,060.919	2,555.530	19,616.449	(42.385)	-3.0%
N	lar-23	21,051.889	2,733.222	23,785.110	3.7%	(23,785.110)	-3.7%	0.000	0.000	0.000	0.000	20,230.865	2,626.626	22,857.491	0.000	0.000	-3.7%	0.0%	0.0%	0.0%	21,798.757	2,787.378	24,586.135	(42.885)	-3.7%
A	pr-23	6,741.901	1,698.689	8,440.590	1.4%	(8,440.590)	-1.4%	0.000	0.000	0.000	0.000	6,478.967	1,632.440	8,111.407	0.000	0.000	-1.4%	0.0%	0.0%	0.0%	6,981.087	1,733.558	8,714.645	(39.425)	-1.4%
M	lay-23	6,722.683	1,693.847	8,416.530	1.4%	(8,416.530)	-1.4%	0.000	0.000	0.000	0.000	6,460.499	1,627.787	8,088.286	0.000	0.000	-1.4%	0.0%	0.0%	0.0%	6,961.187	1,728.616	8,689.804	(39.416)	-1.4%
Ji	un-23	10,453.199	2,085.794	12,538.993	1.9%	(12,538.993)	-1.9%	0.000	0.000	0.000	0.000	10,045.524	2,004.448	12,049.972	0.000	0.000	-1.9%	0.0%	0.0%	0.0%	10,824.052	2,128.194	12,952.246	(43.489)	-1.9%
J	ul-23	9,056.371	2,361.619	11,417.990	1.5%	(11,417.990)	-1.5%	0.000	0.000	0.000	0.000	8,703.172	2,269.516	10,972.688	0.000	0.000	-1.5%	0.0%	0.0%	0.0%	9,377.668	2,410.156	11,787.824	(50.191)	-1.5%

NOG



NH		1st Control Period Allowance	2nd Control Period	2nd Control Period Allowance	3rd Control Period	3rd Control Period Allowance	4th Control Period	4th Control Period Allowance	5th Control Period	Period Allowance	Total Allowances Sold	Total Auction Proceeds	Total Auction Proceeds / Total	Annual Cumulative Total	Annual Cumulative Total	Date of
	Allowances Sold	Proceeds	Allowances Sold	Proceeds	Allowances Sold	Proceeds	Allowances Sold	Proceeds	Allowances Sold	Proceeds	Doid	Trocceds	Allowances Sold	Allowances Sold	Auction Proceeds	Auction
Auction 1		-		-	-		-	-			-					
Auction 2	1,189,610 1,189,611	\$4,020,881.80 \$4,175,534.61	86,850		-		-	-	-		1,189,610	\$4,020,881.80 \$4,440,427.11				
Auction 3 Auction 4	1,189,611	\$4,175,534.61	86,850 86,850		-		-	-	-		1,276,461					
Auction 4	1,189,610	\$2,605,245.90	86,850		-				-	-	1,276,460					
Auction 6	1,362,019	\$2,792,138.95	63,922		_		_				1,425,941	\$2,911,033.87				
Auction 7	1,487,013	\$3,078,116.91	84,941		_		_	-	-		1,571,954	\$3,236,107.17				
Auction 8	1,487,013	\$2,795,584.44	86,850		-		-	-			1,573,863	\$2,957,125.44				
Auction 9	1,122,109	\$2,087,122.74	53,296	\$99,130.56	-		-	-	-		1,175,405	\$2,186,253.30				
Auction 10	852,627	\$1,585,886.22	47,609		-		-	-			900,236	\$1,674,438.96				
Auction 11	1,659,423	\$3,136,309.47	86,850		-			-			1,746,273	\$3,300,455.97				
Auction 12	443,512	\$838,237.68	43,915		-		-	-			487,427	\$921,237.03				
Auction 13	263,886	\$498,744.54	0		-		-	-			263,886	\$498,744.54				
Auction 14 Auction 15	944,201	\$1,784,539.89	1,021,008		-		-	-	-		944,201 1,021,008	\$1,784,539.89 \$1,970,545.44				
	98,857	\$190,794.01	1,021,008		_			-	-		1,021,008	\$1,970,545.44 \$2,021,715.53				
Auction 16 Auction 17	70,037	\$190,/94.01	1,069,204		_		-	-	-		1,047,321	\$2,063,563,72				
Auction 17			868,680			-					868,680	\$1,676,552.40				
Auction 19	_		1,821,863		_	_	_	_		_	1.821.863	\$5,101,216,40				
Auction 20	_	-	1,650,162		_		_	-	-		1,650,162					
Auction 21			1,650,162	\$4,405,932.54	-			-			1,650,162	\$4,405,932.54				
Auction 22	-		1,650,164	\$4,950,492.00	-		-	-	-		1,650,164	\$4,950,492.00				
Auction 23	-	-	1,081,406	\$4,325,624.00	-		_	-	1	-	1,081,406	\$4,325,624.00				
Auction 24			648,741		-			-			648,741					
Auction 25		-	648,741		-		-	-			648,741	\$3,165,856.08				
Auction 26		-	648,741	\$3,379,940.61			-	-			648,741	\$3,379,940.61				
Auction 27 Auction 28		-		\$522,390.00	848,829 848,829	\$4,592,164.89 \$4,668,559.50	-	-	-		848,829 943,809	\$4,592,164.89				
Auction 28	-	_	94,980	\$522,390.00	1,370,698	\$8,251,601.96	-	-		-	1,370,698	\$5,190,949.50 \$8,251,601.96				
Auction 30	-	-	-	_	848.830	\$6,366,225,00		-	-		848.830	\$6,366,225.00				
Auction 31			-	_	820,469	\$4,307,462.25	_				820,469	\$4,307,462.25				
Auction 32		_	_	_	913.075	\$4,136,229,75	_	_	-		913.075	\$4,136,229,75				
Auction 33	-		-	-	820,469	\$3,724,929.26	-	-			820,469	\$3,724,929.26				
Auction 34		-	1	_	820,469	\$2,912,664.95	-		1		820,469	\$2,912,664.95				
Auction 35	-	-		-	792,817	\$2,378,451.00	_	-	1		792,817	\$2,378,451.00				
Auction 36				-	882,443	\$2,232,580.79		-			882,443	\$2,232,580.79				
Auction 37	-	-	-	-	792,817	\$3,448,753.95	-	-			792,817	\$3,448,753.95				
Auction 38		-		-	792,818	\$3,012,708.40					792,818	\$3,012,708.40				
Auction 39 Auction 40		-		-	87,904	\$353,374,08	765,857 765,857	\$2,902,598.03 \$3,078,745.14	-		765,857 853,761	\$2,902,598.03 \$3,432,119.22				
Auction 40 Auction 41	-	-	-	-	87,904	\$353,374.08	765,857	\$3,078,745.14	-		765,857	\$3,432,119.22 \$3,446,356.50				
Auction 42	-	-	-	_	_	-	765,858	\$4,097,340.30	-		765,858	\$4,097,340.30				
Auction 43			-	_	_		739,571	\$3,897,539,17			739,571	\$3,897,539.17	\$ 5.27	739,571	\$3,897,539.17	3/13/2019
Auction 44		_	_	_	_		825,344	\$4,638,433,28	-		825,344	\$4,638,433,28	\$ 5.62	1,564,915	\$8,535,972.45	
Auction 45	-		-	-	-		739,571	\$3,845,769.20			739,571	\$3,845,769.20			\$ 12,381,741.65	
Auction 46		-	1	_	-		739,570	\$4,148,987.70	1		739,570	\$4,148,987.70			\$ 16,530,729.35	
Auction 47	-	-		-	-		713,942	\$4,033,772.30	1		713,942	\$4,033,772.30	\$ 5.65	713,942	\$ 4,033,772.30	3/11/2020
Auction 48				-	-		797,629	\$4,586,366.75			797,629	\$4,586,366.75	\$ 5.75		\$ 8,620,139.05	
Auction 49	-		-	-	-	-	713,942	\$4,869,084.44	-		713,942	\$4,869,084.44	\$ 6.82		\$ 13,489,223.49	
Auction 50		-	-	-	-		713,941	\$5,290,302.81			713,941	\$5,290,302.81	\$ 7.41		\$ 18,779,526.30	
Auction 51	-	-	-	-	-	-	81,350	\$618,260.00	816,659	\$6,206,608.40	898,009	\$6,824,868.40	\$ 7.60		\$ 6,824,868.40	
Auction 52	-	-	-	-	_		-	-	811,253 811,253	\$6,465,686.41 \$7,544,652.90	811,253 811,253	\$6,465,686.41 \$7,544,652.90	\$ 7.97 \$ 9.30		\$ 13,290,554.81	6/2/2021 9/8/2021
Auction 53 Auction 54	-		-	1	-		-	-	940,878	\$7,544,652.90 \$12.231.414.00	940,878	\$7,544,652.90 \$12.231.414.00	\$ 9.30 \$ 13.00		\$ 20,835,207.71 \$ 33,066,621.71	
Auction 54	-	-	-		_			_	862,189	\$11,639,551.50	862,189	\$12,231,414.00 \$11,639,551.50	\$ 13.50		\$ 11,639,551.50	
Auction 56		-	-		_	-	_	_	783,517	\$10,890,886.30	783,517	\$10,890,886.30	\$ 13.90		\$ 22,530,437.80	
Auction 57	_	-	-	_	_	-	_	-	0	\$0.00	0	\$0.00			\$ 22,530,437.80	
Auction 58	_			-	-		-	-	0	\$0.00	0	\$0.00			\$ 22,530,437.80	
All Auctions	14,479,101	\$33,431,577.46	14,530,449	\$43,426,202.88	10,640,467	\$50,385,705.78	9,128,289	\$49,453,555.62	5,025,749	\$54,978,799.51	53,804,055	\$231,675,841.25				

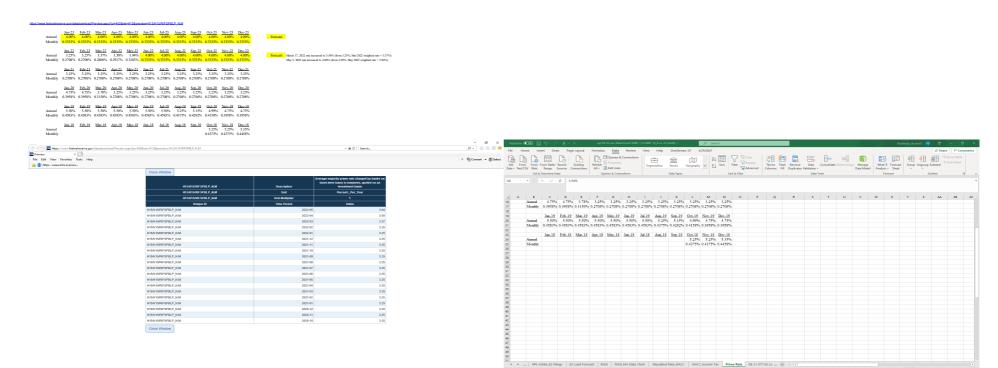
Stipulated Rate - ROE of 8%, Equity ratio of 40% and weighted cost of PSNH's Non-Securitized Long-Term Debt Docket No. DE 09-099 (Final Order, Pg 201) Docket No. DE 14-28 (2015) Divestime Settlement Agreement, Page 7, Line 186; Page 9, Line 233; Page 11, Line 271)

Line No	Reference		12/31/2022	9/30/2022	6/30/2022	3/31/2022	12/31/2021	9/30/2021	6/30/2021	3/31/2021	12/31/2020	9/30/2020	6/30/2020	3/31/2020	12/31/2019	9/30/2019	6/30/2019	3/31/2019	12/31/2018
1		Months Applicable	Jan23-Mar23	Oct22-Dec22	Jul22-Sep22	Apr22-Jun22	Jan22-Mar22	Oct21-Dec21	Jul21-Sep21	Apr21-Jun21	Jan21-Mar21	Oct20-Dec20	Jul20-Sep20	Apr20-Jun20	Jan20-Mar20	Oct19-Dec19	Jul19-Sep19	Apr19-Jun19	Jan19-Mar19
2		n: : In I																	
3		Principal Balances:	6 1 1/0 072 470	6 1 1 (2 272 470	6 1 1/0 073 470	6 1 1/2 272 470	6 1 171 022 107	6 1 161 204 400	6 1 161 070 240	6 074 027 122	6 1 004 002 070	6 1 002 072 (50	6 045 020 227	6 046 706 000	6 04/ 022 102	\$ 1.095,250,719	6 1 004 000 000	\$ 797 808 467	6 707 047 172
4	Company Records	Long-Term Debt (net of issuance expense)														\$ 1,095,250,719			
3	Company Records Line 4 + Line 5	Equity Total	\$ 1,937,122,449																
	Line 4 + Line 5	i otal	\$ 1,937,122,449	3 1,937,122,449	\$ 1,937,122,449	3 1,937,122,449	\$ 1,930,389,012	3 1,933,037,460	\$ 1,933,130,413	\$ 1,023,393,338	3 1,024,004,701	\$ 1,023,207,730	3 1,3/0,362,212	\$ 1,377,976,103	3 1,3/0,/03,322	\$ 1,023,417,003	3 1,024,903,330	\$ 1,329,060,776	\$ 1,320,410,209
8		Percent of Capital:																	
9	Line 11 - Line 10	Debt	60%	60%	60%	60%	60%	60%	60%	60%	60%	60%	60%	60%	60%	60%	60%	60%	60%
10	DE 09-099/DE 14-238	Equity	40%	40%	40%	40%	40%	40%		40%	40%	40%	40%	40%	40%		40%	40%	40%
11		Total	100%	100%	100%	100%	100%	100%		100%	100%	100%	100%	100%	100%		100%	100%	100%
12																			
13		Embedded Cost:																	
14	Company Records	Long-Term Debt	3.3448%	3.3448%	3.3448%	3.3448%	3.3449%	3.3947%	3.4800%	3.9329%	3.8613%	3.9181%	4.0130%	4.0232%	4.0301%	4.0991%	4.0946%	4.2661%	4.3030%
15	DE 09-099/DE 14-238	Equity	8.0000%	8.0000%	8.0000%	8.0000%	8.0000%	8.0000%	8.0000%	8.0000%	8.0000%	8.0000%	8.0000%	8.0000%	8.0000%	8.0000%	8.0000%	8.0000%	8.0000%
16																			
17		Weighted Average Cost of Capital:																	
18	Line 9 x Line 14	Long-Term Debt	2.0069%	2.0069%	2.0069%	2.0069%	2.0069%	2.0368%		2.3597%	2.3168%	2.3509%	2.4078%	2.4139%	2.4181%		2.4567%	2.5597%	2.5818%
19	Line 10 x Line 15	Equity	3.200%	3.200%	3.200%	3.200%	3.200%	3.200%		3.200%	3.200%	3.200%	3.200%	3.200%	3.2000%		3.2000%	3.2000%	3.2000%
20		Total	5.2069%	5.2069%	5.2069%	5.2069%	5.2069%	5.2368%	5.2880%	5.5597%	5.5168%	5.5509%	5.6078%	5.6139%	5.6181%	5.6594%	5.6567%	5.7597%	5.7818%
21																			
22		Tax Gross-up (Per Dec 2017 Tax Cut and Jobs Act legislation effective Jan																	
23		Taxable Income	100.000%	100.000%	100.000%	100.000%	100.000%	100.000%	100.000%	100.000%	100.000%	100.000%	100.000%	100.000%	100.000%		100.000%	100.000%	100.000%
24		Federal Corporate Income Tax	21.000%	21.000%	21.000%	21.000%	21.000%	21.000%	21.000%	21.000%	21.000%	21.000%	21.000%	21.000%	21.000%	21.000%	21.000%	21.000%	21.000%
25	Line 23 - Line 24	Taxable Income After Federal Tax	79.000%	79.000%	79.000%	79.000%	79.000%	79.000%	79.000%	79.000% 7.700%	79.000%	79.000%	79.000%	79.000%	79.000%		79.000%	79.000%	79.000%
26		New Hampshire Business Tax	7.700% 6.083%	7.700% 6.083%	7.700% 6.083%	7.700%	7.700% 6.083%	7.700% 6.083%	7.700% 6.083%	6.083%	7.700% 6.083%	7.700% 6.083%	7.700% 6.083%	7.700% 6.083%	7.700% 6.083%	7.700% 6.083%	7.700% 6.083%	7.700% 6.083%	7.700% 6.083%
2/	Line 25 x Line 26 Line 24 + Line 27	NH State Income Tax Federal and NH State Income Tax (T)	27.083%	27.083%	27.083%	27.083%	27.083%	27.083%		27.083%	27.083%	27.083%	27.083%	27.083%	27.083%		27.083%	27.083%	27.083%
28	Line 24 + Line 27	Net Income After Taxes on Income (1 - T)	72.917%	72.917%	72.917%	72.917%	72.917%	72.917%		72.917%	72.917%	72.917%	72.917%	72.917%	72.917%		72.917%	72.917%	72.917%
29	Line 28 / Line 29	State and Federal Taxes / Net Income After Taxes on Income (T / (1 - T))	0.3714	0.3714	0.3714	0.3714	0.3714	0.3714	0.3714	0.3714	0.3714	0.3714	0.3714	0.3714	0.3714	0.3714	0.3714	0.3714	0.3714
30	Line 28 / Line 29	State and Pederal Taxes / Net income After Taxes on income (1 / (1 - 1))	0.3714	0.3714	0.5714	0.3714	0.5714	0.5/14	0.3/14	0.3714	0.3/14	0.3/14	0.5714	0.3714	0.3/14	0.5714	0.3714	0.3714	0.3714
32	Line 23 / Line 29	Income Tax Gross-Up (1/(1-T))	1.3714	1.3714	1.3714	1.3714	1.3714	1.3714	1.3714	1.3714	1.3714	1.3714	1.3714	1.3714	1.3714	1.3714	1.3714	1.3714	1.3714
33	Line 257 Line 25	mone rat dross op (1/(1-1))	1.5714	1.5714	1.5714	1.5714	1.5714	1.5714	1.5714	1.5714	1.5714	1.5714	13714	1.5714	1.5714	1.5714	1.5714	1.5714	1.0714
34		Tax Gross-up:																	
35		Long-Term Debt	N/A	N/A	N/A	N/A	N/A	N/A	N/A	N/A	N/A	N/A	N/A	N/A	N/A	N/A	N/A	N/A	N/A
36	Line 19 / (1 - Line 28)	Equity	4.3886%	4.3886%	4.3886%	4.3886%	4.3886%	4.3886%	4.3886%	4.3886%	4.3886%	4.3886%	4.3886%	4.3886%	4.3886%	4.3886%	4.3886%	4.3886%	4.3886%
37		1 7																	
38		After Tax Weighted Return																	
39	Line 18	Long-Term Debt	2.0069%	2.0069%	2.0069%	2.0069%	2.0069%	2.0368%	2.0880%	2.3597%	2.3168%	2.3509%	2.4078%	2.4139%	2.4181%	2.4594%	2.4567%	2.5597%	2.5818%
40	Line 36	Equity	4.3886%	4.3886%	4.3886%	4.3886%	4.3886%	4.3886%	4.3886%	4.3886%	4.3886%	4.3886%	4.3886%	4.3886%	4.3886%	4.3886%	4.3886%	4.3886%	4.3886%
41	Line 39 + Line 40	Total	6.3954%	6.3954%	6.3954%	6.3954%	6.3955%	6.4254%	6.4765%	6.7483%	6.7053%	6.7394%	6.7964%	6.8025%	6.8066%	6.8480%	6.8453%	6.9482%	6.9703%
42																			
43	Line 41 / 12	Monthly Return	0.5330%	0.5330%	0.5330%	0.5330%	0.5330%	0.5354%	0.5397%	0.5624%	0.5588%	0.5616%	0.5664%	0.5669%	0.5672%	0.5707%	0.5704%	0.5790%	0.5809%

DE 19-057, Settlement Order No. 26,433 dated 12/15/2020 (\$ in 000s)

DE 09-035, Settlement Order 25,123 dated 6/28/2010 (\$ in 000s) (DE 19-106 Attachment ELM/DFB-2, Page 1, Line 14 - Rate of Return Support)

Line Class of Capital Principal Cost Cost Cold	Weighted Rate of Return Tax Gross-up on Equity 0.3714 Weighted Pre-Tax Col.E Col.F Col.F Col.T Col.T Col.T Col.T Col.T Col.T Col.T L.76 0.05 L.76 Col.T L.76 Col.T L.76 Col.T L.76 Col.T L.76 Col.T L.76 Col.T Col.T L.76 Col.T L.76 Col.T Col.T Col.T L.76 Col.T <	596 496	Class of Capital Principal Col.B	Percent of Capital Cost Col.C Col.D 45.73% 5.26% 1.87% 2.10% 52.40% 100.00%	Weighted Tax Gross-t	Pre-Tax Return Col.G 2.41% 0.04%		Tax Gross-up on Equity 0.3744 Col.H	F100 Verighted Pre-Tax Return Col.I 2.41% 0.04% 6.96% 9.41%	
5 Per Dec 2017 Tax Cut and Jobs Act legislation effective January 1, 2 7 Taxable Income 8 Federal Corporate Income Tax 9 Taxable Income Tax 10 New Humpher Bourines Tax 11 NII State Income Tax 12 NII State Income Tax 12 Federal and MI State Income Tax (T) 13 Net Income After Taxes on Income (1 · T) 14 State and Federal Taxes / Net Income After Taxes on Income (T / (1 · T)) 15 Income Tax Gross-Lip (1 / (1 · T))	Rate 100.000% 21.000% 79.000% 1no 7-tine 8 7.700% 6.0835% Line 9* Line 10 27.0835% Line 9* Line 10 27.0835% Line 9* Line 10 27.0837% Line 10* Line		Per Dacho 2017 Tax Cut and Jobs Act le Taxable Income Federal Corporate Income Tax Taxable Income After Federal Tax New Hampshire Busines Tax NH State Income Tax Todate Income Tax NH State Income Tax One Hampshire Busines Tax State Income After Taxes on Income (I State and Federal Taxes / Net Income Income Tax Gross-Up (1 / (1 / 1))	·T)	Rate 100.000 21.000 79.000 7.700 6.083 27.083 72.917	%6 %6 Line 7 - Line 8 %6 Line 9 x Line 10 %6 Line 9 x Line 11 %6 Line 7 - Line 12 Line 12 / Line 13	-1.617% Line 11-Line m Federal Deduction of NIR Business Tax	-	Prior Rate 100.000% 21.000% 79.000% 1an7-lac8 79.000% 6241% 1ac8+lac11 72.759% 1ac8+lac11 72.759% 1ac7-lac21 0.3744 1ac7/lac21	-1.659% Line 11-Lias 10 Federal Deduction of NIR Business Tax
16 After Tax Return used for discounting After Tax Cost 71 Long Tem Debt 2.98% 18 Short Tem Debt 1.51% 19 Common Equity 9.30% 20 Total After Tax	Weighted Return 1.28% 0.04% 5.06% 6.38%	,	After Tax Return used for discounting Long Term Debt Short Term Debt Common Equity Total After Tax	After Tax Cost 3.84% 1.53% 9.67%	Weighted Return 1.75% 0.03% 5.07% 6.85%			After Tax Cost 3.83% 1.53% 9.67%	Veighted Return 1.75% 0.03% 5.07% 6.85%	



🌥 70°F Moothy doudy ^ \$ 🌥 🕶 🏗 여 527°M 🐻 🧰 👂 🛗 👂 O) 의 👰 👩 🛗 🚯 🚳 👰 🔼 🗷 📲 🙋 🥞 🧲

NH Electric Calendar Monthly Default Service Load

2021 Budget MWh

Month	Small Default Service	Large Default Service	Total Default Service	% Load NH Electric Serves	Total Competitive Supply	% Load Suppliers Serve	Total Retail Combined Load	Total Retail Combined Load w/ Sbrk
Apr-21	246,911	12,182	259,093	43.3%	339,407	56.7%	598,500	598,500
May-21	244,356	12,056	256,412	42.6%	345,964	57.4%	602,376	602,376
Jun-21	273,690	13,503	287,193	43.5%	373,349	56.5%	660,542	660,542
Jul-21	341,415	16,844	358,260	46.8%	407,792	53.2%	766,052	766,052
Aug-21	322,317	15,902	338,219	45.4%	407,174	54.6%	745,393	745,393
Sep-21	257,015	12,680	269,695	43.0%	356,890	57.0%	626,585	626,585
Oct-21	252,547	12,460	265,006	42.7%	356,278	57.3%	621,284	621,284
Nov-21	268,598	13,252	281,850	45.8%	333,409	54.2%	615,259	615,259
Dec-21	321,937	15,883	337,821	48.9%	353,396	51.1%	691,217	691,217
Jan-22	333,292	16,444	349,735	48.1%	377,114	51.9%	726,849	726,849
Feb-22	290,400	14,327	304,728	47.7%	334,777	52.3%	639,505	639,505
Mar-22	301,949	14,897	316,846	46.0%	371,576	54.0%	688,423	688,423
Apr-22	246,511	12,162	258,673	43.3%	338,857	56.7%	597,531	606,173
May-22	244,239	12,050	256,288	42.6%	345,797	57.4%	602,086	604,967
Jun-22	272,867	13,462	286,330	43.5%	372,227	56.5%	658,557	658,557
Jul-22	339,199	16,735	355,933	46.8%	405,144	53.2%	761,078	761,078
Aug-22	320,307	15,803	336,109	45.4%	404,635	54.6%	740,744	740,744
Sep-22	258,244	12,741	270,985	43.0%	358,597	57.0%	629,582	629,582
Oct-22	253,401	12,502	265,903	42.7%	357,483	57.3%	623,385	623,385
Nov-22	269,307	13,287	282,594	45.8%	334,289	54.2%	616,883	616,883
Dec-22	322,227	15,898	338,125	48.9%	353,714	51.1%	691,838	691,838

Note: Forecast excludes Seabrook

Don't adjust sales volumes for Seabrook. Seabrook SS should be in Total Sales & Total Load figures. Seabrook served by 3rd party or self supply and belongs in non-bypassable load - not ES. Seabrook is currently on backup Rate B.

ES Sales

	1				1		
_						Sales v	
w/ Sbrk	Assumed DE	Small	Large	Combined	Sales)	Budget	Migration
0.000	0.961000	237,282	11,707	248,988	575,159	0.000	56.7%
0.000	0.961000	234,826	11,586	246,412	578,884	0.000	57.4%
0.000	0.961000	263,016	12,976	275,993	634,781	0.000	56.5%
0.000	0.961000	328,100	16,187	344,288	736,176	0.000	53.2%
0.000	0.961000	309,747	15,282	325,028	716,323	0.000	54.6%
0.000	0.961000	246,991	12,186	259,177	602,148	0.000	57.0%
0.000	0.961000	242,697	11,974	254,671	597,054	0.000	57.3%
0.000	0.961000	258,123	12,735	270,858	591,264	0.000	54.2%
0.000	0.961000	309,382	15,264	324,646	664,259	0.000	51.1%
0.000	0.961000	320,293	15,802	336,096	698,502	0.000	51.9%
0.000	0.961000	279,075	13,769	292,843	614,564	0.000	52.3%
0.000	0.961000	290,173	14,316	304,489	661,574	0.000	54.0%
0.000	0.961000	236,897	11,688	248,585	582,532	0.000	57.3%
0.000	0.961000	234,713	11,580	246,293	581,373	0.000	57.6%
0.000	0.961000	262,226	12,937	275,163	632,873	0.000	56.5%
0.000	0.961000	325,970	16,082	342,052	731,396	0.000	53.2%
0.000	0.961000	307,815	15,187	323,001	711,855	0.000	54.6%
0.000	0.961000	248,173	12,244	260,417	605,029	0.000	57.0%
0.000	0.961000	243,518	12,014	255,532	599,073	0.000	57.3%
0.000	0.961000	258,804	12,769	271,573	592,824	0.000	54.2%
0.000	0.961000	309,660	15,278	324,938	664,856	0.000	51.1%
	0.000 0.000 0.000 0.000 0.000 0.000 0.000 0.000 0.000 0.000 0.000 0.000 0.000 0.000 0.000 0.000 0.000 0.000 0.000	v Budget Assumed DE 0.000 0.961000	v Budget w/ Sbrk Assumed DE Small 0.000 0.000 0.961000	v Budget w/ Sbrk Assumed DE Small Large 0.000 0.961000 237,282 11,707 0.000 0.961000 234,826 11,586 0.000 0.961000 263,016 12,976 0.000 0.961000 328,100 16,187 0.000 0.961000 309,747 15,282 0.000 0.961000 246,991 12,186 0.000 0.961000 242,697 11,974 0.000 0.961000 258,123 12,735 0.000 0.961000 309,382 15,264 0.000 0.961000 320,293 15,802 0.000 0.961000 279,075 13,769 0.000 0.961000 236,897 11,688 0.000 0.961000 234,713 11,580 0.000 0.961000 262,226 12,937 0.000 0.961000 307,815 15,187 0.000 0.961000 248,173 12,244 0.000 0	v Budget w/ Sbrk Assumed DE Small Large Combined 0.000 0.961000 237,282 11,707 248,988 0.000 0.961000 234,826 11,586 246,412 0.000 0.961000 263,016 12,976 275,993 0.000 0.961000 328,100 16,187 344,288 0.000 0.961000 246,991 12,186 259,177 0.000 0.961000 242,697 11,974 254,671 0.000 0.961000 258,123 12,735 270,858 0.000 0.961000 320,293 15,802 336,096 0.000 0.961000 279,075 13,769 292,843 0.000 0.961000 290,173 14,316 304,489 0.000 0.961000 236,897 11,688 248,585 0.000 0.961000 234,713 11,580 246,293 0.000 0.961000 325,970 16,082 342,052 0.000 0	v Budget w/ Sbrk Assumed DE Small Large Combined Frcst Incl. Sbrk 0.000 0.961000 237,282 11,707 248,988 575,159 0.000 0.961000 234,826 11,586 246,412 578,884 0.000 0.961000 263,016 12,976 275,993 634,781 0.000 0.961000 328,100 16,187 344,288 736,176 0.000 0.961000 309,747 15,282 325,028 716,323 0.000 0.961000 246,991 12,186 259,177 602,148 0.000 0.961000 242,697 11,974 254,671 597,054 0.000 0.961000 258,123 12,735 270,858 591,264 0.000 0.961000 309,382 15,264 324,646 664,259 0.000 0.961000 279,075 13,769 292,843 614,564 0.000 0.961000 236,897 11,688 248,585 582,532 <td< td=""><td>Check Load v Budget w/Sbrk Assumed DE Small Large Combined (Agrees w/ Budget Frcst Incl. Sbrk Check Sales v 0.000 0.961000 237,282 11,707 248,988 575,159 0.000 0.000 0.961000 234,826 11,586 246,412 578,884 0.000 0.000 0.961000 263,016 12,976 275,993 634,781 0.000 0.000 0.961000 328,100 16,187 344,288 736,176 0.000 0.000 0.961000 309,747 15,282 325,028 716,323 0.000 0.000 0.961000 246,991 12,186 259,177 602,148 0.000 0.000 0.961000 242,697 11,974 254,671 597,054 0.000 0.000 0.961000 309,382 15,264 324,646 664,259 0.000 0.000 0.961000 320,293 15,802 336,096 698,502 0.000 0.000 0.961000 279,075</td></td<>	Check Load v Budget w/Sbrk Assumed DE Small Large Combined (Agrees w/ Budget Frcst Incl. Sbrk Check Sales v 0.000 0.961000 237,282 11,707 248,988 575,159 0.000 0.000 0.961000 234,826 11,586 246,412 578,884 0.000 0.000 0.961000 263,016 12,976 275,993 634,781 0.000 0.000 0.961000 328,100 16,187 344,288 736,176 0.000 0.000 0.961000 309,747 15,282 325,028 716,323 0.000 0.000 0.961000 246,991 12,186 259,177 602,148 0.000 0.000 0.961000 242,697 11,974 254,671 597,054 0.000 0.000 0.961000 309,382 15,264 324,646 664,259 0.000 0.000 0.961000 320,293 15,802 336,096 698,502 0.000 0.000 0.961000 279,075

Aug'21-Jan'22	1,687,233	83,243	1,770,476 <i>0.928826</i>	3,869,550	54.2%
Aug'21-Dec'21 Jan'22	1,366,940 320,293	67,440 15,802	1,434,380 336,096		
Aug'21-Jul'22	3,316,287	163,615	3,479,901		

·	Loss F	<u>actors</u>	_	ES Load				
						Total PSNH Load		
						(Diff. Loss Factors		
Check	Small	Large	Small	Large	Combined	than Budget)	Migration	Check
0.00%	7.75%	5.90%	255,671	12,397	268,068	619,232	56.7%	0.000000
0.00%	7.75%	5.90%	253,025	12,269	265,294	623,243	57.4%	0.000000
0.00%	7.75%	5.90%	283,400	13,742	297,141	683,423	56.5%	0.000000
0.00%	7.75%	5.90%	353,528	17,142	370,670	792,588	53.2%	0.000000
0.00%	7.75%	5.90%	333,752	16,183	349,935	771,214	54.6%	0.000000
0.00%	7.75%	5.90%	266,133	12,904	279,037	648,290	57.0%	0.000000
0.00%	7.75%	5.90%	261,506	12,680	274,186	642,806	57.3%	0.000000
0.00%	7.75%	5.90%	278,128	13,486	291,613	636,572	54.2%	0.000000
0.00%	7.75%	5.90%	333,359	16,164	349,523	715,160	51.1%	0.000000
0.00%	7.75%	5.90%	345,116	16,734	361,850	752,027	51.9%	0.000000
0.00%	7.75%	5.90%	300,703	14,581	315,283	661,657	52.3%	0.000000
0.00%	7.75%	5.90%	312,661	15,160	327,822	712,269	54.0%	0.000000
0.62%	7.75%	5.90%	255,257	12,377	267,634	627,171	57.3%	0.006172
0.20%	7.75%	5.90%	252,903	12,263	265,166	625,923	57.6%	0.002027
0.00%	7.75%	5.90%	282,548	13,700	296,248	681,369	56.5%	0.000000
0.00%	7.75%	5.90%	351,232	17,031	368,263	787,442	53.2%	0.000000
0.00%	7.75%	5.90%	331,670	16,082	347,752	766,403	54.6%	0.000000
0.00%	7.75%	5.90%	267,406	12,966	280,372	651,391	57.0%	0.000000
0.00%	7.75%	5.90%	262,390	12,723	275,113	644,979	57.3%	0.000000
0.00%	7.75%	5.90%	278,861	13,522	292,383	638,251	54.2%	0.000000
0.00%	7.75%	5.90%	333,659	16,179	349,837	715,803	51.1%	0.000000
			1,817,993	88,152	1,906,145	4,166,068	54.2%	
			1,472,877	71,417	1,544,295			
			345,116	16,734	361,850			

Class I RECs Req

Ld Wt Factors

Prior	Chg in						
Migration	Migr	%	RECs	•	Small	Large	
		9.60%	23,903				
		9.60%	23,656				
		9.60%	26,495				
		9.60%	33,052				
55.1%	-0.5%	9.60%	31,203		0.183583	0.183583	0.000000
55.8%	1.1%	9.60%	24,881		0.146388	0.146388	0.000000
57.8%	-0.4%	9.60%	24,448		0.143843	0.143843	0.000000
54.4%	-0.2%	9.60%	26,002		0.152986	0.152986	0.000000
51.0%	0.1%	9.60%	31,166		0.183366	0.183366	0.000000
51.7%	0.2%	10.30%	34,618		0.189833	0.189833	0.000000
		10.30%	30,163				
		10.30%	31,362				
		10.30%	25,604				
		10.30%	25,368				
		10.30%	28,342				
		10.30%	35,231				
		10.30%	33,269				
		10.30%	26,823				
		10.30%	26,320				
		10.30%					
		10.30%	33,469				

182ELO Env Remediation

Entity 06
Entity Description PSNH - Distribution dba Eversource Energy

Sum of Amount				Month Number									
FERC Account	FERC Account Description	Line of Business	Line of Business Description	201212	201312	201412	201512	201612	201712	201812	201912	202012	202101
182EL0	Deferred Environ Remed Costs De- 09-035	11100	Non-Tracked Dist	\$9,572,808	\$11,073,485	\$12,326,526	\$6,804,286	\$10,894,227	\$11,525,650	\$11,686,538	\$14,393,498	\$14,679,510	\$14,701,057
		60100	Unsegmented		(\$49,144)	(\$2,549,144)	(\$2,549,144)	(\$2,549,144)	(\$2,549,144)	(\$2,549,144)	(\$2,549,144)	(\$2,549,144)	(\$2,549,144)
		80100	Service Company				\$27,335	\$27,335	\$27,335	\$27,335	\$27,335	\$27,335	\$27,335
182EL0 Total				\$9,572,808	\$11,024,341	\$9,777,382	\$4,282,477	\$8,372,418	\$9,003,841	\$9,164,729	\$11,871,689	\$12,157,701	\$12,179,248
Grand Total				\$9,572,808	\$11,024,341	\$9,777,382	\$4,282,477	\$8,372,418	\$9,003,841	\$9,164,729	\$11,871,689	\$12,157,701	\$12,179,248

New Environmental Accounts

JE GLA061270

2019

1. Ending BalEnviron Remediation Deferrals	1/31/19
-Rate Case SettleAsset 182EL0	9,164,729.00
2. Reserve adjustment	
3. Ending BalEnviron Remediation	
Reserves—Rate Case Settle(Liability) 228510	(4,908,605.73)
Net Balance (would include accrued returns)	4,256,123.27
D. C I T (07.00000/) No	(4.450.005.00)
Deferred Tax (27.0830%) New 2019	(1,152,685.86)
Net BalanceAsset and Reserve, net of tax	3,103,437.40
Avg Balance, net of tax times % Return	3,091,359.85
(Capitalization including Stipulated return in	3,091,339.65
SA - 7.00%)	0.00580860
	0.0000000
Monthly Return	17,956.47
·	<u> </u>
Balance per calculation	9,182,685.47
·	, ,
General Ledger (acct 182EL0)	9,164,729.00
Variance	17,956.47

2020

	1. Ending BalEnviron Remediation Deferrals	1/31/20
	—Rate Case SettleAsset 182EL0	11,618,385.04
	2. Reserve adjustment	253,304.00
	3. Ending BalEnviron Remediation	
WP B	Reserves—Rate Case Settle(Liability) 228510	(7,185,423.41)
	Net Balance (would include accrued returns)	4,686,265.63
WP E	Deferred Tax (27.0830%) 2020	(1,269,181.32)
	Net BalanceAsset and Reserve, net of tax	3,417,084.31
	Avg Balance, net of tax times % Return (Capitalization including Stipulated return in	3,400,012.16

WP C-1 SA - 7.00%)	0.00567219
Monthly Return	19,285.51
Balance per calculation	11,890,974.56
WPB General Ledger (acct 182EL0)	11,871,689.04
Variance	19,285.52

WP A

2/28/19	3/31/19	4/30/19	5/31/19	6/30/19
9,182,685.47	9,200,765.25	9,218,945.95	9,237,171.59	9,255,545.59
				99,998.33
(4 004 400 00)	(4.000.000.00)	(4 000 400 00)	(4 000 440 00)	(F 0F 4 7F0 F 4)
(4,901,463.06)	(4,896,986.88)	(4,889,106.96)	(4,863,119.82)	(5,054,750.54)
4,281,222.41	4,303,778.37	4,329,838.99	4,374,051.77	4,300,793.38
(1,159,483.47)	(1,165,592.30)	(1,172,650.29)	(1,184,624.44)	(1,164,783.87)
3,121,738.94	3,138,186.07	3,157,188.70	3,189,427.33	3,136,009.51
3,121,730.34	3,130,100.07	3,137,100.70	3,103,427.33	3,130,003.31
3,112,588.17	3,129,962.51	3,147,687.38	3,173,308.01	3,162,718.42
0,112,000.11	0,120,002.01	0,147,007.00	0,170,000.01	0,102,110.42
0.00580860	0.00580860	0.00579017	0.00579017	0.00579017
18,079.78	18,180.70	18,225.65	18,373.99	18,312.68
	•	•	-	
9,200,765.25	9,218,945.95	9,237,171.59	9,255,545.59	9,373,856.59
		, ,		
9,182,685.47	9,200,765.25	9,218,945.95	9,237,171.59	9,355,844.26
18,079.78	18,180.70	18,225.64	18,374.00	18,012.33
0/00/00	0/04/00	4/00/00	F 10.4 10.0	0.10.0.10.0
2/29/20	3/31/20	4/30/20	5/31/20	6/30/20
11,890,974.56	11,910,481.09	11,948,398.35	11,981,043.77	12,001,038.59
	18,200.36	12,839.61		(7,656.00)
(7,144,662.38)	(7,140,684.94)	(7,166,055.91)	(7,101,594.69)	/7 056 961 23\
4,746,312.18	4,787,996.51	4,795,182.05	4,879,449.08	(7,056,861.23) 4,936,521.36
7,170,012.10	4,101,000.01	7,730,102.03	7,070,773.00	7,555,521.55
(1,285,443.73)	(1,296,733.09)	(1,298,679.16)	(1,321,501.20)	(1,336,958.08)
3,460,868.45	3,491,263.41	3,496,502.90	3,557,947.89	3,599,563.28
2, 22, 200.19	-,,	-,,	-,,	-,,
3,438,976.38	3,476,065.93	3,493,883.16	3,527,225.39	3,578,755.59
, , 1	, ,	, , 1	, ,	, , ,

0.00567219	0.00567219	0.00566871	0.00566871	0.00566871
19,506.53	19,716.91	19,805.81	19,994.82	20,286.93
11,910,481.09	11,948,398.35	11,981,043.77	12,001,038.59	12,013,669.52
11,890,974.56	11,928,681.45	11,961,237.96	11,981,043.77	11,993,382.59
19,506.53	19,716.90	19,805.81	19,994.82	20,286.93

return - per book monthly change cumulative change

7/31/19	8/31/19	9/30/19	10/31/19
9,373,856.59	9,432,700.13	9,450,773.98	9,468,909.19
40,870.89			295,280.00
(5,073,768.60)	(5,083,247.09)	(5,080,313.70)	(5,363,778.24)
4,340,958.88	4,349,453.04	4,370,460.28	4,400,410.95
	1		_
(1,175,661.89)	(1,177,962.37)	(1,183,651.76)	(1,191,763.30)
3,165,296.99	3,171,490.68	3,186,808.52	3,208,647.65
3,150,653.25	3,168,393.83	3,179,149.60	3,197,728.09
0.00570442	0.00570442	0.00570442	0.00570666
17,972.65	18,073.85	18,135.20	18,248.35
			<u> </u>
9,432,700.13	9,450,773.98	9,468,909.19	9,782,437.53
9,414,727.48	9,432,700.13	9,450,773.98	9,764,189.19
17,972.65	18,073.85	18,135.21	18,248.34
7/31/20	8/31/20	9/30/20	10/31/20
12,013,669.52	12,034,150.35	12,054,814.82	12,081,780.81
		6,050.00	
(7,031,508.29)	(7,008,699.61)	(6,956,890.45)	(6,942,655.09)
4,982,161.23	5,025,450.74	5,103,974.37	5,139,125.72
(1,349,318.73)	(1,361,042.83)	(1,382,309.38)	(1,391,829.42)
3,632,842.50	3,664,407.92	3,721,664.99	3,747,296.30
3,616,202.89	3,648,625.21	3,693,036.45	3,734,480.65

0.00566363	0.00566363	0.00566363	0.00561619
20,480.84	20,664.46	20,915.99	20,973.55
12,034,150.35	12,054,814.82	12,081,780.81	12,102,754.36
12,013,669.52	12,032,490.81	12,057,527.69	12,076,739.40
20,480.83	22,324.01	24,253.12	26,014.96
18,821.29 1,659.55	18,986.89 1,677.58	19,211.70 1,704.29	20,956.40 17.16
1,659.55	3,337.12	5,041.41	5,058.57

11/30/19	12/31/19
9,782,437.53	11,455,612.84
1,654,533.33	143,632.91
(6,877,315.85)	(6,959,806.38)
4,559,655.01	4,639,439.37
(1,234,891.37)	(1,256,499.37)
3,324,763.65	3,382,940.01
3,266,705.65	3,353,851.83
·	•
0.00570666	0.00570666
18,641.98	19,139.29
11,455,612.84	11,618,385.04
11,436,970.86	11,599,245.75
18,641.98	19,139.29

11/30/20	12/31/20	1/31/21
12,102,754.36	12,141,442.28	12,162,801.05
17,556.58		
(C 020 27E 27)	(C 904 24E 2E)	/e 02e 204 00\
(6,939,275.27)	(6,891,245.25)	(6,826,384.88)
5,181,035.67	5,250,197.03	5,336,416.17
(1,403,179.89)	(1,421,910.86)	(1,445,261.59)
3,777,855.78	3,828,286.17	3,891,154.58
3,762,576.04	3,803,070.98	3,859,720.38

0.00561619	0.00561619	0.00558778
04.404.04		
21,131.34	21,358.77	21,567.27
12,141,442.28	12,162,801.05	12,184,368.32
12,115,252.37	12,136,363.03	12,157,701.05
26,189.91	26,438.02	26,667.28
21,110.66	21,338.01	21,546.53
20.68	20.76	20.74
5,079.25	5,100.01	5,120.75

		SOURCE	B/sheet only. BEGINNING BAL January 1, 2022
1	Part 1 Costs		
2			
3	Amortization of Securitized Assets		
4			
5	A-1	A/C 182RRB	0
6	A-2	A/C 182RRB	0
7	A-3	A/C 182RRB	0
8	Amortization - Part 1 Sec Stranded Costs		478,907,887
9			
10	Principal payment - A-1 (should = amor)	A/C 407RRB	
	Principal payment - A-2 (should = amor)	A/C 407RRB	
	Principal payment - A-31 (should = amor)	A/C 407RRB	
	Interest Exp. A-1	A/C 427RRB	
	Interest Exp. A-2	A/C 427RRB	
	Interest Exp. A-3	A/C 427RRB	
16	Total Drive in al. 9 Interest		
	Total Principal & Interest		
18			
	Misc Nonoperationg Income	A/C 421600	
	Net fees and expenses	A/C 421640	
22	Interest & Dividend Income	A/C 419000	
	Total Part 1 costs		
24	Total Fait F costs		
	Part 2 Costs		
26	<u>1 at 2 003t3</u>		
	Part 2A - Over Market Value of IPPs		
	Total Monthly IPP Costs	D. Kiss	
	Mkt Value of IPP	2111100	
	Over-market value of IPPs Recovered in Part 2		
31			
32	Part 2B Return - Non-Securitized Stranded C	ost Rate Base	
33	Contract Obligation - CY/MY/YAEC	G. CY/MY/YAE	EC
34	Part 2 Rate Base, excl ADIT, for return calc		

```
35 Plus:
36 Def taxes either INPUTs or CALC
37
38 Balance - Subject to a return -
39
40
        Tax rate calc
41
42 Average Net Asset Balance
43 x % Return
                                                D Weronik
44 Return - Non-Securitized Stranded Cost Rate Base
46 Total Amortization of Part 2B (1) and Return
47
48 Cumulative Deferral - previous SCRC rate calculation
49
50 True-up - 2020 SCRC calc
```

52 Total Part 2 Costs

PUBLIC SERVICE COMPANY OF NEW HAMPSHIRE 2022 Stranded Cost Recovery Charge FOR THE 12 MONTH PERIOD ENDING DECEMBER 31, 2

B/sheet only. Adjustments	January 2022	February 2022	March 2022	April 2022	May 2022
0	3,146,623	3,553,536	4,704,833	3,320,498	0
0	0	0	0	0	0
0	0	0	0	0	0
0	3,146,623	3,553,536	4,704,833	3,320,498	0
	3,146,623	3,553,536	4,704,833	3,320,498	0
	0	0	0	0	0
	0	0	0	0	0
	250,482	194,777	194,777	194,777	0
	326,058 915,879	326,058 915,879	326,058 915,879	326,058 915,879	0
	913,079	913,019	913,079	913,079	U
	4,639,041	4,990,250	6,141,547	4,757,212	0
	_	-	-	-	-
	52,512	51,537	52,545	54,002	-
	(167)	(143)	(31)	(1,327)	-
	4,691,386	5,041,645	6,194,061	4,809,888	0
	\$ 568,800	\$ 335,809	186,274	\$ 202,597	S -
	(614,187)	(375,169)	(220,090)	(231,501)	_
	\$ (45,386)	\$ (39,360)		\$ (28,903)	-
·					
580,575	581,625	579,949	577,025	576,577	
(580,575)	(581,625)	(579,949)	(577,025)	(576,577)	-

157,237	157,062	156,609	155,820	155,699	-
(423,338)	(424,563)	(423,339)	(421,205)	(420,878)	<u>-</u>
27.00%					
	\$ (423,951) 0.5334%	\$ (423,951) 0.5334%	\$ (422,272) 0.5334%	\$ (421,041) 0.5334%	\$ (210,439) 0.5334%
	(2,261)	(2,261)	(2,253)	(2,246)	(1,123)
	\$ (2,261)	\$ (2,261)	\$ (2,253)	\$ (2,246)	\$ (1,123)
	\$ (4,894,210)	-	-	-	_
	\$ -	-	-	-	
	\$ (4,941,858)	\$ (41,622)	\$ (36,069)	\$ (31,149)	\$ (1,123)

:

Jur 202		July 2022	August 2022	September 2022	October 2022	November 2022
	0	0	0	0	0	0
	0	0	0	0	0	0
	0	0	0	0	0	0
	0	0	0	0	0	0
	0	0	0	0	0	0
	0	0	0	0	0	0
	0	0	0	0	0	0
	0	0	0	0	0	0
	0	0	0	0	0	0
	0	0	0	0	0	0
	0	0	0	0	0	0
	-	-	-	-	-	-
	-	-	-	-	-	-
	-	-	-	_	_	_
	0	0	0	0	0	0
\$	- ;	\$	\$	\$	\$ -	\$
\$	- ;	\$ -	\$ -	\$ -	\$ -	\$ -
	_					
				<u> </u>	<u> </u>	

\$ - 0.5334%	\$ - 0.5334%	\$ - 0.5334%	\$ - 0.5334%	\$ - 0.5334%	\$ - 0.5334%
-	-	-	-	-	-
\$ -	\$ -	\$ -	\$ -	\$ -	\$ -
_	-	-	_	_	-
-	-	-	-	-	_
\$ -	\$ -	\$ -	\$ -	\$ -	\$ _

Page 4 of 4 Part 1 & Part 2 Costs

December 2022	Total 2022
0	0
0	0
0	0
0	0
0	14,725,490
0	0
0	0
0	834,814
0	1,304,232
0	3,663,515
0	0
	=
_	_
-	210,597
-	(1,667)
0	208,930
\$ -	\$ 1,293,481
-	(1,440,946)
\$ -	(147,466)

\$ -0.5334% -

\$ -

- (4,894,210)

\$ - \$ (5,051,820)

	SOURCE	B/sheet only. BEGINNING BAL January 1, 2021
1 Part 1 Costs		
2 3 Amortization of Securitized Assets 4		
5 A-1 6 A-2 7 A-3 8 Amortization - Part 1 Sec Stranded Costs	A/C 182RRB A/C 182RRB A/C 182RRB	184,097,939 111,600,000 288,163,200 583,861,139
9 10 Principal payment - A-1 (should = amor) 11 Principal payment - A-2 (should = amor) 12 Principal payment - A-31 (should = amor) 13 Interest Exp. A-1 14 Interest Exp. A-2 15 Interest Exp. A-3	A/C 407RRB A/C 407RRB A/C 407RRB A/C 427RRB A/C 427RRB A/C 427RRB	
16 17 Total Principal & Interest 18		
19 Misc Nonoperationg Income20 Net fees and expenses21 Interest & Dividend Income22	A/C 421600 A/C 421640 A/C 419000	
23 Total Part 1 costs 24 25 Part 2 Costs 26		
 27 Part 2A - Over Market Value of IPPs 28 Total Monthly IPP Costs 29 Mkt Value of IPP 30 Over-market value of IPPs Recovered in Part 2 	D. Kiss	
 31 32 Part 2B Return - Non-Securitized Stranded 33 Contract Obligation - CY/MY/YAEC 34 Part 2 Rate Base, excl ADIT, for return calc 	Cost Rate Base G. CY/MY/YAE	

```
35 Plus:
36 Def taxes either INPUTs or CALC
37
38 Balance - Subject to a return -
39
40
        Tax rate calc
41
42 Average Net Asset Balance
43 x % Return
                                                D Weronik
44 Return - Non-Securitized Stranded Cost Rate Base
46 Total Amortization of Part 2B (1) and Return
47
48 Cumulative Deferral - previous SCRC rate calculation
49
50 True-up - 2020 SCRC calc
```

52 Total Part 2 Costs

PUBLIC SERVICE COMPANY OF NEW HAMPSHIRE 2021 Stranded Cost Recovery Charge FOR THE 12 MONTH PERIOD ENDING DECEMBER 31,

B/sheet only. Adjustments	January 2021	February 2021	March 2021	April 2021	May 2021
0	4,486,862	5,260,427	3,526,881	3,045,634	2,706,508
0	0	0	0	0	0
0	<u>0</u> 4,486,862	0 5,260,427	0 3,526,881	3,045,634	<u>0</u> 2,706,508
	4,400,002	5,200,427	3,320,001	3,045,034	2,700,500
	4,486,862	5,260,427	3,526,881	3,045,634	2,706,508
	0	0	0	0	0
	0	0	0	0	0
	361,891	306,186	306,186	306,186	306,186
	326,058	326,058	326,058	326,058	326,058
	915,879	915,879	915,879	915,879	915,879
	6,090,690	6,808,550	5,075,004	4,593,757	4,254,631
	6,090,690	6,808,550	5,075,004	4,593,757	4,254,631
	6,090,690	6,808,550	5,075,004	4,593,757	4,254,631
	6,090,690 - 51,000	6,808,550 - 58,953	5,075,004 - 51,000	4,593,757 - 64,299	4,254,631 - 32,750
	-	-	-	-	-
	- 51,000	- 58,953	51,000	- 64,299	32,750
	51,000 (371)	58,953 (267)	51,000 (272)	- 64,299 (425)	32,750 (484)
	51,000 (371)	58,953 (267)	51,000 (272)	- 64,299 (425)	32,750 (484)
	51,000 (371) 6,141,319	58,953 (267) 6,867,235	51,000 (272) 5,125,732	64,299 (425) 4,657,632	32,750 (484) 4,286,897
	51,000 (371)	58,953 (267) 6,867,235	51,000 (272)	64,299 (425) 4,657,632	32,750 (484)
	51,000 (371) 6,141,319 \$ 239,531	58,953 (267) 6,867,235 \$ 134,564 (154,837)	51,000 (272) 5,125,732 \$ 251,160	\$ 175,756 (193,928)	32,750 (484) 4,286,897 \$ 153,778
	51,000 (371) 6,141,319 \$ 239,531 (267,107)	58,953 (267) 6,867,235 \$ 134,564 (154,837)	51,000 (272) 5,125,732 \$ 251,160 (278,254)	\$ 175,756 (193,928)	32,750 (484) 4,286,897 \$ 153,778 (168,159)
604,191	51,000 (371) 6,141,319 \$ 239,531 (267,107)	58,953 (267) 6,867,235 \$ 134,564 (154,837)	51,000 (272) 5,125,732 \$ 251,160 (278,254)	\$ 175,756 (193,928)	32,750 (484) 4,286,897 \$ 153,778 (168,159)

163,633	165,680	165,680	165,732	165,733	165,733
(440,558)	(446,070)	(446,070)	(446,210)	(445,697)	(443,267)
27.08%					
	\$ (443,314) 0.5588%	\$ (446,070) 0.5588%	\$ (446,140) 0.5588%	\$ (445,953) 0.5624%	\$ (444,482) 0.5624%
	(2,477)	(2,493)	(2,493)	(2,508)	(2,500)
	\$ (2,477)	\$ (2,493)	\$ (2,493)	\$ (2,508)	\$ (2,500)
	\$ 9,416,517	-	-	-	
	\$ _	-	-	-	_
	\$ 9,386,464	\$ (22,765)	\$ (29,586)	\$ (20,680)	\$ (16,880)

<u>2021</u>

 June 2021	July 2021	August 2021	September 2021	October 2021	November 2021
2,441,951	2,899,579	3,508,424	3,494,924	3,386,827	2,299,559
0	0	0	0	0	0
 0	0	0	0	0	0
 2,441,951	2,899,579	3,508,424	3,494,924	3,386,827	2,299,559
2,441,951	2,899,579	3,508,424	3,494,924	3,386,827	2,299,559
0	0	0	0	0	0
0	0	0	0	0	0
306,186	306,186	250,482	250,482	250,482	250,482
326,058	326,058	326,058	326,058	326,058	326,058
915,879	915,879	915,879	915,879	915,879	915,879
 3,990,074	4,447,702	5,000,843	4,987,342	4,879,245	3,791,978
<u> </u>	<u> </u>			· · ·	· · ·
_	_	_	_	_	_
52,897	51,547	53,771	51,554	51,547	51,547
(336)	(140)	(153)	(49)	(68)	(92)
4,042,635	4,499,109	5,054,461	5,038,847	4,930,724	3,843,433
4,042,633	4,499,109	5,054,461	5,036,647	4,930,724	3,043,433
\$ 184,781	\$ 209,483	\$ 261,033	\$ 282,987	\$ 310,266	\$ 281,623
 (190,614)	(229,745)	(282,864)	(296,787)	(324,066)	(312,668)
\$ (5,833)	\$ (20,263)	\$ (21,831)	\$ (13,800)	\$ (13,800)	\$ (31,046)
605,728	604,448	602,653	599,697	598,417	596,213

164,049	163,703	163,217	162,415	162,069	161,472
-	-	-	-	-	-
(441,679)	(440,746)	(439,437)	(437,282)	(436,348)	(434,741)
\$ (442,473) \$	(441,212) \$	(440,091) \$	(438,359) \$	(436,815) \$	(435,544)
0.5624%	0.5397%	0.5397%	0.5397%	0.5354%	0.5354%
(2,488)	(2,381)	(2,375)	(2,366)	(2,339)	(2,332)
\$ (2,488) \$	(2,381) \$	(2,375) \$	(2,366) \$	(2,339) \$	(2,332)
-	-	-	-	-	-
-	-	-	-	-	-
\$ (8,321) \$	(22,644) \$	(24,206) \$	(16,166) \$	(16,139) \$	(33,378)

Page 4 of 4 Part 1 & Part 2 Costs

December 2021	Total 2021
2,466,280	23,204,051
0	0
2,466,280	23,204,051
2,466,280	39,523,854 0
0 250,482 326,058	0 3,451,418 3,912,696
915,879	10,990,545
3,958,698	35,310,513
54,380 (266)	- 625,247 (2,923)
4,012,813	35,932,837
(319,588)	\$ 2,768,465 (3,018,617)
\$ (36,085)	(250,152)

580,575 (580,575) 157,237
- (423,338)

\$ (429,039) 0.5354% (2,297)

\$ (2,297)

- 9,416,517 - -\$ (38,382) \$ 9,137,316