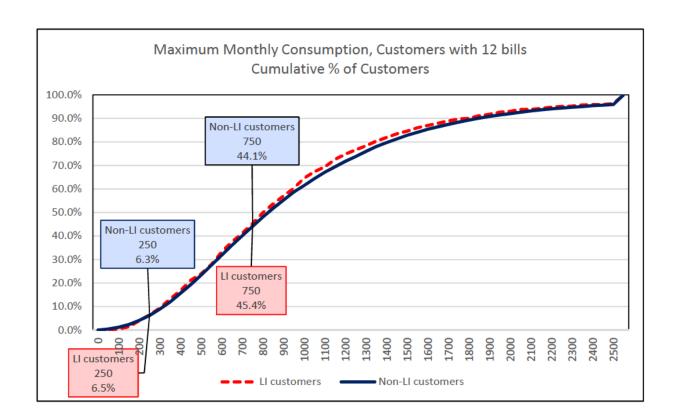
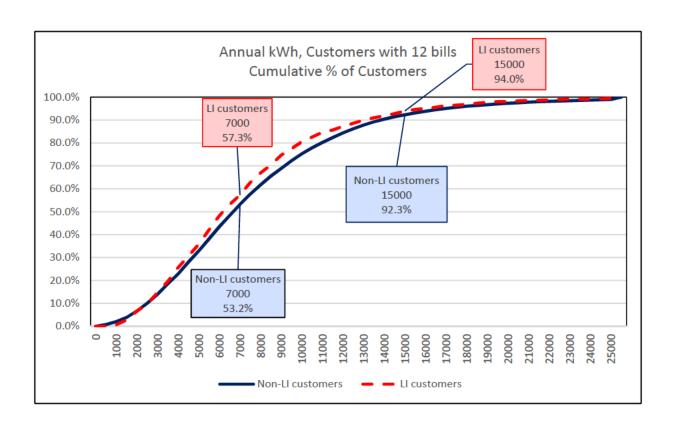
Rate D Monthly and Annual Consumption Analysis



Rate D Monthly and Annual Consumption Analysis



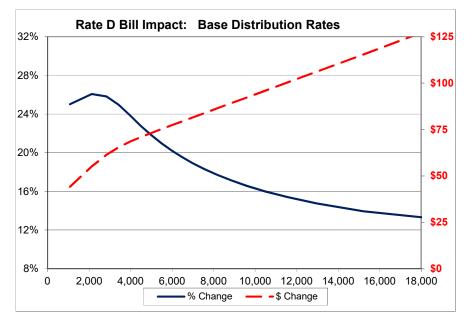
COMPARATIVE ANNUAL BILLS UNDER CURRENT AND PROPOSED RATES RATE D: DOMESTIC SERVICE

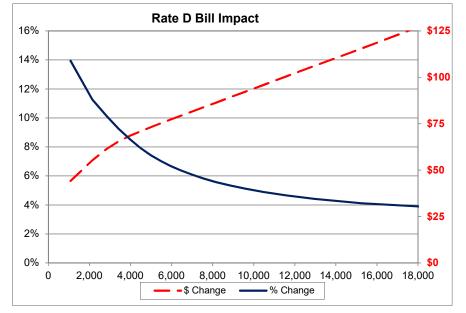
D Present Rates Energy Services Other Tracking Med	chanisms	\$0.09221 \$0.03775
Customer charge		
First 250 kWh Excess 250 kWh	\$0.03225 \$0.04824	

D Proposed Rates Energy Services		\$0.09221
Other Tracking Med	\$0.03775	
Customer charge	\$14.50	
First 250 kWh Excess 250 kWh	\$0.04314 \$0.05235	

D Present Rates				
Energy Services	\$0.00000			
Other Tracking Med	Other Tracking Mechanisms			
Customer charge	\$11.79			
First 250 kWh	\$0.03225			
Excess 250 kWh	\$0.04824			

D Proposed Rates Energy Services Other Tracking Med		\$0.00000 \$0.03775
Customer charge	\$14.50	
First 250 kWh Excess 250 kWh	\$0.04314 \$0.05235	





COMPARATIVE ANNUAL BILLS UNDER CURRENT AND PROPOSED RATES RATE D : DOMESTIC SERVICE

		101122
Line		
1	D Present Rates	
2	Energy Services	\$0.09221
3	Other Tracking Mechanisms	\$0.03775
4		
5	Customer charge	\$11.79
6		
7		
8	First 250 kWh	\$0.03225
9	Excess 250 kWh	\$0.04824

D Proposed Rates	
Energy Services	\$0.09221
Other Tracking Mechanisms	\$0.09221 \$0.03775
Customer charge	\$14.50
First 250 kWh	\$0.04314
Excess 250 kWh	\$0.04314 \$0.05235

	Annuali	Jac Danga	(L\A/b)	A.v	nual Dilla /F			Annual	Dillo (L. L. II	- T - 12 - 14		Cus	tomoro in Dor	
-	Annuar	Use Range	(KVVII)	Average An	nuai bilis (Exi	cluding Tracking	Mechanisms)	Annuai	Bills (Including	racking ivie	cnanisms)	Cus	omers in Rar	
				Current	Proposed			Current	Proposed			Number of	Cumulative	% Cumulative
	Low	High	Average	Rates	Rates	\$ Change	% Change	Rates	Rates	\$ Change	% Change	customers	customers	customers
-	(A)	(B)	(C)	(D)	(E)	(F)	(G)	(H)	(I)	(J)	(K)	(L)	(M)	(N)
10	`o´	1,713	1,077	\$176.50	\$220.66	\$44.15		\$316.63	\$360.78	\$44.15	13.9%		` 1,076	5.0%
11	1,713	2,517	2,132	\$211.64	\$266.82	\$55.18	26.1%	\$488.90	\$544.08	\$55.18	11.3%		2,150	10.0%
12	2,517	3,141	2,835	\$237.72	\$299.13	\$61.41	25.8%	\$606.44	\$667.85	\$61.41	10.1%	1,078	3,228	15.0%
13	3,141	3,702	3,415	\$261.93	\$327.33	\$65.40	25.0%	\$706.09	\$771.50	\$65.40	9.3%	1,073	4,301	20.0%
14	3,702	4,240	3,983	\$287.39	\$355.92	\$68.53	23.8%	\$805.23	\$873.76	\$68.53	8.5%	1,074	5,375	25.0%
15	4,240	4,738	4,483	\$310.91	\$381.74	\$70.83	22.8%	\$893.69	\$964.52	\$70.83	7.9%	1,077	6,452	30.0%
16	4,738	5,230	4,991	\$335.03	\$408.11	\$73.08	21.8%	\$983.81	\$1,056.90	\$73.08	7.4%	1,073	7,525	35.0%
17	5,230	5,717	5,472	\$357.97	\$433.13	\$75.16	21.0%	\$1,069.21	\$1,144.38	\$75.16	7.0%	1,075	8,600	40.0%
18	5,717	6,211	5,959	\$381.38	\$458.59	\$77.21	20.2%	\$1,155.98	\$1,233.20	\$77.21	6.7%	1,078	9,678	45.0%
19	6,211	6,720	6,462	\$405.54	\$484.86	\$79.33	19.6%	\$1,245.52	\$1,324.85	\$79.33	6.4%	1,073	10,751	50.0%
20	6,720	7,271	6,983	\$430.57	\$512.06	\$81.48	18.9%	\$1,338.12	\$1,419.60	\$81.48	6.1%	1,075	11,826	55.0%
21	7,271	7,839	7,544	\$457.68	\$541.47	\$83.79	18.3%	\$1,438.23	\$1,522.02	\$83.79	5.8%	1,075	12,901	60.0%
22	7,839	8,478	8,161	\$487.47	\$573.80	\$86.33	17.7%	\$1,548.32	\$1,634.65	\$86.33	5.6%	1,075	13,976	65.0%
23	8,478	9,210	8,848	\$520.52	\$609.71	\$89.19	17.1%	\$1,670.63	\$1,759.82	\$89.19	5.3%	1,075	15,051	70.0%
24	9,210	10,019	9,596	\$556.55	\$648.82	\$92.27	16.6%	\$1,803.74	\$1,896.00	\$92.27	5.1%	1,075	16,126	75.0%
25	10,019	11,007	10,490	\$599.72	\$695.67	\$95.95	16.0%	\$1,963.23	\$2,059.18	\$95.95	4.9%	1,076	17,202	80.0%
26	11,007	12,219	11,592	\$652.91	\$753.42	\$100.51	15.4%	\$2,159.89	\$2,260.40	\$100.51	4.7%	1,075	18,277	85.0%
27	12,219	13,856	12,977	\$719.69	\$825.88	\$106.19	14.8%	\$2,406.50	\$2,512.69	\$106.19	4.4%	1,074	19,351	90.0%
28	13,856	16,955	15,232	\$828.48	\$943.95	\$115.47	13.9%	\$2,808.41	\$2,923.87	\$115.47	4.1%	1,075	20,426	95.0%
29	16,955	176,161	22,949	\$1,207.76	\$1,355.54	\$147.78	12.2%	\$4,209.46	\$4,357.25	\$147.78	3.5%	1,075	21,501	100.0%

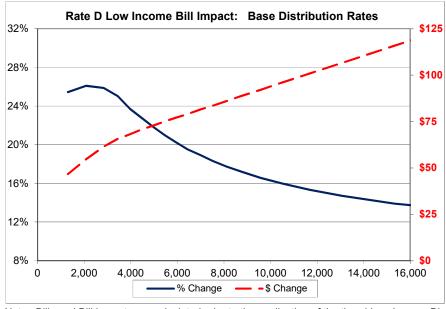
COMPARATIVE ANNUAL BILLS UNDER CURRENT AND PROPOSED RATES RATE D LOW INCOME: DOMESTIC SERVICE

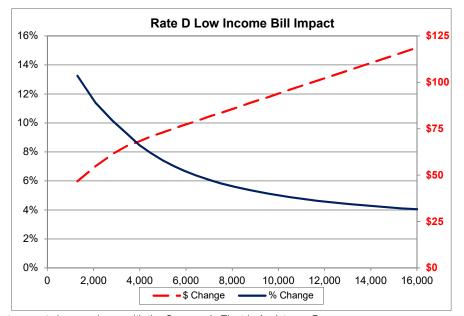
	\$0.09221
anisms	\$0.03775
\$11.79	
\$0.03225	
\$0.04824	
	\$11.79 \$0.03225

D Proposed Rates Energy Services Other Tracking Med		\$0.09221 \$0.03775
Customer charge	ψο.σσττο	
First 250 kWh Excess 250 kWh	\$0.04314 \$0.05235	

D Present Rates Energy Services Other Tracking Med	chanisms	\$0.00000 \$0.03775
Customer charge	\$11.79	
First 250 kWh Excess 250 kWh	\$0.03225 \$0.04824	

D Proposed Rates		
Energy Services		\$0.00000
Other Tracking Med	\$0.03775	
Customer charge	\$14.50	
First 250 kWh	\$0.04314	
Excess 250 kWh	\$0.05235	





Note: Bills and Bill impacts are calculated prior to the application of the tiered Low Income Discount percents in accordance with the Company's Electric Assistance Program.

COMPARATIVE ANNUAL BILLS UNDER CURRENT AND PROPOSED RATES RATE D LOW INCOME: DOMESTIC SERVICE

Line	· ·	
1	D Present Rates	
2	Energy Services	\$0.09221
3	Other Tracking Mechanisms	\$0.03775
4		
5	Customer charge	\$11.79
6		
7		
8	First 250 kWh	\$0.03225
9	Excess 250 kWh	\$0.04824

D Proposed Rates	
Energy Services	\$0.09221
Other Tracking Mechanisms	\$0.03775
Customer charge	\$14.50
First 250 kWh	\$0.04314
Excess 250 kWh	\$0.05235

	Annual l	Jse Range ((kWh)	Avera	-	ills (Excluding Tanisms)	racking	Annual	Bills (Including	g Tracking Me	chanisms)	Cus	tomers in Rar	nges
			,			•			,		,			%
				Current	Proposed			Current	Proposed			Number of	Cumulative	Cumulative
	Low	High	Average	Rates	Rates	\$ Change	% Change	Rates	Rates	\$ Change	% Change	customers	customers	customers
	(A)	(B)	(C)	(D)	(E)	(F)	(G)	(H)	(1)	(J)	(K)	(L)	(M)	(N)
10	0	1,713	1,298	\$183.35	\$230.01	\$46.66	25.4%	\$352.06	\$398.72	\$46.66	13.3%	43	43	3.7%
11	1,713	2,517	2,076	\$209.51	\$264.18	\$54.67	26.1%	\$479.32	\$533.99	\$54.67	11.4%	66	109	9.4%
12	2,517	3,141	2,836	\$237.68	\$299.17	\$61.49	25.9%	\$606.74	\$668.23	\$61.49	10.1%	76	185	16.0%
13	3,141	3,702	3,436	\$262.51	\$328.21	\$65.71	25.0%	\$709.57	\$775.28	\$65.71	9.3%	67	252	21.8%
14	3,702	4,240	3,963	\$287.15	\$355.26	\$68.12	23.7%	\$802.24	\$870.36	\$68.12	8.5%	71	323	28.0%
15	4,240	4,738	4,479	\$310.78	\$381.55	\$70.77	22.8%	\$892.91	\$963.68	\$70.77	7.9%	53	376	32.6%
16	4,738	5,230	4,982	\$334.71	\$407.67	\$72.96	21.8%	\$982.13	\$1,055.09	\$72.96	7.4%	62	438	37.9%
17	5,230	5,717	5,463	\$357.71	\$432.75	\$75.04	21.0%	\$1,067.73	\$1,142.77	\$75.04	7.0%	75	513	44.4%
18	5,717	6,211	5,933	\$380.20	\$457.25	\$77.05	20.3%	\$1,151.30	\$1,228.35	\$77.05	6.7%	59	572	49.5%
19	6,211	6,720	6,440	\$404.88	\$483.92	\$79.04	19.5%	\$1,241.86	\$1,320.90	\$79.04	6.4%	58	630	54.5%
20	6,720	7,271	7,020	\$432.29	\$513.94	\$81.65	18.9%	\$1,344.55	\$1,426.19	\$81.65	6.1%	64	694	60.1%
21	7,271	7,839	7,517	\$456.57	\$540.14	\$83.57	18.3%	\$1,433.45	\$1,517.02	\$83.57	5.8%	55	749	64.8%
22	7,839	8,478	8,132	\$486.20	\$572.32	\$86.12	17.7%	\$1,543.06	\$1,629.18	\$86.12	5.6%	60	809	70.0%
23	8,478	9,210	8,812	\$518.68	\$607.73	\$89.06	17.2%	\$1,663.92	\$1,752.98	\$89.06	5.4%	61	870	75.3%
24	9,210	10,019	9,571	\$555.58	\$647.63	\$92.05	16.6%	\$1,799.45	\$1,891.51	\$92.05	5.1%	57	927	80.3%
25	10,019	11,007	10,518	\$601.39	\$697.52	\$96.13	16.0%	\$1,969.62	\$2,065.75	\$96.13	4.9%	51	978	84.7%
26	11,007	12,219	11,699	\$658.85	\$759.81	\$100.97	15.3%	\$2,181.54	\$2,282.50	\$100.97	4.6%	39	1,017	88.1%
27	12,219	13,856	13,064	\$723.77	\$830.30	\$106.53	14.7%	\$2,421.53	\$2,528.07	\$106.53	4.4%	43	1,060	91.8%
28	13,856	16,955	15,325	\$832.87	\$948.70	\$115.83	13.9%	\$2,824.56	\$2,940.39	\$115.83	4.1%	52	1,112	96.3%
29	16,955	176,161	21,405	\$1,126.10	\$1,266.95	\$140.85	12.5%	\$3,907.94	\$4,048.79	\$140.85	3.6%	43	1,155	100.0%

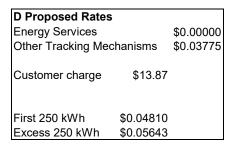
314

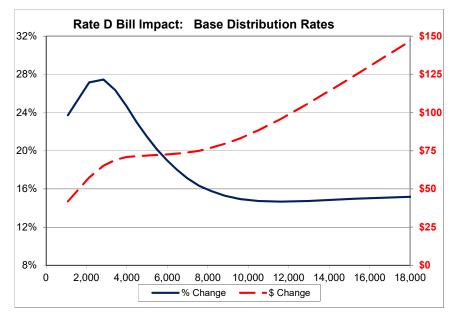
COMPARATIVE ANNUAL BILLS UNDER CURRENT AND PROPOSED RATES RATE D: DOMESTIC SERVICE

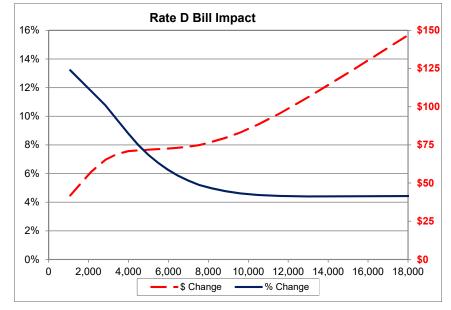
D Present Rates Energy Services Other Tracking Med	\$0.09221 \$0.03775	
Customer charge	\$11.79	
First 250 kWh Excess 250 kWh	\$0.03225 \$0.04824	

D Proposed Rates	6	
Energy Services		\$0.09221
Other Tracking Me	chanisms	\$0.03775
Customer charge	\$13.87	
First 250 kWh	\$0.04810	
Excess 250 kWh	\$0.05643	

D Present Rates		
Energy Services		\$0.00000
Other Tracking Me	chanisms	\$0.03775
Customer charge	\$11.79	
First 250 kWh	\$0.03225	
Excess 250 kWh	\$0.04824	







COMPARATIVE ANNUAL BILLS UNDER CURRENT AND PROPOSED RATES RATE D : DOMESTIC SERVICE

Line		
1	D Present Rates	
2	Energy Services	\$0.09221
3	Other Tracking Mechanisms	\$0.03775
4		
5	Customer charge	\$11.79
6		
7		
8	First 250 kWh	\$0.03225
9	Excess 250 kWh	\$0.04824
	•	

D Proposed Rates Energy Services Other Tracking Mechanisms	\$0.09221 \$0.03775
Customer charge	\$13.87
First 250 kWh Excess 250 kWh	\$0.04810 \$0.05643

	Annual I	Jse Range	(k)//h)	Average An	nual Bille /Ew	cluding Tracking	Machaniama)	Appual	Dillo /Includina	Tracking Mad	shaniama)	Cust	tomers in Rar	ngos
-	Allitual	Jac Italige	(KVVII)	Average An	iluai bilis (Exi	cidding Tracking	wiechanisms)	Ailiuai	Bills (Including	J Tracking Ivie	chanisms)	Cusi	loniers in Ital	iges %
				Current	Proposed			Current	Proposed			Number of	Cumulative	
	Low	High	Average	Rates	Rates	\$ Change	% Change	Rates		\$ Change	% Change	customers	customers	customers
Ī	(A)	(B)	(C)	(D)	(E)	(F)	(G)	(H)	(I)	(J)	(K)	(L)	(M)	(N)
10	O	1,713	1,077	\$176.50	\$218.36	\$41.85	23.7%	\$316.63	\$358.48	\$41.85	13.2%	1,076	1,076	5.0%
11	1,713	2,517	2,132	\$211.64	\$269.12	\$57.47	27.2%	\$488.90	\$546.38	\$57.47	11.8%	1,074	2,150	10.0%
12	2,517	3,141	2,835	\$237.72	\$302.99	\$65.27	27.5%	\$606.44	\$671.71	\$65.27	10.8%	1,078	3,228	15.0%
13	3,141	3,702	3,415	\$261.93	\$330.92	\$68.99	26.3%	\$706.09	\$775.09	\$68.99	9.8%	1,073	4,301	20.0%
14	3,702	4,240	3,983	\$287.39	\$358.25	\$70.85	24.7%	\$805.23	\$876.08	\$70.85	8.8%	1,074	5,375	25.0%
15	4,240	4,738	4,483	\$310.91	\$382.36	\$71.44	23.0%	\$893.69	\$965.13	\$71.44	8.0%	1,077	6,452	30.0%
16	4,738	5,230	4,991	\$335.03	\$406.90	\$71.87	21.5%	\$983.81	\$1,055.68	\$71.87	7.3%	1,073	7,525	35.0%
17	5,230	5,717	5,472	\$357.97	\$430.20	\$72.23	20.2%	\$1,069.21	\$1,141.44	\$72.23	6.8%	1,075	8,600	40.0%
18	5,717	6,211	5,959	\$381.38	\$453.96	\$72.59	19.0%	\$1,155.98	\$1,228.57	\$72.59	6.3%	1,078	9,678	45.0%
19	6,211	6,720	6,462	\$405.54	\$478.63	\$73.09	18.0%	\$1,245.52	\$1,318.61	\$73.09	5.9%	1,073	10,751	50.0%
20	6,720	7,271	6,983	\$430.57	\$504.36	\$73.79	17.1%	\$1,338.12	\$1,411.91	\$73.79	5.5%	1,075	11,826	55.0%
21	7,271	7,839	7,544	\$457.68	\$532.57	\$74.90	16.4%	\$1,438.23	\$1,513.13	\$74.90	5.2%	1,075	12,901	60.0%
22	7,839	8,478	8,161	\$487.47	\$564.43	\$76.96	15.8%	\$1,548.32	\$1,625.28	\$76.96	5.0%	1,075	13,976	65.0%
23	8,478	9,210	8,848	\$520.52	\$600.10	\$79.58	15.3%	\$1,670.63	\$1,750.21	\$79.58	4.8%	1,075	15,051	70.0%
24	9,210	10,019	9,596	\$556.55	\$639.66	\$83.11	14.9%	\$1,803.74	\$1,886.85	\$83.11	4.6%	1,075	16,126	75.0%
25	10,019	11,007	10,490	\$599.72	\$688.05	\$88.34	14.7%	\$1,963.23	\$2,051.56	\$88.34	4.5%	1,076	17,202	80.0%
26	11,007	12,219	11,592	\$652.91	\$748.64	\$95.73	14.7%	\$2,159.89	\$2,255.62	\$95.73	4.4%	1,075	18,277	85.0%
27	12,219	13,856	12,977	\$719.69	\$825.73	\$106.04	14.7%	\$2,406.50	\$2,512.54	\$106.04	4.4%	1,074	19,351	90.0%
28	13,856	16,955	15,232	\$828.48	\$952.48	\$124.00	15.0%	\$2,808.41	\$2,932.41	\$124.00	4.4%	1,075	20,426	95.0%
29	16,955	176,161	22,949	\$1,207.76	\$1,395.45	\$187.69	15.5%	\$4,209.46	\$4,397.16	\$187.69	4.5%	1,075	21,501	100.0%

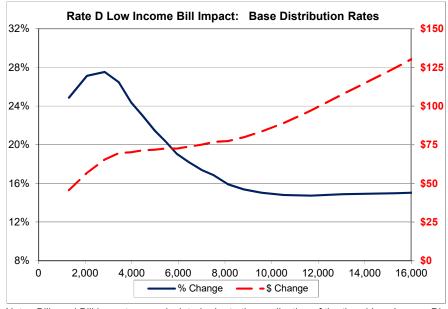
COMPARATIVE ANNUAL BILLS UNDER CURRENT AND PROPOSED RATES RATE D LOW INCOME: DOMESTIC SERVICE

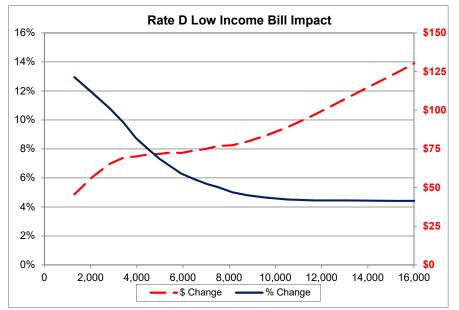
	\$0.09221
anisms	\$0.03775
\$11.79	
\$0.03225	
\$0.04824	
	\$11.79 \$0.03225

D Proposed Rates Energy Services Other Tracking Med		\$0.09221 \$0.03775
Customer charge	\$13.87	
First 250 kWh Excess 250 kWh	\$0.04810 \$0.05643	

D Present Rates		
Energy Services		\$0.00000
Other Tracking Med	\$0.03775	
Customer charge	\$11.79	
First 250 kWh	\$0.03225	
Excess 250 kWh	\$0.04824	

D Proposed Rates Energy Services Other Tracking Med		\$0.00000 \$0.03775
Customer charge	\$13.87	
First 250 kWh Excess 250 kWh	\$0.04810 \$0.05643	





Note: Bills and Bill impacts are calculated prior to the application of the tiered Low Income Discount percents in accordance with the Company's Electric Assistance Program.

COMPARATIVE ANNUAL BILLS UNDER CURRENT AND PROPOSED RATES RATE D LOW INCOME: DOMESTIC SERVICE

Line		
1	D Present Rates	
2	Energy Services	\$0.09221
3	Other Tracking Mechanisms	\$0.03775
4		
5	Customer charge	\$11.79
6		
7		
8	First 250 kWh	\$0.03225
9	Excess 250 kWh	\$0.04824

D Proposed Rates	
Energy Services	\$0.09221
Other Tracking Mechanisms	\$0.03775
Customer charge	\$13.87
First 250 kWh	\$0.04810
Excess 250 kWh	\$0.05643

	Annual l	Jse Range ((kWh)	Avera	-	ills (Excluding Tanisms)	racking	Annual Bills (Including Tracking Mechanisms)		Customers in Ranges				
			,			,			,		,			%
				Current	Proposed			Current	Proposed			Number of	Cumulative	Cumulative
	Low	High	Average	Rates	Rates	\$ Change	% Change	Rates	Rates	\$ Change	% Change	customers	customers	customers
	(A)	(B)	(C)	(D)	(E)	(F)	(G)	(H)	(I)	(J)	(K)	(L)	(M)	(N)
10	0	1,713	1,298	\$183.35	\$228.94	\$45.59	24.9%	\$352.06	\$397.65	\$45.59	12.9%	43	43	3.7%
11	1,713	2,517	2,076	\$209.51	\$266.36	\$56.84	27.1%	\$479.32	\$536.16	\$56.84	11.9%	66	109	9.4%
12	2,517	3,141	2,836	\$237.68	\$303.11	\$65.43	27.5%	\$606.74	\$672.17	\$65.43	10.8%	76	185	16.0%
13	3,141	3,702	3,436	\$262.51	\$331.97	\$69.47	26.5%	\$709.57	\$779.04	\$69.47	9.8%	67	252	21.8%
14	3,702	4,240	3,963	\$287.15	\$357.28	\$70.14	24.4%	\$802.24	\$872.38	\$70.14	8.7%	71	323	28.0%
15	4,240	4,738	4,479	\$310.78	\$382.19	\$71.41	23.0%	\$892.91	\$964.32	\$71.41	8.0%	53	376	32.6%
16	4,738	5,230	4,982	\$334.71	\$406.52	\$71.81	21.5%	\$982.13	\$1,053.94	\$71.81	7.3%	62	438	37.9%
17	5,230	5,717	5,463	\$357.71	\$430.30	\$72.58	20.3%	\$1,067.73	\$1,140.31	\$72.58	6.8%	75	513	44.4%
18	5,717	6,211	5,933	\$380.20	\$452.66	\$72.46	19.1%	\$1,151.30	\$1,223.76	\$72.46	6.3%	59	572	49.5%
19	6,211	6,720	6,440	\$404.88	\$478.63	\$73.75	18.2%	\$1,241.86	\$1,315.61	\$73.75	5.9%	58	630	54.5%
20	6,720	7,271	7,020	\$432.29	\$507.37	\$75.08	17.4%	\$1,344.55	\$1,419.62	\$75.08	5.6%	64	694	60.1%
21	7,271	7,839	7,517	\$456.57	\$533.45	\$76.88	16.8%	\$1,433.45	\$1,510.33	\$76.88	5.4%	55	749	64.8%
22	7,839	8,478	8,132	\$486.20	\$563.59	\$77.39	15.9%	\$1,543.06	\$1,620.45	\$77.39	5.0%	60	809	70.0%
23	8,478	9,210	8,812	\$518.68	\$598.49	\$79.82	15.4%	\$1,663.92	\$1,743.74	\$79.82	4.8%	61	870	75.3%
24	9,210	10,019	9,571	\$555.58	\$639.13	\$83.55	15.0%	\$1,799.45	\$1,883.01	\$83.55	4.6%	57	927	80.3%
25	10,019	11,007	10,518	\$601.39	\$690.39	\$89.00	14.8%	\$1,969.62	\$2,058.62	\$89.00	4.5%	51	978	84.7%
26	11,007	12,219	11,699	\$658.85	\$755.96	\$97.12	14.7%	\$2,181.54	\$2,278.65	\$97.12	4.5%	39	1,017	88.1%
27	12,219	13,856	13,064	\$723.77	\$831.46	\$107.69	14.9%	\$2,421.53	\$2,529.22	\$107.69	4.4%	43	1,060	91.8%
28	13,856	16,955	15,325	\$832.87	\$957.61	\$124.75	15.0%	\$2,824.56	\$2,949.31	\$124.75	4.4%	52	1,112	96.3%
29	16,955	176,161	21,405	\$1,126.10	\$1,300.09	\$173.99	15.5%	\$3,907.94	\$4,081.93	\$173.99	4.5%	43	1,155	100.0%

318

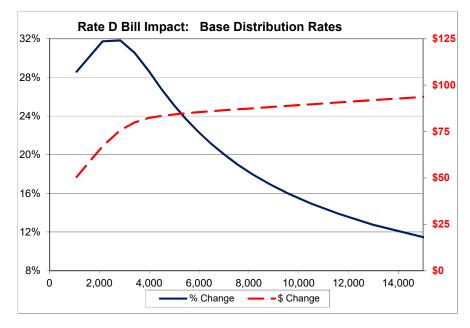
COMPARATIVE ANNUAL BILLS UNDER CURRENT AND PROPOSED RATES RATE D: DOMESTIC SERVICE

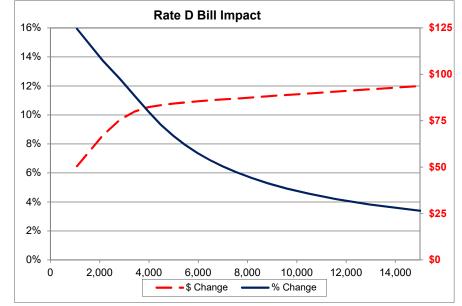
D Present Rates Energy Services Other Tracking Med	\$0.09221 \$0.03775	
Customer charge	\$11.79	
First 250 kWh Excess 250 kWh	\$0.03225 \$0.04824	

D Proposed Rates Energy Services Other Tracking Med	\$0.09221 \$0.03775	
Customer charge	\$14.50	
First 250 kWh Excess 250 kWh	\$0.04912 \$0.04912	

D Present Rates Energy Services Other Tracking Mecl	\$0.00000 \$0.03775	
Customer charge	\$11.79	
First 250 kWh	\$0.03225	
Excess 250 kWh	\$0.04824	

D Proposed Rates Energy Services Other Tracking Med	•					
Customer charge	\$14.50					
First 250 kWh Excess 250 kWh	\$0.04912 \$0.04912					





COMPARATIVE ANNUAL BILLS UNDER CURRENT AND PROPOSED RATES RATE D : DOMESTIC SERVICE

		IVAIL D.I
Line		
1	D Present Rates	
2	Energy Services	\$0.09221
3	Other Tracking Mechanisms	\$0.03775
4		
5	Customer charge	\$11.79
6		
7		
8	First 250 kWh	\$0.03225
9	Excess 250 kWh	\$0.04824
	· · · · · · · · · · · · · · · · · · ·	

D Proposed Rates	
	** ***
Energy Services	\$0.09221
Other Tracking Mechanisms	\$0.03775
Customer charge	\$14.50
First 250 kWh	\$0.04912
Excess 250 kWh	\$0.04912

	Annual l	Jse Range ((kWh)	Averag		IIS (Excluding nisms)	Tracking	Annual Bills (Including Tracking Mechanisms)		Customers in Ranges		nges		
														%
				Current	Proposed			Current	Proposed			Number of	Cumulative	Cumulative
	Low	High	Average	Rates	Rates	\$ Change	% Change	Rates	Rates	\$ Change	% Change	customers	customers	customers
	(A)	(B)	(C)	(D)	(E)	(F)	(G)	(H)	(I)	(J)	(K)	(L)	(M)	(N)
10	0	1,713	1,077	\$176.50	\$226.96	\$50.46	28.6%	\$316.63	\$367.08	\$50.46	15.9%	1,076	1,076	5.0%
11	1,713	2,517	2,132	\$211.64	\$278.79	\$67.15	31.7%	\$488.90	\$556.05	\$67.15	13.7%	1,074	2,150	10.0%
12	2,517	3,141	2,835	\$237.72	\$313.36	\$75.64	31.8%	\$606.44	\$682.08	\$75.64	12.5%	1,078	3,228	15.0%
13	3,141	3,702	3,415	\$261.93	\$341.88	\$79.95	30.5%	\$706.09	\$786.04	\$79.95	11.3%	1,073	4,301	20.0%
14	3,702	4,240	3,983	\$287.39	\$369.72	\$82.33	28.6%	\$805.23	\$887.56	\$82.33	10.2%	1,074	5,375	25.0%
15	4,240	4,738	4,483	\$310.91	\$394.27	\$83.35	26.8%	\$893.69	\$977.04	\$83.35	9.3%	1,077	6,452	30.0%
16	4,738	5,230	4,991	\$335.03	\$419.22	\$84.19	25.1%	\$983.81	\$1,068.00	\$84.19	8.6%	1,073	7,525	35.0%
17	5,230	5,717	5,472	\$357.97	\$442.82	\$84.85	23.7%	\$1,069.21	\$1,154.07	\$84.85	7.9%	1,075	8,600	40.0%
18	5,717	6,211	5,959	\$381.38	\$466.77	\$85.40	22.4%	\$1,155.98	\$1,241.38	\$85.40	7.4%	1,078	9,678	45.0%
19	6,211	6,720	6,462	\$405.54	\$491.48	\$85.95	21.2%	\$1,245.52	\$1,331.47	\$85.95	6.9%	1,073	10,751	50.0%
20	6,720	7,271	6,983	\$430.57	\$517.02	\$86.44	20.1%	\$1,338.12	\$1,424.56	\$86.44	6.5%	1,075	11,826	55.0%
21	7,271	7,839	7,544	\$457.68	\$544.61	\$86.93	19.0%	\$1,438.23	\$1,525.16	\$86.93	6.0%	1,075	12,901	60.0%
22	7,839	8,478	8,161	\$487.47	\$574.96	\$87.49	17.9%	\$1,548.32	\$1,635.80	\$87.49	5.7%	1,075	13,976	65.0%
23	8,478	9,210	8,848	\$520.52	\$608.70	\$88.18	16.9%	\$1,670.63	\$1,758.80	\$88.18	5.3%	1,075	15,051	70.0%
24	9,210	10,019	9,596	\$556.55	\$645.39	\$88.84	16.0%	\$1,803.74	\$1,892.58	\$88.84	4.9%	1,075	16,126	75.0%
25	10,019	11,007	10,490	\$599.72	\$689.36	\$89.64	14.9%	\$1,963.23	\$2,052.87	\$89.64	4.6%	1,076	17,202	80.0%
26	11,007	12,219	11,592	\$652.91	\$743.58	\$90.67	13.9%	\$2,159.89	\$2,250.56	\$90.67	4.2%	1,075	18,277	85.0%
27	12,219	13,856	12,977	\$719.69	\$811.55	\$91.86	12.8%	\$2,406.50	\$2,498.37	\$91.86	3.8%	1,074	19,351	90.0%
28	13,856	16,955	15,232	\$828.48	\$922.34	\$93.86	11.3%	\$2,808.41	\$2,902.27	\$93.86	3.3%	1,075	20,426	95.0%
29	16,955	176,161	22,949	\$1,207.76	\$1,308.53	\$100.78	8.3%	\$4,209.46	\$4,310.24	\$100.78	2.4%	1,075	21,501	100.0%

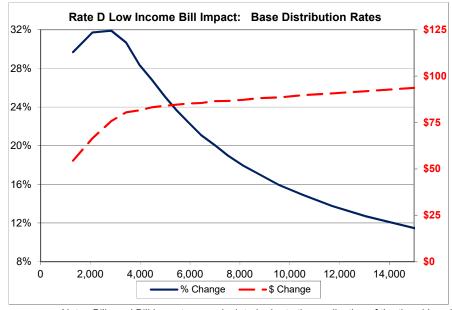
COMPARATIVE ANNUAL BILLS UNDER CURRENT AND PROPOSED RATES RATE D LOW INCOME: DOMESTIC SERVICE

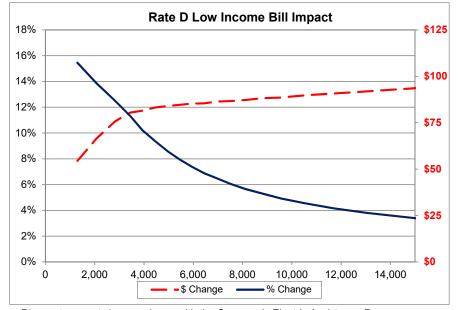
	\$0.09221				
Other Tracking Mechanisms					
\$11.79					
\$0.03225					
\$0.04824					
	\$11.79 \$0.03225				

D Proposed Rates Energy Services Other Tracking Med	-					
Customer charge	\$14.50					
First 250 kWh Excess 250 kWh	\$0.04912 \$0.04912					

	\$0.00000						
Other Tracking Mechanisms							
\$11.79							
\$0.03225							
\$0.04824							
	\$11.79 \$0.03225						

D Proposed Rates Energy Services Other Tracking Med	\$0.00000 \$0.03775	
Customer charge	\$14.50	
First 250 kWh Excess 250 kWh	\$0.04912 \$0.04912	





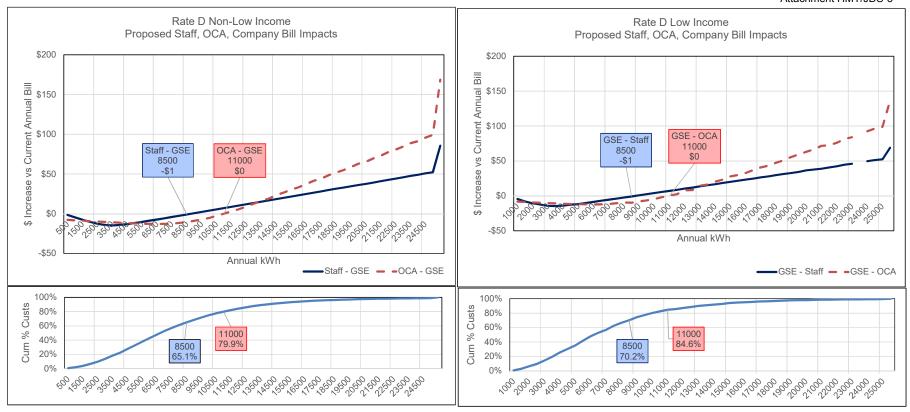
Note: Bills and Bill impacts are calculated prior to the application of the tiered Low Income Discount percents in accordance with the Company's Electric Assistance Program.

COMPARATIVE ANNUAL BILLS UNDER CURRENT AND PROPOSED RATES RATE D LOW INCOME: DOMESTIC SERVICE

Line		
1	D Present Rates	
2	Energy Services	\$0.09221
3	Other Tracking Mechanisms	\$0.03775
4		
5	Customer charge	\$11.79
6		
7		
8	First 250 kWh	\$0.03225
9	Excess 250 kWh	\$0.04824

D Proposed Rates	
Energy Services	\$0.09221
Other Tracking Mechanisms	\$0.03775
Customer charge	\$14.50
First 250 kWh	\$0.04912
Excess 250 kWh	\$0.04912

	Annual Use Range (kWh)			Average Annual Bills (Excluding Tracking Mechanisms)			Annual Bills (Including Tracking Mechanisms)				Customers in Ranges			
Ī														%
				Current	Proposed			Current	Proposed			Number of	Cumulative	Cumulative
	Low	High	Average	Rates	Rates	\$ Change	% Change	Rates	Rates	\$ Change	% Change	customers	customers	customers
	(A)	(B)	(C)	(D)	(E)	(F)	(G)	(H)	(I)	(J)	(K)	(L)	(M)	(N)
10	0	1,713	1,298	\$183.35	\$237.77	\$54.42	29.7%	\$352.06	\$406.48	\$54.42	15.5%	43	43	3.7%
11	1,260	2,517	2,076	\$209.51	\$275.98	\$66.47	31.7%	\$479.32	\$545.78	\$66.47	13.9%	66	109	9.4%
12	2,088	3,141	2,836	\$237.68	\$313.49	\$75.81	31.9%	\$606.74	\$682.55	\$75.81	12.5%	76	185	16.0%
13	2,772	3,702	3,436	\$262.51	\$342.97	\$80.47	30.7%	\$709.57	\$790.04	\$80.47	11.3%	67	252	21.8%
14	3,360	4,240	3,963	\$287.15	\$368.69	\$81.54	28.4%	\$802.24	\$883.78	\$81.54	10.2%	71	323	28.0%
15	3,948	4,738	4,479	\$310.78	\$394.02	\$83.24	26.8%	\$892.91	\$976.15	\$83.24	9.3%	53	376	32.6%
16	4,488	5,230	4,982	\$334.71	\$418.70	\$83.99	25.1%	\$982.13	\$1,066.12	\$83.99	8.6%	62	438	37.9%
17	5,040	5,717	5,463	\$357.71	\$442.36	\$84.64	23.7%	\$1,067.73	\$1,152.37	\$84.64	7.9%	75	513	44.4%
18	5,568	6,211	5,933	\$380.20	\$465.45	\$85.24	22.4%	\$1,151.30	\$1,236.55	\$85.24	7.4%	59	572	49.5%
19	6,132	6,720	6,440	\$404.88	\$490.35	\$85.47	21.1%	\$1,241.86	\$1,327.33	\$85.47	6.9%	58	630	54.5%
20	6,696	7,271	7,020	\$432.29	\$518.80	\$86.51	20.0%	\$1,344.55	\$1,431.06	\$86.51	6.4%	64	694	60.1%
21	7,284	7,839	7,517	\$456.57	\$543.23	\$86.66	19.0%	\$1,433.45	\$1,520.11	\$86.66	6.0%	55	749	64.8%
22	7,932	8,478	8,132	\$486.20	\$573.45	\$87.25	17.9%	\$1,543.06	\$1,630.32	\$87.25	5.7%	60	809	70.0%
23	8,628	9,210	8,812	\$518.68	\$606.86	\$88.18	17.0%	\$1,663.92	\$1,752.11	\$88.18	5.3%	61	870	75.3%
24	9,372	10,019	9,571	\$555.58	\$644.14	\$88.56	15.9%	\$1,799.45	\$1,888.02	\$88.56	4.9%	57	927	80.3%
25	10,236	11,007	10,518	\$601.39	\$691.14	\$89.75	14.9%	\$1,969.62	\$2,059.36	\$89.75	4.6%	51	978	84.7%
26	11,352	12,219	11,699	\$658.85	\$749.52	\$90.67	13.8%	\$2,181.54	\$2,272.21	\$90.67	4.2%	39	1,017	88.1%
27	12,636	13,856	13,064	\$723.77	\$815.69	\$91.93	12.7%	\$2,421.53	\$2,513.46	\$91.93	3.8%	43	1,060	91.8%
28	14,412	16,955	15,325	\$832.87	\$926.78	\$93.92	11.3%	\$2,824.56	\$2,918.48	\$93.92	3.3%	52	1,112	96.3%
29	17,688	176,161	21,405	\$1,126.10	\$1,225.43	\$99.33	8.8%	\$3,907.94	\$4,007.27	\$99.33	2.5%	43	1,155	100.0%



THIS PAGE INTENTIONALLY LEFT BLANK